

# HON HAI PRECISION INDUSTRY CO., LTD.

# **Annual Report**

2020

The navigator of Intelligence-Hon Hai













**Annual Report Website** 

Market Observation Post System: http://mops.twse.com.tw

Company Website: http://www.honhai.com

Printing Date: April 30, 2021

THIS IS A TRANSLATION OF THE 2020 ANNUAL REPORT (THE "ANNUAL REPORT") OF HON HAI PRECISION INDUSTRY CO., LTD. (THE "COMPANY"). THIS TRANSLATION IS INTENDED FOR REFERENCE ONLY AND NOTHING ELSE, THE COMPANY HEREBY DISCLAIMS ANY AND ALL LIABILITIES WHATSOEVER FOR THE TRANSLATION. THE CHINESE TEXT OF THE ANNUAL REPORT SHALL GOVERN ANY AND ALL MATTERS RELATED TO THE INTERPRETATION OF THE SUBJECT MATTER STATED HEREIN.

#### I. Spokesperson: Deputy Spokesperson:

Name: Simon Hsing Name: Chin-Min Huang

Title: Spokesperson Title: Vice Director of Public Relations Office

Tel: (02)2268-3466#3629 Tel: (02)2268-3466#3907

E-mail: stockaffairs@foxconn.com

#### II. Contact Information of the Head Office, Branch Offices and Factories

#### **Head office**

Add: No. 66, Zhongshan Road, Tucheng Industrial Zone, Tucheng District, New Taipei City

Tel: (02)2268-3466

#### Hsinchu Science Park Branch Office

Add: 5F-1, No. 5, Hsin-an Road, Hsinchu Science and Industrial Park, East Area, Hsinchu City

Tel: (03)578-4975

#### California (US) Branch Office

Add: 288 S. Mayo Ave City of Industry, CA 91789 U.S.A. Tel: 1-714-680-2066

#### **Huyue Factory**

Add: No. 2, Zihyou Street, Tucheng Industrial Zone, Tucheng District, New Taipei City

Tel: (02)2268-3466

#### **Minsheng Factory**

Add: No. 4-1, Minsheng Road, Tucheng Industrial Zone, Tucheng District, New Taipei City

Tel: (02)2267-6511

#### Dingpu No. 1 Factory

Add: No. 53, Section 4, Zhongyang Road, Tucheng District, New Taipei City

Tel: (02)2268-3466

#### Dingpu No. 2 Factory

Add: 2F, No. 53, Section 4, Zhongyang Road, Tucheng District, New Taipei City

Tel: (02)2268-3466

#### Dingpu No. 5 Factory

Add: 4F, No. 53, Section 4, Zhongyang Road, Tucheng District, New Taipei City

Tel: (02)2268-3466

#### **Nankan Factory**

Add: No. 151, Section 1, Nankan Road, Luzhu Township, Taoyuan County

Tel: (03)270-0000

#### **Taichung Factory**

Add: No. 12-10, Gongyequ 31st Road, Xitun District, Taichung City

Tel: (02)2268-3466

#### III. Share Transfer Agency

Name: Grand Fortune Securities Co., Ltd.

Address: 6F, No. 6, Section 1, Chung Hsiao West Road, Taipei City

Tel: (02)2371-1658

Website: http://www.gfortune.com.tw

#### IV. Contact Information of the Certified Public Accountants for the Latest Financial Report

Name: Accountant Hsu Yong-jian CPA and Patrick Hsu CPA

Firm: Pricewaterhouse Coopers (PwC) Taiwan

Address: 27F, No. 333, Section 1, Keelung Road, Taipei City

Tel: (02)2729-6666

Website: http://www.pwc.tw

#### V. Overseas Trade Places for Listed Negotiable Securities

London Stock Exchange: http://www.londonstockexchange.com

Singapore Exchange Limited: http://www.sgx.com

#### VI. Company Website

http://www.honhai.com

# **Contents**

I.		Letter to Shareholders	1
II.		Company Introduction	6
	A.	Founding	6
	В.	Formation History	6
III.		Corporate Governance Report	. 16
	A.	Organization	16
	(1)	Organization System Chart	16
	(2)	•	
	(3)	-	19
	(4)	Major Institutional Shareholders	28
	(5)		
	(6)	* *	
	(7)	·	
	(8)		
	(9)	Remuneration paid to Directors, Supervisors and management team in the most recent fiscal year	35
	B.	Implementation of corporate governance	42
	(1)	Information on implementation of Board of Directors	42
	(2)		
	(4)	The difference between the corporate governance implementation and the Corporate Governance Best Pract	tice
		Principles for TWSE/GTSM-Listed Companies and reasons:	49
	(5)		
	(6)	Performance of Social Responsibilities, and differences to the Corporate Social Responsibility Best Practice Principles for TWSE/GTSM Listed Companies and rationale.	
	(7)	Status of Implementation of Integrity Operation and differences to the Ethical Corporate Management Best Practice Principles for TWSE/GTSM Listed Companies and rationale	
	(8)		
	(9)		
	(10		
	(11		
		employees for violating internal regulations in the latest year (up to the printing date of this Annual Report)	);
		Punishments that may materially affect shareholder rights of share prices, and correction and improvement	
		procedures:	
	(12	2) Important resolutions made by the Shareholders' Meeting and Board of Directors, from periods 2020 and uthe printing date of this Annual Report:	_
	(13		
		declared in writing in connection with the important resolutions passed by the Board of Directors in the late	est
		year and up to the printing date of this Annual Report:	71
	(14		
		manager, accounting director, financial director, internal auditors, and R&D supervisor had resigned or bee	
		dismissed:	72
	C.	Information on Accountants' Fees	72
	(1)	Range of Accountants' Fees	72
	(2)	-	
	. ,	to audit fee:	
	(3)		
	(4)	- · · · · · · · · · · · · · · · · · · ·	
		Alternation of CPA	73
	(1)		
	(2)		

	(3)	Former CPA's reply:	73
	E.	The Company's chairman, general manager, or any managerial officer in charge of finance	or
		accounting matters has in the most recent year held a position at the accounting firm of its	
		CPA or at an affiliated enterprise:	73
	F.	Transfer & pledge of stock equity by directors, supervisors, managerial officers and holders	of
		10% or more of company shares	
	(1)	* *	
	(2)		
	(3)		
	G.	Information on relationships among the top ten shareholders:	75
	Н.	Combined shareholding percentage	76
IV		Company Shares and Fund Raising	77
	A.	Company Capital and Shares	77
	(1)	Capital and Shares	77
	(2)	•	
	(3)	•	
	(4)		
	(5) (6)		
	(7)	•	
	(8)		
	(9)	· · ·	
	(10		
	(11		
		Section on Corporate Bonds.	
	(1)	-	
	(2)		
	(4)	· · · · · · · · · · · · · · · · · · ·	
	(5)	*	
	C.	Preferred Shares (with Warrants)	94
	D.	Global Depository Receipts (GDR)	95
	E.	Subscription of Warrants for Employees	95
	F.	Name of Managers Holding Warrants for Employees and Top Ten Employees in terms of	
		Subscription of Warrants, and the Acquisition Status	95
	G.	Subscription of New Shares for Employee Restricted Stocks	96
	Н.	Name of Managers Holding the New Shares for Employee Restricted Stocks and Top Ten	
		Employees in terms of Subscription of the New Share, and the Acquisition Status	96
	I.	Issuance of New Shares due to Acquisition of Shares of Another Company	96
	(1)	• • • • • • • • • • • • • • • • • • • •	
		due to acquisition of shares of another company:	
	(2)	The acquisition or issuance of new shares approved by the Board of Directors during the latest year and up to the printing date of this Annual Report:	
	J.	Implementation of fund usage plan	96
V.		Operational Highlights	97
	A.	Business Activities	97
	(1)	Business Scope	97
	(2)	Industry Overview	98

(	3) Technology and R&D	
(	4) Long and Short-term Business Development Plans	
В.	Production and Sales Status	105
`	1) Market Analysis	
	2) Core Products, Main Applications, and Manufacturing Process	
	Status of Core Material Suppliers      Production and Sales Status	
C.	Taiwan Employee Data during the Past Two Years, Up to Apr. 30, 2021	
D.	Information on Environmental Protection Costs	113
(	a) The loss caused by environmental pollution during the latest year and up to the printing date of this Annua Report:113	l
(	b) Information on Environmental Protection Matters	113
E.	Labor Relations	115
(	Current important labor agreement and implementation:	. 115
	1) Welfare Measures for Employees:	115
	2) Employee Communication Channels	
,	3) Career Development and Training for Employees	
,	4) Code of Conduct or Ethics	
	5) Working Environment and Protective Measures for Employee's Personal Safety	
,	7) Other Important Agreements	
,	8) Loss suffered from labor disputes in the latest year and up to the printing date of this Annual Report:	
F.	Significant Contracts	123
VI.	Financial Standing	. 124
A.	Most Recent 5-Year Concise Financial Information	124
(	1) Concise Balance Sheet and Statement of Comprehensive Income	124
(	2) CPAs and Their Opinions for Most Recent 5-Years	
В.	Most Recent 5-Year Financial Analysis	128
(	1) Financial Analysis on Consolidated Financial Statements - IFRS	128
(	2) Financial Analysis on Stand-alone Financial Statements - IFRS	129
C.	Audit Committee's Review Report	131
D.	2019 Consolidated Financial Statements with Subsidiaries Audited by CPA	132
E.	2019 Stand-alone Financial Statements Audited by CPA	375
F.	Up to the Printing Date of this Annual Report, has the Company or Related Companies	
	Experienced Financial Turnover Difficulties:	604
VII.	Analysis of Financial Position, Performance and Risk related Issues	
A.	Comparative Analysis of Financial Position	
В.	Comparative Analysis of Financial Performance	
C.	Cash Flow Analysis	
(	1) Liquidity Analysis of Recent 2 Years	
`	2) Cash Flow Forecast for the Coming Year	
D.		
	Major Capital Expenditures and its Sources of Capital:	
	2) Expected Benefits:	
E.	Investment Policy, Cause of Profit/Loss and Future Investment Plans:	607
(	1) Policy for Recent Investments:	607
,	2) Cause of Profit/Loss for Investments:	
(	3) Future Investment Plans for the Coming Year:	607

(1)	isk Assessment	
(1)	Countermeasures.	60
(2)	Policies, Main Causes of Profit/Loss and Action Plans with Respect to High-risk, High-leveraged Investment of the Profit of Pr	
( )	Lending or Endorsement Guarantee, and Derivatives Transactions	
(3)	Future Research and Development Projects and Corresponding Budget	
(4)	Effects of Changes in Policies and Regulations on Corporate Finance and Sales and our Countermeasures	s61
(5)	Effects of Technology and Industrial Changes on Corporate Finance and Sales and our Countermeasures	61
(6)	The Impact of the Changes of Corporate Image on Corporate Risk Management and our Action Plan	61
(7)	Anticipated Results and Risks of Acquisition	61
(8)	Anticipated Results and Risks of Expansion of Factory Buildings	
(9)	Risks during Concentrated Stock Replenishment and Sale	
(10)	Effects and Risks of the Large Amount of Share Transfers or Changes by Directors, Supervisors, or Major	
	Shareholders	
(11)	Effects and Risks of Change in Operating Right	
(12)	Litigation or Non-litigation Matters	
(13)	Data Security	
(14)	Other Important Risks and Countermeasures:	
G. O	ther Important Matters:	619
VIII. S	pecial Notes	619
A. S	ummary of Affiliated Companies	619
(1)	Consolidated Operational Reports of Affiliated Companies	61
(2)	Consolidated Financial Reports of Affiliated Companies	84
(3)	Other Reports of Affiliated Companies	85
B. T	he Most Recent Fiscal Year and up to the Date of this Annual Report Printed, Private	
P	acement Securities	850
C. T	he most recent fiscal year and up to the date of this Annual Report printed, subsidiary	
C	ompanies holding or disposal of the Company's stock list	850
	ther supplementary information	
IX. N	latters Affecting Shareholders' Equity or Stock Price	85

#### I. Letter to Shareholders

Thank you to all shareholders for the unwavering support for Hon Hai throughout our growth, as we approach the 30-year milestone since Hon Hai's initial public listing in 1991. Before public listing two decades ago, Hon Hai was just a small enterprise focused on the connector manufacturing business with an annual turnover of NT\$1.775 billion, and a capital of NT\$460 million. Fast forward to the present, Hon Hai is now reached NT\$5.358 trillion in turnover, with performance growing more than three-thousand-fold in the past 30 years; it has become a global group spanning Asia, America, and Europe. Currently, the Group ranks first globally in the field of Electronic Manufacturing Services ("EMS"), with a market share exceeding 40%.

With the continual growth of Hon Hai, Hon Hai will need to consider existing operations and sources for new growth momentum in tandem. In an effort to adhere to the principles set before public listing, "Continual development of new products and technologies to respond to changes in the market". In the recent years, we have rigorously challenged the status quo for the Information and Communication Technologies ("ICT") industry, with novel products and meeting new customers' needs. In the past year, the development and implementation of the "3+3" new industry, technology fields have also yielded significant results.

Currently in the ICT industry, the Group selects electronic products with growth potential and stable profitability with the criteria of "Right Customers, Right Products, and Right Timing". Consequently, even when the macro environment has been adversely affected by the coronavirus, Hon Hai still performed. The company's operational results for the year are as follows: the consolidated revenue for the year was NT\$5.358 trillion, a record high; the net profit for the period attributable to the owners of the parent company is a new record NT\$101.795 billion, and an earnings per share of NT\$7.34.

#### **Promising Prospects for the ICT Industry**

In the past, the main areas for the application of the Group's products included consumer electronics; cloud network products; computer terminal products, components, and other products, etc. Amongst these, smartphones accounted for the largest portion of revenue; even though hardware has been developed for many years, differentiation and innovation is still ubiquitous for high-end products. With lighter and thinner form factors in tandem with increased functionality, the complexity and precision of components and mechanisms, and the expansion of the ecosystem into product categories such as wearables. This gives Hon Hai a distinct advantage to leverage our extensive vertical integration and mass production capabilities; to assist customers in brand value creation, increasing competitiveness, and create more development opportunities into the future.

Additionally, due to the global promotion of 5G infrastructure, many customers have also begun to launch new consumer products, driving Hon Hai's next wave of growth momentum. Moreover, with the impact of the coronavirus, home office, home entertainment, and other stay-at-home economies have maintained a uptrend; driving growth and significant demand for cloud servers and network communications, through to the end consumers in forms of tablets, laptops, gaming consoles. Expectations for the future growth momentum of the ICT industry will be supported by the stay-at-home economy in the post-pandemic era.

In response to the industry development trend of "Regional Manufacturing", Hon Hai continues its commitment in Taiwan, China, Vietnam, India, Mexico, the United States, among others to collaborate with customers regional manufacturing implementation, while adopting a localized strategy to strengthen the Group's reach and depth in international manufacturing. Equipped with the Group's flexibility, depth, breadth, and speed, we maintain a distinct competitive advantage that is difficult for competitors to rival in the short-term.

#### **New Hon Hai's Successful Transformation**

Due to the ravaging pandemic, we have faced the "worst environment" in the past year. The resistance on the flow of personnel have increased, and the decades-long habitual face-to-face with customers has undergone a forced transformation. At the same time, we are also ushering in the period of "best opportunity". The Group's short, medium, and long-term corporate transformation plan of "F1.0 optimization of the status-quo; F2.0 digital transformation; F3.0 transformation and upgrade", has laid a foundation for a clear direction.

For F1.0, a meeting of senior managers was held internally to instill the strengthening of corporate governance thinking and implementation, and implementation of key topics of "Division of Labor, Sharing, Profit-making, and Elimination of Fraud". With the coronavirus pandemic yet to abate, an increased adoption of digital tools to service customers worldwide is necessary, moreover, to keep factories connected globally. In the past year, the Group has held more than 160 global pandemic prevention and safety related events; established new standards of production safety communication mechanisms. Despite the pandemic, this has positively increased the optimization speed for the Groups internal and external communications and elevated the Groups efficiencies above and beyond pre-pandemic levels.

In terms of F2.0, the Group successfully established a set of innovative factory digital management system. This system enabled the Hon Hai Chengdu campus to be selected as of the Lighthouse factories for the World Economic Forum, and the Group joined the rare few companies with two WEF-certified Lighthouse factories. This award also represents the affirmation of the group's promotion of F2.0 digital transformation, and further validated the strength of our global technology manufacturing services. In the past year, we have also formed alliances with top companies such as SAP and Microsoft to further enhance the Group's competitiveness.

For F3.0, the focal point of New Hon Hai's strategy, the Group's planned "3+3" (emerging industries + technologies) enables the expansion of the Group's technical and industrial breadth, in-turn increases profitability goals. Among them is the field of electric vehicles ("EV"). The Group has successively established cooperative relationships with partners such as Fisker Automotive in the United States, Geely and Byton in Mainland China, etc., continually expanding the potential of the EV industry offerings going forwards.

On Hon Hai Tech Day ("HHTD20") last October, we announced the establishment of the MIH Alliance, with the goal of standardization, modularization, and platformization. It was not only the first in the industry, but also significantly lowered the entry barrier for EV development and heralded an open participation era. Within just six months, more than 1,500 members from five continents at home and abroad have signed on. The alliance has received enthusiastic responses from partners in the fields of software, hardware, and services; many of whom leaders in their fields. The accumulation and collaboration between the participants will be key in promoting the development of the EV industry.

Moreover, in this era of rapid development of technologies such as automation, chip integration, digitization, and intelligence; it is imperative to identify trends and deploy R&D in advance, to provide transformation impetus for the Group from "brawns" to "brains". Therefore, we formally established the Hon Hai Research Institute on June 17, 2020. As one of the core development strategies of the Group's transformation and upgrading towards F3.0, the research institute focuses on the future 3 to 7 years of forward-looking technology research and development; strengthening the Group's technological prowess and elevating product value. The institute has 5 research faculties: Artificial Intelligence, Next-Generation Communications, Quantum Computing, Cyber-Security, and Semiconductors. The fruits of research will provide prospective support for the Group's manufacturing sites, empowering various business groups and establishing technical advantage in the 3+3 fields, widening the gap with competitors.

#### **Continuous Efforts for Social Responsibility**

At last year's shareholders' meeting, we reported the Group's goals relating to Environmental, Social and Governance issues ("ESG"). During the past year, in our efforts of social communication, we have continued transparent disclosures and promote the establishment of the "Sustainable Management = EPS + ESG" corporate culture.

In view of the increasingly severe global climate crisis, the Group has formally announced its response to Climate Action 100+ ("CA100+") in November 2020, requiring all affiliated plants to comply with the local government's carbon emission policy, continue the strengthening of climate risks governance and actively manage greenhouse gas emissions. For climate-related disclosure, support and adherence with Task Force on Climate-related Financial Disclosures ("TCFD") suggestions have been implemented. At the same time, we have also announced our contribution and determination to the 1.5°C goal, to achieve net-zero greenhouse gas emissions by 2050, and limit global warming to 1.5°C.

To ensure a more scientifically fair calculation methodology for our carbon reduction targets, Hon Hai submitted an ambitiously stringent 1.5°C commitment to the Science Based Targets initiative (SBTi) in January 2021. At present, we have brought onboard third-party consultant Carbon Trust to assist in the setting of scientific carbon targets, accurate calculation of carbon footprints, formulation of targets and corresponding strategies in line with our 1.5°C goal, and achieve Hon Hai's target of net zero emissions.

Recently, we have also signed a memorandum of cooperation with international certifier UL, jointly promote the use of Shenzhen Longhua Park as a demonstration site for the "Zero Waste Park" and to strengthen cooperation with supply chain customers for environmental management.

As an emergency response during the early stages of the coronavirus outbreak, we have successively launched self-made face mask production lines in Taiwan, China, India, Hungary, the United States, and Mexico, among others. Within a year's time, the cumulative production of masks for the Group has exceeded 240 million units. Although face masks are technically the simplest product produced in the Group's history, it is one of most symbolic importance. The Group has also contributed surplus mask production capacity to assist communities to strengthen pandemic prevention.

#### **External Honors and Affirmation**

Recently, the Group was awarded the Clarivate Analytics "Top 100 Global Innovators" and is also the only non-state-owned enterprise in Taiwan to have won this award for four consecutive years. It represents the ongoing affirmation of the Group's excellent performance in terms of innovation and influence, active strengthening of international market presence, forward-looking innovations, and thereby establishing long-term competitiveness.

Moreover, Hon Hai has also won the "2019 2020 Taiwan Corporate Sustainability Awards" from the Taiwan Business Sustainability Institute ("TCSA") for two consecutive years, and the British Standards Institute ("BSI") "Sustainability Excellence Award 2020"; In Mainland China, the Group received the "2020 Chinese Enterprises ESG Best Practice" and were selected as the "Excellent ESG Cases of Chinese Enterprises White Paper", both of these awards support the Group's excellent commitments and contributions to ESG issues.

Looking to the future, Hon Hai will continue to uphold the concept of "Sustainable Management = EPS + ESG", promote a culture of friendly environment, and fulfill its role as a corporate citizen. Among them, "3+3" is an important long-term strategy of the group. The first step will entail commitment in the new energy automobile industry, in-turn accelerating the transformation and upgrade of Hon Hai on the path of sustainable management. Most importantly, we aim to continue to Group's expansion, continue to deliver steady value and higher equity for all shareholders.

Chairman Liu, Young-Way

# II. Company Introduction

#### A. Founding

Founding Date: February 20, 1974

Listing date: June 18, 1991

### **B.** Formation History

#### In 1994

- 1. Increased capital to NT\$1,303,000,000.
- 2. Reinvested Vate Technology Co., Ltd.
- 3. Reinvested LUNG HWA Electronics.
- 4. Many new products like AN and AT were developed.

#### In 1995

- 1. Increased capital to NT\$2,279,000,000.
- 2. Reinvested Unimicron Technology Corporation.
- 3. Reinvested United Microelectronics Corporation.
- 4. Many new products like L/P MCA, SGC and RF were developed.
- 5. Huyue Factory carried out its third phase for expansion.

#### In 1996

- 1. Increased capital to NT\$3,580,000,000.
- 2. Reinvested Hongyang Venture Capital Investment Co., Ltd.
- 3. Reinvested Guifeng Co., Ltd.

- 1. Increased capital to NT\$5,118,000,000.
- 2. Set up the heat transfer product business office and environmental-friendly electro-plating technique development department.
- 3. Established the Material Testing Center.

- 1. Increased capital to NT\$7,346,000,000.
- 2. Established the High-Speed Electrical Test Lab, the EMI/RFI Lab and Heat Transfer Lab.
- 3. Listed into The Information Technology 100 (IT 100) by the Business Week of America for the first time.

#### In 1999

- 1. Increased capital to NT\$11,000,000,000.
- 2. Capital was first raised from the international finance market via GDR issuance with 10% premium for issuing, creating a new high in overseas capital raising by domestic enterprises.
- 3. Selected as the Best Management Company in Taiwan by Asian Money.

#### In 2000

- 1. Increased capital to NT\$14,529,000,000.
- 2. Issued US\$345 million of overseas unsecured and transferable corporate bonds.
- 3. Invested Foxconn Optical Technology Inc. through its subsidiary FOTI Holdings Corporation.

- 1. Increased capital to NT\$17,687,800,000.
- 2. Evaluation of Taiwan Ratings as long-term issuer: grade AA- and its prospect: stability.
- 3. Evaluation of Standard & Poor's (S & P): grade BBB and its prospect: stability.
- 4. Became the first largest private manufacturing enterprise in Taiwan.
- 5. It is the earliest manufacturer of quantity production around the world for Intel Pentium 4 CPU Stocket478.
- 6. Issued NT\$5 billion of domestic unsecured ordinary corporate bonds.

- 1. Increased capital to NT\$20,648,970,000.
- 2. According to survey of Taiwan Ratings, it was the first largest manufacturing enterprise in Taiwan.
- 3. Won the first prize of the Best Corporate Strategy by Asiamoney.com.
- 4. Became the first largest exporter in Greater China.

#### In 2003

- 1. Increased capital to NT\$25,191,744,000.
- 2. Issued US\$450 million of overseas unsecured and transferable corporate bonds.
- 3. According to evaluation of IR Magazine, it was awarded the Best Investor Relation in Taiwan.
- 4. Acquired Motorola Chihuahua Factory in Mexico.

- 1. Increased capital to NT\$32,310,231,130.
- 2. Acquired Eimo Oyji of Finland.
- 3. Merged Taiwan Ambit Microsystems (Stock) Company.
- 4. Became the first largest 3C OEM globally.

- 1. Increased capital to NT\$40,383,230,780.
- 2. Invested Antai Power (Stock) Company through its subsidiary Hongyang Venture Capital Investment (Stock) Company.
- 3. Invested Chi Mei Communication Systems Inc. through its subsidiary Transworld Holdings Limited.
- 4. Issued NT\$11,500,000,000 of domestic unsecured ordinary corporate bonds.
- 5. Its overseas subsidiary Foxconn International Holdings Ltd. was listed in Hong Kong.
- 6. Selected as the first largest enterprise in Taiwan firstly by CommonWealth.
- 7. Ranked among the Top 15 of the World's Most Admired Companies in Electronics by Fortune.
- 8. Became a member of Electronic Industry Code of Conduct (EICC), dedicated to promoting corporate social and environmental responsibilities (hereinafter referred to as SER).

- 1. Increased capital to NT\$51,681,387,530.
- 2. Merged Taiwan Premier Image Technology Corp.
- 3. Issued NT\$18,000,000,000 of domestic unsecured and transferable corporate bonds.
- 4. Selected as the Happiest Taiwan Enterprise according to the questionnaire survey of 104 Job Bank.
- 5. Selected as the Most Desirable Company of office staff of Taiwan according to the survey of Cheers.
- 6. Nominated as the Best Investor Relation Company in Taiwan by IR Magazine.
- Nominated as the Best Corporate Governance of the Year in Taiwan by IR Magazine.

- 1. Increased capital to NT\$62,907,665,030.
- 2. Awarded as the Most Admired Enterprise in Taiwan by CommonWealth.
- 3. Nominated as the Best Investor Relation Company in Taiwan by IR Magazine.
- 4. Awarded the Progress Prize for the best investor relation company in Taiwan by IR Magazine.
- 5. Awarded the title of the World's Top 10 Chinese Enterprises of the Year by Asiaweek.
- 6. Ranked 154th among Fortune Global 500 Enterprises.

#### In 2008

- 1. Increased capital to NT\$74,146,234,780.
- 2. Issued NT\$5,180,000,000 of domestic unsecured ordinary corporate bonds.
- 3. Awarded as the Most Admired Enterprise in Taiwan by CommonWealth.
- 4. Ranked 132nd among Fortune Global 500 Enterprises.

- 1. Increased capital to NT\$85,789,318,550.
- 2. Issued NT\$6,820,000,000 of domestic unsecured ordinary corporate bonds.
- 3. Ranked 109th among Fortune Global 500 Enterprises.
- 4. Ranked first among Taiwan enterprises for four consecutive years by Taiwan Ratings.
- 5. Awarded as the Best Management Enterprise in Taiwan by Finance Asia.
- 6. Recognized as one of Asia's Fabulous 50 of Asia by Forbes.

- 1. Increased capital to NT\$96,612,482,030.
- 2. Issued US\$1,000,000,000 of overseas transferable corporate bonds.
- 3. Issued NT\$6,000,000,000 of domestic unsecured ordinary corporate bonds.
- 4. Ranked 176th among the Forbes Global 2000.
- 5. Ranked first among Taiwan Top 1000 Enterprises for five consecutive years according to the evaluation of CommonWealth.
- 6. Ranked first among Taiwan enterprises for five consecutive years by Taiwan Ratings.
- 7. Ranked 194th among the Global 500 Enterprises by (Britain) Financial Times.
- 8. Ranked 112th among Fortune Global 500.
- 9. Awarded as the Most Admired Companies in Taiwan by CommonWealth.

- 1. Increased capital to NT\$106,890,966,630.
- 2. Issued NT\$18,000,000,000 of domestic unsecured ordinary corporate bonds.
- 3. Ranked 189th among Forbes Global 2000.
- 4. Ranked first among Top 1000 Taiwan Enterprises for six consecutive years by CommonWealth.
- 5. Ranked first among Taiwan enterprises for six consecutive years according to the evaluation of Taiwan Ratings.
- 6. Ranked 60th among Fortune Global 500 by Fortune.
- 7. Awarded the Most Admired Enterprise in Taiwan by CommonWealth.

- 1. Increased capital to NT\$118,358,665,270.
- 2. Issued NT\$26,300,000,000 of domestic unsecured ordinary corporate bonds.
- 3. Ranked first among the Top 1000 Taiwan Enterprises for seven consecutive years according to the evaluation of CommonWealth Magazine.
- 4. Ranked first among Taiwan enterprises according to the evaluation of Taiwan Ratings for seven consecutive years.
- 5. Ranked 43rd among Fortune Global 500.
- 6. Ranked 156th among Forbes Global 2000.

#### In 2013

- 1. Increased capital to NT\$131,287,068,400.
- 2. Issued NT\$24,000,000,000 of domestic unsecured ordinary corporate bonds.
- 3. Ranked first among the Top 1000 Taiwan Enterprises for eight consecutive years according to the evaluation of CommonWealth Magazine.
- 4. Ranked first among Taiwan enterprises according to the evaluation of Taiwan Ratings for eight consecutive years.
- 5. Ranked 30th among Fortune Global 500.
- 6. Ranked 113th among Forbes Global 2000.

- 1. Increased capital to NT\$147,934,068,630.
- 2. Issued NT\$39,200,000,000 of domestic unsecured ordinary corporate bonds.
- 3. Ranked first among the Top 1000 Taiwan Enterprises for nine consecutive years according to the evaluation of CommonWealth Magazine.
- 4. Ranked first among Taiwan enterprises according to the evaluation of Taiwan Ratings for nine consecutive years.
- 5. Ranked 32nd among Fortune Global 500.
- 6. Ranked 139th among Forbes Global 2000.

- 1. Increased capital to NT\$156,382,882,280.
- 2. Issued NT\$34,650,000,000 of domestic unsecured ordinary corporate bonds.
- 3. Ranked first among the Top 1000 Taiwan Enterprises for ten consecutive years according to the evaluation of CommonWealth Magazine.
- 4. Ranked first among Taiwan enterprises according to the evaluation of Taiwan Ratings for ten consecutive years.
- 5. Ranked 31st among Fortune Global 500.
- 6. Ranked 122nd among Forbes Global 2000.

- 1. Increased capital to NT\$173,287,382,620.
- 2. Invested in Sharp Corporation.
- 3. Issued NT\$21 billion of domestic unsecured ordinary corporate bonds.
- 4. Ranked 1st among Top 2000 Taiwan Enterprises by CommonWealth Magazine for eleven consecutive years.
- 5. Ranked 1st among Taiwan enterprises by Taiwan Ratings for eleven consecutive years.
- 6. Ranked 25th among Fortune Global 500.
- 7. Ranked 117th among Forbes Global 2000.

- 1. Ranked 1st among Top 2000 Taiwan Enterprises by CommonWealth Magazine for twelve consecutive years.
- 2. Ranked No. 5 among Top 1000 across Taiwan Strait by CommonWealth Magazine.
- Ranked 1st among Taiwan enterprises by Taiwan Ratings for twelve consecutive years
- 4. Ranked No. 27 among Fortune Global 500.
- 5. Ranked No. 98 among Forbes Global 2000; Foxconn was the only company from Taiwan to place within Top 100
- Awarded as the Best Education Promoter in 13th CSR Awards from Global Views Monthly
- 7. Ranked No. 5 of the Most Admired Company by Taiwan's New Generation by Cheers Magazine.
- 8. Nominated for Most Progress in Investor Relations in IR Magazine Awards Greater China.

#### In 2018

- 1. Decreased capital to NT\$138,629,906,090.
- 2. Ranked 1st among Top 2000 Taiwan Enterprises by CommonWealth Magazine for thirteen consecutive years.
- 3. Ranked No. 24 among Fortune Global 500.

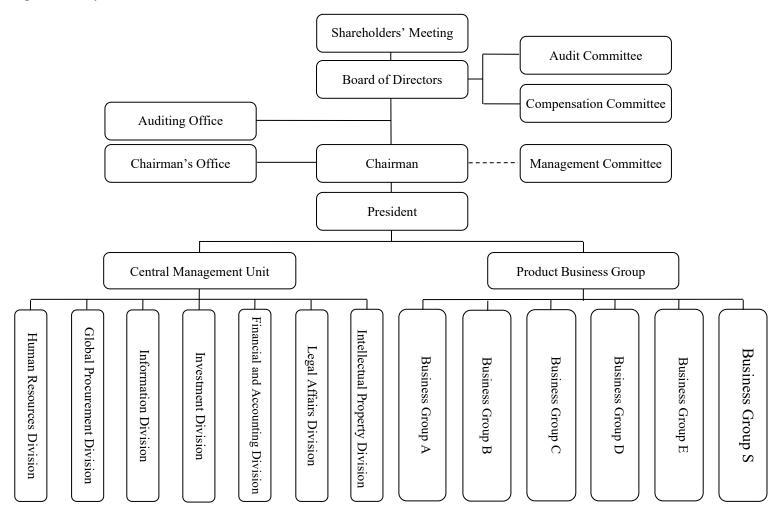
- 1. Increased capital to NT\$138,629,906,090.
- 2. Director Guo, Tai-Ming (Terry) resigns as Chairman.
- 3. Director Liu, Young-Way succeeds as Chairman.
- 4. Ranked 25<sup>th</sup> in Forbes "Top 100 Digital Companies"
- 5. Ranked No. 23 among Fortune Global 500.
- 6. Ranked among Clarivate Analytics "Derwent Top 100 Global Innovators 2020"

- 1. Capital of NT\$138,629,996,090.
- 2. Ranked 26<sup>th</sup> among Fortune Global 500.
- 3. Recipient of the "Galloping Fifty Success Award No. 1 in Revenue for 15 Consecutive Years" and "Fifty Success Award No. 1 in Revenue Growth Rate in 30 Years" by China Credit Information Service, Ltd (A CRIF Company).
- 4. Ranked 1<sup>st</sup> in Manufacturing for 15 consecutive years by the CommonWealth Magazine's "Survey—Top 2000".
- 5. Ranked among Clarivate Analytics "Derwent Top 100 Global Innovators" for 3 consecutive years.
- 6. Awarded the "2020 Taiwan Sustainability Enterprise" Gold Award by the Taiwan Academy of Corporate Sustainability (TACS).
- 7. Awarded "Outstanding Sustainable Resilience Award" by the British Standards Institution (BSI)
- 8. Awarded Silver Award for Epidemic Prevention by the Taiwan Immunization Vision and Strategy (TIVS) association.
- 9. Ranked 4<sup>th</sup> in "Top 100 Most Admired Company by Taiwan's New Generation 2020" by Cheers Magazine.

# **III.** Corporate Governance Report

## A. Organization

(1) Organization System Chart



#### (2) Department Functions

#### **Human Resources Division**

Responsible for comprehensive management of such businesses of the Company as personnel, checking attendance and recruitment etc.

#### **Global Procurement Division**

Responsible for purchasing raw materials needed by the Company for production and manufacturing and adjusting the procurement strategies according to industrial prospects.

#### **Information Division**

Responsible for establishing, maintaining, managing, controlling and auditing the global information system of the Company and setting up safe management and control and firewall and other relevant mechanisms; also in charge of connecting global network communication systems of the Company, ERP, KM, virtual office and other platforms.

#### **Investment Division**

Responsible for the company's strategic investment and post-investment management.

#### Financial and Accounting Division

Responsible for financial and accounting matters, budget preparation and control, capital planning, and scheduling,.

#### **Legal Affairs Division**

Responsible for regulatory compliance of the Company, reviewing of contracts, and handling and processing of litigations.

#### **Intellectual Property Division**

Responsible for the management, use, and strategic planning of the Company's intellectual property and rights; and handling of intellectual property related cases.

#### **Business Group A**

Responsible for smartphones and related operations.

#### **Business Group B**

Responsible for wearables, tablets, laptop computers, smart speakers and related operations.

#### **Business Group C**

Responsible for precision molds, electrical engineering R&D, production, and structural component production and material application related operations, and testing and verification platform services.

### **Business Group D**

Responsible for personal computers, printers, monitors, smart office, smart home, and related operations.

#### **Business Group E**

Responsible for LCD TV, gaming devices, smart robots, electronic control modules, AIOT modules, and related operations.

#### **Business Group S**

Responsible for semiconductor equipment, panel driver IC, amplifiers, and related operations.

### (3) Directors

Date: 04/25/2021

Title	Nationality or Place of Registration	Name	Gender	First Elected Date	Shares held wheleeted	ien	Current Shareholdii		Shares cur held by the spouses and children	heir minor	Main working (education) experience	Concurrent positions in the Company and other companies
	Registration			Date	Number	%	Number	%	Number	%		
Chairman	Republic of China	Liu, Young-Way	М	June 21, 2019	656,219	0.00	656,219	0.00	0	0.00	<ul> <li>Masters of Electrical Engineering and Computer Science, University of Southern California</li> <li>Bachelor of Electrophysics, National Chiao Tung University</li> <li>Chairman, Socle Technology Corporation.</li> <li>Executive Assistant to the Chairman, Hon Hai Precision Industry Co., Ltd.</li> <li>CEO, Princeton Technology Corp.</li> <li>Founder, ADSL IC Design House, Integrated Telecom Express Inc.</li> <li>Founder, ITE Technology Inc.</li> <li>Founder, Young Micro Systems</li> </ul>	<ul> <li>CEO, Hon Hai Precision Industry Co., Ltd.</li> <li>Chairman, Foxsemicon Integrated Technology Inc.</li> <li>Chairman, Foxtron Vehicle Technologies Co.,Ltd.</li> <li>Director, Shanghai Ketai Century Technology Co., Ltd.</li> </ul>
Director	Republic of China	Hon Jin International Investment Co., Ltd.	1	June 8, 2007	1,483,078	0.01	1,483,078	0.01	0	0.00	None	None

Title	Nationality or Place of Registration	Name	Gender	First Elected Date	Shares held w	hen	Current Shareholdi		Shares curr held by the spouses and childre	heir minor	Main working (education) experience	Concurrent positions in the Company and other companies
Title	or Place of Registration	Name Representative: Jay Lee	M	Elected	Number	0.00	Number 0	%	•	%	PhD. Electrical Engineering, George Washington University     Member, Global Future Council on Advanced Manufacturing and Production, World Economic Forum     Founding Director, Intelligent Maintenance Systems (IMS), National Science Foundation (NSF)     Founding Director, The Artificial Intelligence Center	-
											Development and Manufacturing, United Technologies Research	Wisconsin, Inc.

Title	Nationality or Place of Registration	Name	Gender	First Elected Date	Shares held wl elected	nen	Current Shareholdi		Shares cur held by t spouses and childre	heir l minor	Main working (education) experience	Concurrent positions in the Company and other companies
	Registi ation			Date	Number	%	Number	%	Number	%		
											Center (UTRC)  • Founding Member, Digital Manufacturing and Design Innovation Institute (DMDII) and MForesight  • Member, Government Joint-Team, Technology Reinvestment Program (TRP), White House  • Researcher, Industrial Research Institute, Ministry of International Trade and Industry (MITI)  • Founder, Predictronics, NSF ICorp  • Selected as 30 Visionary Leaders in Smart Manufacturing by SME in 2016  • Selected as Top 20 Influential Professors in Smart Manufacturing by SME in 2020	

Title	Nationality or Place of Registration	Name	Gender	First Elected Date	Shares held when elected		Current Shareholding		Shares currently held by their spouses and minor children		Main working (education) experience	Concurrent positions in the Company and other companies	
	Tregisti ation			Date	Number	%	Number	%	Number	%			
Director		Gou,Tai-ming (Terry Gou)	М	February 20, 1974	1,334,668,518	9.63	1,342,198,518	9.68	0	0.00	<ul> <li>Taipei College of Maritime Technology</li> <li>Founder, Foxconn Technology Group</li> <li>Director of Taiwan Electrical Equipment Association</li> <li>Chairman of Mold Industry Association</li> </ul>	None	
Director	Republic of China	Lu, Fang-ming	М	June 8, 2010	6,177,580	0.04	6,729,580	0.05	1,199,012	0.01	<ul> <li>Master degree from Dept. of Applied Physics, Chung Yuan Christian University</li> <li>General Manager of Asia-Pacific Region, Lingyun Science and Technology Co., Ltd.</li> <li>General Manager of Computer System Products of HP Taiwan</li> </ul>	<ul> <li>President of Asia Pacific Telecom</li> <li>Trust Fund Manager, Asian Pay Television Trust</li> </ul>	
Director	Republic of China	Hon Jin International Investment Co., Ltd.	-	June 8, 2007	1,483,078	0.01	1,483,078	0.01	0	0.00	None	None	

Title	Nationality or Place of Registration	Name	Gender	First Elected Date	Shares held whelected	nen	Current Shareholdii	Shareholding		rently heir minor	Main working (education) experience	Concurrent positions in the Company and other companies
					Number	%	Number	%	Number	%		
		Representative: Lu, Sung-ching	М	February 21, 2000	2,400	0.00	2,400	0.00	3,523	0.00	<ul> <li>Bachelor of Science, and Mechanical Engineering, University of Illinois at Urbana-Champaign</li> <li>Director, Hon Hai Precision Industry Co., Ltd.</li> <li>TE Connectivity Ltd.</li> <li>General Motors Corporation</li> </ul>	Executive Director, Chairman and CEO, Foxconn Interconnect Technology Ltd.
	Republic of China	Fu Chu Technology	-	June 21, 2019	10,560	0.00	10,560	0.00	0	0.00	None	None
Director	Republic of China	Christina Yee-ru Liu	F	June 1, 2020	0	0.00	50,000	0.00	0	0.00	<ul> <li>Ph.D. in Economics, The University of Chicago (specialization in History of Economic Thought, International Trade, and International Finance)</li> <li>Minister of Finance of the Republic of China</li> <li>Minister of the Council for Economic Planning and Development, Taiwan</li> <li>Legislator (Two-terms), Taiwan</li> </ul>	<ul> <li>Managing Director, Bellwether International Group, Hong Kong</li> <li>Member, Global Council of Asia Society (USA)</li> <li>Adjunct Professor, Department of Finance, National Taiwan University</li> <li>Senior Consultant, Chinese National Federation of Industries</li> <li>Consultant, Taiwan Electrical and Electronic</li> </ul>

Title	Nationality or Place of Registration	Name	Gender	First Elected Date	d elected		Current Shareholding		Shares currently held by their spouses and mino children		Main working (education) experience	Concurrent positions in the Company and other companies
				2	Number	%	Number	%	Number	%	6	
											<ul> <li>Member, Economic Development Commission, Hong Kong</li> <li>Chief Economic Advisor, ChinaTrust Financial Holding Co., Ltd., Taiwan</li> <li>Chief Economic Advisor, Daiwa Institute of Research, Tokyo</li> <li>Board Member, Taiwan Fund (listed NYSE)</li> <li>Board Member, Taiwan Fund (listed NYSE)</li> <li>Board Member, Taiwan Stock Exchange</li> <li>Professor and Director, Department of Finance and Graduate Institute of Finance, National Taiwan University</li> <li>Professor at numerous universities including City University of New York, Australian National University, Chinese University (Hong Kong), Tsinghua University (Beijing), and Nanjing University (Nanjing).</li> </ul>	Manufacturers' Association
Independent Director	Republic of China	James Wang	M	January 31, 2018	0	0.00	0	0.00	0	0.00	<ul><li>Business Administration, National Taiwan University</li><li>EMBA Business</li></ul>	• Independent Director and Audit Committee Chair, HannStar Board Corporation.

Title	Nationality or Place of Registration	Name	Gender	First Elected Date	Shares held when elected		Current Shareholding		Shares currently held by their spouses and minor children		Main working (education) experience	Concurrent positions in the Company and other companies
	<b>g</b>				Number	%	Number	%	Number	%		
											Administration, National Taiwan University  Chairman, Les enphants Co. Ltd  Executive Director, Chain Stores and Franchise Association  Executive Director, Marketing Communication Executive International  Executive Director, Taiwan Excellent Brand Association	<ul> <li>Independent Director, Audit and Remuneration         Committee Member, Luo Lih Fen Holding</li> <li>Independent Director, Audit and Remuneration         Committee Member, Apex Medical Corporation.</li> <li>Remuneration Committee Member, E &amp; E Recycling</li> </ul>
Independent Director	Republic of China	Kuo, Tei-Wei	М	June 21, 2019	0	0.00	C	0.00	0	0.00	<ul> <li>PhD. Computer Science, University of Texas at Austin</li> <li>Masters of Computer Science, University of Texas at Austin</li> <li>Bachelor of Computer Science, National Taiwan University</li> <li>Acting President, National Taiwan University</li> <li>Academic Vice President, National Taiwan University</li> <li>Distinguished Researcher and Director, Research Center for Information Technology, Academia Sinica</li> <li>Convener, Ministry of</li> </ul>	Distinguished Professor,     Department of Computer     Science and Information     Engineering, National     Taiwan University     Chair Professor, Information     Engineering, College of     Engineering Director, and     Senior Consultant to the     President, City University of     Hong Kong

Title	Nationality or Place of Registration		Gender	First Elected Date	Shares held whele elected	ien	Current Shareholdi		Shares curr held by the spouses and childre	heir minor	Main working (education) experience	Concurrent positions in the Company and other companies
	Registi ation			Date	Number	%	Number	%	Number	%		
											Science and Technology/Department of Engineering and Technologies • Distinguished Professor, Department of Computer Science and Information Engineering, National Taiwan University	
Independent Director	Republic of China	Kung, Kuo-Chuan	M	June 21, 2019	0	0.00	0	0.00	0	0.00	<ul> <li>Masters of Business Administration, Harvard Business School.</li> <li>Bachelor Degree, Dartmouth College</li> <li>Partner, Greater China General Manager, MBK Partners, L.P.</li> <li>Managing Director, The Carlyle Group</li> </ul>	Managing Partner, Nexus     Point Advisors (HK) Limited.

Note1: (Independent) Directors election date is June 21, 2019, and assumes office on July 1, 2019, for a term of 3 years.

Note2: Directors' shares held under the names of other parties: None.

Note3: Directors is the spouse or a relative within the second degree or closer of other managers, directors, or supervisors: None.

Note4: Combined Chairman and CEO explanation and measures: The Company operates with a combined Chairman and CEO system which enhances operational efficiency and policy execution efficiency. Meanwhile, there are constant efforts to train and find a suitable managerial candidate; additionally, the Chairman maintains a constant channel of communication with

updates to the Board of Directors regarding the Company's operations and corporate governance initiatives. In the future, the Company plans to increase independent director representation on the Board, to further enhance supervision. Currently, the Company has the below specific measures:

- 1. 3 Independent Directors with financial, accounting, and information engineering expertise, to effectively supervise the Company.
- 2. The Company has established an Audit Committee, comprised of 3 Independent Directors, and majority of which are not concurrent employees or managers of the Company.
- 3. In accordance with Corporate Governance principles, Independent Directors at key committees can fully discuss matters and freely propose suggestions to the Board.

Note5: Fu Chu Technology representative Christina Yee-ru Liu was assigned after resignation of representative Tai, Cheng-wu on June 1, 2020.

#### (4) Major Institutional Shareholders

04/25/2021

Name of Institutional Shareholder	Name of Major Shareholders	Percentage		
Hon Jin International Investment Co., Ltd.	Hongyuan International Investment Co., Ltd.	50%		
	Hongqi International Investment Co., Ltd.	50%		
Eu Chu Tasha alasu Ca I td	YongLin Healthcare Foundation	28.56%		
Fu Chu Technology Co., Ltd.	Yonglin Foundation	71.44%		

# (5) Principal shareholder of corporate shareholders with a juridical person as its major shareholder

04/25/2021

Name	Name of Major Shareholders	Percentage		
Hongyuan International Investment Co., Ltd.	Hon Hai Precision Industry Co., Ltd.	100%		
Hongqi International Investment Co., Ltd.	Hon Hai Precision Industry Co., Ltd.	100%		
YongLin Healthcare Foundation	Shi, Fu-Hua	100%		
Yonglin Foundation	Lin, Shu-Ru	100%		

Note: Institutional shareholders that are not corporate, shall disclose the major shareholders and shares, that is to disclose the sponsors name and donation ratio.

#### (6) Professional knowledge and independence check matrix of directors

Qualification	Has over five years work experience and following professional qualifications			Independence Attribute (See Notes Below)												Concurrent
Name	Business, Legal Affairs, Finance, Accounting, Lecturer or above in Colleges in Related departments	Judge, Prosecutor, Attorney, CPA or National Certified Professionals	Business, Legal Affairs, Finance, Accounting or Related Work Experience	1	2	3	4	5	6	7	8	9	10	11	12	independent director position in other publicly traded companies
Liu, Young-Way			✓			✓	✓	✓	✓		✓	✓	✓	✓	✓	0
Jay Lee	✓		✓			✓	✓	✓	✓	✓	✓	✓	✓	✓		0
Gou, Tai-ming			✓				✓	✓	✓	✓	✓	✓	✓	✓	✓	0
Lu, Fang-ming			✓			<b>~</b>	<b>✓</b>	<b>✓</b>	<b>~</b>	✓	✓	<b>~</b>	✓	✓		0
Lu, Sung-ching			<b>✓</b>			>	>	>	>	>	✓	>	✓	✓		0
Christina Yee-ru Liu			<b>✓</b>	<b>\</b>	>	>	>	>	>	>	✓	>	✓	✓		0
James Wang			<b>√</b>	✓	<b>✓</b>	<b>√</b>	<b>√</b>	<b>✓</b>	<b>√</b>	<b>√</b>	✓	<b>√</b>	✓	✓	✓	3
Kuo, Tei-Wei	✓			✓	<b>✓</b>	<b>✓</b>	<b>√</b>	<b>✓</b>	<b>✓</b>	<b>√</b>	✓	<b>✓</b>	✓	✓	✓	0
Kung, Kuo-Chuan			✓	✓	✓	✓	✓	✓	✓	✓	✓	✓	✓	✓	✓	0

**Notes:** The Directors comply with the following conditions from two years before being elected and appointed, and during his tenure in office:

- (1) Not an employee of the Company or any of its affiliates.
- (2) Not a director or supervisor of affiliated companies. Not applicable in cases where the person is an independent director

- of the parent company, any subsidiary, or subsidiary of the same parent company, as appointed in accordance with the Act or with the laws of the country of the parent or subsidiary.
- (3) Not a nature-person shareholder who holds shares, together with those held by the person's spouse, minor children, or held by the person under other's names, in an aggregate amount of one percent or more of the total number of issued shares of the company or ranks as one of its top ten shareholders.
- (4) Not a manager in the preceding first subparagraphs, or not a spouse, relative within the second degree of kinship, or lineal relative within the third degree of kinship, or any of the above persons in the preceding second and third subparagraphs.
- (5) Not a director, supervisor, or employee of a corporate/institutional shareholder that directly holds five percent or more of the total number of issued shares of the company, or ranks as one of its top five shareholders, or being appointed based on subparagraph 1 or 2 of Article 27 of the Corporate Law. Not applicable in cases where the person is an independent director of the parent company, any subsidiary, or subsidiary of the same parent company, as appointed in accordance with the Act or with the laws of the country of the parent or subsidiary.
- (6) Not a director of the Company or a director, supervisor, office holding half or more of the share that controlled by one person. (Not applicable in cases where the person is an independent director of the parent company, any subsidiary, or subsidiary of the same parent company, as appointed in accordance with the Act or with the laws of the country of the parent or subsidiary).
- (7) Not the same person or spouse that designated as directors (directors), supervisors (supervisors) or equivalent position of the company, or as other company's chairman, general manager and employees. Not applicable in cases where the person is an independent director of the parent company, any subsidiary, or subsidiary of the same parent company, as appointed in accordance with the Act or with the laws of the country of the parent or subsidiary.
- (8) Not a director, supervisor, officer, or shareholder holding 5% or more of the share, of a specified company or institution that has a financial or business relationship with the Company. Not applicable in cases where the specified company or institution holding more than 20% but less than 50% of the share, and the person is an independent director of the parent company, any subsidiary, or subsidiary of the same parent company, as appointed in accordance with the Act or with the laws of the country of the parent or subsidiary.
- (9) Not a professional individual who, or an owner, partner, director, supervisor, or officer of a sole proprietorship, partnership, company, or institution that, provides auditing, commercial, legal, financial, accounting services or consultation to the Company that received remuneration more than NT\$50,000 or to any affiliate of the Company, or a spouse thereof. Not applicable in cases where the person is member of Compensation committee or, Public Tender Offer Committee, or Business Mergers and Acquisitions, that exercise related regulations according to Securities and Exchange Act or M&A Act.
- (10) Not having a marital relationship, or a relative within the second degree of kinship to any other director of the Company.
- (11) Not been a person of any conditions defined in Article 30 of the Company Law.
- (12) Not a governmental, juridical person or its Representative as defined in Article 27 of the Company Law.

### (7) Diversity within the members of the Board of Directors:

The Company has set "Corporate Governance Practical Principles" to ensure boards' diversity. The members of the Board of Directors should be diversified and possess the below skills:

- 1. Operational judgement skills.
- 2. Accounting and financial analysis skills.
- 3. Operational management skills.
- 4. Crisis management skills.
- 5. Industry knowledge.
- 6. Global market view.
- 7. Leadership skills.
- 8. Decision making skills.

Core Items		Indepo Dire Ten			Industry	Knowledg	e	Pr	ofessional	Competenc	y
Name	Position	Less than 3 Years	More than 3 Years	Manufa cturing	Brand and Channel	Technical Research	Financial Investment	Engineering Technology	Informat ion Engineer ing	Finance & Accounting	Marketing
Liu, Young-Way	Chairman			<b>✓</b>				✓			
Jay Lee	Vice Chairman			✓		✓		✓			
Gou,Tai-ming (Terry Gou)	Director			✓				✓			
Lu, Fang-ming	Director			✓				✓			
Lu, Sung-ching	Director			✓				✓			
Christina Yee-ru Liu	Director						✓			<b>✓</b>	
James Wang	Independent Director		✓		<b>✓</b>					<b>✓</b>	<b>✓</b>
Kuo, Tei-Wei	Independent Director	<b>√</b>				<b>√</b>			<b>√</b>		
Kung, Kuo-Chuan	Independent Director	✓					✓			✓	

Note: Concurrently an employee of the Company accounts for 22.22% and 33.33% of directors and independent directors respectively. 2 and 1 independent director tenure average below and above 3 years respectively, 3 directors are aged between 51-60 and 6 between 61-70 years of age.

The Company places great importance on the gender diversity of the Board, and aims for an above 10% female representation, currently of 9 directors, there is 1 female director achieving 11% female representation on the board. The Board has established diversity policies within with the Company's "Corporate Governance Practical Principles", and are disclosed on the Company website and Market Observation Post System.

# (8) Management Team Information

Date: 04/25/2021

Position	Nationality	Name	Gender	Inauguration Date	Shareh	nolding Currently holding shares of spouses and minor children		ouses	Main experience (education background)	Concurrent positions at other companies
					Number	%	Number	%	, ,	
Chairman and President	Republic of China	Liu, Young-Way	М	Jul. 01, 2019	656,219	0.00	0	0.00	<ul> <li>Masters of Electrical Engineering and Computer Science, University of Southern California</li> <li>Bachelor of Electrophysics, National Chiao Tung University</li> <li>Chairman, Socle Technology Corporation.</li> <li>Executive Assistant to the Chairman, Hon Hai Precision Industry Co., Ltd.</li> <li>CEO, Princeton Technology Corp.</li> <li>Founder, ADSL IC Design House, Integrated Telecom Express Inc.</li> <li>Founder, ITE Technology Inc.</li> <li>Founder, Young Micro Systems</li> </ul>	<ul> <li>Chairman, Foxsemicon Integrated Technology Inc.</li> <li>Chairman, Foxtron Vehicle Technologies Co.,Ltd.</li> <li>Director, Shanghai Ketai Century Technology Co., Ltd.</li> </ul>
Department General Manager	Republic of China	Wang, Cheng-Yang	М	Jan 01, 2020	47	0.00	0	0.00	<ul> <li>MBA, University of Tennessee</li> <li>VP, WLBG SonyEricsson Product Group, Foxconn Interconnect Technology Limited</li> </ul>	None
Department General Manager	Republic of China	Chiang, Chih-Siung	М	Jan 01, 2020	546,919	0.00	84,485	0.00	Feng Chia University	Chairman, Hangzhou Jiangyu Innovation Medical Technology Co., Ltd. Chairman, Innovative & Intelligent Factory Accelerator (Shenzhen) Co., Ltd Chairman, Jiangyu Innovation Medical Technology Chengdu CO.,LTD Director, Shanghai Fusharp Sales Co.,Ltd.

Position	Nationality	Name	Gender	Inauguration Date	Shareh		Currently h shares of sp and min childre	ouses or	Main experience (education background)	Concurrent positions at other companies
					Number	%	Number	%	(caucation sucing varia)	
Department General Manager	Republic of China	Lin, Chung-Cheng	М	Jan 01, 2020	144,589	0.00	2,962	0.00	<ul> <li>Mechanical Engineering, Minghsin University of Science and Technology</li> <li>Director, ESON Precision Engineering Co. Ltd.</li> <li>Statutory Director, FOXCONN JAPAN CO., LTD.</li> </ul>	<ul> <li>Director, SHARP Corporation</li> <li>Director, Fine Tech Corporation</li> <li>Director, Foxconn Baja California S.A. de C.V.</li> <li>Director, Foxconn Precision Imaging Pte Ltd</li> </ul>
Department General Manager	Republic of China	Chu, Cheng-Qing	М	Jan 01, 2020	100,409	0.00	0	0.00	Mechanical Engineering, National Cheng Kung University	<ul> <li>Director, View Great Limited</li> <li>Chairman, Futaijie Technology</li> <li>Development (Shenzhen) Co., Ltd.</li> </ul>
Accounting Director	Republic of China	Chou, Zong-kai	М	Jul 20, 2010	0	0.00	0	0.00	<ul> <li>Master's Degree in accounting, Long Island University</li> <li>Manager of Deloitte &amp; Touche, Taiwan</li> <li>Lecturer of Hsing Wu University, Taiwan</li> </ul>	<ul> <li>Director of Apex Gold Limited</li> <li>Director of China Galaxy Enterprises Limited</li> <li>Director of FAS International Holdings Pte. Ltd.</li> <li>Director of Foxconn Singapore Pte Ltd.</li> <li>Director of High Precision Holdings Limited.</li> <li>Director of Operate Technology Limited.</li> <li>Director of Precision Technology Investments Pte. Ltd.</li> </ul>

Position	Nationality	Name	Gender	Inauguration Date	Shareh		Currently h shares of sp and min childre	ouses or	Main experience (education background)	Concurrent positions at other companies
					Number	%	Number	%	,	
Financial Director	Republic of China	Huang, De-cai	М	Apr. 15, 1998	1,266,126	0.01	0	0.00	Graduated from National Chiao Tung University, Taiwan     Financial director of Vanguard International Semiconductor Corporation     Manager of Taiwan Philip Co. Company	<ul> <li>Chairman, Liyi International Investment Co., Ltd.</li> <li>Chairman, Hongyuan International Investment Co., Ltd.</li> <li>Chairman of Hongyang Venture Capital Investment Co., Ltd.,</li> <li>Chairman, Hon Jin International Investment Co., Ltd.</li> <li>Chairman, Hongqi International Investment Co., Ltd.</li> <li>Chairman, Hongqi International Investment Co., Ltd.</li> <li>Chairman, Bon Shin International Investments Co., Ltd.</li> <li>Chairman, Hongfu (Shenzhen) Equity Investment Fund Management Co., Ltd.</li> <li>Director, Zhong Yuan Rong Chuang Foundation Management (Henan) Co., Ltd.,</li> <li>Director of Zhong Yuan (Henan) Financing and Rental Co., Ltd.</li> <li>Director, Jinchangzhi Technology (Shenzhen) Co, Ltd.</li> <li>Director, Fulong Credit Loan (Shenzhen) Co, Ltd.</li> <li>Director, Zhunshida International Supply Chain Management Co., Ltd.</li> <li>Director of Jiaming Financial Leasing (Shanghai) Co., Ltd.</li> <li>Director of Zhengzhou Airport Economic comprehensive Experiment Zone Zhongyuan Inclusive Finance Co., Ltd.</li> <li>Director, Jinan Property Development Co., Ltd.</li> <li>Director, QUKUAILIAN</li> </ul>

Number % Number %  INFORMATION TECHNOI (SHENZHEN) CO., LTD.  Executive Director, Hong Di Management Consultants (SI Co., Ltd.  Director, Chained Finance	Position	Nationality	Name	Gender	Inauguration Date	Shareholding				and minor		Main experience (education background)	Concurrent positions at other companies
(SHENZHEN) CO., LTD.  • Executive Director, Hong Di Management Consultants (SI Co., Ltd.  • Director, Chained Finance						Number	%	Number	%	, ,			
Director, Chained Finance Li     Director, Foxconn (Far East)     Limited(Cayman)     Director, Foxconn (Far East)     Limited(HK)     Director, Foxconn Capital Li     Director, Foxteq Holdings In     Director, Foxteq Integration,     Director, Rich Dreams Netw     Technology Limited     Director, Talent Sky Holding											<ul> <li>Executive Director, Hong Ding Management Consultants (Shenzhen) Co., Ltd.</li> <li>Director, Chained Finance Limited(Cayman)</li> <li>Director, Chained Finance Limited(HK)</li> <li>Director, Foxconn (Far East) Limited(Cayman)</li> <li>Director, Foxconn (Far East) Limited(HK)</li> <li>Director, Foxconn Capital Limited</li> <li>Director, Foxteq Holdings Inc.</li> <li>Director, Foxteq Integration,Inc.</li> <li>Director, HCM International Company</li> <li>Director, Rich Dreams Network</li> </ul>		

Note 1: Management holding shares in the name of others: None

Note 2: Management has spouse or second-degree relative holding a position as manager: None

Note3: Combined Chairman and CEO explanation and measures: The Company operates with a combined Chairman and CEO system which enhances operational efficiency and policy execution efficiency. Meanwhile, there are constant efforts to train and find a suitable managerial candidate; additionally, the Chairman maintains a constant channel of communication with updates to the Board of Directors regarding the Company's operations and corporate governance initiatives. In the future, the Company plans to increase independent director representation on the Board, to further enhance supervision. Currently, the Company has the below specific measures:

- 1. 3 Independent Directors with financial, accounting, and information engineering expertise, to effectively supervise the Company.
- 2. The Company has established an Audit Committee, comprised of 3 Independent Directors, and majority of which are not concurrent employees or managers of the Company.
- 3. In accordance with Corporate Governance principles, Independent Directors at key committees can fully discuss matters and freely propose suggestions to the Board.

## (9) Remuneration paid to Directors, Supervisors and management team in the most recent fiscal year

# (a) Remuneration of Directors and Independent Directors

Unit: NT\$000

				Com	pensation	n of Di	irectors			D	-4 -£ A		Relevant	rem	uneration	of part-ti	ime pe	rsonnel		D	-£ A	Is th	
			erations A)	allo	irement owance (B)	distri	uneration from bution of ings (C)	ex	usiness ecution enses (D)	B, C a	nt of A, and D to ofit after	mone and exper	neration, y award special nses etc. (E)		etirement lowance (F)	from e	oyee prarning	rofit sha s distrib lote 1)	ring ution	B, C, 1	of A, D, E, F to net fter tax	Is there any remuneration from other invested businesses apart from subsidiaries	
Title	Name (Note 2)	The Company	All companies within the consolidated financial statement	The Company	All companies within the consolidated financial statement	The Co	All companies within the consolidated financial statement	The Company	All companies within the consolidated financial statement	The Company	All companies within the consolidated financial statement	The Company	All companies within the consolidated financial statement	The Company	All companies within the consolidated financial statement	Company	The	consolidat ed financial	companies within the	The Company	All companies within the consolidated financial statement	meration from other inv apart from subsidiaries	
		mpany	es within the d financial nent	mpany	es within the d financial nent	Company	es within the d financial nent	mpany	es within the d financial nent	mpany	es within the d financial nent	mpany	es within the d financial ment	mpany	es within the d financial nent	Cash dividends	Stock dividends	Cash dividends	Stock dividends	mpany	es within the d financial nent	ther invested ldiaries	
Directors	Liu, Young-Way  Hon Jin International Investment Co., Ltd.  Representative: Jay Lee Gou, Tai-ming (Terry Gou)  Lu, Fang-ming Hon Jin International Investment Co., Ltd.  Representative: Lu, Sung-Ching Fu Chu Technology Co., Ltd.  Representative: Tai, Cheng-wu (resigned)  Representative: Christina Yee-ru Liu	2,300	2,300	0	0	C	0	0	0	0.0023	0.0023	109,993	232,838	0	38	92,610	0	222,335	0	0.2013	0.4494	10,895	

				Comp	pensation	n of Di	rectors			D	-  -		Relevant	rem	uneration	of part-ti	ime pe	rsonnel		D	-£ A	Is th
			erations A)	allo	rement wance (B)	f distri	ineration from bution of ings (C)	ex	usiness secution enses (D)	В, Са	nt of A, and D to ofit after	mone and exper	neration, y award special nses etc. (E)		etirement lowance (F)	from e	oyee prearnings (G) (N	rofit sha s distrib lote 1)	ring ution			there any remuneration from other invested businesses apart from subsidiaries
110e	Name (Note 2)	The Co	All companies work consolidated fir statement	The Co	All companies wi consolidated fin statement	The Co	All companies within the consolidated financial statement	The Company	All companies within the consolidated financial statement	The Co	All companies wi consolidated fir statement	The Company	All companies wi consolidated fin statement	The Company	All companies wi consolidated fin statement	Company	The	consolidat ed financial	companies within the	The Company	All companies wi consolidated fin statement	neration from ot apart from subsi
		Company	es within the d financial nent	Company	es within the d financial nent	Company	es within the d financial nent	mpany	es within the d financial ment	Company	es within the d financial nent	mpany	es within the d financial ment	mpany	es within the d financial nent	Cash dividends	Stock dividends	Cash dividends	Stock dividends	mpany	es within the d financial nent	om other invested subsidiaries
Indepo	James Wang																					
indent Di	James Wang  Kuo, Tei-Wei  Kung, Kuo-Chuan	20,412	20,412	0	0	C	0	0	0	0.0201	0.0201	(	0	0	0	0	0	0	0	0.0201	0.0201	0
rectors	Kung, Kuo-Chuan																					

Please state the policy, system, standards and structure of independent directors' remuneration, and describe the correlation with the amount of remuneration according to the responsibilities, risks, and investment time:

- (1) Remuneration policy, systems, standards and structure
  - A. Independent director remuneration and attendance fees are proposed and processed according to "Director remuneration allocation policies".
  - B. Independent director attendance fees: according to business execution expenses, and calculated based on the attendance of board, audit committee, and compensation committee meetings.
- (2) Correlation with the amount of remuneration according to the responsibilities, risks, and investment time
  - A. The Company's Articles of Incorporation does not specify director remuneration.
  - B. Independent directors' compensation is issued on a monthly basis.
  - C. The attendance fee is based on the actual number of attendances as the standard for issuance, and no variable or other remuneration is paid.
  - D. In order to maintain balance between sustainable and risk management, the Company reviews "Director remuneration allocation policies" on a yearly basis.

Other than disclosure in the above table, Directors remunerations earned by providing services (e.g. providing consulting services as a non-employee) to the Company and all consolidated entities in the most recent financial statements: None

Note 1: NT\$6,001,329,000 is set aside for employee remuneration for 2020 according to the resolution of the Board of Directors. It was calculated used last year's actual allocation ratio.

Note 2: Fu Chu Technology representative Christina Yee-ru Liu was assigned after resignation of representative Tai, Cheng-wu on June 1, 2020.

# **Range of Remunerations for Directors**

		Names of	Directors	
Range of remunerations paid to directors	Summation of the fir	st 4 items (A+B+C+D)	Summation of the first 7 i	tems (A+B+C+D+E+F+G)
	The Company	All companies involved in financial statement (H)	The Company	Parent company and all reinvestments (I)
Under NT\$1,000,000	Liu Young-Way, Hon Jin International Investment Co.; Ltd.; Jay Lee; Gou, Tai-ming (Terry Gou); Lu, Fang-ming; Lu, Sung-Ching; Tai, Cheng-wu; Christina Yee-ru Liu	Liu, Young-Way; Hon Jin International Investment Co.; Jay Lee; Gou, Tai-ming (Terry Gou); Lu, Fang-ming; Lu, Sung-Ching; Tai, Cheng-wu; Christina Yee-ru Liu	Hon Jin International Investment Co., Ltd.; Jay Lee; Gou, Tai-ming (Terry Gou); Lu, Fang-ming; Lu, Sung-Ching; Tai, Cheng-wu; Christina Yee-ru Liu	Hon Jin International Investment Co., Ltd.; Gou, Tai-ming (Terry Gou); Lu, Fang-ming; Christina Yee-ru Liu
NT\$1,000,000 (included) ~ NT\$2,000,000 (excluded)	-	-	-	-
NT\$2,000,000 (included) ~ NT\$3,500,000 (excluded)	Fu Chu Technology Co., Ltd.	Fu Chu Technology Co., Ltd.	Fu Chu Technology Co., Ltd.	Fu Chu Technology Co., Ltd.
NT\$3,500,000 (included) ~ NT\$5,000,000 (excluded)	-	-	-	-
NT\$5,000,000 (included) ~ NT\$10,000,000 (excluded)	James Wang; Kuo, Tei-Wei; Kung, Kuo-Chuan	James Wang; Kuo, Tei-Wei; Kung, Kuo-Chuan	James Wang; Kuo, Tei-Wei; Kung, Kuo-Chuan	James Wang; Kuo, Tei-Wei; Kung, Kuo-Chuan
NT\$10,000,000 (included) ~ NT\$15,000,000 (excluded)	-	-	-	Tai, Cheng-wu
NT\$15,000,000 (included) ~ NT\$30,000,000 (excluded)	-	-	-	Jay Lee
NT\$30,000,000 (included) ~ NT\$50,000,000 (excluded)	-	-	-	-
NT\$50,000,000 (included) ~ NT\$100,000,000 (excluded)	-	-	-	-
Over NT\$100,000,000	-	-	Liu, Young-Way;	Liu, Young-Way; Lu, Sung-Ching
Total	12	12	12	12

# (b) Remuneration paid to the management team

		Remunera	ations (A)		t allowance	Money a special pa	yment etc.	Earning dis		dividends fo	or personnel	Rate of tot of A, B, C pure profit	and D to s after tax	Remuneration businesses apa
Title	Name (Note2)	The Com	All comp	The Com	All comp	The Com	omp cial	The Compar	ny	All compan in financial	ies involved statement		All companies financial stater	ir ir
		Company	companies in the incial statement	Company	companies in the uncial statement	Company	nanies in the statement	Cash Dividends	Stock Dividends	Cash Dividends	Stock Dividends	Company	nanies in the statement	om other invested from subsidiaries.
General Manager	Liu, Young-Way													
Department General Manager	Wang, Cheng-Yang													
Department General Manager	Chiang, Chih- Siung													
Department General Manager	Lin, Chung-Cheng	107.386	108.407	646	646	35.074	35.245	503,225	0	503,225	0	0.6349	0.6361	0
Department General Manager	Chu, Cheng-Qing													
Financial Director	Huang, De-cai													
Accounting Director	Chou, Zong-kai													

Note: NT\$6,001,329 is set aside for employee remuneration for 2020 according to the resolution of the Board of Directors. It was calculated used last year's actual allocation ratio.

## Range of Remunerations for the management team

D C (1.14 1 11 4 1	Names of General Manage	ers and Deputy General Managers
Range of remuneration paid to general managers and deputy general managers	The Company	All companies in the financial statement (E)
Under NT\$1,000,000	-	-
NT\$1,000,000 (included) ~ NT\$2,000,000 (excluded)	-	-
NT\$2,000,000 (included) ~ NT\$3,500,000 (excluded)	-	-
NT\$3,500,000 (included) ~ NT\$5,000,000 (excluded)	-	-
NT\$5,000,000 (included) ~ NT\$10,000,000 (excluded)	-	-
NT\$10,000,000 (included) ~ NT\$15,000,000 (excluded)	-	-
NT\$15,000,000 (included) ~ NT\$30,000,000 (excluded)	Chou, Zong-kai	Chou, Zong-kai
NT\$30,000,000 (included) ~ NT\$50,000,000 (excluded)	-	-
NT\$50,000,000 (included) ~ NT\$100,000,000 (excluded)	Chiang, Chih- Siung; Lin, Chung-Cheng; Chu,	Chiang, Chih- Siung; Lin, Chung-Cheng; Chu,
1\1\530,000,000 (included) ~ 1\1\5100,000,000 (excluded)	Cheng-Qing; Huang, De-cai	Cheng-Qing; Huang, De-cai
Over NT\$100,000,000	Liu, Young-Way; Wang, Cheng-Yang	Liu, Young-Way; Wang, Cheng-Yang
Total	7	7

## (c) Employee profit sharing granted to the management team

Unit: NT\$000

	Title	Name	Stock Dividends	Cash Dividends (Note)	Total	Proportion of total amount to net profits after tax (%)
	General manager	Liu, Young-Way				
Mar	Department General Manager	Wang, Cheng-Yang				
nage	Department General Manager	Chiang, Chih-Siung				
mei	Department General Manager	Lin, Chung-Cheng	0	503,225	503,225	0.4944
nt T	Department General Manager	Chu, Cheng-Qing				
eam	Financial Director	Huang, De-cai				
	Accounting Director	Chou, Zong-kai				

Note: As of the printing date of this Annual Report, the distribution list of employee profit sharing has not been fixed, and shall be proposed as stipulated according to the actual distribution of last year.

(d) Analysis of the proportion of the total remuneration of directors, supervisors, general managers and deputy general managers of the Company paid by the Company and all companies in the consolidated financial statement to net profit after tax in individual financial statements of the past two fiscal years

	Proportion	n of the total comper	sation to net profit a	ıfter tax %			
Item	2020	(Note)	2019				
Title	The Company	All companies in the consolidated financial statement	The Company	All companies in the consolidated financial statement			
Directors	0.221	0.469	0.157	0.510			
General Managers and Deputy General Managers	0.635	0.636	0.569	0.569			

Note: As of the printing date of this Annual Report, the distribution list of employee profit sharing has not been fixed, and shall be proposed as stipulated according to the actual distribution of last year.

# (e) Procedures for payment and relevance with operation performance and future risks

- (i) The Company's Articles of Incorporation does not specify director remuneration. There is no compensation distributed to Directors or Supervisors except employee compensation.
- (ii) (Independent) director remuneration and attendance fees are proposed and processed according to "Director remuneration allocation policies".
- (iii) (Independent) director remuneration has a fixed remuneration and attendance fees. There are no variable or other remunerations paid.
- (iv) Remuneration and attendance fees will not be issued to directors or Representatives who are also Company employees, related companies, or employees of Company-invested entities.
- (v) Management compensation includes fixed salary, performance bonuses, employee compensation. Salary is calculated by comparing industry peers' similar positions, employee level, education, experience, professional skill and responsible fields. Bonuses will be allocated dependent on the overall profit contribution of each business unit. Employee compensation are set according to manager' operational results.

(vi) According to the Company's Articles of Incorporation, In case of the Company has made a profit for the year, 5% to 7% of the profit shall be set aside for staff compensation, and manager salaries are evaluated on a frequent basis. Manager compensation will be processed according to the Company's "Management remuneration allocation policies", and are subject to the indicators within the policies which business performance compensation is calculated by two main facets,
1. Financial Indicators: According to the profit and loss, and evaluating the contribution on the overall profit contribution of each business unit, and managers target achievement rate; and 2.
Non-financial indicators: Implementation of core company values and operation management capabilities, and sustainable management participation. Furthermore, constantly monitoring the implementation of management compensation and relevant laws and regulations.

## **B.** Implementation of corporate governance

## (1) Information on implementation of Board of Directors

Six meetings were held by the Board of Directors in the most recent year (2020) with their attendance shown as follows:

Title	Name	Attendance in person	By proxy	Attendance rate in person (%)	Remarks (Note)
Chairman	Liu, Young-Way	8	0	100%	
Vice Chairman	Hon Jin International Investment Co., Ltd. Representative: Jay Lee	8	0	100%	
Director	Gou, Tai-ming (Terry Gou)	0	5	0%	
Director	Lu, Fang-ming	8	0	100%	
Director	Hon Jin International Investment Co., Ltd. Representative: Lu, Sung-Ching	8	0	100%	
Director	Fu Chu Technology Co., Ltd. Representative: Christina Yee-ru Liu	3	0	100%	Newly Appointed
Independent Director	James Wang	8	0	100%	
Independent Director	Kuo, Tei-Wei	8	0	100%	
Independent Director	Kung, Kuo-Chuan	8	0	100%	
Director	Fu Chu Technology Co., Ltd. Representative: Tai, Cheng-wu	0	0	0%	Resigned

Note: Fu Chu Technology representative Christina Yee-ru Liu was assigned after resignation of representative Tai, Cheng-wu on June 1, 2020.

#### Other noteworthy matters:

- A. the Board Meeting's date, session, proposal contents, all Independent Directors' opinions and the Company's actions in response to the opinions if any of the following occurred:
  - (a) Matters specified in Article 14-3 of Taiwan's Securities and Exchange Act: The Company established Audit Committee on July 1, 2016. The provisions of Article 14-3 of the Securities Exchange Act are not applicable. For an explanation of the matters listed in Article 14-5 of the Securities Exchange Act, please refer to Operation of the Audit Committee section.
  - (b) Other matters apart from the aforementioned where an independent director has a dissenting opinion or qualified opinion: None
- B. Effort made by directors in preventing Conflict of Interests when required:
  - 1. On January 16th 2019, the board proposed resolutions regarding the issuance of 2018 annual managers' year-end bonus and performance-based bonuses. Executive Chairman Liu, Young-Way, Director Lu Fang-ming both abstained from voting to avoid conflict of interest. The rest of the attending Directors unanimously passed the resolution.
  - 2. On March 30th 2020, the board proposed resolutions regarding the issuance of 2019 manager year-end bonus and performance bonus issuance ratification case. Executive Chairman Liu, Young-Way, Director Lu Fang-ming abstained from voting to avoid conflict of interest. The rest of the attending Directors unanimously passed the resolution.
  - 3. On September 4th 2020, the board proposed resolutions regarding the Asia Pacific Telecom Co and Far EasTone Telecommunications shares swap. Director Lu Fang-ming abstained from voting to

- avoid conflict of interest. The rest of the attending Directors unanimously passed the resolution.
- 4. On November 12th 2020, the board proposed resolutions regarding follow up agenda for distribution of 2019 employee remunerations. Executive Director Liu Yang-Way abstained from voting to avoid conflict of interest. The rest of the attending Directors unanimously passed the resolution.
- C. Evaluation of targets for strengthening of the functions of the board during the current and immediately preceding fiscal years (such as the establishment of an Audit Committee, increase in transparency, etc.), and measures taken toward achievement thereof: The Company established an Audit Committee and Compensation committee, both to assist in supervision of the Board.

# (2) The Board of Directors Evaluation and Implementation

Evaluation Frequency	Evaluation Period	Evaluation Scope	Evaluation Method	Content of Evaluation
Annually	2020/01/01 to 2020/12/31	Including the performance evaluation of the board of directors, directors and functional committees	Self evaluation of the performance of board of directors, directors and functional committees	<ol> <li>The items for the self- evaluation of the board of directors include the following aspects:         <ol> <li>The degree of participation in the company's operations.</li> <li>Improvement of board decision quality.</li> <li>The composition and structure of the board of directors.</li> <li>The selection and continuing education of directors.</li> <li>Internal control.</li> </ol> </li> <li>The items for the self- evaluation of the individual directors include the following aspects:         <ol> <li>Understanding of the Company's goals and mission.</li> <li>Awareness of directors' duties.</li> <li>The degree of participation in the company's operations.</li> <li>Internal relationship management and communication.</li> <li>Continuing education of directors.</li> <li>Internal control.</li> </ol> </li> <li>The items for the self- evaluation of the functional committees include the following aspects:         <ol> <li>The degree of participation in the company's operations.</li> <li>Awareness of the functional committees' responsibilities.</li> <li>Improvement of board decision quality.</li> <li>Functional committee composition and member selection.</li> <li>Internal control.</li> </ol> </li> </ol>

Information on operation of Audit Committee

In most recent year, the Audit Committee held 8 meetings, and the attendance of Independent Directors is as follows:

Title	Name	Attendance in person	By proxy	Attendance rate in person (%)	Remarks (Note)
Independent Director	James Wang	8	0	100%	
Independent Director	Kuo, Tei-Wei	8	0	100%	
Independent Director	Kung, Kuo-Chuan	8	0	100%	

#### Other noteworthy matters:

- A. When one of the following situations occurred to the operations of the Audit Committee, state the date, period, proposal contents and resolutions of the Audit Committee, and the Company's actions in response to the opinions of the Audit Committee:
  - (a) Matters specified in Article 14-5 of the Taiwan's Securities and Exchange Act: Please refer to following pages.
  - (b) Resolutions passed by two-thirds of all Directors but without approval of the Audit Committee except for the preceding item: None
- B. Efforts made by independent directors in preventing Conflict of Interests when required: None
- C. Communications between the independent directors, the internal auditors and independent auditors (including means of communication and results, regarding Company financials, operations and other matters):
  - (a) Independent director and internal auditor communication:
    - 1. At the end of each month, the head of Internal Audit send the audit and follow-up reports for the preceding month, and reports to independent directors according to the Company's annual audit plans and internal control follow-up procedures.
    - 2. Provide audit progress reports to independent directors at least once a quarter. If material unusual matters occur during the auditing process, the head of Internal Audit will produce a report and submit to the independent directors immediately. There were no abnormal events during 2020.
  - (b) The major matters of the communications between independent directors and internal auditors:

Audit Committee Meeting Date	Communications between independent directors and internal auditors						
2020/03/30	Description	<ol> <li>Audit Report Progress Report for Q4 2019</li> <li>Approving of the 2019 Statement of Internal Control System.</li> <li>Head of internal auditor responds to questions raised in the meeting.</li> </ol>					
	Resolution	Reviewed or approved by the audit committee, and met with no objections from the independent directors.					
2020/05/15	Description	Audit Report Progress Report for Q1 2020     Head of internal auditor responds to questions raised in the meeting.					
	Resolution	Reviewed or approved by the audit committee, and met with no objections from the independent directors.					
2020/08/12	Description	<ol> <li>Audit Report Progress Report for Q2 2020</li> <li>Head of internal auditor responds to questions raised in the meeting.</li> </ol>					
	Resolution	Reviewed or approved by the audit committee, and met with no objections from the independent directors.					
2020/11/12	Description	1. Audit Report Progress Report for Q3 2020.					

		2. Approving of the Company's 2020 annual audit plans and	
		procedures.	
		3. Head of internal auditor responds to questions raised in the	
		meeting.	
	Resolution	Reviewed or approved by the audit committee, and met with no	
	Resolution	objections from the independent directors.	

- (c) Communication between independent directors and independent auditors (CPA):
  - Apart from the twice-annually face-to-face corporate governance meetings held by the audit committee and CPA, CPA may use written forms of communication when necessary. The scope of which includes independent auditors' report on the independence of the Company's consolidated financial reports and related responsibilities; audit plans and related matters; major matters relating to the audit (such as adjustment of journal entries and material weaknesses in internal control); findings of the audit report and review of the consolidated financial reports.
  - 2. The audit committee shall review the external audit report and opinion to complete the Company's consolidated financial report.
- (d) Previous communication matters between independent directors and CPA:

Audit Committee Meeting Date	Commu	nications between independent directors and internal auditors
2020/03/30	Description	<ol> <li>1.Major findings from the CPA's audit of the Company's 2019 consolidated financial reports (including journal entry adjustment and material weaknesses in internal control), the subsequent audit report was submitted to the meeting for discussion.</li> <li>2.The impact of the COVID-19 pandemic.</li> <li>3.Review and communication with the CPA regarding key items in the report.</li> <li>4.Review and communication the feasibility and impact of regulation amendments on the report.</li> <li>5.Review and communication with the CPA regarding the CPA's experience, responsibilities, and independence.</li> </ol>
	Resolution	Annual financial reports were approved by the audit committee, submitted to the Board and declared to relevant regulators in a timely manner.
2020/05/15	Description	<ol> <li>1. CPA discloses amendments to the Company's 2020 Q1 consolidated financial reports, the audit report was submitted to the meeting for discussion.</li> <li>2. The impact of the COVID-19 pandemic.</li> <li>3. CPA responds to questions raised in the meeting.</li> </ol>
	Resolution	Met with no objections from the independent directors after extensive communication between independent directors and the CPA.
2020/08/12	Description	<ol> <li>CPA discloses amendments to the Company's 2020 Q2 consolidated financial reports, the audit report was submitted to the meeting for discussion.</li> <li>Review and communication with the CPA regarding proposed 2019 audit and key audit items.</li> </ol>
	Resolution	Met with no objections from the independent directors after extensive communication between independent directors and the CPA.
2020/11/12	Description	<ol> <li>CPA discloses amendments to the Company's 2020 Q3 consolidated financial reports, the audit report was submitted to the meeting for discussion.</li> <li>Communication and discussion with the CPA regarding audit planning and key audit matters for 2020.</li> <li>The impact of the COVID-19 pandemic on audit related matters.</li> </ol>

		4. CPA responds to questions raised in the meeting.
	Resolution	Met with no objections from the independent directors after extensive communication between independent directors and the CPA.

- D. Audit Committee annual major matters and operation status:
  - (a) Annual major annual matters:
    - 1. Regularly communicate the results of the audit report with the internal auditor based on the annual audit plan.
    - 2. Regularly communicate with the company's CPA on the results of the quarterly financial statements review or audit.
    - 3. Review financial reports.
    - 4. Evaluation of the effectiveness of the internal control system.
    - 5. Material asset or derivative transactions.
    - 6. Appointment, dismissal or remuneration of CPA.
    - 7. CPA qualification and independence assessment.
    - 8. Review and revise the "Procedures for Acquisition and Disposal of Assets", "Procedures for Derivatives Transactions", "Procedures for Lending of Capital to Other Parties", and "Procedures for Endorsement and Guarantee" or any other major financial business behaviors.
    - 9. Regulatory Compliance.
  - (b) Implementation:

Board Meeting Date / Meeting Number.	e / Meeting Motions and subsequent actions							
2020/01/16 17 <sup>th</sup> Board 5 <sup>th</sup> Meeting	1. In 2012, based on the overall financial plan, the Company established a Medium Term Note issuance platform. The company's subsidiaries Foxconn (Far East) Limited (Cayman) and/or Competition Team Technologies Limited (Bahamas) acted as issuers. The issue of foreign currency-denominated bonds within the upper limit of USD 5 billion is guaranteed by the Company. As part of the issuance of foreign currency bonds has expired, it is proposed to provide a guarantee for the amount of these mature and reissued issuances totaling approximately US\$1.573 billion.	<b>✓</b>						
	<ol> <li>Provided an endorsement guarantee case for the renewal of the short-term working capital for the Company's overseas subsidiary, Falcon Precision Trading Limited, with Mega International Commercial Bank.</li> </ol>	~						
	Audit committee resolution (2020/01/16): Passed by all attending Audit committee members.							
	Company's response to Audit committee opinions: Passed by all attending directors.							
2020/02/07	Signed a strategic cooperation agreement between the Company and Yulon Motor Co., Ltd. to establish a joint venture to develop automotive-related business projects.	✓						
17 <sup>th</sup> Board	Audit committee resolution (2020/02/07):							
6 <sup>th</sup> Meeting	Passed by all attending Audit committee members.  Company's response to Audit committee opinions:							
	Passed by all attending directors.							
2020/03/30	1. The Company's 2019 annual financial report.	✓						

17 <sup>th</sup> Board 7 <sup>th</sup> Meeting	2. 2020 annual financial report verification, proposal for appointment of accountants, independence evaluation of	<b>√</b>					
, 1.155411.5	accounts and related service expenses.						
	3. Approved the company's 2019 internal control statement						
	proposal.	✓					
	Audit committee resolution (2020/03/30):						
	Passed by all attending Audit committee members.						
	Company's response to Audit committee opinions:						
	Passed by all attending directors.						
	The audit certification of the Company's 2019 Operational						
	Results.	✓					
2020/05/12	Audit committee resolution (2020/05/12):						
17 <sup>th</sup> Board	Passed by all attending Audit committee members.						
8 <sup>th</sup> Meeting	Company's response to Audit committee opinions:						
	Passed by all attending directors.						
	The Company used Asia Pacific Telecom Co shares and Far	<b>√</b>					
2020/09/04	EasTone Telecommunications to issue additional shares swap.						
2020/09/04 17 <sup>th</sup> Board	Audit committee resolution (2020/09/04):						
11 <sup>h</sup> Meeting	Passed by all attending Audit committee members.						
11 Meeting	Company's response to Audit committee opinions:						
	Passed by all attending directors.						
	1. Provide an endorsement guarantee for the Company's						
	overseas subsidiary (Foxconn Slovakia, spol. s r.o.) to apply	✓					
2020/11/12	for bank credit lines.						
17 <sup>th</sup> Board	2. Finalizing of the Company's 2021 "Annual Audit Plan"	✓					
12 <sup>h</sup> Meeting	Audit committee resolution (2020/11/12):						
12 meeting	Passed by all attending Audit committee members.						
	Company's response to Audit committee opinions:						
	Passed by all attending directors.						
	ed by two-thirds of all Directors but without approval of the Audit Com	mittee except					
for the preceding	ıtem: None						

Hon Hai's Audit Committee is empowered by its Charter to conduct any study or investigation it deems appropriate to fulfill its responsibilities. It has direct access to Company's internal auditors, the Company's independent auditors, and all employees of the Company. The Committee is authorized to retain and oversee special legal, accounting, or other consultants as it deems appropriate to fulfill its mandate. The Audit Committee Charter is available on Hon Hai's corporate website.

# (4) The difference between the corporate governance implementation and the Corporate Governance Best Practice Principles for TWSE/GTSM-Listed Companies and reasons:

	Implementation Status			Difference from
Item	Yes	No	Description	Corporate Governance Practice Principles for TWSE/GTSM Listed Companies and reasons
1. Does the Company set and disclose corporate governance code of practice according to corporate governance practice principles for TWSE/GTSM-Listed companies?	<b>✓</b>		The Company has set a corporate governance code of practice, for the protection of shareholders' rights, to strengthen the functions of the BOD, respect the interests of stakeholders, enhance the transparency of information and relevant rules.  Detailed information can be found on	No Difference
2. Equity structure and shareholder rights.			the Company's website.	No Difference
(1) Has the Company set internal operating procedures to deal with shareholder proposals, doubts, disputes and litigation matters, and does it implement these in accordance with its procedures?	<b>✓</b>		(1) The Investor Relations Department is dedicated to processing shareholder proposals or disputes.	
(2) Does the Company have a list of those who ultimately control the major shareholders of the Company?	<b>√</b>		(2) The Company keeps track of of the shareholding status of directors, managers, and major shareholders holding more than 10%, and provides disclosure according to law.	
(3) How does the Company establish its risk management mechanism and firewalls involving related enterprises?	<b>✓</b>		(3) The Company has established appropriate internal risk control mechanisms and firewalls, pursuant to the rules for specific companies or groups related business operations and financial transactions, supervision measures for subsidiaries, procedures for endorsement and guarantee, operational procedures for lending funds to others and procedures for asset acquisition & disposal. Business relations between affiliated enterprises have been evaluated by an independent third party to prevent violations of unlawful transactions.	
(4) Has the Company set internal standards to prohibit the use of undisclosed insider information	<b>✓</b>		(4) The Company has set operating procedures and critical control points to prevent insider trading, Company	

	Implementation Status Difference from					
Item	Yes	No	Description	Corporate Governance Practice Principles for TWSE/GTSM Listed Companies and reasons		
to trade securities on the market?			insiders are prohibited from using undisclosed information to buy and sell securities on the market.			
3. Organization and responsibilities of the Board of Directors				No Difference		
(1) Has the Company established a diversification policy for the composition of its Board of Directors and has it been implemented accordingly?			(1) The Company has set "Corporate Governance Practical Principles" to ensure boards' diversity. The company's BOD (including independent directors) has adopted a nomination system.  The members of the BOD are diversified and possess manufacturing, brand channel, technological research and financial investment backgrounds for the implementation of Board diversity and create a healthy board structure.  Concurrently an employee of the Company accounts for 22.22% and 33.33% of directors and independent directors respectively. 2 independent director tenure average below 3 years and 1 independent director has a tenure of 4 years. 3 directors are aged between 51-60 and 6 between 61-70 years of age.  The Company places great importance on the gender diversity of the Board, of 9 current directors, there is 1 female representation, accounting for 11%.  (Please refer to "[7]Diversity within the members of the Board of Directors" in previous pages for board members' professions and independence).			
(2) Has the Company establish other functional committees besides the Compensation Committee and Audit Committee?	<b>√</b>		(2) The Company set up two independent directors and a Compensation Committee, has also set up the FGSC Committee, Energy-saving Technology Development Committee, Employee Benefits Committee and Employee Retirement Reserves Oversight Committee; other functional committees will be set up depending on future needs.			
(3) Has the Company set performance assessment rules and methods for the BOD and does it perform this evaluation every year?	<b>√</b>		(3) Since November 12, 2020, the Company's Procedures includes "Director and Committee evaluation method". Evaluations are conducted early, and at least once every three years			

			Difference from	
Item	Yes	No	Implementation Status  Description	Corporate Governance Practice Principles for TWSE/GTSM Listed Companies and reasons
			by an external professional independent organization or an external scholar/expert. The evaluation also specifies aspects of evaluation for each functional committee. The company's internal performance evaluation for the board of directors in the most recent year is carried out by the directors, using internal questionnaires.  1. The items for the self- evaluation of the board of directors include the following aspects:  (1) The degree of participation in the company's operations.  (2) Improvement of board decision quality.  (3) The composition and structure of the board of directors.  (4) The selection and continuing education of directors.  (5) Internal control.  2. The items for the self- evaluation of the individual directors include the following aspects:  (1) Understanding of the Company's goals and mission.  (2) Awareness of directors' duties.  (3) The degree of participation in the company's operations.  (4) Internal relationship management and communication.  (5) Continuing education of directors.  (6) Internal control.  3. The items for the self- evaluation of the functional committees include the following aspects:  (1) The degree of participation in the company's operations.  (2) Awareness of the functional committees' responsibilities.  (3) Improvement of board decision quality.  (4) Functional committee composition and member selection.  (5) Internal control.  Evaluation Results:  The results of the performance evaluation of the board of directors and functional committees on March 30, 2021 and were	
	<u> </u>		used as a reference for the remuneration	

			Implementation Status	Difference from
Item	Yes	No	Description	Corporate Governance Practice Principles for TWSE/GTSM Listed Companies and reasons
(4) Does regularly evaluate the independence of the CPA?	<b>✓</b>		of individual directors and nominations for re-election. The results of the 2020 performance evaluation are as follows:  1. The overall average score of the board of directors' performance self-evaluation is 4.84 points (out of 5); the overall average score of the individual board members' self-evaluation is 4.82 points (out of 5). The results of the overall board performance evaluation are still effective.  2. The overall average score of the audit committee's self-evaluation is 4.85 points (out of 5).  3. The overall average score of the compensation committee's self-evaluation is 4.75 points (out of 5).  (4) The Company regularly assesses the performance and independence of the CPA through the BOD. The recommended CPA is required to provide CVs and declarations (not in violation of Ethical Standards Publication No. 10) for the BOD to discuss the appointment and independence of the CPAs. The company's board of directors reviewed and approved on March 30, 2021: All certified public accountants meet the company's independence assessment standards (direct or indirect financial interest with clients, excessive reliance on the source of remuneration from a single client by the firm, significant and close business relationship, etc.).	
4. Does the Company appoint competent and appropriate corporate governance personnel and corporate governance officer to be in charge of corporate governance affairs (including but not limited to furnishing information required for business execution by directors, assisting directors' compliance of law, handling matters related to board meetings and shareholders' meetings according to law, and recording minutes of board meetings and shareholders' meetings)?	>		In aims to implement corporate governance, assist directors, and protect investor rights; the Company has passed a resolution on 2019/05/14 board meeting and has appointed competent and appropriate corporate governance personnel. The Company has established full-time financial officer, Huang, De-cai as responsible for corporate governance related matters. Huang has accumulated over twenty years of financial manager expertise and experience.  Primary responsibilities include the following:	No Difference

Item  Yes  No  Description  1. Assist Independent and Non-Independent Directors to carry out their duties pursuant to the Law: a. Notify the board 7 days in advance before Board of Director meetings, and if matters are subject to abstaining due to conflicts of interest. b. Registration of the Shareholders' Meeting dates, and notification dates according to relevant laws. 2. Creation of board and shareholder meeting minutes - 20 days after the meeting according the relevant regulations. 3. Assist Directors in assuming the position: According to the Company's specific industry, and the profession and educational backgrounds of the Director, assist the Director in formulating an advancement plan and arrange relevant classes. 4. Assist in production of materials to assist the Board of Directors to carry out their duties: a. Regularly inform the Board of Directors with relevant information regarding updates rules and regulations of Company's industry and relevant corporate governance updates. b. Review relevant information confidentiality levels and provide the				Difference from	
Non-Independent Directors to carry out their duties pursuant to the Law:  a. Notify the board 7 days in advance before Board of Director meetings, and if matters are subject to abstaining due to conflicts of interest.  b. Registration of the Shareholders' Meeting dates, and notification dates according to relevant laws.  2. Creation of board and shareholder meeting minutes - 20 days after the meeting according the relevant regulations.  3. Assist Directors in assuming the position: According to the Company's specific industry, and the profession and educational backgrounds of the Director, assist the Director in formulating an advancement plan and arrange relevant classes.  4. Assist in production of materials to assist the Board of Directors to carry out their duties:  a. Regularly inform the Board of Directors with relevant information regarding updates rules and regulations of Company's industry and relevant corporate governance updates.  b. Review relevant information	Item	Yes	No	Implementation Status  Description	Governance Practice Principles for TWSE/GTSM Listed Companies
Board of Directors the necessary information, maintain the Board and Managements communication channels. c. Meeting with internal and external auditors to maintain Independent Director's compliance with the Company's corporate governance regulations, and if needed, organize relevant meetings. 5. Assist in the Board's compliance with Laws: a. Report to the Board regarding the Company's governance situation, and make sure the Company's Shareholders' and Board of Directors' Meetings comply with relevant laws and corporate governance practices. b. Assist and remind Directors regarding the importance of adherence to laws and regulations for resolutions within				Non-Independent Directors to carry out their duties pursuant to the Law:  a. Notify the board 7 days in advance before Board of Director meetings, and if matters are subject to abstaining due to conflicts of interest.  b. Registration of the Shareholders' Meeting dates, and notification dates according to relevant laws.  2. Creation of board and shareholder meeting minutes - 20 days after the meeting according the relevant regulations.  3. Assist Directors in assuming the position: According to the Company's specific industry, and the profession and educational backgrounds of the Director, assist the Director in formulating an advancement plan and arrange relevant classes.  4. Assist in production of materials to assist the Board of Directors to carry out their duties:  a. Regularly inform the Board of Directors with relevant information regarding updates rules and regulations of Company's industry and relevant corporate governance updates.  b. Review relevant information confidentiality levels and provide the Board of Directors the necessary information, maintain the Board and Managements communication channels.  c. Meeting with internal and external auditors to maintain Independent Director's compliance with the Company's corporate governance regulations, and if needed, organize relevant meetings.  5. Assist in the Board's compliance with Laws:  a. Report to the Board regarding the Company's governance situation, and make sure the Company's Shareholders' and Board of Directors' Meetings comply with relevant laws and corporate governance practices.  b. Assist and remind Directors regarding the importance of adherence to laws and	

			Implementation Status	Difference from
Item	Yes	No	Description	Corporate Governance Practice Principles for TWSE/GTSM Listed Companies and reasons
			meetings, and provide suggestions in the case where such laws and regulations are infringed upon. c. Examination of Directors' Meeting's resolutions post-meeting, and the release of such information. Confirming the resolutions and relevant information are according to law and correct, to protect the integrity of investors' trading information. 6. For "Continuing education of Directors", please see following pages.	
5. Does the Company establish communication channels and dedicate section for stakeholder on its website to respond to important issues of corporate social responsibility concerns?	<b>√</b>		The Company has set "Stakeholder Zone" and have the contact information for stakeholders to on its website to respond to major concerns regarding corporate social responsibilities from stakeholders.	No Difference
6. Has the company appointed a professional stock affairs agency for shareholders affairs?	<b>√</b>		The Company authorized "Grand Fortune Securities Co., Ltd." as stock service agency to handle shareholder transactions.	No Difference
7. Disclosure of information				No Difference
(1) Does the Company set up website to disclose financial operations and corporate governance information?	<b>✓</b>		(1) The Company has placed financial and corporate governance information of each year on its website.	
(2) Has the Company adopted other measures (such as English website, a designated person responsible for the collection and disclosure of information, implementation of the spokesman system, the legal entities announcements uploaded to website, etc.) to disclose information?	<b>✓</b>		(2) The Company has an English website and a spokesperson, investor relations department and shareholder services department to disclose relevant information. The Company issued global depository receipts (GDR) in London, and discloses company information on its website according to the provisions of the relevant rules of the London Stock Exchange.	
(3) Does the Company announce and report the annual financial statements within two months after the end of the fiscal year, and announce and report the first, second, and third quarter financial statements as well as the operating status of each month before the prescribed deadline?	✓		(3) The Company's annual financial report and the first, second, and third quarter financial reports were announced and submitted within the time limit specified by the law. In addition, since June 2019, the Company's revenue information has been disclosed in advance on the 5 <sup>th</sup> of the following month. However, the annual financial	

Item  Yes  No  Description  Teport has not been announced and filed within two months after the end of the fiscal year.  report has not been announced and filed within two months after the end of the fiscal year.  (1) Interests and rights of employees: The Cumpany has always treated employees in good faith to essure their legal a interest and rights of employees, care for employees, clation with investors, relation with susplices, caltion with investors, relation with susplices and risk measuring standards, execution of risk management polices and risk measuring standards, execution of customer policies; lability insurance for the Company's directors and supervisors)?  And the company's directors and supervisors and supervisors and supervisors. (S. C. (3) Investor Relations Firs staff, accommodation care, parking lots, etc. (3) Investor Relations for staff, accommodation care, parking lots, etc. (3) Investor Relations for staff, accommodation care, parking lots, etc. (3) Investor Relations for staff, accommodation care, parking lots, etc. (3) Investor Relations for staff, accommodation care, parking lots, etc. (3) Investor Relations for staff, accommodation care, parking lots, etc. (3) Relations with stafeholders stafeholders shall communicate with the Company and put forward proposals to protect their due legal rights and interests. (6) Continuing education of directors and supervisors: The Company and put forward proposals to protect their due legal rights and interests. (6) Continuing education of directors and supervisors: The Company and put forward proposals to protect their due legal rights and interests. (6) Continuing education of directors and supervisors: The Company and put forward proposals to protect their due legal rights and interests. (6) Continuing education of directors and supervisors: The Company and protored proposals to protect their due legal rights and interests. (6) Continuing education of directors and supervisors: The Company and put forward proposals to protect their due legal right				Implementation Status	Difference from
Item  Yes  No  Description  Practice Principles for TWSE/GTSM Exted Companies and reasons  report has not been announced and filed within two months after the end of the fiscal year.  (1) Interests and rights of employees: The Company's corporate governance system (including but not limited to interests and rights of employees, relation with interested parties, continuing education of directors and supervisors, execution of risk management policies and frisk measuring standards, execution of customer policies, liability insurance for the Company's directors and supervisors)?  Item (S)					1
Tees No Description for TWSE/GTSM Listed Companies and reasons  report has not been announced and filed within two months after the end of the fiscal year.  (1) Interests and rights of employees: The Company's corporate governance system (including but not limited to interest and rights of employees, relation with investors, relation with suppliers, relation with mitterested parties, continuing education of directors and supervisors (secution of risk management policies and risk management policies, liability insurance for the Company's directors and supervisors)?  (2) Care for employees, created accommodations for staff, accommodations for staff, accommodations for staff, accommodations for staff, accommodation are parking lots, etc. (3) Investor Relations: The Investor Relations with shareholder proposals.  (4) Supplier Relationship: good relations with suppliers are maintained at all times. (5) Relations Department was set up to specifically deal with shareholder proposals. (6) Continuing education of directors and supervisors: The Company's directors are qualified with industrial professional knowledge and practice experience in operation management. Please refer to the following table for more information on continuing education of clease refer to the following table for more information on continuing education of restablished legally for various risk management and evaluation.  (8) Execution of customer policies are maintained with the view of creating profits. (9) Liability insurance for the Company's directors are maintained with the view of creating profits. (9) Liability insurance for the Company's directors are maintained with the view of creating profits. (9) Liability insurance for the Company's directors: liability insurance has been covered for directors.					
8. Does the Company have other important information for better understanding the Company's corporate governance system (including but not limited to interests and rights of employees, relation with interested parties, continuing education of directors and supervisors, execution of risk management policies and risk measuring standards, execution of customer policies, liability insurance for the Company's directors and supervisors)?  Supervisors (3) Parties of the Company's directors and supervisors) (3) Investor Relations hips good relations with starkeholders shall communities with suppliers are maintained at all times. (3) Investor Relations hips good relations with starkeholders starkeholders starkeholders starkeholders starkeholders starkeholders starkeholders starkeholders starkeholders and supervisors. (6) Containing education of directors and supervisors: The Company's directors are qualified with industrial professional knowledge and practice experience in operation management policy and risk measuring standards: various internal regulations are established legally for various risk management and evaluation.  (8) Execution of customer policies: stable and good relations with surance for the Company's directors are qualified with industrial professional knowledge and practice experience in operation management. Please refer to the following table for more information on continuing education of directors and supervisors: The Company's starketoletics.) (7) Execution of risk management policy and risk measuring standards: various internal regulations are established legally for various risk management and evaluation.  (8) Execution of customer policies: stable and good relations with customers are maintained with the view of creating profits.  (9) Liability insurance for the Company's directors: liability insurance for the Company's directors: liability insurance for the Company's directors: liability insurance for the Company's directors.	Item	Yes	No	Description	_
R. Does the Company have other important information for better understanding the Company's corporate governance system (including but not limited to interests and rights of employees. The Company has always treated employees in good faith to ensure their legal interested parties, continuing education of directors and supervisors, exceution of risk management policies and risk measuring standards, exceution of estormer policies, liability insurance for the Company's directors and supervisors)?  Supervisors exceution of extra the company's directors and supervisors exceution of extra the company's directors and supervisors exceution of extra the company's directors and supervisors)?  Supervisors exceution of extra the company's directors and supervisors in the company's directors and supervisors exceution of extra the company's directors and supervisors in the company's directors and supervisors:	110111	1 65	110	Beschphen	
report has not been announced and filed within two months after the end of the fiscal year.  8. Does the Company have other important information for better understanding the Company's corporate governance system (including but not limited to interests and rights of employees, care for employees, care for employees, ear for employees, relation with suspliers, relation with interested parties, continuing aductation of directors and supervisors, execution of risk management policies, liability insurance for the Company's directors and supervisors)?  Supervisors)?  The provides a first and training, a relationship of mutual trust has been established with employees. Such as: employee benefits and community cultural and recreational activities and emetratinment, health clinic grants and medical advice, the Company also provides staff quarters, rented accommodations for staff. The Investor Relations Department was set up to specifically deal with shareholder proposals.  (4) Supplier Relationship: good relations with suppliers are maintained at all times.  (5) Relations with stakeholders: stakeholders: stakeholders with the Company and put forward proposals to protect their due legal rights and interests.  (6) Continuing education of directors and supervisors: The Company's directors are qualified with industrial professional knowledge and practice experience in operation management. Please refer to the following table for more information on continuing aducation of continuing aducation on continuing aducation for stable and good relations with customers are maintained with the view of creating profits.  (9) Liability insurance for the Company's directors: liability insurance for					_
within two months after the end of the fisseal year.  8. Does the Company have other important information for better important information for better (Company has always treated employees and rights of employees, relation with investors, relation with suppliers, relation with investors, relation with suppliers, relation with investors and supervisors. Execution of risk management policies and risk management policies and risk management policies, liability insurance for the Company's directors and supervisors?  8. Does the Company has always treated employees: The Company has always treated employees in good faith to ensure their legal interests and rights in accordance with the Labor Standards Act.  (2) Care for employees: by adopting a welfare system and good education and training, a relationship of mutual trust has been established with employees. Such as: employee benefits and community cultural and recreational activities and entertainment, health clinic grants and medical advice, the Company also provides staff quarters, rented accommodation are, parking lots, etc.  (3) Investor Relations: The Investor Relations Department was set up to specifically deal with sharcholder proposals.  (4) Supplier Relationship: good relations with suppliers are maintained at all times.  (5) Relations with stakeholders: stakeholders shall communicate with the Company and put forward proposals to protect their due legal rights and interests.  (6) Continuing education of directors and supervisors: The Company's directors are qualified with industrial professional knowledge and practice experience in operation management. Please refer to the following table for more information on continuing education (please refer to the following table for more information on continuing education of customer policies. stable and good relations with customers are maintained with the view of creating profits.  (9) Liability insurance for the Company's directors: liability insurance for the Company's directors.					and reasons
fiscal year.				_	
8. Does the Company have other important information for better important information for better important information for better (Company has always treated employees in good faith to ensure their legal interests and rights of employees, relation with investors, relation with suppliers, relation with interests and rights of employees, care for employees, relation with investors, execution of directors and supervisors; execution of risk management policies and risk management policies, liability insurance for the Company's directors and supervisors?)  8. (4) Supplier Relationship: good relations with suppliers are maintained at all times. (5) Relations bepartment was set up to specifically deal with shareholder proposals. (4) Supplier Relationship: good relations with suppliers are maintained at all times. (5) Relations popurational and put forward proposals to protect their due legal rights and interests. (6) Continuing education of directors and supervisors: The Company's directors are qualified with industrial professional knowledge and practice experience in operation management, Please refer to the following table for more information on continuing education of please refer to the table below for specific case studies). (7) Execution of risk management and evaluation. (8) Execution of customer policies: stable and good relations with customers are maintained with the view of creating profits. (9) Liability insurance has been covered for directors.					
important information for better understanding the Company's corporate governance system (including but not limited to interests and rights of employees, relation with investors, relation with investors, relation with investors, relation with suppliers, relation with investors and supervisors, execution of risk measuring standards, execution of risk measuring standards, execution of eustomer policies and risk measuring standards, execution of enterore for the Company's directors and supervisors)?  **Supervisors**  **Supervisors*  **Supervisors**  **Supervisors*  **Supervisors*	8. Does the Company have other	<b>√</b>		†	No Difference
understanding the Company's corporate governance system (including but not limited to interests and rights of employees, care for employees, relation with investors, relation with suppliers, relation with interested parties, continuing education of directors and supervisors, execution of risk management policies and risk measuring standards, execution of eustomer policies, liability insurance for the Company's directors and supervisors)?  (a) Care for employees: by adopting a welfare system and good education and training, a relationship of mutual trust has been established with employees. Such as: employee benefits and community cultural and recreational activities and entertainment, health clinic grants and medical advice, the Company also provides staff quarters, rented accommodations for staff, accommodations or acc parking lots, etc.  (3) Investor Relations: The Investor Relations Department was set up to specifically deal with shareholder proposals.  (4) Supplier Relationship: good relations with suppliers are maintained at all times.  (5) Relations with stakeholders: stakeholders shall communicate with the Company and put forward proposals to protect their due legal rights and interests.  (6) Continuing education of directors and supervisors: The Company's directors are qualified with industrial professional knowledge and practice experience in operation management. Please refer to the following table for more information on continuing education (please refer to the table below for specific case studies).  (7) Execution of risk management and evaluation.  (8) Execution of customer policies: stable and good relations with customers are maintained with the view of creating profits.  (9) Liability insurance for the Company's directors: liability insurance has been covered for directors.					
(including but not limited to interests and rights of employees, care for employees, relation with investors, relation with suppliers, relation with investors and supervisors, execution of fixed and supervisors, execution of risk management policies and risk measuring standards, execution of customer policies, liability insurance for the Company's directors and supervisors??  Labor Standards Act.  (2) Care for employees: by adopting a welfare system and good education and training, a relationship of mutual trust has been established with employees. Such as: employee benefits and community cultural and recreational activities and entertainment, health clinic grants and medical advice, the Company also provides staff quarters, rented accommodations for staff, accommodation sor staff, accommodation for staff, accommodation for staff, accommodation for staff, accommodation sor staff, accommodation sor staff, accommodation sor staff, accommodation swith shareholder proposals.  (4) Supplier Relationship: good relations with suppliers are maintained at all times.  (5) Relations Department was set up to specifically deal with shareholder proposals.  (4) Supplier Relationship: good relations with suspoliers are maintained at all times.  (5) Relations with stakeholders: stakeholders shall communicate with the Company and put forward proposals to protect their due legal rights and interests.  (6) Continuing education of directors and supervisors: The Company's directors are qualified with industrial professional knowledge and practice experience in operation management. Please refer to the following table for more information on continuing education (please refer to the following table for more information on continuing education (please refer to the table below for specific ease studies).  (7) Execution of risk management policy and risk measuring standards: various internal regulations are established legally for various risk management and evaluation.  (8) Execution of customer policies: stable and good relations with	understanding the Company's				
and rights of employees, care for employees; relation with investors, relation with suppliers, and training, a relationship of mutual trust has been established with employees. Such as: employee benefits and community cultural and recreational activities and entertainment, health clinic grants and medical advice, the Company also provides staff quarters, rented accommodation for staff, accommodation sor staff, accommodation are, parking lots, etc. (3) Investor Relationship: good relations with suppliers are maintained at all times. (5) Relations with stafeholders: stakeholders: stakeholders shall communicate with the Company and put forward proposals to protect their due legal rights and interests. (6) Continuing education of directors and supervisors: The Company's directors are qualified with industrial professional knowledge and practice experience in operation management, Please refer to the following table for more information on continuing education (please refer to the table below for specific case studies). (7) Execution of risk management and evaluation.  (8) Execution of customer policies: stable and good relations with customers are maintained with the view of creating profits.  (9) Liability insurance has been covered for directors.	corporate governance system			interests and rights in accordance with the	
employees, relation with investors, relation with interested parties, continuing education of directors and supervisors, execution of risk measuring standards, execution of customer policies and risk measuring standards, execution of customer policies, liability insurance for the Company's directors and supervisors)?  **Welfare system and good education and training, a relationship of mutual trust has been established with employees. Such as: employee benefits and community cultural and recreational activities and entertainment, health clinic grants and medical advice, the Company also provides staff quarters, rented accommodations for staff, accommodation stere, parking lots, etc.  (3) Investor Relations: The Investor Relations Pepartment was set up to specifically deal with shareholder proposals.  (4) Supplier Relationship: good relations with suppliers are maintained at all times.  (5) Relations with stakeholders: stakeholders shall communicate with the Company and put forward proposals to protect their due legal rights and interests.  (6) Continuing education of directors and supervisors: The Company's directors are qualified with industrial professional knowledge and practice experience in operation management. Please refer to the following table for more information on continuing education (please refer to the table below for specific case studies).  (7) Execution of risk management policy and risk measuring standards: various internal regulations are established legally for various risk management and evaluation.  (8) Execution of customer policies: stable and good relations with customers are maintained with the view of creating profits.  (9) Liability insurance for the Company's directors.	1 '				
relation with suppliers, relation with interested parties, continuing education of directors and supervisors, execution of risk management policies and risk measuring standards, execution of customer policies, liability insurance for the Company's directors and supervisors)?  **The company's directors and supervisors of the company's directors and supervisors. The company's directors and supervisors. The company's directors and supervisors. The company's directors are qualified with industrial professional knowledge and practice experience in operation management. Please refer to the following table for more information on continuing education (please refer to the following table for more information on continuing educations are established legally for various risk management and evaluation.  **(8)** Execution of customer policies: stable and good relations with customers are maintained with the view of creating profits.  *(9)** Liability insurance has been covered for directors.					
interested parties, continuing education of directors and supervisors, execution of risk management policies and risk measuring standards, execution of customer policies, liability insurance for the Company's directors and supervisors)?  Supervisors)  Supervisors)  Supervisors)  Supervisors)  Supervisors)  Supervisors)  Supervisors)  Supervisors)  Supervisors					
as: employee benefits and community cultural and recreational activities and management policies, liability insurance for the Company's directors and supervisors)?  as: employee benefits and community cultural and recreational activities and medical advice, the Company also provides staff quarters, rented accommodations for staff, accommodation care, parking lots, etc.  (3) Investor Relations: The Investor Relations Experiment was set up to specifically deal with shareholder proposals.  (4) Supplier Relationship: good relations with suppliers are maintained at all times.  (5) Relations with stakeholders: stakeholders with the Company and put forward proposals to protect their due legal rights and interests.  (6) Continuing education of directors and supervisors: The Company's directors are qualified with industrial professional knowledge and practice experience in operation management. Please refer to the following table for more information on continuing education (please refer to the table below for specific case studies).  (7) Execution of risk management policy and risk measuring standards: various internal regulations are established legally for various risk management and evaluation.  (8) Execution of customer policies: stable and good relations with customers are maintained with the view of creating profits.  (9) Liability insurance for the Company's directors: liability insurance has been covered for directors.					
supervisors, execution of risk management policies and risk measuring standards, execution of customer policies, liability insurance for the Company's directors and supervisors)?  supervisors)?  supervisors)?  cultural and recreational activities and entertainment, health clinic grants and medical advice, the Company also provides staff quarters, rented accommodations for staff, accommodation care, parking lots, etc.  specifically deal with shareholder proposals.  (4) Supplier Relationship: good relations with suppliers are maintained at all times.  (5) Relations with stakeholders: stakeholders shall communicate with the Company and put forward proposals to protect their due legal rights and interests.  (6) Continuing education of directors and supervisors: The Company's directors are qualified with industrial professional knowledge and practice experience in operation management. Please refer to the following table for more information on continuing education (please refer to the following table for more information on continuing education of risk management policy and risk measuring standards: various internal regulations are established legally for various risk management and evaluation.  (8) Execution of customer policies: stable and good relations with customers are maintained with the view of creating profits.  (9) Liability insurance for the Company's directors: liability insurance has been covered for directors.	-			= :	
management policies and risk measuring standards, execution of customer policies, liability insurance for the Company's directors and supervisors)?  entertainment, health clinic grants and medical advice, the Company also provides staff quarters, rented accommodation sore, parking lots, etc. (3) Investor Relations: The Investor Relations Department was set up to specifically deal with shareholder proposals. (4) Supplier Relationship: good relations with suppliers are maintained at all times. (5) Relations with stakeholders: stakeholders shall communicate with the Company and put forward proposals to protect their due legal rights and interests. (6) Continuing education of directors and supervisors: The Company's directors are qualified with industrial professional knowledge and practice experience in operation management. Please refer to the following table for more information on continuing education (please refer to the following table for more information on continuing education sare established legally for various risk management policy and risk measuring standards: various internal regulations are established legally for various risk management and evaluation.  (8) Execution of customer policies: stable and good relations with customers are maintained with the view of creating profits.  (9) Liability insurance for the Company's directors: liability insurance has been covered for directors.					
measuring standards, execution of customer policies, liability insurance for the Company's directors and supervisors)?  medical advice, the Company also provides staff quarters, rented accommodation care, parking lots, etc.  (3) Investor Relations: The Investor Relations Department was set up to specifically deal with shareholder proposals.  (4) Supplier Relationship: good relations with suppliers are maintained at all times.  (5) Relations with stakeholders: stakeholders shall communicate with the Company and put forward proposals to protect their due legal rights and interests.  (6) Continuing education of directors and supervisors: The Company's directors are qualified with industrial professional knowledge and practice experience in operation management. Please refer to the following table for more information on continuing education (please refer to the table below for specific case studies).  (7) Execution of risk management policy and risk measuring standards: various internal regulations are established legally for various risk management and evaluation.  (8) Execution of customer policies: stable and good relations with customers are maintained with the view of creating profits.  (9) Liability insurance for the Company's directors: liability insurance has been covered for directors.	_				
customer policies, liability insurance for the Company's directors and supervisors)?  provides staff quarters, rented accommodations for staff, accommodations: The Investor Relations: The Investor Relations Department was set up to specifically deal with shareholder proposals.  (4) Supplier Relationship: good relations with suppliers are maintained at all times.  (5) Relations with stakeholders: stakeholders: stakeholders shall communicate with the Company and put forward proposals to protect their due legal rights and interests.  (6) Continuing education of directors and supervisors: The Company's directors are qualified with industrial professional knowledge and practice experience in operation management. Please refer to the following table for more information on continuing education (please refer to the table below for specific case studies).  (7) Execution of risk management policy and risk measuring standards: various internal regulations are established legally for various risk management and evaluation.  (8) Execution of customer policies: stable and good relations with customers are maintained with the view of creating profits.  (9) Liability insurance for the Company's directors: liability insurance has been covered for directors.					
accommodations for staff, accommodation care, parking lots, etc. (3) Investor Relations: The Investor Relations Department was set up to specifically deal with shareholder proposals. (4) Supplier Relationship: good relations with suppliers are maintained at all times. (5) Relations with stakeholders: stakeholders shall communicate with the Company and put forward proposals to protect their due legal rights and interests. (6) Continuing education of directors and supervisors: The Company's directors are qualified with industrial professional knowledge and practice experience in operation management. Please refer to the following table for more information on continuing education (please refer to the table below for specific case studies). (7) Execution of risk management policy and risk measuring standards: various internal regulations are established legally for various risk management and evaluation. (8) Execution of customer policies: stable and good relations with customers are maintained with the view of creating profits. (9) Liability insurance for the Company's directors: liability insurance has been covered for directors.				= :	
accommodation care, parking lots, etc. (3) Investor Relations: The Investor Relations Department was set up to specifically deal with shareholder proposals. (4) Supplier Relationship: good relations with suppliers are maintained at all times. (5) Relations with stakeholders: stakeholders shall communicate with the Company and put forward proposals to protect their due legal rights and interests. (6) Continuing education of directors and supervisors: The Company's directors are qualified with industrial professional knowledge and practice experience in operation management. Please refer to the following table for more information on continuing education (please refer to the table below for specific case studies). (7) Execution of risk management policy and risk measuring standards: various internal regulations are established legally for various risk management and evaluation. (8) Execution of customer policies: stable and good relations with customers are maintained with the view of creating profits. (9) Liability insurance for the Company's directors: liability insurance has been covered for directors.	=				
Relations Department was set up to specifically deal with shareholder proposals.  (4) Supplier Relationship: good relations with suppliers are maintained at all times.  (5) Relations with stakeholders: stakeholders shall communicate with the Company and put forward proposals to protect their due legal rights and interests.  (6) Continuing education of directors and supervisors: The Company's directors are qualified with industrial professional knowledge and practice experience in operation management. Please refer to the following table for more information on continuing education (please refer to the table below for specific case studies).  (7) Execution of risk management policy and risk measuring standards: various internal regulations are established legally for various risk management and evaluation.  (8) Execution of customer policies: stable and good relations with customers are maintained with the view of creating profits.  (9) Liability insurance for the Company's directors: liability insurance has been covered for directors.	_ :			accommodation care, parking lots, etc.	
specifically deal with shareholder proposals.  (4) Supplier Relationship: good relations with suppliers are maintained at all times. (5) Relations with stakeholders: stakeholders shall communicate with the Company and put forward proposals to protect their due legal rights and interests. (6) Continuing education of directors and supervisors: The Company's directors are qualified with industrial professional knowledge and practice experience in operation management. Please refer to the following table for more information on continuing education (please refer to the table below for specific case studies). (7) Execution of risk management policy and risk measuring standards: various internal regulations are established legally for various risk management and evaluation. (8) Execution of customer policies: stable and good relations with customers are maintained with the view of creating profits. (9) Liability insurance for the Company's directors: liability insurance has been covered for directors.					
proposals.  (4) Supplier Relationship: good relations with suppliers are maintained at all times.  (5) Relations with stakeholders: stakeholders shall communicate with the Company and put forward proposals to protect their due legal rights and interests.  (6) Continuing education of directors and supervisors: The Company's directors are qualified with industrial professional knowledge and practice experience in operation management. Please refer to the following table for more information on continuing education (please refer to the table below for specific case studies).  (7) Execution of risk management policy and risk measuring standards: various internal regulations are established legally for various risk management and evaluation.  (8) Execution of customer policies: stable and good relations with customers are maintained with the view of creating profits.  (9) Liability insurance for the Company's directors: liability insurance has been covered for directors.				=	
(4) Supplier Relationship: good relations with suppliers are maintained at all times. (5) Relations with stakeholders: stakeholders shall communicate with the Company and put forward proposals to protect their due legal rights and interests. (6) Continuing education of directors and supervisors: The Company's directors are qualified with industrial professional knowledge and practice experience in operation management. Please refer to the following table for more information on continuing education (please refer to the table below for specific case studies). (7) Execution of risk management policy and risk measuring standards: various internal regulations are established legally for various risk management and evaluation. (8) Execution of customer policies: stable and good relations with customers are maintained with the view of creating profits. (9) Liability insurance for the Company's directors: liability insurance has been covered for directors.					
with suppliers are maintained at all times.  (5) Relations with stakeholders: stakeholders shall communicate with the Company and put forward proposals to protect their due legal rights and interests.  (6) Continuing education of directors and supervisors: The Company's directors are qualified with industrial professional knowledge and practice experience in operation management. Please refer to the following table for more information on continuing education (please refer to the table below for specific case studies).  (7) Execution of risk management policy and risk measuring standards: various internal regulations are established legally for various risk management and evaluation.  (8) Execution of customer policies: stable and good relations with customers are maintained with the view of creating profits.  (9) Liability insurance for the Company's directors: liability insurance has been covered for directors.					
(5) Relations with stakeholders: stakeholders shall communicate with the Company and put forward proposals to protect their due legal rights and interests. (6) Continuing education of directors and supervisors: The Company's directors are qualified with industrial professional knowledge and practice experience in operation management. Please refer to the following table for more information on continuing education (please refer to the table below for specific case studies). (7) Execution of risk management policy and risk measuring standards: various internal regulations are established legally for various risk management and evaluation. (8) Execution of customer policies: stable and good relations with customers are maintained with the view of creating profits. (9) Liability insurance for the Company's directors: liability insurance has been covered for directors.					
stakeholders shall communicate with the Company and put forward proposals to protect their due legal rights and interests. (6) Continuing education of directors and supervisors: The Company's directors are qualified with industrial professional knowledge and practice experience in operation management. Please refer to the following table for more information on continuing education (please refer to the table below for specific case studies). (7) Execution of risk management policy and risk measuring standards: various internal regulations are established legally for various risk management and evaluation. (8) Execution of customer policies: stable and good relations with customers are maintained with the view of creating profits. (9) Liability insurance for the Company's directors: liability insurance has been covered for directors.				= =	
Company and put forward proposals to protect their due legal rights and interests.  (6) Continuing education of directors and supervisors: The Company's directors are qualified with industrial professional knowledge and practice experience in operation management. Please refer to the following table for more information on continuing education (please refer to the table below for specific case studies).  (7) Execution of risk management policy and risk measuring standards: various internal regulations are established legally for various risk management and evaluation.  (8) Execution of customer policies: stable and good relations with customers are maintained with the view of creating profits.  (9) Liability insurance for the Company's directors: liability insurance has been covered for directors.					
protect their due legal rights and interests.  (6) Continuing education of directors and supervisors: The Company's directors are qualified with industrial professional knowledge and practice experience in operation management. Please refer to the following table for more information on continuing education (please refer to the table below for specific case studies).  (7) Execution of risk management policy and risk measuring standards: various internal regulations are established legally for various risk management and evaluation.  (8) Execution of customer policies: stable and good relations with customers are maintained with the view of creating profits.  (9) Liability insurance for the Company's directors: liability insurance has been covered for directors.					
(6) Continuing education of directors and supervisors: The Company's directors are qualified with industrial professional knowledge and practice experience in operation management. Please refer to the following table for more information on continuing education (please refer to the table below for specific case studies).  (7) Execution of risk management policy and risk measuring standards: various internal regulations are established legally for various risk management and evaluation.  (8) Execution of customer policies: stable and good relations with customers are maintained with the view of creating profits.  (9) Liability insurance for the Company's directors: liability insurance has been covered for directors.					
supervisors: The Company's directors are qualified with industrial professional knowledge and practice experience in operation management. Please refer to the following table for more information on continuing education (please refer to the table below for specific case studies).  (7) Execution of risk management policy and risk measuring standards: various internal regulations are established legally for various risk management and evaluation.  (8) Execution of customer policies: stable and good relations with customers are maintained with the view of creating profits.  (9) Liability insurance for the Company's directors: liability insurance has been covered for directors.					
knowledge and practice experience in operation management. Please refer to the following table for more information on continuing education (please refer to the table below for specific case studies).  (7) Execution of risk management policy and risk measuring standards: various internal regulations are established legally for various risk management and evaluation.  (8) Execution of customer policies: stable and good relations with customers are maintained with the view of creating profits.  (9) Liability insurance for the Company's directors: liability insurance has been covered for directors.					
operation management. Please refer to the following table for more information on continuing education (please refer to the table below for specific case studies).  (7) Execution of risk management policy and risk measuring standards: various internal regulations are established legally for various risk management and evaluation.  (8) Execution of customer policies: stable and good relations with customers are maintained with the view of creating profits.  (9) Liability insurance for the Company's directors: liability insurance has been covered for directors.				qualified with industrial professional	
following table for more information on continuing education (please refer to the table below for specific case studies).  (7) Execution of risk management policy and risk measuring standards: various internal regulations are established legally for various risk management and evaluation.  (8) Execution of customer policies: stable and good relations with customers are maintained with the view of creating profits.  (9) Liability insurance for the Company's directors: liability insurance has been covered for directors.					
continuing education (please refer to the table below for specific case studies).  (7) Execution of risk management policy and risk measuring standards: various internal regulations are established legally for various risk management and evaluation.  (8) Execution of customer policies: stable and good relations with customers are maintained with the view of creating profits.  (9) Liability insurance for the Company's directors: liability insurance has been covered for directors.					
table below for specific case studies).  (7) Execution of risk management policy and risk measuring standards: various internal regulations are established legally for various risk management and evaluation.  (8) Execution of customer policies: stable and good relations with customers are maintained with the view of creating profits.  (9) Liability insurance for the Company's directors: liability insurance has been covered for directors.					
(7) Execution of risk management policy and risk measuring standards: various internal regulations are established legally for various risk management and evaluation.  (8) Execution of customer policies: stable and good relations with customers are maintained with the view of creating profits.  (9) Liability insurance for the Company's directors: liability insurance has been covered for directors.					
and risk measuring standards: various internal regulations are established legally for various risk management and evaluation.  (8) Execution of customer policies: stable and good relations with customers are maintained with the view of creating profits.  (9) Liability insurance for the Company's directors: liability insurance has been covered for directors.					
internal regulations are established legally for various risk management and evaluation.  (8) Execution of customer policies: stable and good relations with customers are maintained with the view of creating profits.  (9) Liability insurance for the Company's directors: liability insurance has been covered for directors.				1	
legally for various risk management and evaluation.  (8) Execution of customer policies: stable and good relations with customers are maintained with the view of creating profits.  (9) Liability insurance for the Company's directors: liability insurance has been covered for directors.				-	
evaluation.  (8) Execution of customer policies: stable and good relations with customers are maintained with the view of creating profits.  (9) Liability insurance for the Company's directors: liability insurance has been covered for directors.				=	
and good relations with customers are maintained with the view of creating profits.  (9) Liability insurance for the Company's directors: liability insurance has been covered for directors.				1	
maintained with the view of creating profits.  (9) Liability insurance for the Company's directors: liability insurance has been covered for directors.				(8) Execution of customer policies: stable	
profits.  (9) Liability insurance for the Company's directors: liability insurance has been covered for directors.				-	
(9) Liability insurance for the Company's directors: liability insurance has been covered for directors.					
directors: liability insurance has been covered for directors.				1 -	
covered for directors.					
9. Please specify the measures adopted by the Company to improve the items listed in the corporate governance review				covered for directors.	
	9. Please specify the measures adopted	by the C	Company	to improve the items listed in the corporate	governance review

			Imp	lementation Status	Difference from		
					Corporate		
					Governance		
Item	Vac	Nia		Description	Practice Principles		
Item	Yes No			Description	for TWSE/GTSM		
					Listed Companies		
					and reasons		
result from Taiwan Stock Exchange's C	orporate	Govern	ance (	Center and the improvement plans for	items yet to be		
improved.							
Evaluation Indicators				Priority items to be improved and measures:			
Does the Company's independent direc	tors adh	ere to		The Company's independent directors adheres to "Directions			
"Directions for the Implementation of Continuing Education				for the Implementation of Continuing Education for			
for Directors and Supervisors of TWSE	Listed a	and TPE	Directors and Supervisors of TWSE Listed and TPEx Listed				
Listed Companies" and its directed hou	rs?			Companies" and its directed hours.			

# **Continuing education of Directors**

Title	Name	Date	Organizer	Course	Hours
Chairman	Liu,	2020/12/23	Securities and Futures Institute	Conglomerate tax management trends in the post-epidemic era	3
Chamman	Young-Way	2020/12/24	Securities and Futures Institute	The principle and application of blockchain	3
		2020/03/26	Independent Director Association Taiwan (TIDA)	The latest domestic and international economic trends, risk assessment and response methods	3
Independent Director	James Wang	2020/05/28	Independent Director Association Taiwan (TIDA)	Shareholder activism and M&A strategies	
		2020/06/18	Independent Director Association Taiwan (TIDA)	Corporate crisis management strategies and countermeasures	3
Independent Director	Kuo, Tei-Wei	2020/12/29	Taiwan Investor Relations Institute	Proxy fight disputes - corporate governance and independent directors' responsibilities and powers	3
Director		2020/12/30	Taiwan Investor Relations Institute	Strategies for Enterprise Operation and News Crisis Management	3
Independent	Kung,	2020/12/29		Proxy fight disputes - corporate governance and independent directors' responsibilities and powers	3
Independent Director	Kuo-Chuan	2020/12/30	Accounting Research and Development Foundation	Compilation of IFRS financial report related standards and amendments to key points and common deficiencies	3

# Continuing education of corporate governance manager

Title	Name	Date	Organizer	Course	Hours
		2019/07/31	Securities and Futures Institute	"(Independent) Directors and Supervisors and Corporate Governance Practice Workshop"	12
Corporate Governance Manager	Huang, De-Cai	2020/04/23	Securities and Futures Institute	"Corporate Governance Practices: Using Performance Management to Improve Operational Effectiveness"	3
		2020/05/12	Taiwan Academy of Banking and Finance	Corporate Governance and Remuneration Committee Operations	3

### (5) Organization, responsibilities, and operation status of the Compensation Committee:

### (a) Information on members of the Compensation Committee

	Conditions	Has over 5 years of work experience and following							Independence Attribute							
		professional qualifications							(Note)							
Title	Name	Business, Legal Affairs, Finance, Accounting, Lecturer or above in Colleges in Related departments	Judge, Prosecutor, Attorney, CPA or National Certified Professionals	Business, Legal Affairs, Finance, Accounting or Related Work Experience		2	3	4	5	6	7	8	9	10	Concurrent compensation committee position in other publicly listed companies	
Independent Director	James Wang			✓	✓	<b>√</b>	✓	<b>✓</b>	✓	✓	<b>√</b>	✓	✓	✓	3	
Independent Director	Kuo, Tei-Wei	<b>√</b>			✓	✓	<b>√</b>	<b>√</b>	✓	✓	✓	✓	✓	✓	0	
Independent Director	Kung, Kuo-Chuan			✓	✓	✓	✓	<b>√</b>	✓	✓	✓	✓	✓	<b>✓</b>	0	

Note: The member complies with the following conditions from 2 years before being elected and during his tenure in office:

- (1) Not an employee of the Company or any of its affiliates.
- (2) Not a director or supervisor of affiliated companies. Not applicable in cases where the person is an independent director of the parent company, any subsidiary, or subsidiary of the same parent company, as appointed in accordance with the Act or with the laws of the country of the parent or subsidiary.
- (3) Not a nature-person shareholder who holds shares, together with those held by the person's spouse, minor children, or held by the person under other's names, in an aggregate amount of one percent or more of the total number of issued shares of the company or ranks as one of its top ten shareholders.
- (4) Not a manager in the preceding first subparagraphs, or not a spouse, relative within the second degree of kinship, or lineal relative within the third degree of kinship, or any of the above persons in the preceding second and third subparagraphs.
- (5) Not a director, supervisor, or employee of a corporate/institutional shareholder that directly holds five percent or more of the total number of issued shares of the company, or ranks as one of its top five shareholders, or being appointed based on subparagraph 1 or 2 of Article 27 of the Compact Act. Not applicable in cases where the person is an independent director of the parent company, any subsidiary, or subsidiary of the same parent company, as appointed in accordance with the Act or with the laws of the country of the parent or subsidiary.
- (6) Not a director of the Company or a director, supervisor, office holding half or more of the share that controlled by one person. (Not applicable in cases where the person is an independent director of the parent company, any subsidiary, or subsidiary of the same parent company, as appointed in accordance with the Act or with the laws of the country of the parent or subsidiary).
- (7) Not the same person or spouse that designated as directors (directors), supervisors (supervisors) or equivalent position of the company, or as other company's chairman, general manager and employees. Not applicable in cases where the person is an independent director of the parent company, any subsidiary, or subsidiary of the same parent company, as appointed in accordance with the Act or with the laws of the country of the parent or subsidiary.
- (8) Not a director, supervisor, officer, or shareholder holding 5% or more of the share, of a specified company or institution that has a financial or business relationship with the Company. Not applicable in cases where the specified company or institution holding more than 20% but less than 50% of the share, and the person is an independent director of the parent company, any subsidiary, or subsidiary of the same parent company, as appointed in accordance with the Act or with the laws of the country of the parent or subsidiary.
- (9) Not a professional individual who, or an owner, partner, director, supervisor, or officer of a sole proprietorship, partnership, company, or institution that, provides auditing, commercial, legal, financial, accounting services or consultation to the Company that received remuneration more than NT\$50,000 or to any affiliate of the Company, or a spouse thereof. Not applicable in cases where the person is member of Compensation Committee or, Public Tender Offer Committee, or Business Mergers and Acquisitions, that exercise related regulations according to Securities and Exchange Act or M&A Act.
- (10) Not been a person of any conditions defined in Article 30 of the Company Act.

## (b) Operation status of the Compensation Committee

- (1) There are 3 members in the Company's Compensation Committee.
- (2) Current Term: From July 1, 2019 to June 30, 2022. The Compensation Committee held four meetings in the recent year, the qualifications and attendance of the Committee are shown as follows:

Title	Name	Attendance in person	By proxy	Attendance rate in person (%)	Remarks
Chair	James Wang	4	0	100%	
Member	Kuo, Tei-Wei	4	0	100%	
Member	Kung, Kuo-Chuan	4	0	100%	

#### Other noteworthy matters:

- a. The Board of Directors does not accept Compensation Committee's suggestions or amendments: None.
- b. The resolutions of the Compensation Committee which Committee member has oppositions or reservations: None.
- c. The resolutions of the Compensation Committee and the Company's action:

Meeting Date	Major Matters	Resolution	The Company's action regarding the Compensation Committee
2020/01/16	Reviewing of the ratification of the Company's 2018 annual remuneration paid to the management team.	Passed by all Audit committee members	Submitted to and passed by all attending directors.
2020/03/30	The ratification of the Company's 2019 annual year-end bonus and performance-based bonuses paid to the management team.	Passed by all Audit committee members	Submitted to and passed by all attending directors.
2020/05/15	Discuss the estimated schedule of the Company's management team's remuneration.	Passed by all Audit committee members	Submitted to and passed by all attending directors.
2020/11/12	1. Formulated the company's " Director and Committee evaluation method" proposal. 2. Ratification of the Company's 2019 remuneration paid to the management team. 3. Approval of the salary and remuneration of the Company's general manager. 4. Revise and review the proposal for the Company's directors' remuneration and distribution method. 5. Reviewing of the procedures and processes relating to the management team's performance and remuneration, policies, standards and structure.		Submitted to and passed by all attending directors.

# (6) Performance of Social Responsibilities, and differences to the Corporate Social Responsibility Best Practice Principles for TWSE/GTSM Listed Companies and rationale.

			Implementation Status	Difference
			•	from
				Corporate
				Social
				Responsibility
				Best Practice
Item	Yes	No	Description	Principles for
				TWSE/GTSM
				Listed
				Companies
				and reasons
Does the company conducts risk	<b>√</b>		The Company utilizes multiple channels to	No Difference
assessments on environmental, social	,		communicate with stakeholders, and	No Difference
and corporate governance issues related			consolidates key areas of interest from various	
to the company's operations in			sources. A preliminary selection of key issues is	
accordance with the materiality			identified based on sustainability, importance,	
principle, and formulates relevant risk			completeness and stakeholder acceptance; the	
management policies or strategies?			Company's CSR Committee assessment team	
			then applies AA1000 Materiality Test to further	
			divide into two main categories, "Degree of	
			impact on the organization", and "Stakeholder	
			degree of concern". Finally, the results are	
			organized into an array. For more information,	
			please see the Company's Annual CSR Report.	
2. Does the Company set up exclusively	✓		The company formally established Corporate	
(or concurrently) dedicated units to			Social Responsibility (CSR) in 2007. The	
promote corporate social responsibility,			organizational structure is under the office of the	
and authorize high level managers to			directors. The committee is chaired by Company	
handle and report to the Board of			Chairman Liu Young-Way; under which, an	
Directors?			associate director Martin Hsing is responsible for	
			the operation of the committee. We currently	
			have 9 full-time officers in charge of CSR	
			promotion and supervision of specific affairs.	
			Each Business Group of the Company has set up	
			a CSR branch; there are more than 400 part-time	
			officers in charge of the CSR affairs of the	
			Business Groups. At the end of each year is an	
			annual CSR meeting to formulate CSR work	
			plans and goals for the coming year. After being	
			approved by the Director General to start	
			promoting, regular internal audits of each plant's	
			annual CSR are carried out, to ensure that the	
			plants are in line with the relevant CSR policies	
			of the Company. Each Business Group also	
			periodically reviews the operation of branch	
			performance and reports to the Committee with	
			issues concerning stakeholders for the year. Then	
			the relevant written materials are compiled to	
			produce an annual CSR report, which is	
			submitted to the Board of Directors.	

			Implementation Status	Difference
Item	Yes	No	Description	from Corporate Social Responsibility Best Practice Principles for TWSE/GTSM Listed Companies and reasons
3. Environment Issues				No Difference
(1) Does the company establish proper environmental management systems based on the characteristics of their industries?	<b>✓</b>		(1) In response to the international trend and customer requirements, the Company gradually established environment management systems for its business units, and passed the certification of ISO 14001: 2015 (received 2019/12/15, and valid through 2022/12/14), and certification of ISO50001:2018 (received 2020/05/25, and valid through 2023/05/01).	
(2) Does the company endeavor to utilize all resources more efficiently and use renewable materials which have low impact on the environment?	<b>√</b>		(2) The Company actively advocates water recycling, and adopts some renewable/biodegradable raw materials to effectively reduce the impact of production and manufacturing on the environment.	
(3) Does the company assess the potential risks and opportunities of climate change on its present and future operation, and take measures to respond to climate-related issues?	<b>✓</b>		(3) Since 2020, the Company have referenced usage of Task Force on Climate-related Financial Disclosures (TCFD) framework to conduct risk and opportunity assessments to suggest corresponding strategies.	
(4) Does the company conduct assessment on greenhouse gas, water consumption and waste for the last two years, and establish company strategies for energy conservation and carbon reduction, greenhouse gas reduction, water saving and waste management?	*		(4) Since 2010, the Company have actively participated in the Carbon Disclosure Program (CDP), and have closely monitored the greenhouse gas emissions of direct emissions (Scope 1) and indirect emissions (Scope 2) according to the "Green House Gas Protocol Initiative" (announced by World Business Council for Sustainable Development WBCSD, and World Resources Institute, WRI). The company have examined the carbon dioxide emission since 2008. Some parts of our plant have passed the inspection and received certificate. In 2019, direct (Scope 1) GHG emissions for the four continents was 117,384 tCO <sub>2</sub> e, and indirect (Scope 2) emissions were 8,335,373 tCO <sub>2</sub> e; the total water consumption was 97.7 million tons. Carried out using ISO 14064-1 greenhouse gas verification; a total of 5,040.16 thousand tons of waste (hazardous and non-hazardous) were generated in the mainland China production plant.	
			In 2020, the direct global GHG emissions (Scope 1) were 152,601 tCO <sub>2</sub> e, the indirect GHG emissions (Scope 2) were: 5,410,149	

			Implementation Status	Difference
Item	Yes	No	Description	from Corporate Social Responsibility Best Practice Principles for TWSE/GTSM Listed Companies and reasons
			tCO <sub>2</sub> e, and the Scope 3 emissions were: 102,140 tCO <sub>2</sub> e; The total water consumption is 86,736 kilotons, the recycled water is 7,029 kilotons, domestic sewage is 69,389 kilotons, the total sewage discharge is 81,662 kilotons, and the industrial wastewater in the mainland plant is 12,273 kilotons.  It is planned to achieve the goal of net zero emissions by 2050; in 2021, the Longhua plant in mainland China will fully implement the zero waste, and then gradually implement to other major plants.	
4. Social Issues  (1) Does the company formulate appropriate management policies and procedures according to relevant regulations and the International Bill of Human Rights?	<b>✓</b>		(1) The Company has set employees codes of conduct in accordance with labor laws and related personnel regulations, to protect the legitimate rights and interests of employees. As a member of the Responsible Business Alliance (RBA), the Company references: RBA policies, Universal Declaration of Human Rights (UDHR), International Labour Organization (ILO), to formulate the "Foxconn Principle of Social and Environmentally Responsible Code of Conduct", and discloses policies that protect labor and human rights. According to the Principle and relevant labor policies, the Company will identify high social, environmental, and moral hazard factories every year, and conduct social, environmental, moral on-site audits.	No Difference
(2) Does the company formulate and implement reasonable employee benefits measures (including remuneration, vacation and other benefits, etc.), and appropriately reflect operating performance or results in employee compensation?	<b>*</b>		(2) According to the Article 28 of the Company's "Articles of Incorporation" adopted by the Board, 5%-7% of the Company profit shall be set aside for employee remuneration. The Company has set performance bonuses, employee compensation and other rewards systems. The Company's operating profit is distributed to employees in accordance with employee performance, in order that the employees and the Company may grow together. In addition, the Company has set a code of employee ethics, employee self-discipline, performance evaluation and reward	

			Difference	
Item	Yes	No	Implementation Status  Description	from Corporate Social Responsibility Best Practice Principles for TWSE/GTSM Listed Companies and reasons
			system, leading employees to behavior in line with the Company's corporate social responsibility policy.	
(3) Does the company provide a healthy and safe working environment and organize training on health and safety for its employees on a regular basis?	<b>*</b>		(3) The Company has formulated the safety and health policy and promised to achieve the goal of zero injury, zero occupational disease and zero accident so as to create a best working environment for all employees.  The Company updated Health and Safety Management System in 2019, and have received SGS Certifications ISO45001 (received 2019/11/24, and valid through 2022/11/23), and CNS45001.  The Company regularly hosts health promotion training during training for new recruits. For the 2020 health promotion training, a total of 39 sessions were held this year, totaling 19.5 hours, and a total of 39 sessions of labor health education training, totaling 58.5 hours.	
(4) Does the company provide its employees with career development and training sessions?	✓		(4) The Company's Career Development unit is tasked with the planning and implementation of the Career Development Program.	
(5) Does the company comply with relevant regulations and international standards on the health and safety of customers, customer privacy, marketing and labeling of products and services, and formulates relevant policies and procedures to protect consumer rights and handling complaints?	<b>✓</b>		(5) On health and safety and protection of customer privacy and rights for complaint for customers, the Company complies with relevant regulations and establishes procedures based on international standards. Detailed procedures and codes can be found on the company's official website.	
(6) Does the company formulated and implement supplier management policy, requiring suppliers to follow relevant regulations on issues such as environmental protection, occupational safety and health, or labor rights?	<b>√</b>		(6) The Company has established supplier management policies. Requiring suppliers to adhere to environmental, occupational health and safety, and labor rights guidelines, and supervises and audits accordingly. For relevant implementation status, please refer to chapter four of the Company's CSR report.	
5. Does the company compile corporate social responsibility reports or reports that disclose the company's non-financial information based on international CSR compiling standard	<b>√</b>		The Company CSR Report is compiled according to "Sustainability Reporting Guidelines" of The Global Reporting Initiative (GRI), with the previous report receiving confirmed third-party accreditation.	No Difference

	Implementation Status			Difference
Item	Yes	No	Description	from
				Corporate
				Social
				Responsibility
				Best Practice
				Principles for
				TWSE/GTSM
				Listed
				Companies
				and reasons
or guidelines? Does the report				
accredited from accreditation agency or				
third-party verification organization?				

- 6. If the Company makes its own corporate social responsibilities principles according to the Rules of Corporate Social Responsibility Best Practice Principles for TWSE/GTSM-Listed Companies, please state the differences: No difference
- 7. Any other important information that helps to understand the conduct of corporate social responsibility:
- (1) Adopted new processing system to enhance the capacity to recover wastes and sewage. The new system has been installed and put into operation in some areas in the plant.
- (2) Based on the respect to employees, the Company emphasizes that it does not hire child labor, does not force employees to work overtime. Managers are prohibited to discriminate or harass against employees. All these measures are all announce officially.
- (3) The company has Health and Safety Department, examining the facilities, providing training to employees on industrial safety and health and conduct performance review on a regular basis.
- (4) The company has a supplier management department, providing audit and trainings on corporate social responsibilities to suppliers.
- (5) The Company participate in the events relating to development of society, charity groups and domestic governments via donations:
- a. Donated NT\$142,365,155 to the Hope Elementary School for academic counseling.
- b. Sponsored NT\$33,250,000 for scholarship programs for Foxconn Education Foundation.
- c. Sponsored NT\$6,000,000 to the Kaohsiung City Table Tennis Association Player Training Program.
- $d.\ Sponsored\ NT\$3,000,000\ to\ the\ New\ Taipei\ City\ Culture\ Foundation's\ music\ promotion\ project.$
- e. Donated NT\$6,503,658 to NPOs and NGOs.
- f. Jointly with Taiwan Blood Services Foundation (Taipei), the Company hosted a blood donation event and contributed 95,250ml to the blood bank, with 238 people in attendance.
- 8. Other information regarding "Corporate Responsibility Report" which is verified by certifying bodies: The Company's 2019 Corporate Social Responsibility Report certified with AA1000 by the British Standards Institution (Taiwan).

## (7) Status of Implementation of Integrity Operation and differences to the Ethical Corporate Management Best Practice Principles for TWSE/GTSM Listed Companies and rationale.

		Difference		
Item	Yes	No	Description	from Ethical Corporate Management Best Practice Principles for TWSE/GTSM Listed Companies and reasons
Establishment of ethical corporate management policies and programs				No Difference
(1) Does the company formulate ethical corporate management policy that approved by the board of directors, and declare its policies and procedures in its guidelines and external documents, as well as the commitment from its board and top executives to implement the policies?	<b>✓</b>		(1) The Company has established the board approved "Integrity Management Code", based on principles of legality, fairness, equality, consensus and good faith. These principles of integrity are set down and implemented through the provisions of the Company's "Declaration of Human Resources and Code of Conduct" section of the Employee Handbook.	
(2) Has the company established an evaluation mechanism to assess the unethical conducts risk, and regularly analyzes and evaluates business activities with high potential unethical conducts, and formulates a precaution plan which at least covered listed activities stated in Article 2, Paragraph 7 of the Ethical Corporate Management Best Practice Principles for TWSE/TPEx Listed Companies?	<b>✓</b>		(2) The company has established effective internal control mechanisms, subject to routine annual evaluations analysis and report, and used as a basis for formulating a plan to prevent unethical behavior.	
(3) Does the company establish policies to prevent unethical conduct with clear statements regarding relevant procedures, guidelines of conduct, punishment for violation, rules of appeal, the commitment to implement the policies, and review the policy regularly?	<b>✓</b>		(3) The Company is committed to abiding by international and domestic corruption and anti-bribery laws which are described in the corporate social and environmental responsibility code of conduct. The Company has a zero-tolerance policy regarding any activities in violation of the provisions. The aforementioned policies are routinely reviewed and subject to amendment.	
2. Fulfill operations integrity policy				No Difference
(1) Does the company evaluate business partners' ethical records and include ethics-related clauses in business contracts?	<b>√</b>		(1) The Company asks its suppliers, manufacturers and customers to sign "Partner Commitment" and strictly implement high-standard anti-corruption policies as the premise for cooperation.	
(2) Does the company establish an exclusively dedicated unit supervised	<b>✓</b>		(2) The Company has set up a dedicated Corporate Integrity unit through the Safety	

			Implementation Status	Difference
Item	Yes	No	Description	from Ethical Corporate Management Best Practice Principles for TWSE/GTSM Listed Companies and reasons
by the Board to be in charge of corporate integrity, and regularly (at least once a year) report to the Board about the implementation of ethical corporate management policy and the plan against unethical conducts?			Department. The unit is responsible for policy-making and execution supervision of integrity management policies, and prevention of unethical behavior, reporting at least annually to the Board of Directors.  On November 11, 2020, the Company reported the 2020 Implementation of Corporate Integrity to the Board of Directors: The Company requires employees sign "Employee Declaration", "Employee Integrity Commitment" and "Honesty, Integrity & IP Protection Agreement ", and routinely invites internal and external experts to provide insight to employees regarding relevant law amendments, to prevent any possible mistakes. Employees and suppliers involved in dishonest behaviors found in the investigation shall be punished accordingly.	
(3) Does the company establish policies to prevent conflicts of interest and provide appropriate communication channels, and implement it?	<b>√</b>		(3) The Company developed the codes of conduct standards on corporate social and environmental responsibilities, and published the "The Group's Anti- Corruption Code of Conduct" which clearly defines integrity management, information disclosure, unfair income, fair trade, identity confidential and anonymous complaints principles.	
(4) Has the company established effective systems for both accounting and internal control to facilitate ethical corporate management, and audit the implementation of policies of preventing unethical conduct, either by internal auditors or CPAs on a regular basis?	<b>✓</b>		(4) According to result of analysis for unethical conduct, the Company's internal audit unit formulates related auditing plans and evaluations.	
(5) Does the company regularly hold internal and external educational trainings on operational integrity?	<b>✓</b>		(5) For 2020, the Company hosted training pertaining to ethical management, including insider trading, trade secrets and legal general education information and telecom network operating procedures and principles, and company information security courses. Courses were participated by 1,316 for 2,632 hours cumulatively.	
3. Report System operating status				No Difference

			Implementation Status	Difference
Item	Yes	No	Description	from Ethical Corporate Management Best Practice Principles for TWSE/GTSM Listed Companies and reasons
(1) Has the company set specific report and reward system to facilitate the report cannel and assign appropriate specialist accepting to spot the reported object?	<b>√</b>		(1) Dedicated personnel, reporting channels, procedures and feedback information can be found on the Company's "Integrity Management Code".	
(2) Does the company establish standard operating procedures for confidential reporting on investigating accusation cases and measures for follow-up?	<b>✓</b>		(2) The Company has set up the dedicate groups for acceptance and investigation of misconducts, and have formulated the Company's "Fraudulent Inspection Act", protecting the investigations confidentiality, procedure, and post-investigation measures.	
(3) Has the Company set measures to protect whistleblowers do not suffer for which he or she reported?	<b>√</b>		(3) The Company clearly defined in corporate social responsibility codes of conduct which will protect both identity and anonymous reports for suppliers and employees to ensure the identity of the confidential informant.	
4. Enhance information disclosure Does the company disclose the information of implementation and results of integrity management on its website and the MOPS?	<b>&gt;</b>		The Company has established Integrity Operation Rules, and discloses the implementation results on SER annual report. The content of the Integrity Operation Rules and the implementation results are disclosed on company official website and the MOPS.	No Difference

<sup>5.</sup> If the company develops its own integrity operation rules according to the Integrity Operation Best Practice Principles for TWSE/GTSM-Listed Companies, please state the differences: No difference.

- (1) The Company strictly abides by the Company Act, the Securities and Exchange Act, Business Entity Accounting Act, publicly traded relevant rules and other relevant laws and regulations of business conduct as the basis for the implementation of the integrity management.
- (2) Please refer to the Company's official website http://www.foxconn.com for the Integrity Management Code and Annual Report on Corporate Social and Environmental Responsibilities.

<sup>6.</sup> Other important information for better understanding of the integrity operation (such as review and revision of the regulations on integrity operation)

#### (8) Other Company-established corporate governance rules and regulations

Please refer to the Company's website for the company's Corporate Governance Code of Practice.

#### (9) Other Important Corporate Governance Information

There is a "Social Responsibilities of the Company" link (http://ser.foxconn.com/) on the Company's website. It includes the "Corporate Social Responsibility Code of Conduct," annual report of "Performance of Social Responsibilities" and "Status of Implementation of Integrity Management" report.

#### (10) Status of Implementation of Internal Control System

#### a. Statement of Internal Control System

Hon Hai Precision Industry Co., Ltd. Statement of Internal Controls

Date: 03/30/2021

According to the examination on internal control system done by the Company itself in 2020, we hereby state as follows:

- (1) The Company's Board of Directors and management team understand their responsibilities of developing, implementing and maintaining the Company's internal control system, and such a system has been established. The purpose of establishing the internal control system is to reasonably assure the following objectives: (a) The effectiveness and efficiency of business operation (including earnings, operation performance and the safeguard of company assets); (b) Achieve the reliability, timeliness, transparency, and compliance objectives according to the relevant laws and regulations in order to provide reasonable assurances.
- (2) Due to the innate limitation in designing a faultless internal control system, this system can only assure the reasonableness of the above three objectives have been fairly achieved. In addition, the effectiveness of internal control system could alter over time due to the change of business environment or situation. Since the Company's internal control system has included self-examination capability, the Company will make immediate corrections when errors are detected.
- (3) The evaluation of effectiveness of the internal control system design and implementation is made in accordance with the "Guidelines for the Establishment of Internal Control Systems by Public Companies" (the Guidelines). The Guidelines are made to examine the following five factors during the management and control process:
- (1) control environment, (2) risk assessment and response, (3) control activities, (4) information and communication, and (5) supervision. Each factor also includes several items. Details of each factor can be found in the Guidelines.
- (4) The Company has examined the effectiveness of each respected area in the internal control system based on the Guidelines.
- (5) The examination result indicated that the Company's internal control system (including subsidiary governance) dated December 31, 2020 has effectively assured that the following objectives have been reasonably achieved during the assessing period: (a) The degree that effectiveness and efficiency of business operation; (b) The reliability of the financial and related reports; (c) The compliance of the relevant laws/regulations and company policies
- (6) This Statement is a significant part of the Company's annual report and prospectus available to the general public. If it contains false information or omits any material content, the Company is in violation of Article 20, Article 32, Article 171 and Article 174 set forth in the Taiwan's Security and Exchange Act.
- (7) The Company hereby declares that this statement had been approved by the Board of Directors on March 30, 2021. Among the 9 attending Directors, to the contents of this statement.

Hon Hai Precision Industry Co., Ltd.

Chairman: Liu, Young-Way [signature and seal]

President: Liu, Young-Way [signature and seal]

b. The Company is required by the Security and Futures Bureau to hire an accountant to audit the Company's internal control system and disclose the audit report made by accountants:

None

(11) Lawful punishment inflicted on the Company, and/or disciplinary action taken by the Company against its employees for violating internal regulations in the latest year (up to the printing date of this Annual Report); Punishments that may materially affect shareholder rights of share prices, and correction and improvement procedures:

None

- (12) Important resolutions made by the Shareholders' Meeting and Board of Directors, from periods 2020 and up to the printing date of this Annual Report:
  - a. The resolutions approved by the entire attending shareholders at the annual shareholders' meeting on June 23, 2020 and its implementation

Resolutions	Implementation
The approval of the 2019 Business Report and Financial Report	-
Approval of the 2019 earnings distribution	Shareholder's cash dividend: NT\$4.2 per share. Distributed on August 21, 2020
Approval of amendments to the Company's Articles of Incorporation	Ministry of Economic Affairs completed the amendment registration on July 27, 2020.

- b. The resolutions approved by the board of directors for 2020, up to April 30, 2021 and its implementation
  - (1) January 16, 2020

    The Company and Fiat Chrysler Automobiles to sign a cooperation framework agreement.
  - (2) February 7, 2020
    Signed a strategic cooperation agreement between the Company and Yulon Motor Co., Ltd. to establish a joint venture to develop automotive-related business projects.

#### (3) March 30, 2020

Ratification of the Company's 2019 annual operation and financial reports; Establishing the Company's 2020 Annual General Meeting date and agendas; Adjustments to mainland China investment structure.

#### (4) May 12, 2020

Draft the Company's 2019 earnings distribution and the Company's 2019 earning distribution cash dividend proposal; Addition of agendas for the Company's 2020 Annual General Meeting.

#### (5) May 15, 2020

Reporting of the Company's 2020 Q1 financial reports; Disposal of Ainemo Inc. an investment business in mainland China.

#### (6) August 12, 2020

Reporting of the Company's 2020 Q2 financial reports; Plans to issue domestic unsecured ordinary corporate bonds to raise long-term funds.

#### (7) September 4, 2020

The Company used Asia Pacific Telecom Co shares and Far EasTone Telecommunications to issue additional shares swap.

#### (8) November 12, 2020

Reporting of the Company's 2020 Q3 financial reports; The merger between mainland investment business Lankao YuFu Precision Technology Co., Ltd. and LanKao YuDe Environment Material Technology Inc..

#### (9) March 30, 2021

Reporting of the Company's 2020 Financial Reports; the Company's 2020 earnings distribution; the Company's 2020 earning distribution cash dividend proposal; Setting of the Company's 2021 Annual General Meeting date and convening reasons; Proposal to issue first unsecured conversion overseas corporate bonds for 2021; indirect disposal of mainland China Fuyu properties (Shanghai) Co., Ltd equity investment.

(13) Directors or supervisors have expressed opposition or qualified opinions that have been noted in the record or declared in writing in connection with the important resolutions passed by the Board of Directors in the latest year and up to the printing date of this Annual Report:

None

(14) During the latest year and up to the printing date this Annual Report, the Company's chairman, general manager, accounting director, financial director, internal auditors, and R&D supervisor had resigned or been dismissed:

None

## C. Information on Accountants' Fees

## (1) Range of Accountants' Fees

CPA Firm	Name of A	Accountant	Inspection Period	Remarks
PricewaterhouseCoopers Taiwan	Hsu, Yung-chien	Patrick Hsu	2020	-

Rang	Fee Items e of Amount	Audit Fee	Non-audit Fee	Total
1	Under NT\$2 million			
2	NT\$2 million (included) ~ NT\$4 million			
3	NT\$4 million (included) ~ NT\$6 million			
4	NT\$6 million (included) ~ NT\$8 million		✓	
5	NT\$8 million (included) ~ NT\$10 million			
6	Over NT\$10 million (included)	✓		✓

(2) The non-audit fee paid to certified CPA, certified Office of CPA and affiliated companies accounts for over 1/4 to audit fee:

Unit: NT\$000

Name of				Non-audit Fee				Inspection
CPA Firm	Accountant	Audit Fee	System Design			Others (Note)	Subtotal	Inspection Period
Pricewaterhouse Coopers Taiwan		13,070	0	61	0	6,598	6,659	2020/01/01 to 2020/12/31

Note: The service content includes updating of the Overseas bond issuance platform fee of NT\$3,848,000; transfer service charge of NT\$750,000; the main document preparation service fee of NT\$800,000; 2020 annual USD Bond Issuance of NT\$570,000; and direct-deduction method audit NT\$180,000; consultation & analysis of taxes and other services fees of NT\$450,000.

(3) Alter the CPA I	Firm and the audit fee in	altering year is less than	that in the previous year:
None			

(4) The audit fee is reduced by over 10% compared with the previous year:

None

#### D. Alternation of CPA

(1) About the Former CPA:

Not Applicable

(2) About Successor CPA:

Not Applicable

(3) Former CPA's reply:

Not Applicable

E. The Company's chairman, general manager, or any managerial officer in charge of finance or accounting matters has in the most recent year held a position at the accounting firm of its CPA or at an affiliated enterprise:

None

## F. Transfer & pledge of stock equity by directors, supervisors, managerial officers and holders of 10% or more of company shares

## (1) Changes in Equity

Unit: Shares

		20	20	Current year to April 30		
Title			Pledged Shares	Shareholding	Pledged Shares	
		Increase/Decrease	Increase/Decrease	Increase/Decrease	Increase/Decrease	
Chairman	Liu, Young-Way	0	0	0	0	
Vice Chairman	Hon Jin International Investment Co., Ltd.	0	0	0	0	
vice Chairman	Representative: Jay Lee	0	0	0	0	
Director	Gou, Tai-ming (Terry Gou)	4,260,000	349,614,000	0	0	
Director	Lu, Fang-ming	552,000	(2,000,000)	0	0	
Director	Hon Jin International Investment Co., Ltd.	0	0	0	0	
Director	Representative: Lu, Sung-Ching	0	0	0	0	
Director	Fu Chu Technology Co., Ltd.	0	0	0	0	
Director	Representative: Christina Yee-ru Liu	20,000	0	30,000	0	
Independent Director	James Wang	0	0	0	0	
Independent Director	Kuo, Tei-Wei	0	0	0	0	
Independent Director	Kung, Kuo-Chuan	0	0	0	0	
Department General Manager	Wang, Cheng-Yang	0	0	0	0	
Department General Manager	Chiang, Chih-Siung	0	0	0	0	
Department General Manager	Lin, Chung-Cheng	0	0	0	0	
Department General Manager	Chu, Cheng-Qing	0	0	0	0	
Department General Manager	Huang, De-cai	0	0	0	0	
Department General Manager	Chou, Zong-kai	0	0	0	0	

## (2) Information on Equity Transfer:

The counterparties of equity transfer are not related parties.

## (3) Information on Equity Pledge:

The counterparties of share pledges are not related parties.

## G. Information on relationships among the top ten shareholders:

Name	Shareholding		Spouse & Minor Shareholding		Shares Held through Other Parties Shares		Relate (Between	Remark	
	Number	%	Number	%	Number	%	Name	Relation	
Gou, Tai-ming (Terry Gou)	1,342,198,518	9.68%	0	0.00%	0	0.00%	None	None	-
CTBC Hosting Gou, Tai-ming (Terry Gou) Trust Treasury Account	400,000,000	2.89%	0	0.00%	0	0.00%	None	None	-
Citibank Hosting Government of Singapore Investment Account	263,409,085	1.90%	0	0.00%	0	0.00%	None	None	-
Citibank Hosting Hon Hai Precision Industry Co., Ltd. Depositary Receipts Account	193,509,951	1.40%	0	0.00%	0	0.00%	None	None	-
Citibank Hosting Norges Bank Investment Account	167,813,396	1.21%	0	0.00%	0	0.00%	None	None	-
New Labor Pension Fund	164,104,434	1.18%	0	0.00%	0	0.00%	None	None	-
JPMorgan Chase Hosting Vanguard Developing Markets Index Fund	163,647,761	1.18%	0	0.00%	0	0.00%	None	None	-
JPMorgan Chase Bank Hosting Vanguard STAR Developed Markets Index Fund	148,985,135	1.08%	0	0.00%	0	0.00%	None	None	-
Standard Chartered Bank Hosting the Fidelity Puritan Trust: Fidelity Low-Priced Stocks Fund	142,480,912	1.03%	0	0.00%	0	0.00%	None	None	-
Fubon Life	127,510,000	0.92%	0	0.00%	0	0.00%	None	None	-

## H. Combined shareholding percentage

03/31/2021; Unit: 1,000 shares

			Direct or		/2021; Unit: 1,000 snares	
Reinvestment	Investme Com <sub>j</sub>	-	control of Supervi	Directors, sors, or	Combined Investment	
	Shares	%	Shares	%	Shares	%
FOXCONN (FAR EAST) LTD.	8,061,629	100.00%	-	-	8,061,629	100.00%
SHARP CORPORATION	130,000	24.47%	91,780	17.23%	221,780	41.74%
ECMMS PRECISION SINGAPORE PTE. LTD.	343,010	100.00%	-	-	343,010	100.00%
Hyield Venture Capital Co., Ltd.	1,174,960	97.95%	24,540	2.05%	1,199,500	100.00%
Bon Shin International Investments Co., Ltd.	1,128,730	100.00%	-	-	1,128,730	100.00%
MARGINI HOLDINGS LIMITED	275,980	100.00%	-	-	275,980	100.00%
AMBIT INTERNATIONAL LTD.	74,572	100.00%	-	-	74,572	100.00%
FOXCONN HOLDINGS B.VNETHERLAND	108,355	100.00%	-	-	108,355	100.00%
FENIX INDUSTRIA DE ELETRONICOS LTDA.	53,334	99.47%	280	0.53%	53,614	100.00%
FOXCONN MOEBGINDUSTRIA DE ELETRONICOS LTDA	24,315	99.99%	3	0.01%	24,318	100.00%
FOXCONN Technology Co., Ltd.	139,726	9.88%	277,195	19.60%	416,921	29.48%
FOXCONN HOLDING LTD.	1,521,952	100.00%	-	-	1,521,952	100.00%
HonYuan International Investments Co., Ltd.	341,679	100.00%	-	1	341,679	100.00%
Hon Chi International Investments Co., Ltd.	300,280	100.00%	-	-	300,280	100.00%
Foxconn Singapore Pte. Ltd.	403,838	53.57%	350,000	46.43	753,838	100.00%
FOXCONN SA B.V.	72,163	100.00%	-	-	72,163	100.00%
Pan-International Electronics	107,776	20.79%	29,620	5.71%	137,396	26.51%
LinYih International Investments Co., Ltd.	96,900	100.00%	-	-	96,900	100.00%
SYNTREND CREATIVE PARK CO., LTD.	183,646	74.80%	-	-	183,646	74.80%
Premier Image Technology (H.K.) Limited	1,405	1.64%	84,753	98.32%	86,158	99.96%
ALTUS TECHNOLOGY INC.	65,811	64.59%	36,079	35.41%	101,890	100.00%
Asia Pacific Telecom	1,253,027	32.83%	302,022	7.91%	1,555,049	40.74%
Ennoconn Corporation	485	0.52%	34,889	37.67%	35,374	38.19%
Foxtron Vehicle Technologies Co.,Ltd.	785,032	51.00%	-	-	785,032	51.00%
SOCLE TECHNOLOGY CORP.	21,139	39.78%	32,000	60.22%	53,139	100.00%
HONG JIN CHANG HOLDINGS CO., LIMITED	20	100.00%	-	-	20	100.00%

Note: Long-term equity investment of the Company calculated according to the equity method

## IV. Company Shares and Fund Raising

## A. Company Capital and Shares

## (1) Capital and Shares

04/25/2021; Unit: 1,000 shares

	Authorized Capital							
Туре	Issued Outstanding Shares (Listed Stock)	Non-issued Shares	Options, bonds, warrants, other convertible shares	Total				
Registered Common Shares	13,862,991	3,637,009	500,000	18,000,000				

## (2) Sources of Capital

Unit: NT\$1,000; 1,000 shares

		Authorized o	capital stock	Paid-in	capital		Remarl	ks
Year/ month	Issue price (NT\$)	Shares	Amount	Shares	Amount	Source of capital (NT\$1,000)	Property other than cash offset by the number of shares	Approval date and document No.
1991/06	10 42	100,000	1,000,000	80,300		Capital increase 93,000 by earnings Capital increase 90,000 by cash	None	_
1992/07	10	100,000	1,000,000	97,600	976,000	Capital increase 132,850 by earnings Capital increase 40,150 by capital reserve	None	_
1993/08	10	150,000	1,500,000	112,800	1,128,000	Capital increase 103,200 by earnings Capital increase 48,800 by capital reserve	None	
1994/08	10	150,000	1,500,000	130,300	1,303,000	Capital increase 118,600 by earnings Capital increase 56,400 by capital reserve	None	_
1995/06	10	250,000	2,500,000	187,900	1,879,000	Capital increase 445,700 by earnings	None	June 19, 1995 (84), TCZ(I) No.36224

		Authorized o	capital stock	Paid-in	capital		Remarks	
Year/ month	Issue price (NT\$)	Shares	Shares Amount		Amount	Source of capital (NT\$1,000)	Property other than cash offset by the number of shares	Approval date and document No.
						Capital increase 130,300 by capital reserve		
1995/10	48	250,000	2,500,000	227,900	2,279,000	Capital increase 400,000 by cash	None	October 09, 1995 (84), TCZ(I) No.52879
1996/10	10	450,000	4,500,000	358,000	3,580,000	Capital increase 1,301,000 by earnings	None	July 9, 1996 (85), TCZ(I) No.41678
1997/09	10	600,000	6,000,000	511,800	5,118,000	Capital increase 1,108,400 by earnings Capital increase 429,600 by capital reserve	None	June 30, 1997 (86), TCZ(I) No.51749
1998/08	10	1,000,000	10,000,000	734,600	7,346,000	Capital increase 1,818,560 by earnings Capital increase 409,440 by capital reserve	None	July 10, 1998 (87), TCZ (I) No.58651
1999/08	10	1,300,000	13,000,000	1,050,000	10,500,000	Capital increase 3,154,000 by earnings	None	June 30, 1999 (88), TCZ(I) No.58593
1999/11	220.75	1,300,000	13,000,000	1,100,000	11,000,000	Capital increase 500,000 by cash	None	August 9, 1999 (88), TCZ(I) No.63098
2000/08	10	2,400,000	24,000,000	1,452,900	14,529,000	Capital increase 3,529,000 by earnings	None	June 22, 2000 (89), TCZ(I) No.54010
2001/08	10	2,400,000	24,000,000	1,768,780	17,687,800	Capital increase 3,158,800 by earnings	None	June 13, 2001 (90), TCZ(I) No.137713
2002/08	10	3,000,000	30,000,000	2,064,897	20,648,970	Capital increase 2,961,170 by earnings	None	June 27, 2002 (91), TCZ(I) No.135225
2003/08	10	3,000,000	30,000,000	2,519,174	25,191,744	Capital increase 4,542,774 by earnings	None	June 12, 2003 (92), TCZ(I) No.20128415
2004/07	10	3,600,000	36,000,000	2,757,198	27,571,989	Capital increase 2,380,244 by merging	None	January 27, 2004 (93), TCZ(I) No.920162759
2004/10	10	4,600,000	46,000,000	3,231,023	32,310,231	Capital increase 4,738,011 by earnings; Converse 231 Euro- convertible bond	None	July 21, 2004, JGZYZ No.0930132689

		Authorized	capital stock	Paid-in	capital		Remarl	xs	
Year/ month	Issue price (NT\$)	Shares Amount		Shares	Amount	Source of capital (NT\$1,000)	Property other than cash offset by the number of shares	document No.	
2005/05	10	4,600,000	46,000,000	3,238,718	32,387,189	Converse 76,957 Euro- convertible bond	None	_	
2005/08	10	5,300,000	53,000,000	3,284,525	32,845,251	Converse 458,061 Euro- convertible bond	None	_	
2005/09	10	5,300,000	53,000,000	4,003,171	40,031,717	Capital increase 7,186,466 by earnings	None	January 29, 2005, JGZYZ No.0940131076	
2005/11	10	5,300,000	53,000,000	4,038,323	40,383,231	Converse 351,514 Euro- convertible bond	None	_	
2006/04	10	5,300,000	53,000,000	4,099,953	40,999,534	Converse 616,303 Euro- convertible bond	None	_	
2006/09	10	5,700,000	57,000,000	4,989,944	49,899,441	Capital increase 8,899,907 by earnings	None	July 11, 2006, JGZYZ No.0950129699	
2007/03	10	5,700,000	57,000,000	5,168,139	51,681,388	Capital increase 1,781,947 by merging	None	October 19, 2006, JGZYZ No.0950147071	
2007/09	10	7,000,000	70,000,000	6,290,767	62,907,665	Capital increase 11,226,277 by earnings	None	July 09, 2007, JGZYZ No.0960035148	
2008/10	10	8,120,000	81,200,000	7,414,623	74,146,235	Capital increase 11,238,569 by earnings	None	June 30, 2008, JGZYZ No.0970032402	
2009/06	10	9,300,000	93,000,000	8,578,932	85,789,319	Capital increase 11,643,084 by earnings	None	April 28, 2009, JGZYZ No.0980017596	
2010/09	10	10,820,000	108,200,000	9,661,248	96,612,482	Capital increase 10,823,163 by earnings	None	July 01, 2010, JGZFZ No.0990034120	
2011/08	10	12,230,000	122,300,000	10,689,097	106,890,967	Capital increase 10,278,485 by earnings	None	June 20, 2011, JGZFZ No.1000028108	
2012/09	10	12,230,000	122,230,000	11,835,867	118,358,665	Capital increase 11,467,698 by earnings	None	July 5, 2012 JGZFZ No.1010029788	
2013/10	10	18,000,000	180,000,000	13,128,707	131,287,068	Capital increase 12,928,403 by earnings	None	July 29, 2013 JGZFZ No.1020029486	
2014/10	10	18,000,000	180,000,000	14,793,407	147,934,069	Capital increase 16,647,001 by earnings	None	July 17, 2014 JGZFZ No.1030027390	

		Authorized capital stock		Paid-in capital		Remarks			
Year/ month	Issue price (NT\$)	Shares Amount		Shares	Amount	Source of capital (NT\$1,000)	Property other than cash offset by the number of shares	document No.	
2015/06	10	18,000,000	180,000,000	15,148,407	151,484,069	Issuance 3,550,000of new shares that restrict employees' rights	None	June 13, 2014 JGZFZ No.1030022403	
2015/10	10	18,000,000	180,000,000	15,993,288	159,932,881	Capital increase 8,448,813 by earnings	None	July 24, 2015 JGZFZ No.1040028126	
2015/12	10	18,000,000	180,000,000	15,638,288	156,382,881	Cancellation of 3,550,000 new shares that restrict employees' rights	None	_	
2016/12	10	18,000,000	180,000,000	17,328,738	173,287,382	Capital increase 16,904,500 by earnings	None	Effective July 27, 2016	
2018/09	10	18,000,000	180,000,000	13,862,991	138,629,906	Capital decrease -34,657,477	None	August 8, 2018 JGZFZ No.1070327353	

## (3) Information on Shelf Registration System:

None

## (4) Shareholder Structure

04/25/2021

Shareholding Structure Quantity		Financial Institutions	Other Institutions	Foreign Institutions & Individuals	Individuals	Total
Members	7	164	1,449	2,839	788,725	793,184
Total Shares Held	372,297,081	1,065,445,210	460,675,111	6,780,523,459	5,184,049,748	13,862,990,609
Shareholding (%)	2.69%	7.68%	3.32%	48.91%	37.40%	100.00%

## (5) Distribution of Shares

#### (a) Distribution of Common Shares

04/25/2021

Shares	No. of Shareholders	<b>Total Shares Held</b>	Shareholdings (%)
1 to 999	223,020	77,155,583	0.56%
1,000 to 5,000	429,960	915,619,008	6.61%
5,001 to 10,000	73,228	541,853,845	3.91%
10,001 to 15,000	24,427	300,472,153	2.17%
15,001 to 20,000	12,888	228,398,776	1.65%
20,001 to 30,000	11,459	282,186,143	2.04%
30,001 to 40,000	5,306	185,533,744	1.34%
40,001 to 50,000	3,084	140,006,001	1.01%
50,001 to 100,000	5,281	367,031,888	2.65%
100,001 to 200,000	2,110	289,290,517	2.09%
200,001 to 400,000	929	258,919,889	1.86%
400,001 to 600,000	335	163,269,311	1.17%
600,001 to 800,000	177	122,379,556	0.88%
800,001 to 1,000,000	109	97,619,139	0.70%
Above 1,000,001	871	9,893,255,056	71.36%
Total	793,184	13,862,990,609	100.00%

## (b) Diversification of Preferred Stocks

The Company does not issue preferred stocks.

## (6) List of Major Shareholders

04/25/2021

		04/25/2021
Shares Name of Major Shareholder	Shares Held	Shareholdings (%)
Gou, Tai-ming (Terry Gou)	1,342,198,518	9.68%
CTBC Hosting Gou, Tai-ming (Terry Gou) Trust Treasury Account	400,000,000	2.89%
Citibank Hosting Government of Singapore Investment Account	263,409,085	1.90%
Citibank Hosting Hon Hai Precision Industry Co., Ltd. Depositary Receipts Account	193,509,951	1.40%
Citibank Hosting Norges Bank Investment Account	167,813,396	1.21%
New Labor Pension Fund	164,104,434	1.18%
JPMorgan Chase Hosting Vanguard Developing Markets Index Fund	163,647,761	1.18%
JPMorgan Chase Bank Hosting Vanguard STAR Developed Markets Index Fund	148,985,135	1.08%
Standard Chartered Bank Hosting the Fidelity Puritan Trust: Fidelity Low-Priced Stocks Fund	142,480,912	1.03%
Fubon Life	127,510,000	0.92%

#### (7) Information on Market Price, Book Value, Earnings Per Share and Dividends

Item		Year	2019	2020	Current year to March 31, 2021
	Highest		97.20	93.40	134.50
Market Price Per Share	Lowest		67.00	65.70	93.30
Share	Average		78.40	80.17	115.64
Equity Don Chang	Before Distributi	on	89.45	93.58	91.90
Equity Per Snare	After Distribution	n	-	-	-
Fornings Dar Shore	Weighted averag	e shares (1,000 shares)	13,861,508	13,861,508	13,861,508
Earnings Per Share	Earnings per shar	re (NT\$)	8.32	8.32 7.34	2.03
	Cash dividend		4.2	4	-
Dividends Per	G. 1 D. 1 1	Stock Dividends Appropriated from Retained Earnings	-	-	-
Share	Stock Dividends	Stock Dividends Appropriated from Capital Reserve	•	-	-
	Accumulated Una	appropriated Dividends	-	-	-
	P/E ratio		9.42	10.92	-
	Price-dividend ra	tio	18.67	20.04	-
	Cash dividend yi	eld	5.36%	4.99%	-

#### (8) Dividend Policy and Execution Status

#### (a) Dividend Policy

The Company is in a growth stage. Therefore, the Company's dividend distribution policy is subject to the Company's current and future investment environment, capital requirements, domestic and foreign competition, capital budgets and other factors, taking into account the interests of shareholders and long-term financial planning considerations, stock dividends on the accumulated allocable earnings should not be less than 15% of the accumulated allocable earnings and cash dividends of not less than 10%.

#### (b) Distribution of Stock Dividends at this Shareholders' Meeting:

According to the Article 28-1 of the Company's Article of Incorporation, the distributable dividends and bonuses, legal or capital reserve, in whole or in part may be paid in cash after a resolution has been adopted by a majority vote at a meeting of the board of directors attended by two-thirds of the total number of directors.

As adopted by Board Meeting on March 30, 2021, the Company plans to distribute dividends of NT\$55,451,962,436 to shareholders from the distributable surplus of 2020, and to distribute the cash dividend of NT\$4 per share. The Board of Directors will authorize the Chairman to determine the ex-dividend date, issuance date and other relevant matters.

## (9) Impact of Planned Issuance of Bonus Shares on the Company's Business Performance and Earnings Per Share:

Not Applicable

#### (10) Remuneration to Employees, Directors, and Supervisors

(a) Information on Remuneration to Employees, Directors, and Supervisors, as Set Forth in the Company's Articles of Incorporation

According the Articles of Incorporation adopted by the Board, 5-7% of the company profit (Surplus refers to profit before tax deducted appropriated employee compensation) is to set aside for employee remuneration, no Directors' remuneration has been allocated.

- (b) The Estimation Basis of the Remuneration Amount to Employees, Directors, and Supervisors for the Current Period; the Estimation Basis of the Number of Shares of Stock Dividend to Employees; and the Accounting Treatment of the Discrepancy, if any, between the Actual Distributed Amount of Employees' Stock Bonus and Estimated Figure Thereof:
  - 1. On March 30, 2021, the Board of Directors approved the Company to set aside 5% of earnings as cash dividend for 2020 employees' compensation.
  - 2. Where there is discrepancy between the actually distributed and the estimated amount, it shall be treated in accordance with the estimated.
- (c) Information on the Amount of Compensation for Distribution Approved by the Board of Directors are as follows:
  - 1. The cash dividend distributed to employee shall be NT\$6,001,329,021.
  - 2. In the case of any differences between the actual distributed and recognized number, please state the difference, reasons and response:

The Company's actually distributed number does not differ from the recognized one.

## (d) Information on the Amount of Compensation for Distribution and the Calculation of Earnings Per Share as Approved by the Board of Directors are as follows:

#### 1. Actual Distribution

Unit: NT\$

En	nployee dividends		Remuneration to
Employee Stock Dividends: Amount	Employee Stock Dividends: Number of Shares	Employee Cash Dividends	Directors and Supervisors
0	0	6,350,593,358	0

2. In the case of any differences between the actual distributed and recognized number, please state the difference, reasons and response:

The Company's actually distributed number does not differ from the recognized one.

#### (11) Share Repurchases:

None

### **B.** Section on Corporate Bonds

#### (1) Corporate Bonds

Units: NTD Million

Corporate Bond Type	The 2 <sup>nd</sup> Tranche of Unsecured Annual Ordinary Corporate Bonds, 2011  The 1 <sup>st</sup> Tranche of UnsecuredAnnual Ordinary Corporate Bonds, 2011			securedAnnual Ordinary Bonds, 2014	The 3 <sup>rd</sup> Tranche of UnsecuredAnnual Ordinary Corporate Bonds, 2014		
	Coupon C	Coupon D	Coupon C	Coupon D	Coupon A	Coupon B	
Issuing (handling) date	2011/06/14	2014/03/18	2014/05/21	2014/05/21	2014/07/08	2014/07/08	
Total amount	1,400	2,500	3,350	4,200	6,000	6,000	
Interest rate	1.82%	2.00%	1.70%	1.95%	1.70%	1.95%	
Term	10 years	10 years	7years	10years	7years	10years	
Expiry Date	2021/06/14	2024/03/18	2021/05/21	2024/05/21	2021/07/08	2024/07/08	
Outstanding principal	1,400	2,500	3,350	4,200	6,000	6,000	
Name of credit rating agency / Rating date / Rating of corporate bonds	China Credit Rating Co., Ltd. Rating date: May 19, 2011 Rating result: twAA+	None					
Denomination	NT\$1,000,000						
Issuing and transactionlocation	GreTai Securities Market (C	OTC)					
Issue price	Issue by denomination	sue by denomination					
Consignee	Bank SinoPac Company Lin	nited					
Repayment method	Repayment in lump sum u	pon maturity					

Note: The above corporate bond does not have the following: 1. Guarantor, 2. Underwriter, 3. Legal Counsel, 4. Auditor, 5. Redemption or Early Repayment Clause, 6. Covenants, 7. Other Rights of Bondholders (including A. Amount of Converted or Exchanged Common Shares, ADRs or Other Securities, B. Conversion Right), 8. Dilution Effect and Other Adverse Effects on Existing Shareholders, 9. Custodian.

Corporate Bond Type		The 4th Tranche of Unsecured Annual Ordinary Corporate Bonds, 2014			The 5th Tranche of Unsecured Annual Ordinary Corporate Bonds, 2014	The 1st Tranche of Unsecured Annual Ordinary Corporate Bonds, 2015	The 2nd Tranche of Unsecured Annual Ordinary Corporate Bonds, 2015				
		Coupon C	Coupon D	Coupon E	Coupon C	Coupon E	Coupon E	Coupon F	Coupon G		
Issuing (hand	dling) date	2014/10/08	2014/10/08	2014/10/08	2015/01/14	2015/04/14	2015/06/24	2015/06/24	2015/06/24		
Total amount	t	3,200	2,200	200	2,800	1,000	400	2,300	500		
Interest rate		1.80%	2.02%	2.15%	1.80%	1.75%	1.55%	1.70%	1.90%		
Term		7 years	10 years	12 years	7 years	7 years	6 years	7 years	10 years		
Expiry Date		2021/10/08	2024/10/08	2026/10/08	2022/01/14	2022/04/14	2021/06/24	2022/06/24	2025/06/24		
Outstanding	principal	3,200	2,200	200	2,800	1,000	400	2,300	500		
Denominatio	on	NT\$1,000,000									
Issuing and t	ransaction location	GreTai Securities N	GreTai Securities Market (OTC)								
Issue price		Issue by denominat	tion								
Consignee		Bank SinoPac Com	pany Limited								
Repayment n	nethod	Repayment in lump sum upon maturity									
Custodian / U	Underwriting institution	None									
Legal Counse	el / Auditor	None									
Redemption	or Early Repayment Clause	None									
Covenants		None									
	dit rating agency / Rating date / rporate bonds	None									
of	Amount of Converted or Exchanged Common Shares, ADRs or Other Securities	Not applicable									
Bondholders	None	None									
Dilution Effe Existing Shar	ect and Other Adverse Effects on reholders	None									
Custodian		None									

Cor	rporate Bond Type	The 3 <sup>rd</sup> Tranche o	of Unsecured Annual Bonds, 2015	Ordinary Corporate	The 4th Tranche of Unsecured Annual Ordinary Corporate Bonds, 2015						
		Coupon F	Coupon G	Coupon H	Coupon E	Coupon F	Coupon G	Coupon H			
Issuing (hand	ling) date	2015/09/29	2015/09/29	2015/09/29	2015/11/30	2015/11/30	2015/11/30	2015/11/30			
Total amount		400	1,000	300	100	1,400	100	200			
Interest rate		1.33%	1.45%	2.00%	1.28%	1.40%	1.75%	1.95%			
Term		6 years	7 years	12 years	6 years	7 years	10 years	12 years			
Expiry Date		2021/09/29	2022/09/29	2027/09/29	2021/11/30	2022/11/30	2025/11/30	2027/11/30			
Outstanding p	principal	400	1,000	300	100	1,400	100	200			
Denomination	1	NT\$1,000,000									
Issuing and tr	ansaction location	GreTai Securities Market (OTC)									
Issue price		Issue by denomination	Issue by denomination								
Consignee		Bank SinoPac Compa	ny Limited								
Repayment m	ethod	Repayment in lump sum upon maturity									
Custodian / U	Inderwriting institution	None									
Legal Counse	l / Auditor	None									
Redemption of	or Early RepaymentClause	None									
Covenants		None									
	it rating agency / Rating of corporate bonds	None									
	Amount of Converted or Exchanged Common Shares, ADRs or Other Securities	Not applicable									
Bondholders	Conversion Right	None									
Dilution Effect and Other AdverseEffects on Existing Shareholders		None									
Custodian		None									

Corporate Bond Type	The 1st Tranch	e of Unsecured An	nual Ordinary Corp	oorate Bonds, 2016	The 2 <sup>nd</sup> Tranche of Unsecured Annual Ordinary Corporate Bonds, 2016					
1	Coupon D	Coupon E	Coupon F	Coupon G	Coupon C	Coupon D	Coupon E	Coupon F		
Issuing (handling) date	2016/06/07	2016/06/07	2016/06/07	2016/06/07	2016/08/08	2016/08/08	2016/08/08	2016/08/08		
Total amount	2,100	1,300	1,800	1,800	500	2,300	1,700	2,900		
Interest rate	0.80%	0.88%	0.95%	1.20%	0.70%	0.73%	0.83%	0.90%		
Term	5 years	6 years	7 years	10 years	4 years9months	5 years	6 years	7 years		
Expiry Date	2021/06/07	2022/06/07	2023/06/07	2026/06/07	2021/05/08	2021/08/08	2022/08/08	2023/08/08		
Outstanding principal	2,100	1,300	1,800	1,800	500	2,300	1,700	2,900		
Denomination	NT\$1,000,000	<u>.</u>		<u>.</u>		<u> </u>				
Issuing and transaction location	GreTai Securities	ireTai Securities Market (OTC)								
Issue price	Issue by denomina	ssue by denomination								
Consignee	Bank SinoPac Cor	Bank SinoPac Company Limited								
Repayment method	Repayment in lum	p sum upon maturit	y							
Custodian / Underwriting institution	None									
Legal Counsel / Auditor	None									
Redemption or Early RepaymentClause	None									
Covenants	None									
Name of credit rating agency / Rating date / Rating of corporate bonds	None									
Other Rights of Exchanged Common Shares, ADRs or Other Securities	Not applicable	Not applicable								
Bondholders None	None									
Dilution Effect and Other AdverseEffects on Existing Shareholders	None None									
Custodian	None									

Corporate Bond Type	The 3 <sup>rd</sup> Tranche of Unsecured Annual Ordinary Corporate Bonds, 2016	The 1st Tranche of Unsecured Annual Ordinary Corporate Bonds, 2017		The 2 <sup>nd</sup> Tranche of Unsecured Annual Ordinary Corporate Bonds, 2017							
	Coupon C	Coupon C	Coupon D	Coupon E	Coupon C	Coupon D	Coupon E	Coupon F	Coupon G		
Issuing (handling) date	2016/11/07	2017/05/17	2017/05/17	2017/05/17	2017/08/08	2017/08/08	2017/08/08	2017/08/08	2017/08/08		
Total amount	900	4,000	900	400	800	3,100	200	2,000	700		
Interest rate	0.83%	1.12%	1.36%	1.53%	0.98%	1.04%	1.18%	1.30%	1.52%		
Term	5 years	5 years	7 years	10 years	4 years	5 years	6 years	7 years	10 years		
Expiry Date	2021/11/07	2022/05/17	2024/05/17	2027/05/17	2021/08/08	2022/08/08	2023/08/08	2024/08/08	2027/08/08		
Outstanding principal	900	4,000	900	400	800	3,100	200	2,000	700		
Denomination	NT\$1,000,000	VT\$1,000,000									
Issuing and transaction location	GreTai Securities	GreTai Securities Market (OTC)									
Issue price	Issue by denomina	ation									
Consignee	Bank SinoPac Co										
Repayment method	Repayment in lun	np sum upon matu	ırity								
Custodian / Underwritinginstitution	None										
Legal Counsel / Auditor	None										
Redemption or Early RepaymentClause	None										
Covenants	None										
Name of credit rating agency / Rating date / Rating of corporate bonds	None	None									
Other Rights Exchanged Common Shares, of ADRs or Other Securities	Not applicable										
Bondholders None	None	None									
Dilution Effect and Other AdverseEffects on Existing Shareholders	None										
Custodian	None										

Corporate Bond Type		che of Unsecured A Corporate Bonds, 2	•	The 1st Tranche of Unsecured Annual Ordinary Corporate Bonds, 2018					
	Coupon B	Coupon C	Coupon D	Coupon A	Coupon B	Coupon C	Coupon D	Coupon E	
Issuing (handling) date	2017/11/16	2017/11/16	2017/11/16	2018/05/09	2018/05/09	2018/05/09	2018/05/09	2018/05/09	
Total amount	2,950	1,950	1,000	1,000	3,100	200	3,200	1,500	
Interest rate	1.00%	1.18%	1.4%	0.76%	0.89%	0.96%	1.05%	1.35%	
Term	5 years	7 years	10 years	3 years	5 years	6 years	7 years	10 years	
Expiry Date	2022/11/16	2024/11/16	2027/11/16	2021/05/09	2023/05/09	2024/05/09	2025/05/09	2028/05/09	
Outstanding principal	2,950	1,950	1,000	1,000	3,100	200	3,200	1,500	
Denomination	NT\$1,000,000								
Issuing and transaction location	GreTai Securities	Market (OTC)							
Issue price	Issue by denomina	tion							
Consignee	Bank SinoPac Con	npany Limited							
Repayment method	Repayment in lum	p sum upon maturity	7						
Custodian / Underwriting institution	None								
Legal Counsel / Auditor	None								
Redemption or Early RepaymentClause	None								
Covenants	None								
Name of credit rating agency / Rating date / Rating of corporatebonds	None								
Amount of Converted or Exchanged Common Shares, ADRs or Other Securities	Not applicable	ot applicable							
Bondholders None									
Dilution Effect and Other AdverseEffects on Existing Shareholders	None								
Custodian	None								

Corporate Bond Type	The 2 <sup>nd</sup> Tranche of Unsecured Annual Ordinary Corporate Bonds, 2018						The 1st Tranche of Unsecured Annual Ordinary Corporate Bonds, 201				
	Coupon A	Coupon B	Coupon C	Coupon D	Coupon E	Coupon F	Coupon A	Coupon B	Coupon C	Coupon D	Coupon E
Issuing (handling) date	2018/07/27	2018/07/27	2018/07/27	2018/07/27	2018/07/27	2018/07/27	2019/10/22	2019/10/22	2019/10/22	2019/10/22	2019/10/22
Total amount	700	200	3,900	500	2,300	1,400	100	1,900	500	2,500	950
Interest rate	0.73%	0.80%	0.87%	0.92%	1.00%	1.30%	0.68%	0.80%	0.86%	0.90%	1.10%
Term	3 years	4 years	5 years	6 years	7 years	10 years	3 years	5 years	6 years	7 years	10 years
Expiry Date	2021/07/27	2022/07/27	2023/07/27	2024/07/27	2025/07/27	2028/07/27	2022/10/22	2024/10/22	2025/10/22	2026/10/22	2029/10/22
Outstanding principal	700	200	3,900	500	2,300	1,400	100	1,900	500	2,500	950
Denomination	NT\$1,000,000	)									
Issuing and transaction location	GreTai Securi	ties Market (OT	CC)								
Issue price	Issue by denor	mination									
Consignee	Bank SinoPac	Company Limi	ted								
Repayment method	Repayment in	lump sum upor	maturity								
Custodian / Underwriting institution	None										
Legal Counsel / Auditor	None										
Redemption or Early Repayment Clause	None										
Covenants	None										
Name of credit rating agency / Rating date / Rating of corporatebonds	None										
Other Rights of Securities Amount of Converted or Exchanged Common Shares, ADRs or Other Securities	Not applicable										
Bondholders Conversion Right	None										
Dilution Effect and Other Adverse Effects on Existing Shareholders	None										
Custodian	None										

Corp	oorate Bond Type	The 2 <sup>nd</sup> Tra	anche of Unsecured Ar	nnual Ordinary Corpor	The 1st Tranche of Unsecured Annual Ordinary Corporate Bonds 2020			
		Coupon A	Coupon B	Coupon C	Coupon D	Coupon A	Coupon B	Coupon C
Issuing (hand	lling) date	2020/01/09	2020/01/09	2020/01/09	2020/01/09	2020/05/14	2020/05/14	2020/05/14
Total amount	t	1,700	500	2,350	1,650	1,900	4,100	600
Interest rate		0.81%	0.85%	0.92%	1.12%	0.80%	0.90%	1.00%
Term		5 years	6 years	7 years	10 years	5 years	7 years	10 years
Expiry Date		2025/01/09	2026/01/09	2027/01/09	2030/01/09	2025/05/14	2027/05/14	2030/05/14
Outstanding 1	principal	1,700	500	2,350	1,650	1,900	4,100	600
Denomination	n	NT\$1,000,000						
Issuing and to	ransaction location	GreTai Securities Ma	rket (OTC)					
Issue price		Issue by denomination	n					
Consignee		Bank SinoPac Compa	ny Limited					
Repayment n	nethod	Repayment in lump s	um upon maturity					
Custodian / U	Inderwriting institution	None						
Legal Counse	el / Auditor	None						
Redemption of Clause	or Early Repayment	None						
Covenants		None						
	lit rating agency / Rating of corporate bonds	None						
Other Rights	Securities Securities	Not applicable						
Bondholders	Conversion Right	None						
	ect and Other Adverse xisting Shareholders	None						
Custodian		None						

Cor	porate Bond Type	The 2 <sup>nd</sup> Tranch	ne of Unsecured An	nual Ordinary Corp	oorate Bonds, 2020	The 3 <sup>rd</sup> Tranche of Unsecured Annual Ordinary Corporate Bonds, 2020				
Sorporate Bona Type		Coupon A	Coupon B	Coupon C	Coupon D	Coupon A	Coupon B	Coupon C	Coupon D	
Issuing (hand	lling) date	2020/09/09	2020/09/09	2020/09/09	2020/09/09	2020/12/28	2020/12/28	2020/12/28	2020/12/28	
Total amount		2,850	3,700	1,400	300	1,800	6,600	3,400	200	
Interest rate		0.69%	0.79%	0.90%	1.00%	0.53%	0.63%	0.68%	0.90%	
Term		5 years	7 years	10 years	12 years	5 years	7 years	10 years	15 years	
Expiry Date		2025/09/09	2027/09/09	2030/09/09	2032/09/09	2025/12/28	2027/12/28	2030/12/28	2035/12/28	
Outstanding 1	principal	2,850	3,700	1,400	300	1,800	6,600	3,400	200	
Denomination	n	NT\$1,000,000								
Issuing and to	ransaction location	GreTai Securities N	Market (OTC)							
Issue price		Issue by denominat	Issue by denomination							
Consignee		Bank SinoPac Con	npany Limited							
Repayment n	nethod	Repayment in lump	sum upon maturity	•						
Custodian / U	Inderwriting institution	None								
Legal Counse	el / Auditor	None								
Redemption	or Early RepaymentClause	None								
Covenants		None								
	lit rating agency / Rating of corporatebonds	None								
Other Rights	Amount of Converted or Exchanged Common Shares, ADRs or Other Securities	Not applicable	Not applicable							
Bondholders	Conversion Right	None	None							
Dilution Effect and Other Adverse Effects on Existing Shareholders  None										
Custodian		None								

## (2) Convertible Bonds

Unit: NT\$

Convertible	Bond Type	2017 Annual Overseas Initial Unsecured Convertible Bonds			
Items	Year	2020	For Year Ending Apr. 30, 2021		
Market Value of Convertible	Highest	112.208	119.058		
Bond	Lowest	99.201	112.718		
	Average	103.351	116.311		
Conversion Price		157.135	157.135		
Issue (Transaction) Date and C	onversion Price upon Issue	Issued on Nov. 6, 2017, at NT\$145			
Conversion Method		Issuance of New Shares			

#### (3) Information about Exchangeable Bonds

None

#### (4) Information about Shelf Registration to Issue Corporate Bonds

None

#### (5) Information about Bonds with Attached Warrants

None

## C. Preferred Shares (with Warrants)

None

## D. Global Depository Receipts (GDR)

As of April 30, 2021, the global depository receipts issued by the Company totaled 266,202,591 units. (Stock dividends issued increased 247,091,129 units from 2000 to 2016, capital decrease in 2018 reduced 66,550,649 units. In addition, ECB issued 26,296,111 units of GDR in total.)

Apr. 30, 2021

	ssue date		Apr. 30, 2021		
Item	ssue date	October 7, 1999	March 17, 2005		
Issuing and transaction location:		Issuing location: Europe, Asia, USA Transaction location: London Stock Exchange	Issuing location: Europe, Asia, USA Transaction location: London Stock Exchange		
Total amount:		USD 416,700,000	USD 257,178,618.20		
Unit issue price:		USD 13.89	USD 8.7577		
Total of issued unit		(1) 25,000,000 units (2) 5,000,000 units 30,000,000 units in total	29,366,000 units		
Source of securities represente	ed	(1) Issuance of new shares for cash increase (2) The Company's common shares held by the original shareholders	The Company's common shares held by the original shareholders		
Amount of securities represent	ted	60,000,000 common shares	58,732,000 common shares		
GDR holders' rights and obligations		Right to vote     Right to distribute dividend, subscribe new shares and other rights	Right to vote     Right to distribute dividend, subscribe new shares and other rights		
Consignee		None	None		
Depository Bank		Citibank N. A	Citibank N. A		
Custodian Bank		Citibank N. A, Taipei Branch	Citibank N. A, Taipei Branch		
Outstanding balance		96,876,381 units (Securities represented 193,752,785 shares)			
Method to share the expenses incurred during the issuance and duration		Issue cost: amortized by the issuing companies and shareholder participant according to the actual shares issued  Expenses incurred in the duration: amortized by the issuing company			
Important conventions about depositary and escrow agreement		The depositary institute performs the o guarantee agency keeps GDR commor			
Y	ear	2020	For Year Ending Apr. 30, 2021		
Market price per unit	ighest	6.56	9.31		
(Unit: USD)	owest	4.38	7.11		
A	verage	5.4958	8.4378		

### E. Subscription of Warrants for Employees

None

# F. Name of Managers Holding Warrants for Employees and Top Ten Employees in terms of Subscription of Warrants, and the Acquisition Status

None

**G.** Subscription of New Shares for Employee Restricted Stocks

H. Name of Managers Holding the New Shares for Employee Restricted Stocks and Top Ten Employees in terms of Subscription of the New Share, and the Acquisition Status

None

- I. Issuance of New Shares due to Acquisition of Shares of Another Company
  - (1) During the latest year and up to the printing date of this Annual Report, the Company has issued new shares due to acquisition of shares of another company:
    - (a) The assessment prepared by lead securities underwriter concerning the issuance of new shares due to acquisition of shares of another company within the past quarter:

      None
    - (b) The implementation status of the past quarter. If the progress or benefit of such implementation is not as expected, its impact on shareholders' equity and an improvement plan shall be stated specifically:

Not Applicable

(2) The acquisition or issuance of new shares approved by the Board of Directors during the latest year and up to the printing date of this Annual Report:

None

#### J. Implementation of fund usage plan

The Company doesn't have any uncompleted issuance plan or completed plan with unrealized benefit within the latest three years

#### V. Operational Highlights

#### A. Business Activities

#### (1) Business Scope

#### (a) Major Content of Business Activities

IT, communications, automation devices, photo-electricity, precise machinery, auto, production, sales and service related with connectors, casings, radiators, assembled parts of consuming electronics as well as assembly of network cables. The products manufactured by the Company include:

- Consumer Electronic Products (mainly smartphones, TVs, game consoles, etc.):
   Personal consumer electronic products, including smart phones, feature phones, wearable devices, etc.; as well as smart home entertainment systems and equipments, including TVs, game consoles, set-top boxes, speakers, etc. Covers a larger portion of traditional categories of 3C, which encompasses Consumer Electronics and parts of Communications.
- Cloud Network Products (mainly servers, network communications and related products): Enterprise and consumer network communication equipment, equipment required by cloud storage, including routers, servers, edge computing, data centers, satellite communications and other related equipment.
- 3. Computing End-products (mainly computers, tablets, etc.): Lifestyle and work computing equipment, office and workplace computing products, including desktops, notebooks, tablets, office machines, printers, etc. Covers the Computing aspect of the traditional definition of 3C product category.
- 4. Components and other product areas (mainly connectors, mechanical parts, services, etc.): Upstream manufacturing and development of key components, technical components; including connectors, precision optical components, lenses, electronic components, semiconductor products, automotive electronic parts, tool/mold fixtures and mechanical equipment. Additionally, logistics, warehousing, software development, healthcare services, and industrial internet integration solutions also fall into this category.

#### (b) Revenue Mix

100% of the products are 3C electronics (Computer, Communication, Consumer Electronics). The output and sales volume of the recent two years can be found in the table of Production and Sales.

#### (c) Current Product Items

The Company's products cover key components, modules and system assemblies for 3C electronics. Key components may include 3C connectors, line assembled products and others; the modules may include the machinery modules (e.g. the casing of 3C products) and electronic modules (e.g. surface adhesive product for 3C products); the system assembly is mainly for finished 3C products.

#### (d) New Products, New Industries, and Technologies Developments

The Company actively transforms, upgrades, and promotes the transition from brawn-intensive industries to brain-intensive strategies of "F1.0, F2.0, and F3.0". In addition to the development lights-out factories and automation, the Company also focuses on our defined "3+3 categories" including the three industries of robots, digital health, and electric vehicles; across three applications of AI, semiconductor and next gen communications. Among these, electric vehicles are one of the Company's main growth drivers in the future. However, the industry is currently opaque in terms of information on existing electric vehicle manufacturer platforms, which introduces development difficulties in optimizing and finding a suitable match with these manufacturers. In order to solve this problem, the Company created the MIH Alliance, an open platform so that partners all over the world who want to enter the space will have a platform that can provide enough information for them to develop related software and hardware, thus guaranteeing the development of the highest quality products. At the same time, in addition to opening the platform, standardization and modularization will also greatly reduce development costs, and development timelines shortened, to maximize inclusion of external resources.

Facing the global market, the Company will launch chassis platforms for electric passenger cars and electric buses to be shared with MIH partners; the Company's software and hardware supply chain will complement MIH partners to provide brand customers with complete vehicles design, development, and production service solutions to jointly create an innovative business model for car manufacturing.

#### (2) Industry Overview

#### (a) The Current State of the Industry and Future Developments

Looking back at 2020, under the global impact of the COVID-19 pandemic, the epidemic prevention and protective border measures of various countries forced the suspension of

economic activities. The global comprehensive Purchasing Managers Index (PMI) fell sharply for three consecutive months since February 2020 and fell to a historical low of 26.2 in April. Later, as countries successively lifted restrictions and resumed economic activities, the index rose to 51.1 in July, above the line of prosperity. As of February 2021, the global composite PMI has remained above 50, which represents economic expansion for eight consecutive months, reflecting the continued recovery of the global economy after the pandemic; and the loose monetary policies of various countries have provided sufficient liquidity to support the global economic recovery.

Regarding the electronics industry in the recent years, the product with the largest market scale is still the consumer electronic smart. According to Canalys market research, global smartphone shipments totaled 1.26 billion units in 2020, a 7% decline from 1.37 billion units in 2019. This mainly reflects the disruptive effects of the pandemic on stagnating economic activities, and the adverse effects on the global supply chain, leading to a decrease in consumption. In the field of cloud network products and computer terminal products, demand for remote work, home entertainment, and remote learning has surfaced due to the pandemic, which has driven related demand. In the field of cloud network products, according to Market Intelligence & Consulting Institute (MIC), long-distance work has greatly increased data transmission, and at the same time, server demand. In the field of computer end-products, long-distance related needs led to a significant increase in the demand for tablets and PCs in 2020. For tablets, according to International Data Corporation (IDC), shipments in 2020 rebounded by about 10% to 159 million units. In the PC segment, according to Gartner's analysis, PC shipments reached 275 million units in 2020, an increase of 4.8%, which is the largest increase that can be seen since 2010. In terms of components and other product areas, their demand fluctuates depending on the sale of corresponding end products.

Looking forward to 2021, as the global economy gradually recovers from the pandemic, consumer demand will gradually emerge. In the field of consumer electronics, driven by the wave of 5G mobile phone replacements, IDC analyzes that global smartphone shipments will increase to 1.34 billion in 2021, up from 1.26 billion in 2020, an annual increase of about 6.3%.

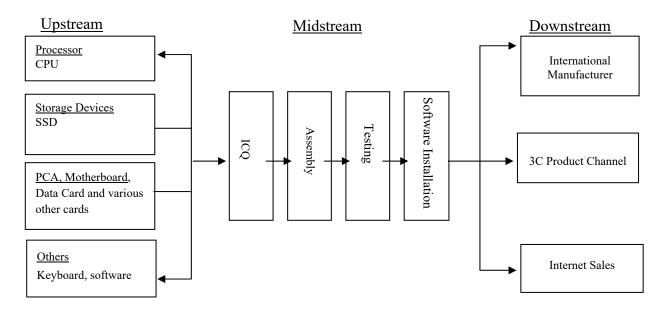
In the field of cloud network products, MIC predicts that the global server market in recent years will continue the trend of remote work, continuing the demand for servers. In 2021, the global server shipments are expected to exceed 13 million units, an annual increase of approximately 4.6 %.

In the field of computer terminal products, as the new normal of remote work and remote learning increasingly mainstream, IDC predicts that the demand for PCs from enterprises, schools, and consumers will continue to grow. In 2021, global PC shipments is expected to increase to 357 million units, higher than 302 million in 2020, an annual increase of around 18.2%.

As for the components and other product areas, as the demand for products in the aforementioned three major areas increases, the demand for related components is bound to

increase. The shortage of various components that emerged in the early 2021s evidence to the fact. In the emerging electronics industry, such as electric vehicles, robots, and IoT; every player has strategized from varying angles. At present, all have established their own advantages and are expected to gradually commercialize.

#### (b) The Industry Value Chain and Relationships



#### (c) Various Product Trends and Competition

There are four main product categories:

1. Consumer and smart devices (smartphone, TV and game console)

With the commercial launch of 5G and the gradual adoption of artificial intelligence (AI) into various technological applications, the consumer electronics industry will enter the era of intelligent networking driven by 5G and AI in the coming decade. In the development of 5G, AI and other related products, the Group has advanced deployment plans, analyzed market demand in advance, and continues to work closely with relevant customers; this combined with the Group's advantages, will enable 5G-related smart consumer products to be deployed timely in the market.

#### 2. Cloud Network Product Category (mainly servers and networking products)

As a result of the gradual formation of HPC, 5G network and edge computing, enterprise users' purchasing needs of servers to ride on the tailwind of private cloud or even hybrid cloud have been driving worldwide server market growth.

The Company has been in the server market for a long time and our quality, technology and service have been one of the most recognized. The swiftly increasing need of a regionalized supply chain under a broad globalized framework from major server customers has raised the bar of manufacturers higher and hence we believe that the

Company is well positioned to be a leading system provider on that front.

#### 3. Computing end products (computers and tablets)

This is a mature sector and with cross device streaming and cloud services sharing a large part of the performances of personal desktops and notebooks, we expect stable demand for this category. Meanwhile, tablets and smart TVs are now seeing performance pressure and hence a potential upgrade cycle.

Producing tablets has long been one of the Company's strengths. We expect to see rising demands of tablets thanks to virtual meetings, work-from-home, and home-schooling trends. We aspire to capture this growth tide by integrating core competencies across manufacturing and services and our access to global channels.

4. Components and other products (connectors, mechanic parts and services)
The Group's long-term strategy is to form strategic partnerships to formulate a comprehensive, vertically integrated supply chain, leveraging our core expertise and advantages.

#### (3) Technology and R&D

#### (a) Technical and R&D Businesses

The Company has utilized proprietary management methods for IIDM-SM; Integration; Innovation; Design; Manufacturing to Sales; Marketing, and coupled with Precision Molding; Material Technologies; Sustainable Manufacturing Technology; SMT Manufacturing Technology; Heat Transfer Technology; Plastic Processing; Metal Processing; Testing Capabilities; Automation Capabilities; Photoelectric Consolidation Technologies; Motherboard Design; E-Commerce Capabilities; Server Design; Wireless Communications and Light Display Modules, to achieve core competitive advantage. The Company also strives to provide the best 6C (Computers, Communication, Consumer electronics, digital Contents, Car parts and modules, Channels) foundry services with our strategic partners globally, and create maximum value for shareholders.

Looking to the future, the Company will remain committed to innovation and R&D; develop cutting-edge prospective applications; commercialize and realize product designs; bring to market the fruits of our research, and continue systemization of management processes, to solidify and maintain the Company's lead in core competencies.

#### (b) R&D Expenses for Recent Years

Year Item	2020	Jan. – Mar. 2021		
R&D Expenses	94,110,512	23,858,634		

R&D Expenses to Revenue %	1.76%	1.77%
---------------------------	-------	-------

## (c) Successful Technological or Product Developments for Recent Years

Year	Technological or Product Development
2020	1. Algorithm and software for robots to use hand-held tool products for sanding and removal of tooling marks. 2. Intelligent screwdriver control module for M3 / M5. 3. Shortening of laser welding CT algorithm and software LWV2020. 4. Wireless robot teaching controller. 5. 12-axis motion control system 6. 6th generation robot controller. 7. Robotic hand health evaluation and testing. 8. Glue dispensing software upgrades. 9. U.S. specification UHD enterprise (B2B) connected smart TV: 70 "" 8K ultra high resolution commercial display, TV and wireless speaker WISA system application and ambient TV speaker size reduction design and development (desktop, wall-mounted, back-mounted), develop embedded enterprise display with in-built facial recognition for market implementation, consolidate driver IC full matrix backlight board module, magnetic TV wall-mount support quick release clip. 10. VIP module design: Tof Module(Panasonie+ADI) 11. VIP module engineering: High resolution camera module packaging technology, high resolution camera module testing system. 12. VIP equipment development: ultra-wide-angle, vehicle camera module, optical axle adjustment machine (Active Alignment AA machine). 13. Smart sweeping robot dust detection sensor development and design, transmission abnormality detection and cal upload mechanism, embedded firmware in sensor development design. 14. Vehicle safety protection and car jam detection mechanism design. 15. Mass production of enterprise-level sweeping robot. 16. New generation mid-low tier platform module development (SM4250). 17. Development of no speaker box cell phone speaker structural design. 18. High isolation WiFi 6 antenna and array antenna development 19. Consolidation and application of 5G Sub-6GHz and millimeter wave technology (mobile phone, MiFi). 20. 4.3 "" 480x272 industrial control panel, weChat pay and cash register system. 21. 4.9 "" HD low-cost smartphone panel, new integrated IC and Cost Oriented module design framework. 22. 6.3 "" FHD POPEN CELL 23. Micro LED active

Year	Technological or Product Development
	36. Screen splicing remote system development 37. VIP module design: Smart Locker Module (3D Sensing), car camera module (panoramic
	module 1.23M)
	38. VIP module engineering: optical image stabilization test environment development, special
	lens adhesive dispensing and fixing technology, miniaturization of ultra-wide angle camera
	testing equipment
	39. VIP equipment development: Index type multi beam module, optical axis adjustment
	machine (Active Alignment AA)
	40. Optical design: high-definition ultra-wide angle RC car application camera, hybrid ultra-wide
	angle automotive camera
	41. DC brushless smart sweeping robot development and design
	42. Smart sweeping robot high efficiency power system development and software driver design
	43. Mass production and launch of 4G smart phone ODM
	44. Next-gen intermediary platform module development (SM6125)
	45. 5G Chip platform development and integration (SM7250)
	<ul><li>46. Introduction of smart amp architecture into mobile phone speakers</li><li>47. Introduction of slit-type ambient light and proximity sensor into smart phones</li></ul>
	48. Development and introduction of Felica technology and production line calibration
	mechanism for smart phones
	49. Development of miniaturization of high-light LDS antenna for WiFi dongle
	50. Smart phone multi-lens structure design and overall calibration scheme
	51. Smart phone 3D curved surface waterproof design
	52. Mobile phone project: rapid detection and blocking mechanism of kitting status
	53. Linux platform testing tool for smart terminal implemented in Python
	54. 6.67""FHD
	55. Development of 3.5"" medical testing chip for PCR testing
	1. India specification 32""/43""/50"" HD/UHD Android TV
	2. Pan-Asia specification 43""/50"" Ultra HD Android TV
	3. Stand-Alone smart home health care system
	4. U.S. specification 70""/75"" quantum dot smart networked TV
	5. 82""~100"" laser short-focus integrated audio-visual system
	6. High-contrast high-end display system (2304 zone backlight) 7. Development of GOA 70"" 4K T-con board
	8. B2B RTC Dongle TV/Display auxiliary timer
	9. 65""~85"" mechanical positioning wall mount (90 degree left/right rotation)
	10.65" 4K commercial specification antibacterial e-whiteboard product
	11.40"" 2K fitness magic mirror product development
	12.70"" 8K commercial display product development
	13. Test procedure automation development for e-whiteboard product line
	14.8K screen splicing control box
2021	15. VIP module design: 5M wide-angle camera for tablet application, ToF Module (CMOS) for
Jan-Apr	POS machine application, ToF Module (CCD) for Demo Kit product application
Juli 7 ipi	16. VIP module engineering: TOF Module Distortion testing system, VR infrared tracking
	module testing system
	17. VIP equipment development: mobile phone tri-camera module optical axis calibration
	assembly machine
	18. Smart fitness equipment mass production
	19. Development of Bluetooth communication testing fixture for smart fitness equipment 20. Design and development of embedded firmware for BLDC motor control
	21. Robot model construction and key metrics calibration optimization
	22. Autonomous mobile robot mileage recording and positioning technology
	23. Unmanned vehicle jacking structure design, development and stress analysis; combined
	structure design with AMR, to increase added value of product
	24. Infineon TriCore microprocessor platform development (TC397)
	25. Dual-channel PLC design for driving safety monitoring, compliant with ISO 13849
	26.ISO 26262 functional safety design implementation and verification
	27. New motor control method (FOC) hardware design and firmware development

Year	Technological or Product Development
	28. VCU external reversing light, brake light, fan high/low relay control, P/R/N/D gear position
	light, battery voltage monitoring, brake pressure sensing, acceleration pedal position sensor,
	temperature sensing circuit design and function development
	29. Automotive touch-sensitive screen and motor scheme design
	30.Media player 5.7"" HD display development
	31. Notebook 11.6"" 1366*768 HD display development, for entry-level notebook
	32.2.8"" Medical testing chip development, for PCR testing

#### (4) Long and Short-term Business Development Plans

#### (a) Short-term Business Development Plans

The Company pursues continued excellence in operational management and cost control, and provide a "One-Stop Shop" solution for global leading brands. Our commitment is to maintain the high quality of service and related added-value services enable computing, communication, consumer electronics (3C) to enrich lives of the world population. The Company will continue this pursuit and provide a diverse range of services, capture business opportunities and deepen our relationships with international brands.

In order to provide our customers with more timely services, the Company has actively established related manufacturing bases; design centers; service centers in the Europe, the Americas, and Asia to satisfy our clients' global design, manufacturing and assembly needs.

#### (b) Long-term Business Development Plans

The Company has formulated transformation and upgrade plans, beginning the long-term transformation from brawn-intensive to brain-intensive. The Company will take this opportunity to upgrade its level of industry, improve profits, and commit to the development of three main areas of electric vehicles, digital health, and robotics; and also emphasize the three main core technologies of AI, semiconductors, and 5<sup>th</sup>/6<sup>th</sup> generation mobile communication technologies. The Company's development and implementation of the "3+3" new industry, technology fields have also are also an advanced deployment of technologies and products for 3-5 years in advance; among them, the Company has initiated the MIH Alliance in the field of electric vehicles, and will cooperate and strive with more than 1,500 member Companies at home and abroad to become the Android platform of the electric vehicle industry.

Throughout the years, the Company has actively addressed Social and Environmental Responsibility (SER) issues, both on a company-level and also an industry-level with Electronic Industry Citizenship Coalition (EICC). The Company continues to dedicate resources to address issues such as energy saving, carbon emissions, recycling, and environmentally friendly initiatives. Looking to 2021, the Company will leverage innovations in software and technological services to expand the environmental protection/energy industry, and promote global energy savings and emission reduction.

#### **B.** Production and Sales Status

#### (1) Market Analysis

#### (a) Core Products (Services) and Sales (Supply) Areas

The Company's products are divided into four categories: Consumer Electronic Products (mainly smartphones, TVs, game consoles, etc.); Cloud Network Products (mainly servers, network communications and related products); Computing End-products (mainly computers, tablets, etc.); and Components and other product areas (mainly connectors, mechanical parts, services, etc.). Core sales areas cover three continents: Europe, America and Asia.

#### (b) Market Share

According to Bloomberg, the Company ranks first in Electronics Manufacturing Services (EMS), with a market share of 40.9%.

#### (c) Future Industry Supply & Demand and Growth

The Company's products are primarily used in industries such as communication devices (smartphones, internet-enabled devices), consumer electronics, computers, and related products, the industry developments for the respective product categories are as follows:

1. Consumer Electronic Products (mainly smartphones, TVs, game consoles, etc.);

Among them, mainly from the perspective of smart phones, the United States and Europe are already mature markets, and the growth of local phone shipments have slowed. The growth momentum of the smart phone market in the future will come from emerging regions, such as China. China has further increased the number of 5G smart phone users following the increase in 5G coverage. Chinese smart phone brands have gradually matured, and their market share has gradually increased.

In addition, India is also a fast-growing region. As the local smartphone adoption rate is still low; as local telecom companies continue to increase network coverage outside of Tier 1 and Tier 2 cities, the region will attract major smartphone manufacturers to actively invest. It is one of the main driving forces provide growth for global smartphone shipments in the future.

Even with the many years of smartphone hardware developments behind us, the high-end products are still continuing to differentiate and innovate. Leading brands vie to increase added value for smartphones and attract additional income. Smart accessories have become a lynchpin for many brands, accessories such as bracelets, watches and external lenses. With the increasing demand for outsourcing of global smartphone brands; the gradual reduction in the smartphone form factor; increase of functionality, the internal components are more intricate than ever. Therefore, manufacturers with a proper vertical integration and manufacturing capacity can be paramount to helping clients reduce cost, increase competitiveness, with many more opportunities in the future.

# 2. Cloud Network Products (mainly servers, network communications and related products)

#### (1) Servers/storage devices

With the advent of cloud computing, an abundance of corporate information has shifted away from the confines of physical on-site storage, and embraced cloud computing services. Coupled with the needs of calculation on the cloud, server products have also begun to evolve. The main driver for this growth being the tendency for enterprise units to be replaced.

#### (2) Switches and Routers

With 4G/5G becoming universal, Big Data centers and developments in IoT, brings about a increasing amounts of network traffic. Many countries have been actively expanding their 4G/5G and fiber networks and reinforcing related fundamental infrastructure. To ensure a seamless network traffic, lower response times from databases, cloud service providers have continued to invest in related infrastructure. Overall, this market is maintaining its healthy growth.

#### 3. Computing End-products (mainly computers, tablets, etc.)

#### (1) Tablet PCs

According to IDC, tablets under 8" are susceptible to competition from large form-factor smartphones, will continue to decline; the future of Tablet products will focus on sizes above 8" or even 9", with the increased screen real-estate and accompanying keyboard to

satisfy the content-creation needs of consumers.

#### (2) Computer Products

Comparative to the smart devices industry, the Wintel camp of PC products have lacked buzz in the recent years. The upgrade of Windows operating system and Intel chips have struggled to captivate consumers to trade-up as it used to. IDC believes that in a mature market, the PC product is reduced to just needs of replacements. In developing regions, PC have also shown little or no growth, because of the increase in functionalities from smartphones and tablet computers filling up many of the functionalities the PC once used to offer. Despite this, the PC has an irreplaceable hold on the corporate market, especially in document processing, file editing, ease of content creation, are all features that are difficult to replace with smart devices.

The PC market have passed the growth stage, and the industry is slowly consolidating, with many smaller brands being merged or forced out. The ongoing competition between remaining brands are less fierce. Under this macro environment, big brands with more resources and vertical integration capabilities are likely to benefit.

# 4. Components and other product areas (mainly connectors, mechanical parts, services, etc.)

Components include mechanical parts, heat dissipation modules, optics, electronics, PCBs, and semiconductors. With the increasing demand for the products in the abovementioned three categories, the demand for components will rise. In the related components, the optical (touch module, camera module, dot-matrix projector module, etc.) and semiconductor (package and test, semiconductor equipment, chip design, etc.) will be important growth drivers for the Company going forwards.

#### (d) Competitive Niche

- 1. Precision molding technology
- Vertical integration and manufacturing capabilities of plastic molding, stamping, mold-flow, to mechanical components.
- 3. Creation of internal high speed network systems
- 4. Mechanical and barebones computer design capabilities

- 5. Heat transfer and noise treatment capabilities
- 6. SMT soft/hardware testing capabilities
- 7. PCBA rapid mass production capabilities
- 8. Photoelectric consolidation capabilities
- 9. Management Global supply chain management know-how

#### (e) Business Development Advantages, Disadvantages and Countermeasures

#### Advantages

- 1. The structure of the global industry is still undergoing adjustment, the foundry requirements of 3C and electronic industries grow year over year, and is advantageous for the Company.
- 2. The turnaround for 3C product life cycle continue to be squeezed, and the importance of timeliness continue to play a key factor, eCMMS is in a prime position to provide speed, quality, engineering services, flexibility and cost considerations, and can assist the Company's opportunities.
- 3. A complete ecosystem of overseas manufacturing, which is well managed and can cater to clients' needs.
- 4. Globally deployed manufacturing and points of sale, increasing the consolidation of global resources while providing flexibility.
- 5. Standardization, computerization, and automation.
- 6. Establishment of series of synergistic managerial systems of industry, quality, and operations.
- 7. A firm grasp key capabilities of mold development, and new product development.

#### Disadvantages and Countermeasures

1. Domestic demand in Taiwan is limited

Countermeasure: With a global market and a respective global strategy, the Company is positioned to leverage cost-reductions through globalized locations and provide international clients with timely services.

2. Some raw materials are reliant on imports, with low domestic production

Countermeasure: With the long-term experience in managing

connector related products, the Company is experienced in managing the supply-side relationships. On one hand the Company supports domestic suppliers to lower cost and reduce lead-times, on the other the Company maintains amicable relationships with large international suppliers to reduce risk and manage more sources.

#### 3. Acquisition of land proving to be costly

Countermeasure: To offset the domestic costs of land acquisition and allocate resources more efficiently, parts of production line have been shifted to more cost-favorable locations, this also manages location-specific risk.

#### (2) Core Products, Main Applications, and Manufacturing Process

The product segments of the Company Consumer Electronic Products, Cloud Network Products, Computing End-products, and Components and other product. Connectors within the Component segment can be further categorized into I/O (Input/Output) and Interconnection types. I/O are used in computer systems and peripherals such as mice, keyboards, display, printers, drawing machines, and network system related uses. Products examples in this category are: D-SUB connector, circular connector, flat connector, coaxial connector.

Cable matching is mainly catered to the customers' design, and is subdivided into functionality such as: display, mice, keyboard, network system, telecommunication device, and various circuit-enabled switches.

Assembly is also based on the customers' design requirements, and internal structural composition of consumer electronic products, cloud network products, and computing end-products.

#### (3) Status of Core Material Suppliers

The Company's manufactured products such as connectors, foundations, and assembled products utilize materials such as copper, plastic pellets and auric salt, steel, and the status of suppliers are as below:

#### 1. Copper

Have strategic alliances with several suppliers, to ensure the stability of copper supply.

#### 2. Plastic Pellets

Develop connector-specific materials with domestic and international manufacturers to increase quality. Prices are negotiated annually, and leverages the Company's economy of scale for bulk purchases to ensure price competitiveness.

#### 3. Auric Salt

Prices for auric salt are based on the international gold price, and calculated based on a formula. The supplier ships directly to the manufacturing plant to shorten turnaround for deliver, and lower transportation/storage related risks.

#### 4. Steel

Required materials for computer foundation development with domestic and international manufacturers. The Company utilizes market price or annual price negotiations for steel, and leverages the Company's buying power to maintain favorable prices.

5. Other material requirements for assembly or memory modules, or materials required for IC board printing, capacitors, IC. Specific material needs can be acquired directly through the customer.

## (4) Production and Sales Status

## (a) Key Accounts in the Past Two Years

### 1. Key Vendors

Unit: NT\$Million

	2019				2020			As of end of Q1 2021				
Item	Vendor	Amount	Percentage of total Net Purchases (%)	Relationship	Vendor	Amount	Percentage of total Net Purchases (%)	with the issuer	Vendor	Amount	Percentage of total Net Purchases (%)	with the issuer
1	Vendor L	1,462,966	31.01%	Nil	Vendor L	1,672,245	36.41%	Nil	Vendor L	412,296	34.19%	None
	Others	3,254,063	68.99%	-	Others	2,920,225	63.59%	-	Others	793,755	65.81%	-
	Total Net Purchases	4,717,029	100.00%	-	Total Net Purchases	4,592,470	100.00%	-	Total Net Purchases	1,206,051	100.00%	-

## 2. Key Customers

Unit: NT\$Million

	2019				2020			As of end of Q1 2021				
Item	Customer	Amount	Percentage of total Net Sales (%)	Relationshin	Customer	Amount	Percentage of total Net Sales (%)	l Relationshin	Customer	Amount	Percentage of total Net Sales (%)	Relationship with the issuer
1	Customer E	2,680,870	50.18%	Nil	Customer E	2,891,396	53.96%	Nil	Customer E	770,364	57.19%	None
	Others	2,661,941	49.82%	-	Others	2,466,627	46.04%	-	Others	576,749	42.81%	-
	Total Net Sales	5,342,811	100.00%	-	Total Net Sales	5,358,023	100.00%	-	Total Net Sales	1,347,113	100.00%	-

## (b) Production Value in the Most Recent Years

Unit: 1,000 pcs, NT\$000

Quantity & Value		2019		2020		
Major Product	Capacity	Quantity	Value	Capacity	Quantity	Value
3C Electronics	12,748,115	11,523,021	2,654,020,175	7,128,762	6,443,688	2,996,168,191

#### (c) Sales Value in the Most Recent Years

Unit: 1,000 pcs, NT\$000

Quantity &			2019				2020	
Value	Domestic		Export		Domestic		Export	
Major Product	Quantity	Value	Quantity	Value	Quantity	Value	Quantity	Value
3C Electronics	45,584	10,960,387	11,544,526	2,775,809,484	25,408	13,085,363	5,835,584	3,005,425,059
Service and Management		-	_	62,960,116	-	-		42,435,245

# C. Taiwan Employee Data during the Past Two Years, Up to Apr. 30, 2021

Year		2019	2020	Up to Apr. 30, 2021
	Staff	267,456	699,721	534,120
<b>Employee Number</b>	Operator	489,948	178,708	168,725
	Total	757,404	878,429	702,845
Avera	Average Age		30.32	30.93
Average	Seniority	4.34	3.28	3.99
	PhD Degree	0.04%	0.03%	0.04%
<b></b>	Master Degree	1.12%	0.97%	1.19%
Education Distribution %	College	20.02%	16.01%	19.35%
Distribution 70	High School	38.10%	39.42%	38.88%
	Below High School	40.71%	43.57%	40.54%

#### D. Information on Environmental Protection Costs

(a) The loss caused by environmental pollution during the latest year and up to the printing date of this Annual Report:

None

#### (b) Information on Environmental Protection Matters

- 1. The main workshops and production facilities of the Company are located in Tucheng Industrial Park or Hsinchu Science Park. The Company takes environmental protection as its priority, and carries out immediate correction once discovering any problem. It also makes inspection on the existing preventive facilities. Apart from creating a good working and living environment for its employees and the neighborhood, it strictly complies with the discharge standard. For the pollution and wastes generated in the production process, the Company takes the following steps to protect the environment:
  - i. Prevention of water pollution: set up wastewater treatment plants and water quality analysis laboratory in Tucheng factory. Chemical method is applied in wastewater treatment, in which pollutants are removed from wastewater and discharged through discharge outlets. The lab has various instruments to measure temperature, PH value, chemical oxygen demand and suspended solid and analyze heavy metal, so that daily inspection on discharging water can be made and water discharge can be well controlled. The Company's factories in Huyue, Minsheng and Hsinchu all received a letter on permit to connect wastewater (or sewage) to the sewer system, under the reference of TFZ No. 1065061681, 0955060439 and YLZ No. 1000004253, and TFZ No. 1035060107 respectively; and have acquired water pollution permit: New Tapei City SHZ No. 04774-01, 05854-00, 05855-00 for Taipei Tiger Leap (Huyao) Factory, Dingpu No.1 Factory, and Dingpu No.2 Factory respectively.
  - ii. Prevention of stationary pollution source: waste gas is collected by extraction pipes, and released to the air after the pollutants are removed through the wet scrubber. Every year, the external testing organization is commissioned to detect the viscosity of pollutants in exhaust gas and reports the result to the competent authorities of environmental protection. The Company obtained the Operating Permit of Stationary Pollution Source in 1998 and extended it in June 2008. The permit No. is: BXCZD No. F0447-02. Currently, the total consumption of acid and alkali does not meet the control standards, and the Permit was returned to the authority per Letter No. 1012095840 from the Environmental Protection Bureau.
  - iii. Cleaning of wastes: Works are done in accordance with the Waste Cleaning Plan, and the disposal of waste is reported online in a legal way, and wastes are legally cleaned and recycled.
  - iv. Management on toxic chemicals: Toxic chemicals are stored separately and strictly

- controlled. Moreover, documents on use and inspection are obtained legally, and periodically reported to the component department of environmental protection.
- 2. The Company has been adhering to the environmental policy of "pollution control and prevention, continuous waste reduction, providing environment-friendly products, protecting the earth, creating a green enterprise," and strictly abiding by laws and regulations on environmental protection and clients' requirements by means of effectively controlling raw materials, manufacturing process and delivery. Besides, it is dedicated to continuous improvement in order to better product quality, make sure the products free from restricted materials and promote the transformation of upstream suppliers to green supplying chain so as to comply with RoHS requirements.
- 3. Current pollution status, the influence of improvement on the Company's earnings, competitive position and capital expenditure, estimated major expenditure on environmental protection in the following two years:
  - i. Estimated expenditure on environmental protection in the next two years: None
  - ii. Influence after improvement: None

#### E. Labor Relations

#### **Current important labor agreement and implementation:**

The Company has been treating its employees with sincerity and established mutual trust with them through its welfare system and good training system that guarantee a fulfilling and stable life for them. Though there is no union in the Company, but the Company has established "Workers and Employers Meeting" and have established comprehensive employee communication channels, its employees can give full play to their team spirit, coordinate the Company's decision, cooperate with each other to create a harmonious environment for working. The Company pursuant to the relevant labor laws and regulations, to protect the legitimate interests of employees, provides employees with safe and healthy working environment, and set up an employee feedback and complaints mechanism. The Company adopts the followings measures to build a harmonious labor relation:

#### (1) Welfare Measures for Employees:

Founded in July 1985, apart from members appointed by each Business Unit, the remaining members are proposed and elected by employees. The committee members are re-elected every three years, and there are dedicated members appointed to deal with the routine administrative works of the Committee.

Meanwhile, the company has set up the Health Department, which has developed a series of welfare measures to employees and their families in terms of health improvement and health care.

At present, the welfare offerings by the Welfare Committee are as follows:

- (a) Safe and healthy food service: establishment of staff canteen and food safety inspection center.
- **(b)** Comprehensive employee health management
  - i. Health promotion: Topical lectures, weight loss activities and setting up blind masseuse service stations.
  - ii. Health care: annual health check and dental care, etc.
  - iii. Health consultation: physicians, nutritionists, and other medical consultations to cater for employees' health.
  - iv. Cultural recreational activities: Construction of employee gyms.
  - v. Employee life service plan (EAPC): provide employees with psychological, financial, and legal consultation services.
- (c) Multi-faceted employee welfare
  - i. Employee group insurance.
  - ii. Subsidies for employee club activities.

- iii. Subsidies for employee education and training.
- iv. Employee birthday gifts, seasonal gifts (cash gifts).
- v. Year-end activities and lucky draws.
- vi. Employee wedding cash gifts, and funeral condolence payments.
- vii. Birth encouragement (including spouses), in additional to birth and parenting allowances, also provide transportation subsidies for pregnant employees, pregnant courtesies and other health care measures.

#### (2) Employee Communication Channels

The Company actively builds communication channels with employees and conducts two-way communication through multiple channels to ensure immediate response and maintain labor-management harmony. The relevant communication channels are as follows:

- (a) The Company's internal website/APP: announce the Company's major events and recent promotional content.
- **(b)** Labor-management meetings: labor-management meeting is held every quarter to coordinate labor-management relations, promote labor-management cooperation, and prevent various labor problems before they arise.
- (c) Employee feedback and whistleblowing: According to different matters, the company's internal website and APP provide corresponding channels to allow employees to respond to work, environment and other related issues and suggestions.
- (d) Seminars and satisfaction surveys: From time to time, employee seminars and various types of satisfaction surveys are conducted. Plans and improvements are implemented based on the opinions of employees.

#### (3) Career Development and Training for Employees

Education and training are basic employee welfares provided by the Company. The Company encourages employees to "take on-the-job-training, and apply what they've learned to work". The Company takes training as a means to improve employee quality and their work skills, promote the group performance, facilitate the realization of its operation target of "long term, stability, development, science and technology, internationality". Based on this, the Company provided 420,984 hours of trainings with the training fees reaching up to NT\$6,286,311 in 2020. The main content of training includes:

#### (a) Orientation for new employees

New employees are guided to familiarize the corporate culture, organization development, reformation history and working environment.

#### **(b)** Management trainee program

The 6-month long Management trainee program includes three portions: Firstly, a team-based training to familiarize trainees with the Company and business groups and innovation and creative problem solving courses, to increase the trainees 'soft-power' and adaptability; secondly a practical production line training, for trainees to understand overseas manufacturing facilities and learn related know-how; lastly, departmental training, a mentorship program that allows trainees to learn on the job.

### (c) Development of management skills

A tailored training program to meet different needs of different employees at different management levels according to their management needs. The training prepares trainees "organizational, people, and systemic" management skills.

#### (d) Hon Hai Foxconn University

Training program prepared by Hon Hai Foxconn University, to create a systemic management training and online learning platform. Taking a process-oriented, simplified, logical, standardized, systemic, and information-based approach to training programs.

#### (e) International lectures/seminars

The Company invites elites and successful entrepreneurs from different industries to lecture and engage in discussion. Lecturers come from fields such as but are not limited to industry trends, electric vehicles, digital health, robotics, artificial intelligence, semiconductors, new generation communication technology and related fields.

#### (f) Health and well-being lectures

The health management center regularly invites physical and mental health experts to hold appropriate courses during each season in order to help the colleagues to relax after work and to receive in-depth health promotion related knowledge. Courses include exercise, mental well-being, CPR, AED.

#### (4) Code of Conduct or Ethics

In order to enable all employees to have a better understanding of ethics, rights, obligations and the code of conduct, the Company hereby works out the relevant measures and regulations to provide a basis for all employees. The relevant measures are briefed as follows:

- (a) Organizational Responsibility and Judgement of Authority
  - i. Rules on decision-making authority and authority decentralization: to improve work efficiency, strengthen the management on authority decentralization.
  - ii. Organizational structure of departments and responsibility of each position: clearly regulate the organizational function of each unit and the scope of responsibility and authority of employees.
- **(b)** Assist All Employees to Understand Relevant Measures and Regulations.
  - i. Tutoring programs for new employees: to eliminate the new employees' insecurity towards the new environment and soon familiarize the corporate structure, work environment, culture, and colleagues after reporting for duty, and help them to get their mind and body ready for work and reduce new employee turnover rate.

- ii. Code of business ethics: to improve all employees' behavioral quality, business ethics and expertise and try to maximize the Company's benefit within the legal scope. Every employee has the responsibility to prevent the Company's interests from being lost or impaired and is obliged to maintain the Company's reputation so as to guarantee its sustainable growth and development.
- iii. Employment rules and regulations: defines clearly working conditions, human resources management principals, and lays out clear ground rules for being part of the Company.
- Leave-related measures for employees: to provide basis for employees to take and ask for a leave.
- v. Reward and punishment system: Rewards or punishment are given to employees whose behavior or conduct has brought benefit or loss for the Company in operation.
- vi. Employee/profession promotion: Motivate talents to grow with the company and enhance personal accomplishment.
- vii. Performance assessment method for employees: employees' working achievements and performance are assessed as the basis for salary adjustment, promotion, issuance of bonus and arrangement for training courses.

#### (5) Working Environment and Protective Measures for Employee's Personal Safety

- (a) Since 2019, the Company promoted the upgrade of occupational safety and health management system, and passed the certification of SGS Company and obtained the ISO45001 (received 2019/11/24, and valid through 2022/11/23), and CNS45001 certificates.
- **(b)** During the period of the COVID-19 pandemic, regular pandemic prevention meetings were held to consider relevant measures to create a safe and healthy working environment for colleagues.
- (c) The Company hosts regular safety committee meetings engages in evaluation with employee Representatives to discuss the Company's safety and health policy, with aims to achieve the goal of zero injury, zero occupational disease and zero accident so as to create a best working environment for all employees.
- (d) Plan and promote factory health and safety related agendas. In 2020, the Company was also awarded "Outstanding Work Safety Award" & "Professionalism and Health and Safety Personnel Outstanding Award" by New Taipei City for 2019.
- (e) The Company has, according to the Implementation Rules for Public Institutions on Records of Labor-hour without Occupational Injury, taken part in the competition of non-occupational injury record. As of end-2020, the Company's Taipei Tiger Leap (Huyao) Factory has maintained 10,310,561 labor-hours without occupational injury; and Dingpu factory has 2,008,986 labor-hours without occupational injury.

- (f) Industrial safety: A Safety and Disaster Prevention Center is set up at the Tucheng headquarters. Each plant can exchange safety messages instantly, provide immediate safety and disaster prevention information, and can establish dedicated response teams based on disasters such as typhoons or pandemics. Emphasis is placed on emergency response personnel training, thus strengthening the Hon Hai Group's safety and disaster prevention system.
- (g) Security and Fire Protection System Management: Managed the factory safety and security equipment, and constructed the industrial safety cloud and other modules to ensure that the software, hardware, and management mechanisms for the factories are in normal operation. Implemented infrared thermal imaging detections for the electric plates and other electrical equipment in the factory and established the infrared thermal imaging promotional team trainings. A total of 21 seed employees have completed test reports, identified and corrected the problems, and effectively reduced the fire risks in the factories.
- (h) Occupational health: Inventoried the physical and chemical hazards of the various units according to the annual safety and health management plan, completed the sampling strategy of the operating environment monitoring plan, and the monitoring results are in compliance with the legal requirements. Complete four main plans (workplace infringement, human-caused dangers, female health and protection, overworking) according to relevant regulation guidelines, to protect employees from being victim to occupational diseases and unlawful infringement.
- (i) In 2020, the Company performed a plant safety and health month in Taiwan, which include: positive energy, practical experience, emergency response, health and topical lectures. A accumulated number of 5,240 employees took part in the 15 sessions. Additionally, a total of 15 health and safety suggestions were acted upon, as a collaborative effort to improve workplace health and safety for employees.

#### (6) Retirement System

The Company has formulated the retirement and pension plans for employees according to the Labor Standards Act and the Labor Pension Act, including:

- (a) Qualification for Labor Standards Act (old system): defined benefit pension plan is adopted.
  - i. Retirement application: a worker may apply for voluntary retirement under any of the following conditions: where the worker attains the age of fifty-five and has worked for fifteen years; where the worker has worked for more than twenty-five years; where the worker attains the age of sixty and has worked for ten years.
  - ii. Pension payment: the retirement pension base shall be one month's average wage of the worker at the time when his or her retirement is approved. Two bases are given for each full year of service. Those having served over 15 years are given one base for each full year of service and the total number of bases shall be no more than 45. Length of services is calculated as half year when it is less than six months and as one year when it is more than six months. As set forth in Article 54 of the Labor Standards Act, an additional 20% on top of the amount calculated according to the preceding shall be given to workers forced to retire due to conditions incurred from the execution of their duties.
  - iii. Employee retirement reserve allocation: The Company shall set aside 2% of the total employee monthly salary amount and deposit them into the employee retirement reserve account pursuant to the applicable retirement system provided by the Labor Standards Act; and ensure that this amount cannot be used as a subject of transfer, seizure, offset, or collateral. Before the end of each year, the employee retirement reserve account balance shall be calculated. If the balance is insufficient to pay employees with conditions specified in Article 53 or Subparagraph 1, Paragraph 1 of Article 54 of the Labor Standard Act for the next year, the Company shall make up the differences before the end of March next year.
  - iv. The supervision of pension funds: Since January 1987, the Company legally established the Supervisory Committee of Workers' Retirement Fund, which is re-elected every three years and in charge of checking the amount, deposit and withdrawal as well as payment of retirement fund so as to ensure employees' rights.
- **(b)** Qualification for the Labor Pension Act (new system): defined contribution pension plan is adopted.
  - i. The Company grants 6% per month: according to the Monthly Appropriation Scale of the Labor Pension issued by the Bureau of Labor, the Company

appropriate 6% of the worker's monthly wage to his/her personal pension fund account.

- ii. Voluntary employee pension contribution: workers may also voluntarily contribute within 6% of their wage to the labor pension.
- (7) Other Important Agreements

None

(8) Loss suffered from labor disputes in the latest year and up to the printing date of this Annual Report:

None

# **F.Significant Contracts**

Nature of Contract	The Other Party	Contract Dates	Content	Restrictions
Sales Contract	Apple Computer, Inc.	1999/12/07 onwards until one party decides to terminate based on terms listed in the contract	Sale of products	Reserves right to adjust delivery dates and order
Sales Contract	Cisco Systems Inc.	From 2019/01/01 onwards, annually, automatically renews for 1 year upon expiry if both parties do not express willingness to terminate	Sale of products	Reserves right to adjust delivery dates and order
Sales Contract	Dell Products L.P.	1999/12/01 to 2000/11/30, automatically renews for 1 year upon expiry perpetually if both parties do not express willingness to terminate	Sale of products	Reserves right to adjust delivery dates and order
Sales Contract	Hewlett-Packard Company	2003/05/07 to 2008/05/06, automatically renews for 2 year upon expiry perpetually if both parties do not express willingness to terminate	Sale of products	Reserves right to adjust delivery dates and order
Sales Contract	International Business Machines Corporation	2008/07/07 onwards until one party decides to terminate based on terms listed in the contract	Sale of products	Reserves right to adjust delivery dates and order
Sales Contract	Lenovo (Singapore) Pte. Ltd.	2003/11/04 onwards until one party decides to terminate based on terms listed in the contract	Sale of products	Reserves right to adjust delivery dates and order
Sales Contract	Microsoft Corporation	2009/10/27 onwards for 5 years, contract renewal for 1 year will be initiated by Microsoft 120 days before expiry; Contract amended on 2017 to renewed upon expiry until one party decides to terminate based on terms listed in the contract	Sale of products	Reserves right to adjust delivery dates and order
Patent authorization contract	MPEG LA	2009/12/28 onwards until the patent expires	Technical authorization	Non-exclusive authorization, prohibited from transferring authorization
Patent authorization contract	Qualcomm Incorporated	2005/10/18 onwards until one party decides to terminate based on terms listed in the contract	Technical authorization	Non-exclusive authorization, prohibited from transferring authorization
Sales Contract	Sony Corporation	2010/01/26 onwards, effective for 1 year, renews automatically for 1 year upon expiry	Sale of products	Reserves right to adjust delivery dates and order
Sales Contract	Vizio Inc.	2014/01/01 onwards, effective for 1 year, 90 days before expiry renews for 1 year upon expiry perpetually if both parties do not express willingness to terminate	Sale of products	Reserves right to adjust delivery dates and order

# VI. Financial Standing

# **A.Most Recent 5-Year Concise Financial Information**

(1) Concise Balance Sheet and Statement of Comprehensive Income

## 1. Concise Consolidated Balance Sheet

	Year	Fi	nancial Informa	ntion for the Mo	st Recent 5 Year	rs	As of Mar.31,
Item		2016	2017	2018	2019	2020	2021
Current Ass	eets	1,931,201,379	2,746,136,117	2,706,482,746	2,573,692,923	2,884,649,302	2,654,394,107
Net property Equipment	y, Plant and	309,202,470	278,204,005	277,860,012	287,523,253	287,091,978	289,515,599
Intangible A	Assets	10,532,956	9,552,444	30,357,025	41,380,353	44,760,083	46,375,679
Other Asset	s	341,106,135	373,324,047	366,655,644	418,345,169	457,774,227	466,066,208
Total Assets	5	2,592,042,940	3,407,216,613	3,381,355,427	3,320,941,698	3,674,275,590	3,456,351,593
Current	Before Distribution	1,252,645,231	2,025,502,267	1,809,861,556	1,657,461,361	1,961,257,311	1,719,171,545
Liabilities	After Distribution	1,330,624,553	2,060,159,744	1,865,313,518	1,715,685,922	2,016,709,273	1,774,623,507
Non-current	Liabilities	205,609,111	209,921,891	239,059,983	263,854,920	283,871,870	283,110,621
Total	Before Distribution	1,458,254,342	2,235,424,158	2,048,921,539	1,921,316,281	2,200,129,181	2,002,282,166
Liabilities	After Distribution	1,536,233,664	2,270,081,635	2,104,373,501	1,979,540,842	2,255,581,143	2,057,734,128
Equity Attri Parent	buted to Owners of	1,078,749,394	1,084,220,815	1,211,878,469	1,239,984,346	1,297,277,376	1,274,007,374
Share Capit	al	173,287,383	173,287,383	138,629,906	138,629,906	138,629,906	138,629,906
Capital Surj	olus	93,046,611	97,872,884	190,018,456	199,383,371	202,645,942	200,484,799
D 1	Before Distribution	779,926,034	840,618,759	943,555,228	1,004,437,983	1,043,331,848	1,016,171,510
Retained Earnings	After Distribution	701,946,712	805,961,282	888,103,266	946,213,422	987,879,886	960,719,548
Other Equit	y Interests	32,508,267	(27,539,310)	(60,309,927)	(102,451,720)	(87,315,126)	(81,263,647)
Treasury Sh	ares	(18,901)	(18,901)	(15,194)	(15,194)	(15,194)	(15,194)
Non-Controlling Interests		55,039,204	87,571,640	120,555,419	159,641,071	176,869,033	180,062,053
	Before Distribution	1,133,788,598	1,171,792,455	1,332,433,888	1,399,625,417	1,474,146,409	1,454,069,427
Total Equity	After Distribution	1,055,809,276	1,137,134,978	1,276,981,926	1,341,400,856	1,418,694,447	1,398,617,465

# 2. Concise Stand-alone Balance Sheet

	Year		nancial Informa				t: NT\$000
		Fi	As of Mar.31,				
Item		2016	2017	2018	2019	2020	2021
Current Ass	sets	1,666,153,999	1,997,909,004	1,684,937,260	1,552,045,403	1,773,430,282	
Net propert Equipment	y, Plant and	33,092,616	5,570,886	4,513,316	4,210,766	4,137,352	
Intangible A	Assets	-	-	-	-	-	
Other Asset	ts	1,213,811,098	1,267,133,954	1,395,012,797	1,472,404,672	1,545,808,365	
Total Asset	s	2,913,057,713	3,270,613,844	3,084,463,373	3,028,660,841	3,323,375,999	
Current	Before Distribution	1,706,820,642	2,046,923,672	1,713,573,689	1,656,784,105	1,898,636,073	
Liabilities	After Distribution	1,784,799,964	2,081,581,149	1,769,025,651	1,715,008,666	1,954,088,035	
Non-curren	t Liabilities	127,487,677	139,469,357	159,011,215	131,892,390	127,462,550	
Total Liabilities	Before Distribution	1,834,308,319	2,186,393,029	1,872,584,904	1,788,676,495	2,026,098,623	
	After Distribution	1,912,287,641	2,221,050,506	1,928,036,866	1,846,901,056	2,081,550,585	Not
Equity Attributed to Owners of Parent		-	-	-	-	-	Applicable
Share Capital		173,287,383	173,287,383	138,629,906	138,629,906	138,629,906	
Capital Sur	plus	93,046,611	97,872,884	190,018,456	199,383,371	202,645,942	
D 1	Before Distribution	779,926,034	840,618,759	943,555,228	1,004,437,983	1,043,331,848	
Retained Earnings	After Distribution	701,946,712	805,961,282	888,103,266	946,213,422	987,879,886	
Other Equity Interests		32,508,267	(27,539,310)	(60,309,927)	(102,451,720)	(87,315,126)	
Treasury Shares		(18,901)	(18,901)	(15,194)	(15,194)	(15,194)	
Non-Controlling Interests		-	-	-	-	-	
T 1	Before Distribution	1,078,749,394	1,084,220,815	1,211,878,469	1,239,984,346	1,297,277,376	
Total Equity	After Distribution	1,000,770,072	1,049,563,338	1,156,426,507	1,181,759,785	1,241,825,414	

# 3. Concise Consolidated Statement of Comprehensive Income

					Uni	t: NT\$000	
Year	Fi	As of Mar. 31,					
Item	2016	2017	2018	2019	2020	2021	
Operating Revenue	4,358,733,357	4,706,736,096	5,293,803,022	5,342,810,995	5,358,023,065	1,347,112,823	
Gross Profit (Loss) from Operations	321,584,980	303,006,947	332,029,904	315,868,425	302,918,723	78,132,545	
Net Operating Income	174,939,501	112,570,431	136,146,875	114,896,886	110,827,448	27,569,596	
Non-Operating Income and Expenses	23,010,244	70,302,192	34,104,567	48,981,061	34,644,786	11,619,477	
Profit (Loss) from Continuing Operations Before Tax	197,949,745	182,872,623	170,251,442	163,877,947	145,472,234	39,189,073	
Profit (Loss) from Continuing Operations	151,357,164	135,374,528	129,835,425	132,185,088	114,325,587	30,979,252	
Loss from Discontinuing Operations	-	-	-	-	-	-	
Other comprehensive income,net	151,357,164	135,374,528	129,835,425	132,185,088	114,325,587	30,979,252	
Total comprehensive income	(31,214,221)	(56,392,558)	(28,938,481)	(44,620,309)	7,172,540	6,316,755	
Profit (loss), attributable to owners of parent	120,142,943	78,981,970	100,896,944	87,564,779	121,498,127	37,296,007	
Profit (loss), attributable to non-controlling interests	148,662,983	138,734,401	129,065,105	115,308,736	101,794,807	28,161,775	
Comprehensive income, attributable to owners of parent	2,694,181	(3,359,873)	770,320	16,876,352	12,530,780	2,817,477	
Comprehensive income, attributable to non-controlling interests	121,097,464	78,641,529	103,120,437	74,706,141	112,236,799	34,211,928	
Basic earnings per share (Note)	(954,521)	340,441	(2,223,493)	12,858,638	9,261,328	3,084,079	
Other comprehensive income,net	8.60	8.01	8.03	8.32	7.34	2.03	

# 4. Concise Stand-alone Statement of Comprehensive Income

Unit: NT\$000

Year	F	inancial Informa	ancial Information for the Most Recent 5 Years					
Item	2016	2017	2018	2019	2020	As of Mar. 31, 2021		
Operating Revenue	3,299,320,691	3,118,085,676	2,867,948,593	2,849,729,987	3,060,945,666			
Gross Profit (Loss) from Operations	88,938,180	95,229,487	60,793,295	29,138,323	60,425,788			
Net Operating Income	62,620,638	66,590,226	40,834,033	10,676,675	43,836,907			
Non-Operating Income and Expenses	101,844,119	93,826,873	104,758,804	109,984,599	70,188,344			
Profit (Loss) from Continuing Operations Before Tax	164,464,757	160,417,099	145,592,837	120,661,274	114,025,251			
Profit (Loss) from Continuing Operations	148,662,983	138,734,401	129,065,105	115,308,736	101,794,807			
Loss from Discontinuing Operations	-	-	-	-	-			
Other comprehensive income, net	148,662,983	138,734,401	129,065,105	115,308,736	101,794,807	Not Applicable		
Total comprehensive income	(27,565,519)	(60,092,872)	(25,944,668)	(40,602,595)	10,441,992	Applicable		
Profit (loss), attributable to owners of parent	121,097,464	78,641,529	103,120,437	74,706,141	112,236,799			
Profit (loss), attributable to non- controlling interests	-	-	-	-	-			
Comprehensive income, attributableto owners of parent	-	-	-	-	-			
Comprehensive income, attributableto non-controlling interests	121,097,464	78,641,529	103,120,437	74,706,141	112,236,799			
Basic earnings per share (Note)	-	-	-	-	-			
Other comprehensive income, net	8.60	8.01	8.03	8.32	7.34			

## (2) CPAs and Their Opinions for Most Recent 5-Years

Year	Name of CPA	Auditor's Opinion	Reason for Changing CPA	
2016	Yung-chien, Hsu; Ming-hui, Chang	Modified unqualified opinion	Internal administrative organizational changes	
2017	Yung-chien, Hsu; Ming-hui, Chang	Modified unqualified opinion	_	
2018	Yung-chien, Hsu; Chien-Hung, Chou	Modified unqualified opinion	Internal administrative organizational changes	
2019	Yung-chien, Hsu; Chien-Hung, Chou	Modified unqualified opinion	_	
2020	Yung-chien, Hsu; Patrick Hsu	Modified unqualified opinion	Internal administrative organizational changes	

## B. Most Recent 5-Year Financial Analysis

#### (1) Financial Analysis on Consolidated Financial Statements - IFRS

	Financ	As of Mar.					
Item (Note)		2016	2017	2018	2019	2020	31,2021
Financial Ratio	Total liabilities to total assets	56.26%	65.61%	60.59%	57.85%	59.88%	57.93%
(%)	Long-term capital to PP&E	433.18%	496.66%	565.56%	578.56%	612.35%	600.03%
	Current ratio	154.17%	135.58%	149.54%	155.28%	150.54%	154.40%
Ability to Pay off Debt (%)	Quick ratio	122.21%	106.88%	113.92%	122.96%	119.18%	116.28%
Dest (70)	Interest protection	12.02	6.36	4.10	3.48	4.62	6.86
	A/R turnover (times)	6.54	4.77	4.60	5.08	5.39	6.22
	A/R turnover days	56	77	79	72	68	59
	Inventory turnover (times)	9.25	8.74	8.00	8.46	8.81	8.00
Ability to Operate	Account payable turnover (times)	5.96	4.57	4.58	5.42	5.13	5.43
Operate	Days sales outstanding	39	42	46	43	41	46
	Fixed assets turnover (times)	13.50	16.03	19.04	18.90	18.65	18.69
	Total assets turnover (times)	1.78	1.57	1.56	1.59	1.53	1.51
	Return on assets (%)	7.01%	5.47%	5.06%	5.54%	4.17%	1.02%
	Return on equity (%)	13.80%	11.74%	10.37%	9.68%	7.96%	2.12%
Earning ability	PBT to pay-in capital %	114.23%	105.53%	122.81%	118.21%	104.94%	28.27%
	Net margin (%)	3.47%	2.88%	2.45%	2.47%	2.13%	2.30%
	EPS (NT\$)	8.60	8.01	8.03	8.32	7.34	2.03
Cash flow %	Cash flow ratio (%)	13.89%	(1.94%)	(2.22%)	14.96%	19.71%	(7.78%)
	Cash flow adequacy ratio (%)	120.97%	73.19%	46.83%	50.74%	61.71%	40.93%
	Cash reinvestment ratio (%)	6.70%	(6.9%)	(3.91%)	9.24%	14.46%	(6.11%)
Lavanaaa	Operating leverage	3.42	5.32	4.34	4.90	4.91	5.16
Leverage	Financial leverage	1.18	1.52	1.68	2.36	1.57	1.32

The reasons for all financial ratio changes within the most recent two years are as follows:

Note: Please refer to the Formulas section below, for the formulas of items analyzed.

<sup>1.</sup> Interest protection: The increase in the interest protection in the current period is mainly due to the decrease in the overall loan interest rate, which reduces the amount of interest paid in the current period.

<sup>2.</sup> Cash flow ratio: Due to the impact of the pandemic, the increase in shipments at the end of the year led to an increase in the balance of accounts payable to suppliers, resulting in net cash inflows from operating activities, resulting in a relatively high cash flow ratio. As a result, the cash flow adequacy ratio continues to increase.

<sup>3.</sup> Cash reinvestment ratio: Net cash inflow from operating activities was mainly due to the significant increase in the closing balance of accounts payable last year (compared with the previous year. While the closing balance of inventory for the current period was slightly higher than that of last year, resulting in net cash outflow from operating activities. Therefore, net cash from operating activities during the current period was significantly higher than last year, and cash reinvestment ratio was higher.

<sup>4.</sup> Financial leverage: The decrease in financial leverage compared to last year was mainly due to the decrease in interest expenses during the current period.

#### (2) Financial Analysis on Stand-alone Financial Statements - IFRS

Year Item (Note)		Finan	As of Mar.				
		2016	2017	2018	2019	2020	31,2021
Financial Ratio	Total liabilities to total assets	62.97%	66.85%	60.71%	59.06%	60.97%	
(%)	Long-term capital to PP&E	3645.03%	21,965.81%	30,374.33%	32,580.22%	34,272.58%	
	Current ratio	97.62%	97.61%	98.33%	93.68%	93.41%	
Ability to Pay off Debt (%)	Quick ratio	92.45%	93.85%	93.67%	87.72%	88.87%	
( )	Interest protection	71.26	61.57	38.03%	38.70%	39.58	
	A/R turnover (times)	6.68	5.23	4.72	5.03	5.15	
	A/R turnover days	55	70	77	73	71	
	Inventory turnover (times)	24.48	33.16	33.97	31.00	32.6	1
Ability to Operate	Account payable turnover (times)	2.92	2.60	2.47	2.55	2.48	
1	Days sales outstanding	15	11	11	12	11	
	Fixed assets turnover (times)	115.41	161.29	568.80	653.30	733.33	
	Total assets turnover (times)	1.20	1.01	0.90	0.93	0.96	
	Return on assets (%)	5.48%	4.56%	4.17%	3.87%	3.29%	
	Return on equity (%)	14.25%	12.83%	11.24%	9.41%	8.02%	
Earning ability	PBT to pay-in capital %	94.91%	92.57%	105.02%	87.04%	82.25%	
	Net margin (%)	4.51%	4.45%	4.50%	4.05%	3.33%	
	EPS (NT\$) (Note 1)	8.60	8.01	8.03	8.32	7.34	
Cash flow %	Cash flow ratio (%)	11.40%	(3.91%)	3.14%	(5.46%)	8.60%	
	Cash flow adequacy ratio (%)	190.20%	132.62%	130.33%	61.93%	41.60%	
	Cash reinvestment ratio (%)	10.81%	(12.86%)	1.39%	(10.63%)	7.37%	
Τ	Operating leverage	1.46	1.42	1.46	3.02	1.35	
Leverage	Financial leverage	1.04	1.04	1.11	1.43	1.07	

The reasons for all financial ratio changes within the most recent two years are as follows (exempt from analysis if less than 20%):

- 1. Cash flow ratio: the increase in cash flow ratio was mainly due to the increase in cash inflow from operating activities during current period (accounts payable).
- 2. Cash flow adequacy ratio: Decrease in cash flow adequacy was mainly due to the increase in cash inflow from operating activities (increased accounts payable) and the decrease in inventories of the current period last year.
- 3. Cash reinvestment ratio: increase mainly due to the cash inflow from operating activities during the current period.
- 4. Operating leverage: decreased mainly due to the increase in operating income during the current period is greater than variable costs, and also the increase in operating net profit.
- 5. Financial leverage: financial leverage decreased mainly due to the increase in operating net profit and the decrease in interest expenses during the current period.

Note: Please refer to the details (1-6) below for the formulas of items analyzed

#### Formula:

- (1) Financial Ratio
  - 1. Total liabilities to Total assets = Total liabilities / Total assets
  - 2. Long-term debts to fixed assets = (Net equity + Long-term debts) / Net fixed assets

#### (2) Ability to Pay off Debt

- 1. Current ratio = Current Assets / Current liability
- 2. Quick ratio = (Current assets Inventory Prepaid expenses) / Current liability
- 3. Interest protection = Net income before income tax and interest expense / Interest expense

#### (3) Ability to Operate

- Account receivable (including account receivable and notes receivable from operation) turnover = Net sales / the Average of account receivable (including account receivable and notes receivable from operation) balance
- 2. A/R turnover day = 365 / account receivable turnover
- 3. Inventory turnover = Cost of Goods Sold / the average of inventory
- 4. Account payable (including account payable and notes payable from operation) turnover = Cost of goods sold / the average of account payable (including account payable and notes payable from operation) balance
- 5. Inventory turnover day = 365 / Inventory turnover
- 6. Fixed assets turnover = Net sales / Net Fixed Assets
- 7. Total assets turnover = Net sales / Total assets

#### (4) Earning Ability

- 1. Return on assets =  $[PAT + Interest expense \times (1 interest rate)] / the average of total assets$
- 2. Return on equity = PAT / the average of net equity
- 3. Net income ratio = PAT / Net sates
- 4. EPS = (PAT Dividend from prefer stock) / weighted average outstanding shares

#### (5) Cash Flow

- 1. Cash flow ratio = Cash flow from operating activities / Current liability
- 2. Cash flow adequacy ratio = Most recent 5-year Cash flow from operating activities / Most recent 5-year (Capital expenditure + the increase of inventory + cash dividend)
- 3. Cash investment ratio = (Cash flow from operating activities cash dividend) / (Gross fixed assets + long-term investment + other assets + working capital)

#### (6) Leverage

- 1. Operating leverage = (Net revenue variable cost of goods sold and operating expense) / operating income
- 2. Financial leverage = Operating income / (Operating income interest expenses)

## C. Audit Committee's Review Report

The Board of Directors has prepared the Company's Financial Statements, 2020 Business Report and proposal for distribution of 2020 earnings. Of which, the Financial Statements have been audited by PricewaterhouseCoopers Taiwan. The Financial Statements, 2020 Business Report and proposal for distribution of 2020 earnings have been audited by us as Audit Committee of the Company. We deem no inappropriateness on these documents. Pursuant to Article 14-4 of the Securities and Exchange Act and Article 219 of the Company Act, we hereby submit this report. Please review.

Hon Hai Precision Industry Co., Ltd.

Chairman of the Audit Committee: James Wang

On the date of May 14, 2021

D.	2020 Consolidated Financial Statements with Subsidiaries Audited by
	CPA

# HON HAI PRECISION INDUSTRY CO., LTD. AND SUBSIDIARIES

CONSOLIDATED FINANCIAL STATEMENTS AND REPORT OF INDEPENDENT ACCOUNTANTS

**DECEMBER 31, 2020 AND 2019** 

For the convenience of readers and for information purpose only, the auditors' report and the accompanying financial statements have been translated into English from the original Chinese version prepared and used in

financial statements have been translated into English from the original Chinese version prepared and used in the Republic of China. In the event of any discrepancy between the English version and the original Chinese version or any differences in the interpretation of the two versions, the Chinese-language auditors' report and financial statements shall prevail.

#### INDEPENDENT AUDITORS' REPORT TRANSLATED FROM CHINESE

To the Board of Directors and Stockholders of Hon Hai Precision Industry Co., Ltd.

#### **Opinion**

We have audited the accompanying consolidated balance sheets of Hon Hai Precision Industry Co., Ltd. and its subsidiaries (the "Group") as at December 31, 2020 and 2019, and the related consolidated statements of comprehensive income, of changes in equity and of cash flows for the years then ended, and notes to the consolidated financial statements, including a summary of significant accounting policies.

In our opinion, based on our audits and the reports of other independent auditors, the accompanying consolidated financial statements present fairly, in all material respects, the consolidated financial position of the Group as at December 31, 2020 and 2019, and its consolidated financial performance and its consolidated cash flows for the years then ended in accordance with the "Regulations Governing the Preparation of Financial Reports by Securities Issuers" and the International Financial Reporting Standards, International Accounting Standards, IFRIC Interpretations, and SIC Interpretations as endorsed by the Financial Supervisory Commission.

#### **Basis for opinion**

We conducted our audit of the consolidated financial statements as at and for the year ended December 31, 2020 in accordance with Regulations Governing Auditing and Attestation of Financial Statements by Certified Public Accountants and generally accepted auditing standards in the Republic of China; and in accordance with the Regulations Governing Auditing and Attestation of Financial Statements by Certified Public Accountants, Rule No. Financial-Supervisory-Securities-Auditing-1090360805 issued by the Financial Supervisory Commission on February 25, 2020 and generally accepted auditing standards in the Republic of China for our audit of the consolidated financial statements as at and for the year ended December 31, 2019. Our responsibilities under those standards are further described in the Auditors' Responsibilities for the Audit of the Consolidated Financial Statements section of our report. We are independent of the Group in accordance with the Norm of Professional Ethics for Certified Public Accountants in the Republic of China, and we have fulfilled our other ethical responsibilities in accordance with these requirements. Based on our audits and the reports of other independent auditors, we believe that the audit evidence we have obtained is sufficient and

appropriate to provide a basis for our opinion.

#### **Key audit matters**

Key audit matters are those matters that, in our professional judgment, were of most significance in our audit of the Group's 2020 consolidated financial statements. These matters were addressed in the context of our audit of the consolidated financial statements as a whole and, in forming our opinion thereon, we do not provide a separate opinion on these matters.

Key audit matters for the Group's 2020 consolidated financial statements are stated as follows:

#### Cut-off of hub sales revenue

#### Description

Refer to Note 4(34) for accounting policies on revenue recognition.

The Group recognizes revenue upon acceptance of the goods by the customers (when control of the products is transferred) if picked up from hub. For pick-ups from hub, the Group recognizes sales revenue based on movements of inventories contained in the statements or other information provided by the hub custodians. As the hubs are located around the world with numerous custodians, the frequency and contents of statements provided by custodians vary, and the process of revenue recognition involves numerous manual procedures, these factors may potentially result in inaccurate timing of sales revenue recognition and discrepancy between the physical inventory quantities in the hubs and quantities as reflected in the accounting records.

As there are numerous daily sales revenue transactions from hubs and the transaction amounts prior to and after the balance sheet date are significant to the financial statements, we identified the cut-off of hub sales revenue as a key audit matter.

#### How our audit addressed the matter

We performed the following audit procedures in respect of the above key audit matter:

- A. Assessed and tested the appropriateness of internal controls over cut-off of hub sales revenue for a specific period prior to and after the balance sheet date, including agreeing to respective supporting documents provided by hub custodians, and validated the proper timing of recognizing movements of inventories and respective transfer of cost of goods sold.
- B. Confirmed or conducted physical count of inventory quantities held at hubs and agreed to accounting records.

#### Allowance for inventory valuation losses

#### Description

Refer to Note 4(14) for accounting policies on inventory valuation, Note 5(2)3 for uncertainty of accounting estimates and assumptions in relation to inventory valuation losses, and Note 6(7) for details of inventories. As at December 31, 2020, the Group's inventories and allowance for inventory valuation losses amounted to NT\$608,332,105 thousand and NT\$26,218,370 thousand, respectively.

The Group is primarily engaged in manufacturing and sales of 3C electronic products. Due to rapid technological innovations, short lifespan of electronic products and fluctuations in market prices, there is a higher risk of inventory losses arising from market value decline or obsolescence. The Group recognizes inventories at the lower of cost and net realisable value, and the net realisable value is estimated based on historical experience. An allowance for inventory valuation losses is provided for those inventories aged over a certain time period and those individually identified as obsolete or damaged.

As the amounts of inventories are material, the types of inventories vary, and the estimation of net realisable value for individually obsolete or damaged inventories is subject to management's judgment, we considered the allowance for inventory valuation losses a key audit matter.

#### How our audit addressed the matter

We performed the following audit procedures in relation to the provision for inventory valuation losses for individually obsolete or damaged inventories:

- A. Ensured consistent application of accounting policies in relation to allowance for inventory valuation losses and assessed the reasonableness of these policies.
- B. Validated the appropriateness of system logic of inventory aging report utilised by management to ensure proper classification of inventories aged over a certain period of time.
- C. Evaluated the reasonableness of inventories individually identified as obsolete or damaged by checking the related supporting documents and comparing with the information obtained from physical inventory.
- D. Discussed with management the net realisable value of inventories aged over a certain period of time and individually identified as obsolete or damaged, validated respective supporting documents and reperformed the calculation.

# Financial assets and financial liabilities offsetting agreement with financial institutions Description

Refer to Note 4(27) for accounting policies on offsetting of financial instruments, Note 5(1)2 for significant judgement on applying accounting policies on offsetting of financial instruments, and Note 6(16) for details of offsetting of financial instruments. As of December 31, 2020, the financial instruments that were offset amounted to NT\$1,259,254,404 thousand.

The Group has entered into financial assets and financial liabilities offsetting agreements, which are in compliance with IAS 32, 'Financial instruments: Presentation', whereby financial assets and liabilities are offset and reported in the net amount since the Group has a legally enforceable right to offset the recognized amounts and intends either to settle on a net basis, or to realise the asset and settle the liability simultaneously.

As the determination of whether the Group meets the criteria for offsetting prescribed in IAS 32, 'Financial instruments: Presentation' is subject to management's judgment, and the Group has entered into various individually significant financial assets and financial liabilities offsetting agreements, which would have material effect on the financial statements should the financial assets and financial liabilities be presented separately, we considered offsetting of financial assets and liabilities a key audit matter.

#### How our audit addressed the matter

We performed the following audit procedures in respect of the above key audit matter:

- A. Assessed and tested internal controls over financial assets and financial liabilities offsetting agreements with financial institutions, including control processes in determining whether such agreements meet the criteria under IAS 32, 'Financial instruments: Presentation', and ascertained whether the offsetting made in the financial statements was properly approved and accounted for in compliance with the guidance in IAS 32.
- B. Obtained and reviewed the terms of the above agreements and confirmed whether the criteria under IAS 32, 'Financial instruments: Presentation' were met and the accounting treatment was prescribed in the guidance.
- C. Confirmed the existence and the rights and obligations of financial assets and financial liabilities offsetting agreements with respective financial institutions.

## Impairment assessment on goodwill arising from acquisition of Belkin International Inc. ("Belkin").

#### Description

Refer to the Note 4(20) for accounting policy on impairment assessment of goodwill, Note 5(2)2 for the accounting policy on impairment of non-financial assets, critical accounting estimates and assumptions of impairment assessment and Note 6(13) for the details of impairment loss.

As of December 31, 2020, the Group had goodwill arising from acquisition of 100% equity interest in Belkin for NT\$13,563,157 thousand.

Impairment assessment was performed based on the value in use calculation using the discounted cash flow model to determine the recoverable amounts of the cash-generating unit ("CGU"). Significant judgment and estimates about the key assumptions including revenue growth rate, long-term growth rate and discount rate applied to future cash flow forecast are required and will influence the collectible amount and the impairment of goodwill significantly due to the significant judgments and inherent uncertainty. Therefore, we considered the impairment assessment on goodwill arising from acquisition of Belkin International Inc. and its subsidiaries a key audit matter.

#### How our audit addressed the matter

We performed the following audit procedures in respect of the above key audit matter:

- A. Tested the underlying calculations used in the valuation mode.
- B. Involved valuation specialists to assess the reasonableness of the key assumptions, including expected growth rate and discount rate used as follows:
  - (a) Evaluated the assumptions used, mainly revenue growth rate and long-term growth rate within the impairment assessment by comparing them to historical results, economic and industry forecast;
  - (b) Benchmarked the discount rate range which is used in determining the recoverable amount against certain market data and industry research; and
  - (c) Performed sensitivity analysis over key assumptions in the model in order to assess the potential impact of a range of possible outcomes.

#### Impairment assessment of operating assets of Asia Pacific Telecom Co., Ltd. and its subsidiaries <u>Description</u>

Refer to Notes 4(16) and (19) for accounting policies applied to property, plant and equipment and intangible assets. Note 4(20) for accounting policies on impairment assessment of non-financial assets.

Note 5(2)1 for critical accounting estimate and key sources of assumption uncertainty applied to property, plant and equipment, intangible assets and other operating assets, Notes 6(9), (13) and (14) for details of account items.

The subsidiaries' operating assets represent a significant percentage of the Group's total assets, and the valuation of these assets is affected by the overall industry development and the Group's operations. The Group used the value in use to estimate the recoverable amount which involves management's judgements, such as the estimation of future cash flow and determination of discount rate, etc. Management's judgment mentioned above involve future years' forecast which are highly uncertain and have a material impact to the estimation of value in use. Therefore, we identified the impairment assessment of operating assets as a key audit matter.

#### How our audit addressed the matter

We performed the following key audit procedures in respect of the above key audit matter:

- A. We assessed the expected future cash flows prepared by management and its decision process, compared and assessed the consistency of the expected future cash flows with operation plans.
- B. We also obtained and assessed the information provided by the Group and the valuation report prepared by external professional valuers engaged by the Group.
  - (a) Compared the parameters used in predicting future cash flows with historical experience, economic and industrial forecasts.
  - (b) Compared the parameters used in determining discount rate with the assumptions on capital cost of cash generating units, and with returns rate on similar assets.
  - (c) Verified the valuation model calculation.
  - (d) Assessed the future cash flow sensitivity analysis prepared by management based on the alternative hypothesis using different discount rates, and confirmed whether management has appropriately considered the possible impact on the estimation uncertainty of impairment assessment.

#### Other matter – Reference to audits of other independent auditors

We did not audit the financial statements of certain consolidated subsidiaries. Those financial statements were audited by other independent accountants, whose reports thereon have been furnished to us, and our opinion expressed herein, insofar as it relates to the amounts included in the consolidated financial statements relative to these consolidated subsidiaries was based solely on the reports of other independent auditors. Total assets of these consolidated subsidiaries amounted to NT\$151,573,867 thousand and NT\$208,374,823 thousand, constituting 4.13% and 6.27% of the consolidated total assets

as of December 31, 2020 and 2019, respectively, and total operating revenues amounted to NT\$232,746,063 thousand and NT\$458,130,373 thousand, constituting 4.34% and 8.57% of the consolidated total operating revenues for the years then ended, respectively.

#### Other matter – Parent company only financial reports

We have audited and expressed an unqualified opinion on the parent company only financial statements of Hon Hai Precision Industry Co., Ltd. as at and for the years ended December 31, 2020 and 2019.

### Responsibilities of management and those charged with governance for the consolidated financial statements

Management is responsible for the preparation and fair presentation of the consolidated financial statements in accordance with the "Regulations Governing the Preparation of Financial Reports by Securities Issuers" and the International Financial Reporting Standards, International Accounting Standards, IFRIC Interpretations, and SIC Interpretations as endorsed by the Financial Supervisory Commission, and for such internal control as management determines is necessary to enable the preparation of consolidated financial statements that are free from material misstatement, whether due to fraud or error.

In preparing the consolidated financial statements, management is responsible for assessing the Group's ability to continue as a going concern, disclosing, as applicable, matters related to going concern and using the going concern basis of accounting unless management either intends to liquidate the Group or to cease operations, or has no realistic alternative but to do so.

Those charged with governance, including the Audit Committee, are responsible for overseeing the Group's financial reporting process.

#### Auditors' responsibilities for the audit of the consolidated financial statements

Our objectives are to obtain reasonable assurance about whether the consolidated financial statements as a whole are free from material misstatement, whether due to fraud or error, and to issue a report that includes our opinion. Reasonable assurance is a high level of assurance, but is not a guarantee that an audit conducted in accordance with the generally accepted auditing standards in the Republic of China will always detect a material misstatement when it exists. Misstatements can arise from fraud or error and are considered material if, individually or in the aggregate, they could reasonably be expected

to influence the economic decisions of users taken on the basis of these consolidated financial statements.

As part of an audit in accordance with the generally accepted auditing standards in the Republic of China, we exercise professional judgment and maintain professional skepticism throughout the audit. We also:

- A. Identify and assess the risks of material misstatement of the consolidated financial statements, whether due to fraud or error, design and perform audit procedures responsive to those risks, and obtain audit evidence that is sufficient and appropriate to provide a basis for our opinion. The risk of not detecting a material misstatement resulting from fraud is higher than for one resulting from error, as fraud may involve collusion, forgery, intentional omissions, misrepresentations, or the override of internal controls.
- B. Obtain an understanding of internal control relevant to the audit in order to design audit procedures that are appropriate in the circumstances, but not for the purpose of expressing an opinion on the effectiveness of the Group's internal controls.
- C. Evaluate the appropriateness of accounting policies used and the reasonableness of accounting estimates and related disclosures made by management.
- D. Conclude on the appropriateness of management's use of the going concern basis of accounting and, based on the audit evidence obtained, whether a material uncertainty exists related to events or conditions that may cast significant doubt on the Group's ability to continue as a going concern. If we conclude that a material uncertainty exists, we are required to draw attention in our report to the related disclosures in the consolidated financial statements or, if such disclosures are inadequate, to modify our opinion. Our conclusions are based on the audit evidence obtained up to the date of our report. However, future events or conditions may cause the Group to cease to continue as a going concern.
- E. Evaluate the overall presentation, structure and content of the consolidated financial statements, including the disclosures, and whether the consolidated financial statements represent the underlying transactions and events in a manner that achieves fair presentation.
- F. Obtain sufficient appropriate audit evidence regarding the financial information of the entities or business activities within the Group to express an opinion on the consolidated financial statements. We are responsible for the direction, supervision and performance of the group audit. We remain solely responsible for our audit opinion.

We communicate with those charged with governance regarding, among other matters, the planned scope and timing of the audit and significant audit findings, including any significant deficiencies in

140

internal control that we identify during our audit.

We also provide those charged with governance with a statement that we have complied with relevant ethical requirements regarding independence, and to communicate with them all relationships and other matters that may reasonably be thought to bear on our independence, and where applicable, related safeguards.

From the matters communicated with those charged with governance, we determine those matters that were of most significance in the audit of the consolidated financial statements of the current period and are therefore the key audit matters. We describe these matters in our report unless law or regulation precludes public disclosure about the matter or when, in extremely rare circumstances, we determine that a matter should not be communicated in our report because the adverse consequences of doing so would reasonably be expected to outweigh the public interest benefits of such communication.

Hsu, Yung-Chien Hsu, Sheng-Chung for and on behalf of PricewaterhouseCoopers, Taiwan March 30, 2021

The accompanying consolidated financial statements are not intended to present the financial position and results of operations and cash flows in accordance with accounting principles generally accepted in countries and jurisdictions other than the Republic of China. The standards, procedures and practices in the Republic of China governing the audit of such financial statements may differ from those generally accepted in countries and jurisdictions other than the Republic of China. Accordingly, the accompanying consolidated financial statements and report of independent accountants are not intended for use by those who are not informed about the accounting principles or auditing standards generally accepted in the Republic of China, and their applications in practice.

As the financial statements are the responsibility of the management, PricewaterhouseCoopers cannot accept any liability for the use of, or reliance on, the English translation or for any errors or misunderstandings that may derive from the translation.

## $\frac{\text{HON HAI PRECISION INDUSTRY CO., LTD. AND SUBSIDIARIES}}{\text{CONSOLIDATED BALANCE SHEETS}}\\ \frac{\text{DECEMBER 31, 2020 AND 2019}}{\text{(EXPRESSED IN THOUSANDS OF NEW TAIWAN DOLLARS)}}$

	Assets	Notes	 December 31, 2020 AMOUNT	%		December 31, 2019 AMOUNT	%
	Current assets	Trotes	 7HVICCIVI	70		ANIOCIVI	70
1100	Cash and cash equivalents	6(1)	\$ 1,232,794,015	34	\$	857,864,362	26
1110	Financial assets at fair value through	6(2)					
	profit or loss - current		6,285,594	_		2,952,049	-
1136	Financial assets at amortised cost,	6(4) and 8					
	net-current		38,783,566	1		52,954,877	1
1170	Accounts receivable, net	6(5)	903,070,230	25		987,278,438	30
1180	Accounts receivable - related parties	7	39,414,164	1		44,754,604	1
1200	Other receivables	6(6)(11)	58,237,719	2		67,854,299	2
1210	Other receivables - related parties	7	5,285,774	-		24,366,543	1
130X	Inventory	6(7)	582,113,735	16		515,772,177	15
1410	Prepayments	7	 18,664,505			19,895,574	1
11XX	<b>Total current assets</b>		 2,884,649,302	79		2,573,692,923	77
	Non-current assets						
1510	Financial assets at fair value through	6(2)					
	profit or loss - non-current		83,681,186	2		82,660,725	3
1517	Financial assets at fair value through	6(3)					
	other comprehensive income - non-						
	current		87,074,089	2		68,807,217	2
1535	Financial assets at amortised cost, net	6(4) and 8					
	- non-current		18,786,030	1		12,528,569	-
1550	Investments accounted for using	6(8)					
	equity method		175,199,441	5		168,631,642	5
1600	Property, plant and equipment	6(9) and 8	287,091,978	8		287,523,253	9
1755	Right-of-use assets	6(10) and 7	46,268,685	1		46,760,340	1
1760	Investment property - net	6(12)	11,083,273	-		4,419,912	-
1780	Intangible assets	6(13)	44,760,083	1		41,380,353	1
1840	Deferred income tax assets	6(37)	19,946,852	1		18,701,465	1
1900	Other non-current assets	6(11)(14) and 8	 15,734,671		_	15,835,299	1
15XX	<b>Total non-current assets</b>		 789,626,288	21		747,248,775	23
1XXX	Total assets		\$ 3,674,275,590	100	\$	3,320,941,698	100

(Continued)

## $\frac{\text{HON HAI PRECISION INDUSTRY CO., LTD. AND SUBSIDIARIES}}{\text{CONSOLIDATED BALANCE SHEETS}}\\ \frac{\text{DECEMBER 31, 2020 AND 2019}}{\text{(EXPRESSED IN THOUSANDS OF NEW TAIWAN DOLLARS)}}$

				December 31, 2020		December 31, 2019	
	Liabilities and Equity	Notes		AMOUNT	%	AMOUNT	%
	Current liabilities						
2100	Short-term loans	6(16)	\$	446,422,100	12	\$ 380,866,050	11
2110	Short-term notes and bills payable	6(15)		39,101,893	1	30,528,296	1
2120	Financial liabilities at fair value	6(2)					
	through profit or loss - current			2,291,221	-	1,881,685	-
2170	Accounts payable			1,037,912,518	28	870,678,994	26
2180	Accounts payable - related parties	7		27,680,046	1	35,509,127	1
2200	Other payables	6(17) and 7		220,177,215	6	217,732,729	7
2230	Current tax liabilities	6(37)		24,004,318	1	18,531,289	1
2250	Provisions for liabilities - current	6(24)		4,136,517	-	2,725,293	-
2280	Current lease liabilities	7		9,058,272	-	7,131,038	-
2300	Other current liabilities	6(18)		105,473,211	3	91,876,860	3
21XX	Total current liabilities			1,916,257,311	52	1,657,461,361	50
	Non-current liabilities						
2530	Corporate bonds payable	6(19)		201,691,563	5	175,505,344	5
2540	Long-term loans	6(20)		31,593,197	1	41,576,252	1
2550	Provisions for liabilities - non-current	6(24)		407,915	-	369,953	-
2570	Deferred income tax liabilities	6(37)		18,805,119	1	18,261,509	1
2580	Non-current lease liabilities	7		20,390,740	1	20,875,343	1
2600	Other non-current liabilities	6(23)		10,983,336	-	7,266,519	_
25XX	Total non-current liabilities	. ,		283,871,870	8	263,854,920	8
2XXX	Total liabilities			2,200,129,181	60	1,921,316,281	58
	Equity			_,,			
	Equity attributable to owners of						
	parent						
	Share capital	6(25)					
3110	Common stock	,		138,629,906	4	138,629,906	4
	Capital reserve	6(26)		,_,,		,,	
3200	Capital surplus	,		202,645,942	5	199,383,371	6
	Retained earnings	6(27)		,-,,-		,	-
3310	Legal reserve	,		161,043,748	4	149,512,874	4
3320	Special reserve			102,451,720	3	60,309,927	2
3350	Unappropriated retained earnings			779,836,380	21	794,615,182	24
	Other equity interest	6(28)		,,,,,,,,,,,,,,,,,,,,,,,,,,,,,,,,,,,,,,,		771,610,102	
3400	Other equity interest	,	(	87,315,126) (	2) (	102,451,720) (	3)
3500	Treasury stocks	6(25)	(	15,194)	- (	15,194)	-
31XX	Equity attributable to owners of	*(==)	\	15,151		13,151)	
317171	the parent			1,297,277,376	35	1,239,984,346	37
36XX	Non-controlling interest	6(29)		176,869,033	<u>5</u>	159,641,071	5
3XXX	Total equity	0(2))		1,474,146,409	40	1,399,625,417	42
37171	Commitments and Contingent	9		1,7/7,140,407	<del>-10</del>	1,377,023,417	+4
	Liabilities	7					
		11					
3X2X	Subsequent Events  Total liabilities and equity	11	¢	3 674 275 500	100	¢ 2 220 041 600	100
3Λ2Λ	Total liabilities and equity		\$	3,674,275,590	100	\$ 3,320,941,698	100

The accompanying notes are an integral part of these consolidated financial statements.

# HON HAI PRECISION INDUSTRY CO., LTD. AND SUBSIDIARIES CONSOLIDATED STATEMENTS OF COMPREHENSIVE INCOME FOR THE YEARS ENDED DECEMBER 31, 2020 AND 2019 (EXPRESSED IN THOUSANDS OF NEW TAIWAN DOLLARS, EXCEPT FOR EARNINGS PER SHARE AMOUNTS)

				Year	mber 31		
				2020 2019			
	Items	Notes		AMOUNT	%	AMOUNT	%
4000	Operating revenue	6(30) and 7	\$	5,358,023,065	100 \$	5,342,810,995	100
5000	Operating costs	6(7)(34)(35) and					
		7	(	5,055,104,342)(	94)(	5,026,942,570)(	94)
5900	Net operating margin			302,918,723	6	315,868,425	6
	Operating expenses	6(34)(35)					
6100	Selling expenses		(	27,243,581)(	1)(	30,129,101)(	1)
6200	General and administrative						
	expenses		(	70,737,182)(	1)(	79,294,289)(	1)
6300	Research and development						
	expenses		(	94,110,512)(	2)(	91,548,149)(	2)
6000	Total operating expenses		(	192,091,275)(	4)(	200,971,539)(	<u>4</u> )
6900	Operating profit			110,827,448	2	114,896,886	2
	Non-operating income and						
	expenses						
7100	Interest income	6(31)		47,934,352	1	75,819,336	2
7010	Other income	6(32)		11,887,533	-	14,560,918	-
7020	Other gains and losses	6(33)		7,314,465	-	5,567,450	-
7050	Finance costs	6(36)	(	40,317,013)	- (	66,600,696)(	1)
7060	Share of profit of associates and	6(8)					
	joint ventures accounted for						
	under equity method			7,825,449	<u> </u>	19,634,053	
7000	Total non-operating income						
	and expenses			34,644,786	1	48,981,061	1
7900	Profit before income tax			145,472,234	3	163,877,947	3
7950	Income tax expense	6(37)	(	31,146,647)(	1)(	31,692,859)	
8200	Profit for the year		\$	114,325,587	2 \$	132,185,088	3
	·				<u> </u>		

(Continued)

# HON HAI PRECISION INDUSTRY CO., LTD. AND SUBSIDIARIES CONSOLIDATED STATEMENTS OF COMPREHENSIVE INCOME FOR THE YEARS ENDED DECEMBER 31, 2020 AND 2019 (EXPRESSED IN THOUSANDS OF NEW TAIWAN DOLLARS, EXCEPT FOR EARNINGS PER SHARE AMOUNTS)

			Year ended December 31				
			_	2020		2019	
	Items	Notes		AMOUNT	%	AMOUNT	%
8311 8316	Other comprehensive income Components of other comprehensive income that will not reclassified to profit or loss Losses on defined benefit plans Unrealised gain on valuation of financial assets at fair value	6(21) 6(3)(28)(29)	(\$	47,626)	- (	\$ 7,404)	-
8320	through other comprehensive income Share of other comprehensive	6(28)		19,999,225	-	4,720,616	-
8349	income of associates and joint ventures accounted for using equity method Income tax related to	6(37)		497,658	-	3,028,377	-
8310	components of other comprehensive income that will not be reclassified to profit or loss			9,525		1,481	<u>-</u>
8310	Other comprehensive income that will not be reclassified to profit or loss  Components of other			20,458,782		7,743,070	<u>-</u>
8361 8370	comprehensive income that will be reclassified to profit or loss Financial statements translation differences of foreign operations Share of other comprehensive income (loss) of associates and	6(28)(29) 6(28)	(	15,380,879)	- (	51,266,536)(	1)
8360	joint ventures accounted for using equity method Other comprehensive loss that			2,094,637	<u> </u>	1,096,843)	
8300	will be reclassified to profit or loss  Other comprehensive income		(	13,286,242)		52,363,379)(	<u>1</u> )
	(loss) for the year		\$	7,172,540	<u> </u>	\$ 44,620,30 <u>9</u> )(	1)
8500	Total comprehensive income for the year  Profit attributable to:		\$	121,498,127	2	\$ 87,564,779	2
8610 8620	Owners of the parent Non-controlling interest		\$	101,794,807 12,530,780 114,325,587		\$ 115,308,736 16,876,352 \$ 132,185,088	3 - 3
	Comprehensive income attributable to:		Ψ				
8710 8720	Owners of the parent Non-controlling interest		\$ <del>\</del>	112,236,799 9,261,328 121,498,127	<u> </u>	\$ 74,706,141 12,858,638 \$ 87,564,779	2 - 2
	Earnings per share	6(38)	*	,,,	<u> </u>	,	
9750 9850	Basic earnings per share Diluted earnings per share	` '	<u>\$</u> \$		7.34 7.28	\$ \$	8.32

The accompanying notes are an integral part of these consolidated financial statements.

#### HON HAI PRECISION INDUSTRY CO., LTD. AND SUBSIDIARIES CONSOLIDATED STATEMENTS OF CHANGES IN EQUITY FOR THE YEARS ENDED DECEMBER 31, 2020 AND 2019 (EXPRESSED IN THOUSANDS OF NEW TAIWAN DOLLARS)

Equity attributable to owners of the parent Retained Earnings Other Equity Interest Unrealised gains (losses) from financial assets Financial statements measured at fair translation value through other Share capital differences of foreign comprehensive Non-controlling Unappropriated Notes common stock Capital reserve Legal reserve Special reserve retained earnings operations income Treasury stocks Total interest Total equity 2019 120,555,419 1,332,433,888 27,539,310 Balance at January 1, 2019 138,629,906 190,018,456 \$ 136,606,364 \$ 779,409,554 65,399,183) 5,089,256 15,194) 1,211,878,469 Profit 115,308,736 115,308,736 16,876,352 132,185,088 Other comprehensive income 6(28) 7,893,611 40,602,595 44,620,309) 5,923 48,490,283 4,017,714 (loss) Total comprehensive income 115,302,813 48,490,283 7,893,611 74,706,141 12,858,638 87,564,779 (loss) Appropriations of 2018 earnings: 6(27) Legal reserve 12,906,510 12,906,510) Special reserve 32,770,617 32,770,617) Cash dividends 55,451,962) 55,451,962) 55,451,962) Changes in equity of associates 6(26) and joint ventures accounted for using the equity method 950,756) 513,217) 1,463,973) 1,463,973) Adjustments arising from changes in percentage of ownership in subsidiaries 10,315,671 10,315,671 10,315,671 Increase in non-controlling 26,227,014 26,227,014 interests Disposal of equity instruments at 6(3) fair value through other comprehensive income 1.545.121 60,309,927 1,399,625,417 Balance at December 31, 2019 138,629,906 199,383,371 \$ 149,512,874 \$ 794,615,182 (\$ 113,889,466 11,437,746 15,194 1,239,984,346 159,641,071 2020 1,399,625,417 Balance at January 1, 2020 138,629,906 \$ 199,383,371 \$ 149,512,874 60,309,927 \$ 794,615,182 (\$ 113,889,466) 11,437,746 15,194) 1,239,984,346 159,641,071 Profit 101,794,807 101,794,807 12,530,780 114,325,587 Other comprehensive income 6(28) 21,142,606 10,441,992 (loss) 38,101 10,662,513 3,269,452 7,172,540 Total comprehensive income 101,756,706 21,142,606 112,236,799 9,261,328 10,662,513 121,498,127 (loss) Appropriations of 2019 earnings: 6(27) 11,530,874 Legal reserve 11,530,874) Special reserve 42,141,793 42,141,793) Cash dividends 58,224,561) 58,224,561) 58,224,561) Changes in equity of associates 6(26) and joint ventures accounted for using the equity method 10,032 22,673 32,705 32,705 Adjustments arising from 6(26) changes in percentage of 3,252,539 4,452) 3,248,087 3,248,087 ownership in subsidiaries Increase in non-controlling 7,966,634 7,966,634 interests Disposal of equity instruments at 6(3) fair value through other comprehensive income 4,656,501) 4,656,501

\$ 779,836,380

(\$ 124,551,979

37,236,853

15,194

1,297,277,376

176,869,033

Balance at December 31, 2020

138,629,906

202,645,942

\$ 161,043,748

\$ 102,451,720

1,474,146,409

#### HON HAI PRECISION INDUSTRY CO., LTD. AND SUBSIDIARIES

#### CONSOLIDATED STATEMENTS OF CASH FLOWS

#### $\underline{FOR\ THE\ YEARS\ ENDED\ DECEMBER\ 31,2020\ AND\ 2019}$

(EXPRESSED IN THOUSANDS OF NEW TAIWAN DOLLARS)

			Year ended December 31		
	Notes		2020		2019
CASH FLOWS FROM OPERATING ACTIVITIES					
Profit before tax		\$	145,472,234	\$	163,877,947
Adjustments		Ψ	113,172,231	Ψ	103,077,717
Adjustments to reconcile profit (loss)					
Depreciation	6(34)		60,952,265		65,144,046
Amortization	6(34)		4,161,469		1,864,811
Cost of share-based payments	6(35)		4,403,815		3,831,801
Provision for doubtful accounts and sales discount	12(2)		1,705,559		1,876,660
Impairment loss	6(33)		959,481		391,323
Loss on disposal of property, plant and equipment, net	6(33)		873,283		837,950
Gain on financial assets or liabilities at fair value through	6(33)				
profit or loss, net		(	13,727,567)	(	10,996,109
Share of profit of associates and joint ventures accounted for	6(8)				
using equity method		(	7,825,449)	(	19,634,053
Loss on disposal of investments	6(33)	(	633,645)		1,869,967
Interest expense	6(36)		40,148,900		66,108,704
Interest income	6(31)	(	47,934,352)	(	75,819,336
Dividend income	6(32)	(	4,891,042)	(	6,423,484
Changes in operating assets and liabilities					
Changes in operating assets					
Financial assets at fair value through profit or loss,					
mandatorily measured at fair value			9,572,395		7,762,176
Notes receivable			190,805		536,036
Accounts receivable			83,147,102		22,456,556
Accounts receivable due from related parties			6,788,779		3,418,255
Other receivables		(	5,026,811)		5,878,317
Inventories		(	66,341,558)		110,599,948
Prepayments			1,231,069	(	299,314
Changes in operating liabilities					
Accounts payable			167,233,525	(	36,285,069
Accounts payable to related parties		(	7,829,082)	(	6,831,622
Other payables			18,463,204	(	12,493,588
Provisions for liabilities			1,449,186	(	2,556,901
Other current liabilities			9,687,771		1,233,013
Contract liabilities			1,751,652		10,310,227
Accrued pension liabilities			16,324	(	179,233
Cash inflow generated from operations			403,999,312		292,739,094
Income taxes paid		(	26,375,395)	(	44,721,356
Net cash flows from operating activities			377,623,917		248,017,738

(Continued)

#### HON HAI PRECISION INDUSTRY CO., LTD. AND SUBSIDIARIES

#### CONSOLIDATED STATEMENTS OF CASH FLOWS

#### FOR THE YEARS ENDED DECEMBER 31, 2020 AND 2019

(EXPRESSED IN THOUSANDS OF NEW TAIWAN DOLLARS)

			Year ended December 31		
	Notes		2020		2019
CACH ELOWS EDOM INVESTING ACTIVITIES					
CASH FLOWS FROM INVESTING ACTIVITIES  Acquisition of property, plant and equipment	6(40)	(\$	65,500,041)	( ¢	77,521,451)
Proceeds from disposal of property, plant and equipment	6(40)	( \$	6,104,599	( 4)	
Acquisition of financial assets at fair value through profit or loss	0(40)	(		,	6,569,952 22,036,448)
Net cash flow from acquisition of subsidiaries	6(39)	(	12,793,651)		
Proceeds from disposal of financial assets at fair value through	0(39)	(	1,211,884)	(	3,989,043)
			14 720 200		20 760 006
profit or loss  Acquisition of financial assets at fair value through other			14,729,300		20,768,886
1		,	5 150 505 )	,	1 264 202 >
comprehensive income		(	5,150,525)	(	1,264,282)
Proceeds from disposal of financial assets at fair value through			2 226 020		0.045.000
other comprehensive income			3,326,838		2,845,909
Proceeds from repayments of financial assets at amortised cost-			14 171 011		25 000 262
non-current		,	14,171,311		25,989,262
Acquisition of financial assets at amortised cost-non-current		(	7,420,291)		-
Proceeds from repayments of financial assets at amortised cost-			1 270 000		1 260 020
current			1,279,800		1,369,020
Other receivables due from related parties	6(0)		17,101,208		30,049,126
Acquisition of investments accounted for using equity method	6(8)	(	3,131,377)	(	1,243,716)
Interest received			62,711,773		76,563,195
Dividends received			10,168,019		11,228,694
Acquisition of right-of-use assets		(	1,495,068)	(	469,473)
Acquisition of intangible assets	6(13)	(	541,250)	(	21,271)
Proceeds from disposal of right-of-use asset			397,145		-
Proceeds from disposal of investments accounted for using equity					
method			657,350		-
(Increase) decrease in other non-current assets		(	375,283)		2,036,918
Other investing activities			1,557,802	(	290,947)
Net cash flows from investing activities			34,585,775		70,584,331
CASH FLOWS FROM FINANCING ACTIVITIES					
Increase (decrease) in short-term loans			65,556,050	(	153,984,671)
Increase in short-term notes and bills payable			8,549,712		10,538,810
Proceeds from issuing bonds			72,922,000		36,770,000
Repayments of bonds		(	40,199,748)	(	11,000,000)
Proceeds from long-term debt			1,877,645		21,128,785
Repayments of long-term debt		(	12,043,607)	(	1,068,637)
Increase (decrease) in other non-current liabilities			449,683	(	626,579)
Payment of lease liabilities		(	7,701,599)	(	4,712,236)
Changes in non-controlling interests	6(29)		3,110,549		4,939,701
Cash dividends paid to non-controlling interest	6(29)	(	2,685,915)	(	1,848,441)
Interest paid		(	56,728,260)	(	62,779,924)
Cash dividends paid	6(27)	(	58,224,561)	(	55,451,962)
Net cash flows used in financing activities		(	25,118,051)	(	218,095,154)
Net effect of changes in foreign currency exchange rates		(	12,161,988)	(	31,304,878)
Net increase in cash and cash equivalents		`	374,929,653	`	69,202,037
Cash and cash equivalents at beginning of year			857,864,362		788,662,325
Cash and cash equivalents at end of year		\$	1,232,794,015	\$	857,864,362
······ ··· ··· / / ***		Ψ	1,202,771,013	4	037,001,002

# HON HAI PRECISION INDUSTRY CO., LTD. AND SUBSIDIARIES NOTES TO THE CONSOLIDATED FINANCIAL STATEMENTS FOR THE YEARS ENDED DECEMBER 31, 2020 AND 2019 (EXPRESSED IN THOUSANDS OF NEW TAIWAN DOLLARS, EXCEPT AS OTHERWISE INDICATED)

#### 1. HISTORY AND ORGANISATION

Hon Hai Precision Industry Co., Ltd. (the "Company") was incorporated as a company limited by shares under the provisions of the Company Act of the Republic of China (R.O.C.). The Company and its subsidiaries (collectively referred herein as the "Group") are primarily engaged in the manufacture, sales and service of connectors, case, thermal module, wired/wireless communication products, optical products, power supply modules, and assemblies for use in the IT, communications, automotive equipment, precision molding, automobile, and consumer electronics industries.

## 2. THE DATE OF AUTHORISATION FOR ISSUANCE OF THE CONSOLIDATED FINANCIAL STATEMENTS AND PROCEDURES FOR AUTHORISATION

These consolidated financial statements were authorized for issuance by the Board of Directors on March 30, 2021.

#### 3. APPLICATION OF NEW STANDARDS, AMENDMENTS AND INTERPRETATIONS

(1) Effect of the adoption of new issuances of or amendments to International Financial Reporting

Standards ("IFRS") as endorsed by the Financial Supervisory Commission ("FSC")

New standards, interpretations and amendments endorsed by the FSC effective from 2020 are as follows:

	Effective date by
	International Accounting
New Standards, Interpretations and Amendments	Standards Board
Amendments to IAS 1 and IAS 8, 'Disclosure initiative-definition of	January 1, 2020
Amendments to IFRS 3, 'Definition of a business'	January 1, 2020
Amendments to IFRS 9, IAS 39 and IFRS 7, 'Interest rate benchmark	January 1, 2020
reform'	
Amendment to IFRS 16, 'Covid-19-related rent concessions'	June 1, 2020 (Note)

Note: Earlier application from January 1, 2020 is allowed by the FSC.

The above standards and interpretations have no significant impact to the Group's financial condition and financial performance based on the Group's assessment.

(2) Effect of new issuances of or amendments to IFRSs as endorsed by the FSC but not yet adopted by the Group

New standards, interpretations and amendments endorsed by the FSC effective from 2021 are as follows:

	Effective date by
	International Accounting
New Standards, Interpretations and Amendments	Standards Board
Amendments to IFRS 4, 'Extension of the temporary exemption from	January 1, 2021
applying IFRS 9'	
Amendments to IFRS 9, IAS 39, IFRS 7, IFRS 4 and IFRS 16,	January 1, 2021
'Interest Rate Benchmark Reform— Phase 2'	

The above standards and interpretations have no significant impact to the Group's financial condition and financial performance based on the Group's assessment.

#### (3) IFRSs issued by IASB but not yet endorsed by the FSC

New standards, interpretations and amendments issued by IASB but not yet included in the IFRSs as endorsed by the FSC are as follows:

	Effective date by
	International Accounting
New Standards, Interpretations and Amendments	Standards Board
Amendments to IFRS 3, 'Reference to the conceptual framework'	January 1, 2022
Amendments to IFRS 10 and IAS 28, 'Sale or contribution of assets	To be determined by
between an investor and its associate or joint venture'	<b>International Accounting</b>
	Standards Board
IFRS 17, 'Insurance contracts'	January 1, 2023
Amendments to IFRS 17, 'Insurance contracts'	January 1, 2023
Amendments to IAS 1, 'Classification of liabilities as current	January 1, 2023
or non-current'	
Amendments to IAS 1, 'Disclosure of accounting policies'	January 1, 2023
Amendments to IAS 8, 'Definition of accounting estimates'	January 1, 2023
Amendments to IAS 16, 'Property, plant and equipment: proceeds	January 1, 2022
before intended use'	
Amendments to IAS 37, 'Onerous contracts—cost of fulfilling a	January 1, 2022
Annual improvements to IFRS Standards 2018–2020	January 1, 2022

The above standards and interpretations have no significant impact to the Group's financial condition and financial performance based on the Group's assessment.

#### 4. SUMMARY OF SIGNIFICANT ACCOUNTING POLICIES

Unless otherwise stated, the principal accounting policies applied in the preparation of these consolidated financial statements set out below have been consistently applied to all the periods presented.

#### (1) Compliance statement

The consolidated financial statements of the Group have been prepared in accordance with the "Regulations Governing the Preparation of Financial Reports by Securities Issuers", International Financial Reporting Standards, International Accounting Standards, IFRIC Interpretations, and SIC Interpretations as endorsed by the FSC (collectively referred herein as the "IFRSs").

#### (2) Basis of preparation

- A. Except for the following items, these consolidated financial statements have been prepared under the historical cost convention:
  - (a) Financial assets and financial liabilities (including derivative instruments) at fair value through profit or loss.
  - (b) Financial assets at fair value through other comprehensive income.
  - (c) Defined benefit liabilities recognized based on the net amount of pension fund assets less present value of defined benefit obligation.
- B. The preparation of financial statements in conformity with IFRSs requires the use of certain critical accounting estimates. It also requires management to exercise its judgement in the process of applying the Group's accounting policies. The areas involving a higher degree of judgement or complexity, or areas where assumptions and estimates are significant to the consolidated financial statements are disclosed in Note 5.

#### (3) Basis of consolidation

- A. Basis for preparation of consolidated financial statements:
  - (a) All subsidiaries are included in the Group's consolidated financial statements. Subsidiaries are all entities (including structured entities) controlled by the Group. The Group controls an entity when the Group is exposed, or has rights, to variable returns from its involvement with the entity and has the ability to affect those returns through its power over the entity. Consolidation of subsidiaries begins from the date the Group obtains control of the subsidiaries and ceases when the Group loses control of the subsidiaries.
  - (b) Inter-company transactions, balances and unrealized gains or losses on transactions between companies within the Group are eliminated. Accounting policies of subsidiaries have been adjusted where necessary to ensure consistency with the policies adopted by the Group.
  - (c) Profit or loss and each component of other comprehensive income are attributed to the owners of the parent and to the non-controlling interests. Total comprehensive income is attributed to the owners of the parent and to the non-controlling interests even if this results in the non-controlling interests having a deficit balance.
  - (d) Changes in a parent's ownership interest in a subsidiary that do not result in the parent losing control of the subsidiary (transactions with non-controlling interests) are accounted for as equity transactions, i.e. transactions with owners in their capacity as owners. Any difference between the amount by which the non-controlling interests are adjusted and the fair value of the consideration paid or received is recognized directly in equity.
  - (e) When the Group loses control of a subsidiary, the Group remeasures any investment retained in the former subsidiary at its fair value. That fair value is regarded as the fair value on initial recognition of a financial asset or the cost on initial recognition of the associate or joint venture. Any difference between fair value and carrying amount is recognized in profit or loss. All amounts previously recognized in other comprehensive income in relation to the subsidiary

should be reclassified from equity to profit or loss.

#### B. Subsidiaries included in the consolidated financial statements:

			Ownersl	hip (%)	
			December 31,	December 31,	
Investor	Subsidiary	Main Business Activities	2020	2019	Note
Hon Hai Precision Industry Co., Ltd.	Foxconn (Far East) Limited and subsidiaries	Investment holdings in companies in Mainland China, Hong Kong, Europe and America primarily engaged in manufacturing, sale, research and development of computer cases, connectors and	100	100	(a) (b) (c)
"	Foxconn Holding Ltd. and subsidiaries	computer components Investment holdings in hi-tech companies in Asia-Pacific and America	100	100	
"	Hyield Venture Capital Co., Ltd. and subsidiaries	Venture capital investments in companies primarily engaged in manufacturing of automobile wires/ electronic devices and electronic components, and services of planning, advisory and business management	100	100	
"	Bao Shin International Investment Co., Ltd. and subsidiaries	Domestic investments in companies primarily engaged in manufacturing and sale of machinery and equipment	100	100	
"	Hon Yuan International Investment Co., Ltd. and subsidiaries	Domestic investments in companies primarily engaged in manufacturing and sale of machinery and equipment	100	100	

December 31, December 31, Main Business Activities 2020 2019 Investor **Subsidiary** Note 100 100 Hon Hai Hon Chi Domestic investments in Precision International companies primarily Industry engaged in software and Investment Co., Ltd. Co., Ltd. electronic information and application services, and subsidiaries manufacturing and sale of machinery and equipment Domestic investments in 100 Lin Yih 100 International companies primarily Investment engaged in manufacturing Co., Ltd. electronic components and subsidiaries Hon Hai/ Logistics services in 100 100 Foxconn America Logistics California LLC. Hon Hai/ Logistics services in 100 100 America Foxconn Logistics Texas LLC. **Ambit** Investment holdings in 100 100 International companies in Mainland China primarily engaged Ltd. and in manufacturing and sale subsidiaries of power supply modules, application modules and network cables assemblies Foxconn Asia-Pacific sales company 100 100 Singapore and development of (Pte) Ltd. and educational technology subsidiaries " Patent applications in 100 100 Foxconn America International Inc. Leasing services 100 100 Altus Technology

Inc.

Ownership (%)

			Owners	hip (%)	
Investor	Subsidiary	Main Business Activities	December 31, 2020	December 31, 2019	Note
Hon Hai Precision Industry Co., Ltd.	Premier Image Technology -Hong Kong	Investment holdings in companies in Mainland China, primarily engaged in manufacturing and trading of portable cameras	99.96	99.96	1400
***	Foxconn SA B.V. and subsidiaries	Investment holdings in Russian domestic sales companies	100	100	
n	Margini Holdings Limited and subsidiaries	Investment holdings in Vietnam export processing and construction services companies and Brazil domestic sales companies	100	100	
"	Jin Ji City Trading Co., Ltd. -Hong Kong	Investment holdings and reinvestment in businesses relating to robots, automatic equipment, moulds, parts, accessories and corresponding services	100	100	
"	Foxconn Holdings B.V Netherlands and subsidiaries	Investment holdings in companies in Europe	100	100	
"	Syntrend Creative Park Co., Ltd.	Retail of office machinery and equipment and electronic appliances, and information/software services	74.80	74.80	
"	Perobot Co., Ltd.	Sale, software development, repair services, after-sale services and rental services of robots	100	100	
"	ECMMS Precision Singapore Pte. Ltd.	Manufacturing and sales of computers and data processing equipment	100	100	

			Owners	hip (%)	
			December 31,	December 31,	
Investor	Subsidiary	Main Business Activities	2020	2019	Note
Hon Hai Precision Industry Co., Ltd.	Industria De	Manufacturing WIFI cards and modules	100	100	
"	Foxconn MOEBG Industria De Eletronicos LtdaBrazil	CFTV, DVR, bluetooth module, set-top box and optical network terminal	100	100	
"	Asia Pacific Telecom Co., Ltd.	Concession of telecom industry, storage of data and manufacturing of wire or wireless communication, installation of computer and satellite TV channels and telecom-related business, and providing 3rd-Generation of mobile phone services	40.74	40.74	(e)
"	Foxtron Vehicle Technologies Co., Ltd.	Complete electric vehicles design, and development, including technical authorisation and transfer. Also offering complete solutions for autonomous driving systems, new energy power and IoV systems.	51	-	(d)

- (a) The Group acquired 100% equity interest in Mingyang Realty Development (Kunshan) Co., Ltd. and Tuozhan Property Development Co., Ltd. on April 12, 2019 and May 9, 2019, respectively and were included in the consolidated financial statements since the acquisition date.
- (b) The Group acquired 100% equity interest in Shandong Chengshang Energy Co., Ltd. in the second quarter 2020 and was included in the consolidated financial statements since the acquisition date.

- (c) The Company's subsidiary, HongFuJin Precision Electronics (ZhengZhou) Co., Ltd., merged with a 100% subsidiary, Zhengzhou Fulianwang Electronic Technology Co., Ltd., due to reorganization in the second quarter of 2020. HongFuJin Precision Electronics (ZhengZhou) Co., Ltd. was the surviving company.
- (d) The Group established Foxtron Vehicle Technologies Co., Ltd. with Hua-Chuang Automobile Information Technical Center Co., Ltd. (the "Hua-Chuang") on November 6, 2020. Hua-Chuang contributed assets with value of \$7,542,000 as capital, while the Group contributed cash of \$7,850,321 as capital and owned 51% equity interest. It was included in the consolidated financial statements since the setup date.
- (e) The Group acquired the new shares issued by Asia Pacific Telecom Co., Ltd. (the "Asia Pacific") in the amount of \$10,000,000 on November 21, 2019. After the acquisition, the Group owned 40.74% equity interest in Asia Pacific which represented the majority of the voting right of its shareholders and has control over the main activities of Asia Pacific. Accordingly, it was included in the consolidated financial statements since the control date.
- C. Subsidiaries not included in the consolidated financial statements: None.
- D. Adjustments for subsidiaries with different balance sheet dates: None.
- E. Significant restrictions: None.
- F. Subsidiaries that have non-controlling interests that are material to the Group: The information on non-controlling interest and respective subsidiaries are as follows:

		_	Non-controlling interest			Non-controlli		
	Principal	_	December 31, 2020		_	December 31, 2019		
Name of	place of			Ownership			Ownership	
subsidiary	business		Amount	%		Amount	<u></u> %	Description
FIH Mobile Limited	Cayman	\$	22,199,143	38%	\$	23,939,629	38%	
Foxconn Ventures Pte.	Singapore		23,229,225	46%		20,563,572	46%	
Ltd.								
Foxconn Interconnect	Cayman		15,483,980	25%		15,271,092	23%	
Technology Limited								
Foxconn Industrial	China		72,472,774	16%		61,422,746	16%	
Internet Co., Ltd.								
Asia Pacific Telecom	Taiwan							
Co., Ltd.		_	18,972,448	59%	_	22,642,298	59%	
		\$	152,357,570		\$	143,839,337		

#### Summarised financial information of the subsidiary:

#### Balance sheets

	FIH Mobile Limited				
	December 31, 2020		December 31, 2019		
Current assets	\$	135,380,945	\$	171,075,653	
Non-current assets		37,075,808		38,859,935	
Current liabilities	(	111,999,810)	(	145,825,230)	
Non-current liabilities	(	1,159,695)	(	1,134,435)	
Total net assets	\$	59,297,248	\$	62,975,923	
	Foxe	conn Interconnec			
	Dece	ember 31, 2020	Decen	mber 31, 2019	
Current assets	\$	81,114,425	\$	82,202,432	
Non-current assets		51,002,668		49,920,298	
Current liabilities	(	50,978,118)	(	49,832,096)	
Non-current liabilities	(	18,756,900)	(	20,011,770)	
Total net assets	\$	62,382,075	\$	62,278,864	
		Foxconn Ven	tures Pte	Ltd.	
	Dece	ember 31, 2020	Decen	mber 31, 2019	
Current assets	\$	26,545,134	\$	15,515,189	
Non-current assets		24,903,894		30,975,076	
Current liabilities	(	4,025)	(	1,295,604)	
Total net assets	\$	51,445,003	\$	45,194,661	
	Foxconn Industrial Internet Co., Ltd.				
	Dece	ember 31, 2020	Decen	nber 31, 2019	
Current assets	\$	932,125,404	\$	845,699,832	
Non-current assets		62,506,190		54,267,529	
Current liabilities	(	528,560,676)	(	503,806,489)	
Non-current liabilities	(	10,377,869)	(	9,099,406)	
Total net assets	\$	455,693,049	\$	387,061,466	
	Asia Pacific Telecom Co., Ltd.				
	Dece	ember 31, 2020	Decen	mber 31, 2019	
Current assets	\$	8,171,700	\$	10,939,105	
Non-current assets		31,504,947		34,811,852	
Current liabilities	(	6,974,568)	(	7,319,667)	
Non-current liabilities	(	2,962,107)	(	2,675,397)	
Total net assets	\$	29,739,972	\$	35,755,893	

#### Statements of comprehensive income

-	FIH Mobile Limited Years ended December 31,					
		2020		2019		
Revenue and other operating revenue	\$	274,842,128	\$	461,221,823		
Loss for the year from continuing operations	(	5,136,859)	(	376,436)		
Other comprehensive income (loss), net of tax		4,883,944	(	1,097,822)		
Total comprehensive loss for the year	(\$	252,915)	(\$	1,474,258)		
Comprehensive loss attributable to						
non-controlling interest	(\$	195,740)	(\$	538,832)		
Dividends paid to non-controlling interest	\$	_	\$	-		
	Fox	conn Interconnec	t Tech	t Technology Limited		
	Years ended December			iber 31,		
		2020		2019		
Revenue and other operating revenue	\$	126,032,636	\$	135,150,328		
Income for the year from continuing operations		1,257,219		7,211,148		
Other comprehensive income (loss), net of tax		2,082,995	(	1,050,538)		
Total comprehensive income for the year	\$	3,340,214	\$	6,160,610		
Comprehensive income attributable to non-controlling interest	\$	900,428	\$	1,505,152		
Dividends paid to non-controlling interest	\$	<b>700,120</b>	\$	743,712		
Dividends paid to non-controlling interest	Ψ		<u> </u>			
	Foxconn Ventures Pte					
	Years ended December 31,					
		2020		2019		
Revenue and other operating revenue	\$	<u>-</u>	\$			
Income for the year from continuing operations		10,632,011		5,877,261		
Other comprehensive loss, net of tax	(	2,303,007)	(	404,102)		
Total comprehensive income for the year	\$	8,329,004	\$	5,473,159		
Comprehensive income attributable to						
non-controlling interest	\$	3,789,697	\$	2,490,287		
Dividends paid to non-controlling interest	\$	_	\$	_		

	Foxconn Industrial Internet Co., Ltd.			
	Years ended December 31,			mber 31,
		2020		2019
Revenue and other operating revenue	\$	1,846,851,234	\$	1,827,674,405
Income for the year from continuing				
operations		74,980,558		81,619,395
Other comprehensive (loss) income, net of tax	(	37,959)		6,490
Total comprehensive income for the year	\$	74,942,599	\$	81,625,885
Comprehensive income attributable to				
non-controlling interest	\$	11,792,663	\$	12,910,527
Dividends paid to non-controlling interest	\$	2,685,915	\$	1,749,477
		Asia Pacific Te	elecon	n Co., Ltd.
		mber 31,		
		2020		2019
Revenue and other operating revenue	\$	13,587,443	\$	14,246,066
Loss for the year from continuing operations	(	5,819,980)	(	5,161,873)
Other comprehensive income, net of tax	`	858	`	3,847
Total comprehensive loss for the year	(\$	5,819,122)	(\$	5,158,026)
Comprehensive loss attributable to				
non-controlling interest	(\$	3,669,850)	(\$	334,301)
Dividends paid to non-controlling interest	\$	_	\$	_
Statements of cash flows				
Statements of Cash Hows				
		FIH Mob		
		Years ended	Decei	·
Not seek seed in a new time		2020		2019
Net cash used in operating	(\$	17,603,061)	<b>(</b> \$	14,065,132)
activities Net cash provided by investing	(ψ	17,003,001)	(φ	14,005,152)
activities		14,737,118		44,638,058
Net cash provided by (used in) financing		, ,		, ,
activities		7,932,819	(	26,919,766)
Effect of exchange rates on cash and cash				
equivalents		1,599,237		263,137
Increase in cash and cash equivalents		6,666,113		3,916,297
Cash and cash equivalents, beginning of		, . o=:		40.04=
year		46,079,951		43,847,968
Cash and cash equivalents, end of year	\$	52,746,064	\$	47,764,265

	Foxconn Interconnect Technology Limited				
	Years ended December 31,			nber 31,	
		2020		2019	
Net cash provided by operating activities	\$	3,400,496	\$	9,676,066	
Net cash used in investing activities	(	10,507,921)	(	12,899,454)	
Net cash provided by (used in) financing activities		2,105,467	(	1,992,366)	
Effect of exchange rates on cash and cash equivalents		1,413,507	(	122,805)	
Decrease in cash and cash equivalents	(	3,588,451)	(	5,338,559)	
Cash and cash equivalents, beginning of					
year		25,407,321		32,913,710	
Cash and cash equivalents, end of year	\$	21,818,870	\$	27,575,151	
		Foxconn Ven	tures I	Pte. Ltd.	
		Years ended	Decen	ecember 31,	
		2020		2019	
Net cash provided by operating activities	\$	82,297	\$	182,644	
Net cash provided by investing activities		12,167,737		13,350,706	
Net cash provided by financing activities		<u>-</u> ,		_	
Increase in cash and cash equivalents		12,250,034		13,533,350	
Cash and cash equivalents, beginning of		_		_	
year		15,425,649		2,456,128	
Cash and cash equivalents, end of year	\$	27,675,683	\$	15,989,478	
	]	Foxconn Industria	l Inter	net Co., Ltd.	
	-	Years ended	Decen	nber 31,	
		2020		2019	
Net cash provided by operating activities	\$	32,943,047	\$	28,820,961	
Net cash used in investing activities	(	27,659,807)	(	12,611,175)	
Net cash provided by financing activities		34,921,791		12,173,675	
Effect of exchange rates on cash and cash					
equivalents	(	2,860,756)		433,356	
Increase in cash and cash equivalents		37,344,275		28,816,817	
Cash and cash equivalents, beginning of		202 004 561		260 144 472	
year	<u>ф</u>	283,994,561	<u> </u>	269,144,472	
Cash and cash equivalents, end of year	\$	321,338,836	\$	297,961,289	

	Asia Pacific Telecom Co., Ltd.  Years ended December 31,				
		2020	2019		
Net cash provided by operating activities	\$	1,107,170 \$	1,486,927		
Net cash used in investing activities	(	1,094,815) (	3,954,550)		
Net cash (used in) provided by financing activities	(	2,344,696)	9,669,716		
Effect of exchange rates on cash and cash equivalents		30 (	49)		
(Decrease) increase in cash and cash equivalents	(	2,332,311)	7,202,044		
Cash and cash equivalents, beginning of					
year		8,204,093	1,002,049		
Cash and cash equivalents, end of year	\$	5,871,782 \$	8,204,093		

#### (4) Foreign currency translation

A. The consolidated financial statements are presented in New Taiwan Dollars, which is the Company's functional and the Group's presentation currency.

#### B. Foreign currency transactions and balances

- (a) Foreign currency transactions are translated into the functional currency using the exchange rates prevailing at the dates of the transactions or valuation where items are remeasured. Foreign exchange gains and losses resulting from the settlement of such transactions are recognized in profit or loss in the period in which they arise.
- (b) Monetary assets and liabilities denominated in foreign currencies at the period end are retranslated at the exchange rates prevailing at the balance sheet date. Exchange differences arising upon re-translation at the balance sheet date are recognized in profit or loss.
- (c) Non-monetary assets and liabilities denominated in foreign currencies held at fair value through profit or loss are re-translated at the exchange rates prevailing at the balance sheet date; their translation differences are recognized in profit or loss. Non-monetary assets and liabilities denominated in foreign currencies held at fair value through other comprehensive income are re-translated at the exchange rates prevailing at the balance sheet date; their translation differences are recognized in other comprehensive income. However, non-monetary assets and liabilities denominated in foreign currencies that are not measured at fair value are translated using the historical exchange rates at the dates of the initial transactions.
- (d) All foreign exchange gains and losses are presented in the statement of comprehensive income within "other gains and losses".

#### C. Translation of foreign operations

(a) The operating results and financial position of all the group entities and associates that have a functional currency different from the presentation currency are translated into the presentation currency as follows:

- i. Assets and liabilities for each balance sheet presented are translated at the closing exchange rate at the date of that balance sheet;
- ii. Income and expenses for each statement of comprehensive income are translated at average exchange rates of that period; and
- iii. All resulting exchange differences are recognized in other comprehensive income.
- (b) When the foreign operation of an associate is partially disposed of or sold, exchange differences that were recorded in other comprehensive income are proportionately reclassified to profit or loss as part of the gain or loss on sale. In addition, if the Group still retains partial interest in the former foreign associate after losing significant influence over the former foreign associate, such transactions should be accounted for as disposal of all interest in these foreign operations.
- (c) When the foreign operation partially disposed of or sold is a subsidiary, cumulative exchange differences that were recorded in other comprehensive income are proportionately transferred to the non-controlling interest in this foreign operation. In addition, even when the Group retains partial interest in the former foreign subsidiary after losing control of the former foreign subsidiary, such transactions should be accounted for as disposal of all interest in the foreign operation.
- (d) Goodwill and fair value adjustments arising on the acquisition of a foreign entity are treated as assets and liabilities of the foreign entity and translated at the closing exchange rates at the balance sheet date.

#### (5) Classification of current and non-current items

- A. Assets that meet one of the following criteria are classified as current assets; otherwise they are classified as non-current assets:
  - (a) Assets arising from operating activities that are expected to be realized, or are intended to be sold or consumed within the normal operating cycle;
  - (b) Assets held mainly for trading purposes;
  - (c) Assets that are expected to be realized within twelve months from the balance sheet date;
  - (d) Cash and cash equivalents, excluding restricted cash and cash equivalents and those that are to be exchanged or used to settle liabilities more than twelve months after the balance sheet date.
- B. Liabilities that meet one of the following criteria are classified as current liabilities; otherwise they are classified as non-current liabilities:
  - (a) Liabilities that are expected to be settled within the normal operating cycle;
  - (b) Liabilities arising mainly from trading activities;
  - (c) Liabilities that are to be settled within twelve months from the balance sheet date;
  - (d) Liabilities for which the repayment date cannot be extended unconditionally to more than twelve months after the balance sheet date. Terms of a liability that could, at the option of the counterparty, result in its settlement by the issue of equity instruments do not affect its

classification.

#### (6) Cash equivalents

Cash equivalents refer to short-term, highly liquid investments that are readily convertible to known amounts of cash and which are subject to an insignificant risk of changes in value. Time deposits that meet the above criteria and are held for the purpose of meeting short-term cash commitment in operations are classified as cash equivalents.

#### (7) Financial assets at fair value through profit or loss

- A. Financial assets at fair value through profit or loss are financial assets that are not measured at amortised cost or fair value through other comprehensive income.
- B. On a regular way purchase or sale basis, financial assets at fair value through profit or loss are recognized and derecognized using trade date accounting.
- C. At initial recognition, the Group measures the financial assets at fair value and recognizes the transaction costs in profit or loss. The Group subsequently measures the financial assets at fair value, and recognizes the gain or loss in profit or loss.
- D. The Group recognizes the dividend income when the right to receive payment is established, future economic benefits associated with the dividend will flow to the Group and the amount of the dividend can be measured reliably.

#### (8) Financial assets at fair value through other comprehensive income

- A. Financial assets at fair value through other comprehensive income comprise equity securities which are not held for trading, and for which the Group has made an irrevocable election at initial recognition to recognize changes in fair value in other comprehensive income and debt instruments which meet all of the following criteria:
  - (a) The objective of the Group's business model is achieved both by collecting contractual cash flows and selling financial assets; and
  - (b) The assets' contractual cash flows represent solely payments of principal and interest.
- B. On a regular way purchase or sale basis, financial assets at fair value through other comprehensive income are recognized and derecognized using trade date accounting.
- C. At initial recognition, the Group measures the financial assets at fair value plus transaction costs. The Group subsequently measures the financial assets at fair value:
  - (a) The changes in fair value of equity investments that were recognized in other comprehensive income are reclassified to retained earnings and are not reclassified to profit or loss following the derecognition of the investment. Dividends are recognized as dividend income when the right to receive payment is established, future economic benefits associated with the dividend will flow to the Group and the amount of the dividend can be measured reliably.
  - (b) Except for the recognition of impairment loss, interest income and gain or loss on foreign exchange which are recognized in profit or loss, the changes in fair value of debt instruments are taken through other comprehensive income. When the financial asset is derecognized, the cumulative gain or loss previously recognized in other comprehensive income is reclassified

from equity to profit or loss.

#### (9) Financial assets at amortised cost

- A. Financial assets at amortised cost are those that meet all of the following criteria:
  - (a) The objective of the Group's business model is achieved by collecting contractual cash flows.
  - (b) The assets' contractual cash flows represent solely payments of principal and interest.
- B. On a regular way purchase or sale basis, financial assets at amortised cost are recognized and derecognized using trade date accounting.
- C. At initial recognition, the Group measures the financial assets at fair value plus transaction costs. Interest income from these financial assets is included in finance income using the effective interest method. A gain or loss is recognized in profit or loss when the asset is derecognized or impaired.
- D. The Group's time deposits which do not fall under cash equivalents are those with a short maturity period and are measured at initial investment amount as the effect of discounting is immaterial.

#### (10) Accounts and notes receivable

- A. Accounts and notes receivable entitle the Group a legal right to receive consideration in exchange for transferred goods or rendered services.
- B. The short-term accounts and notes receivable without bearing interest are subsequently measured at initial invoice amount as the effect of discounting is immaterial.
- C. The Group's operating pattern of accounts receivable that are expected to be factored is for the purpose of selling, and the accounts receivable are subsequently measured at fair value, with any changes in fair value recognized in other comprehensive income.

#### (11) Impairment of financial assets

For debt instruments measured at fair value through other comprehensive income and financial assets at amortised cost including accounts receivable, at each reporting date, the Group recognizes the impairment provision for 12 months expected credit losses if there has not been a significant increase in credit risk since initial recognition or recognizes the impairment provision for the lifetime expected credit losses (ECLs) if such credit risk has increased since initial recognition after taking into consideration all reasonable and verifiable information that includes forecasts. On the other hand, for accounts receivable or contract assets that do not contain a significant financing component, the Group recognizes the impairment provision for lifetime ECLs.

#### (12) <u>Derecognition of financial assets</u>

The Group derecognizes a financial asset when one of the following conditions is met:

- A. The contractual rights to receive the cash flows from the financial asset expire.
- B. The contractual rights to receive cash flows of the financial asset have been transferred and the Group has transferred substantially all risks and rewards of ownership of the financial asset.
- C. The contractual rights to receive cash flows of the financial asset have been transferred; and the Group has not retained control of the financial asset.

#### (13) Leasing arrangement (lessor) – Lease receivable / Operating lease

- A. Based on the terms of a lease contract, a lease is classified as a finance lease if the lessee assumes substantially all the risks and rewards incidental to ownership of the leased asset.
  - (a) At commencement of the lease term, the lessor should record a finance lease in the balance sheet as 'lease receivables' at an amount equal to the net investment in the lease (including initial direct costs). The difference between gross lease receivable and the present value of the receivable is recognized as 'unearned finance income of finance lease'.
  - (b) The lessor should allocate finance income over the lease term based on a systematic and rational basis reflecting a constant periodic rate of return on the lessor's net investment in the finance lease.
  - (c) Lease payments (excluding costs for services) during the lease term are applied against the gross investment in the lease to reduce both the principal and the unearned finance income.
- B. Lease income from an operating lease (net of any incentives given to the lessee) is recognized in profit or loss on a straight-line basis over the lease term.

#### (14) Inventories

Inventories are stated at the lower of cost and net realisable value. Cost is determined using the weighted-average cost method. The cost of finished goods and work in process comprises raw materials, direct labour, other direct costs and related production overheads (allocated based on normal operating capacity). It excludes borrowing costs. The item by item approach is used in applying the lower of cost and net realisable value. Net realisable value is the estimated selling price in the ordinary course of business, less the estimated cost of completion and applicable variable selling expense.

#### (15) Investments accounted for under the equity method / associates

- A. Associates are all entities over which the Group has significant influence but not control. In general, it is presumed that the investor has significant influence, if an investor holds, directly or indirectly 20 percent or more of the voting power of the investee. Investments in associates are accounted for using the equity method and are initially recognized at cost.
- B. The Group's share of its associates' post-acquisition profits or losses is recognized in profit or loss, and its share of post-acquisition movements in other comprehensive income is recognized in other comprehensive income. When the Group's share of losses in an associate equals or exceeds its interest in the associate, including any other unsecured receivables, the Group does not recognize further losses, unless it has incurred legal or constructive obligations or made payments on behalf of the associate.
- C. When changes in an associate's equity do not arise from profit or loss or other comprehensive income of the associate and such changes do not affect the Group's ownership percentage of the associate, the Group recognizes change in ownership interests in the associate in 'capital surplus' in proportion to its ownership.
- D. Unrealised gains on transactions between the Group and its associates are eliminated to the

extent of the Group's interest in the associates. Unrealised losses are also eliminated unless the transaction provides evidence of an impairment of the asset transferred. Accounting policies of associates have been adjusted where necessary to ensure consistency with the policies adopted by the Group.

- E. In the case that an associate issues new shares and the Group does not subscribe or acquire new shares proportionately, which results in a change in the Group's ownership percentage of the associate but maintains significant influence on the associate, then 'capital surplus' and 'investments accounted for under the equity method' shall be adjusted for the increase or decrease of its share of equity interest. If the above condition causes a decrease in the Group's ownership percentage of the associate, in addition to the above adjustment, the amounts previously recognized in other comprehensive income in relation to the associate are reclassified to profit or loss proportionately on the same basis as would be required if the relevant assets or liabilities were disposed of.
- F. Upon loss of significant influence over an associate, the Group remeasures any investment retained in the former associate at its fair value. Any difference between fair value and carrying amount is recognized in profit or loss.
- G. When the Group disposes its investment in an associate and loses significant influence over this associate, the amounts previously recognized in other comprehensive income in relation to the associate are reclassified to profit or loss, on the same basis as would be required if the relevant assets or liabilities were disposed of. If it retains significant influence over this associate, the amounts previously recognized in other comprehensive income in relation to the associate are reclassified to profit or loss proportionately in accordance with the aforementioned approach.
- H. When the Group disposes its investment in an associate and loses significant influence over this associate, the amounts previously recognized as capital surplus in relation to the associate are transferred to profit or loss. If it retains significant influence over this associate, the amounts previously recognized as capital surplus in relation to the associate are transferred to profit or loss proportionately.

#### (16) Property, plant and equipment

- A. Property, plant and equipment are initially recorded at cost. Borrowing costs incurred during the construction period are capitalized.
- B. Subsequent costs are included in the asset's carrying amount or recognized as a separate asset, as appropriate, only when it is probable that future economic benefits associated with the item will flow to the Group and the cost of the item can be measured reliably. The carrying amount of the replaced part is derecognized. All other repairs and maintenance are charged to profit or loss during the financial period in which they are incurred.
- C. While land is not depreciated, other property, plant and equipment that apply cost model are depreciated using the straight-line method to allocate their cost over their estimated useful lives.Each component of property, plant and equipment that is significant in relation to the total cost

of the item is depreciated separately.

D. The assets' residual values, useful lives and depreciation methods are reviewed, and adjusted if appropriate, at each financial year-end. If expectations for the assets' residual values and useful lives differ from previous estimates or the patterns of consumption of the assets' future economic benefits embodied in the assets have changed significantly, any change is accounted for as a change in estimate under IAS 8, 'Accounting Policies, Changes in Accounting Estimates and Errors', from the date of the change.

The estimated useful lives of property, plant and equipment are as follows:

Buildings $5 \sim 51$  years(Auxiliary buildings $6 \sim 11$  years)Machinery and equipment $3 \sim 9$  yearsComputer and communication equipment $3 \sim 25$  yearsOther equipment $1 \sim 25$  years

#### (17) <u>Leasing arrangements (lessee) — right-of-use assets/ lease liabilities</u>

- A. Leases are recognized as a right-of-use asset and a corresponding lease liability at the date at which the leased asset is available for use by the Group. For short-term leases or leases of low-value assets, lease payments are recognized as an expense on a straight-line basis over the lease term.
- B. Lease liabilities include the net present value of the remaining lease payments at the commencement date, discounted using the incremental borrowing interest rate. Lease payments are comprised of the following:
  - (a) Fixed payments, less any lease incentives receivable;
  - (b) Variable lease payments that depend on an index or a rate;
  - (c) Amounts expected to be payable by the lessee under residual value guarantees;
  - (d) The exercise price of a purchase option, if the lessee is reasonably certain to exercise that option; and
  - (e) Payments of penalties for terminating the lease, if the lease term reflects the lessee exercising that option.

The Group subsequently measures the lease liability at amortised cost using the interest method and recognizes interest expense over the lease term. The lease liability is remeasured and the amount of remeasurement is recognized as an adjustment to the right-of-use asset when there are changes in the lease term or lease payments and such changes do not arise from contract modifications.

- C. At the commencement date, the right-of-use asset is stated at cost comprising the following:
  - (a) The amount of the initial measurement of lease liability;
  - (b) Any lease payments made at or before the commencement date;
  - (c) Any initial direct costs incurred by the lessee; and
  - (d) An estimate of costs to be incurred by the lessee in dismantling and removing the underlying

asset, restoring the site on which it is located or restoring the underlying asset to the condition required by the terms and conditions of the lease.

The right-of-use asset is measured subsequently using the cost model and is depreciated from the commencement date to the earlier of the end of the asset's useful life or the end of the lease term. When the lease liability is remeasured, the amount of remeasurement is recognized as an adjustment to the right-of-use asset.

D. For lease modifications that decrease the scope of the lease, the lessee shall decrease the carrying amount of the right-of-use asset to reflect the partial or full termination of the lease, and recognize the difference between remeasured lease liability in profit or loss.

#### (18) Investment property

An investment property is stated initially at its cost and measured subsequently using the cost model. Investment property is depreciated on a straight-line basis over its estimated useful life of 6 to 51 years.

#### (19) Intangible assets

- A. Trademark right is stated at cost and regarded as having an indefinite useful life as it was assessed to generate continuous net cash inflow in the foreseeable future. Trademark right is not amortised, but is tested annually for impairment.
- B. Goodwill is generated by adopting the acquisition method when merger and acquisition occurs.
- C. Patent is amortised on a straight-line basis over its estimated useful life of 2 to 20 years.
- D. Customer relationship and developed technologies are amortised on a straight-line basis over its estimated life of 12 years and 2 to 7 years, respectively.
- E. Concession obtained individually is stated initially at its costs and is amortised on a straight-line basis over its useful life as follows:
  - (a) The concession of the mobile broadband spectrum (4G) 700MHz frequency group started form December 2014 and is amortised until 2030. The useful life of the concession is 16 years.
  - (b) The concession of the mobile broadband spectrum (4G) 2600MHz frequency group started form October 2017 and is amortised until 2033. The useful life of the concession is 16 years.
  - (c) The Group obtained the concession of the mobile broadband spectrum (4G) 700MHz frequency group in December 2015 and is amortised until 2030. The useful life of the concession is 15 years.
  - (d) The Group obtained the concession of the mobile broadband spectrum (4G) 900MHz frequency group in December 2015 and is amortised until 2030. The useful life of the concession is 15 years.
- F. Internally generated intangible assets—research and development expenditures
  - (a) Research expenditures are recognized as an expense as incurred.
  - (b) Development expenditures that do not meet the following criteria are recognized as expenses as incurred, but are recognized as intangible assets when the following criteria are met:

- i. It is technically feasible to complete the intangible asset so that it will be available for use or sale;
- ii. An entity intends to complete the intangible asset and use or sell it;
- iii. An entity has the ability to use or sell the intangible asset;
- iv. It can be demonstrated how the intangible asset will generate probable future economic benefits:
- v. Adequate technical, financial and other resources to complete the development and to use or sell the intangible asset are available; and
- vi. The expenditure attributable to the intangible asset during its development can be reliably measured.

#### (20) Impairment of non-financial assets

- A. The Group assesses at each balance sheet date the recoverable amounts of those assets where there is an indication that they are impaired. An impairment loss is recognized for the amount by which the asset's carrying amount exceeds its recoverable amount. The recoverable amount is the higher of an asset's fair value less costs to sell or value in use. Except for goodwill, when the circumstances or reasons for recognizing impairment loss for an asset in prior periods no longer exist or diminish, the impairment loss is reversed. The increased carrying amount due to reversal should not be more than what the depreciated or amortised historical cost would have been if the impairment had not been recognized.
- B. The recoverable amount of goodwill shall be evaluated periodically. An impairment is recognized when recoverable amount is lower than carrying amount. Impairment loss should not be reversed in the future.
- C. For the purpose of impairment testing, goodwill acquired in a business combination is allocated to each of the cash-generating units, or groups of cash-generating units, that is/are expected to benefit from the synergies of the business combination. Each unit or group of units to which the goodwill is allocated represents the lowest level within the entity at which the goodwill is monitored for internal management purposes. Goodwill is monitored at the operating segment level.

#### (21) Borrowings

Borrowings comprise long-term and short-term bank borrowings. Borrowings are recognized initially at fair value, net of transaction costs incurred. Borrowings are subsequently stated at amortised cost; any difference between the proceeds (net of transaction costs) and the redemption value is recognized in profit or loss over the period of the borrowings using the effective interest method.

#### (22) Notes and accounts payable

- A. Accounts payable are liabilities for purchases of raw materials, goods or services and notes payable are those resulting from operating and non-operating activities.
- B. The short-term notes and accounts payable without bearing interest are subsequently measured

at initial invoice amount as the effect of discounting is immaterial.

#### (23) Financial liabilities at fair value through profit or loss

- A. Financial liabilities are classified in this category of held for trading if acquired principally for the purpose of repurchasing in the short-term. Derivatives are also categorised as financial liabilities held for trading unless they are designated as hedges. Financial liabilities that meet one of the following criteria are designated as at fair value through profit or loss at initial recognition:
  - (a) Hybrid (combined) contracts; or
  - (b) They eliminate or significantly reduce a measurement or recognition inconsistency; or
  - (c) They are managed and their performance is evaluated on a fair value basis, in accordance with a documented risk management policy.
- B. At initial recognition, the Group measures the financial liabilities at fair value. All related transaction costs are recognized in profit or loss. The Group subsequently measures these financial liabilities at fair value with any gain or loss recognized in profit or loss.
- C. If the credit risk results in fair value changes in financial liabilities designated as at fair value through profit or loss, they are recognized in other comprehensive income in the circumstances other than avoiding accounting mismatch or recognizing in profit or loss for loan commitments or financial guarantee contracts.

#### (24) Bonds payable

Ordinary corporate bonds issued by the Group are initially recognized at fair value less transaction costs. Any difference between the proceeds (net of transaction costs) and the redemption value is presented as an addition to or deduction from bonds payable, which is amortised to profit or loss over the period of bond circulation using the effective interest method as an adjustment to 'finance costs'.

#### (25) Convertible bonds payable

Convertible bonds issued by the Group contain conversion options (that is, the bondholders have the right to convert the bonds into the Group's common shares by exchanging a fixed amount of cash for a fixed number of common shares), call options and put options. The Group classifies the bonds payable upon issuance as a financial asset, a financial liability or an equity instrument in accordance with the contract terms. They are accounted for as follows:

- (a) The embedded call options and put options are recognized initially at net fair value as 'financial assets or financial liabilities at fair value through profit or loss'. They are subsequently remeasured and stated at fair value on each balance sheet date; the gain or loss is recognized as 'gain or loss on valuation of financial assets or financial liabilities at fair value through profit or loss'.
- (b) The host contracts of bonds or are initially recognized at fair value. Any difference between the initial recognition and the redemption value is accounted for as the premium or discount on bonds payable and subsequently is amortised in profit or loss as an adjustment to 'finance costs' over the period of circulation using the effective interest method.

- (c) The embedded conversion options which meet the definition of an equity instrument are initially recognized in 'capital surplus—share options' at the residual amount of total issue price less the amount of financial assets or financial liabilities at fair value through profit or loss and bonds payable as stated above. Conversion options are not subsequently remeasured.
- (d) Any transaction costs directly attributable to the issuance are allocated to each liability or equity component in proportion to the initial carrying amount of each abovementioned item.
- (e) When bondholders exercise conversion options, the liability component of the bonds shall be remeasured on the conversion date. The issuance cost of converted common shares is the total book value of the abovementioned liability component and 'capital surplus—share options'.

#### (26) Derecognition of financial liabilities

A financial liability is derecognized when the obligation specified in the contract is either discharged or cancelled or expires.

#### (27) Offsetting financial instruments

Financial assets and liabilities are offset and reported in the net amount in the balance sheet when there is a legally enforceable right to offset the recognized amounts and there is an intention to settle on a net basis or realise the asset and settle the liability simultaneously.

#### (28) Non-hedging and embedded derivatives

- A. Non-hedging derivatives are initially recognized at fair value on the date a derivative contract is entered into and recorded as financial assets or financial liabilities at fair value through profit or loss. They are subsequently remeasured at fair value and the gains or losses are recognized in profit or loss.
- B. Under the financial assets, the hybrid contracts embedded with derivatives are initially recognized as financial assets at fair value through profit or loss, financial assets at fair value through other comprehensive income and financial assets at amortised cost based on the contract terms.
- C. Under the non-financial assets, whether the hybrid contracts embedded with derivatives are accounted for separately at initial recognition is based on whether the economic characteristics and risks of an embedded derivative are closely related in the host contract. When they are closely related, the entire hybrid instrument is accounted for by its nature in accordance with the applicable standard. When they are not closely related, the derivative is accounted for differently from the host contract as derivative while the host contract is accounted for by its nature in accordance with the applicable standard. Alternatively, the entire hybrid instrument is designated as financial liabilities at fair value through profit or loss upon initial recognition.

#### (29) Provisions

Provisions are recognized when the Group has a present legal or constructive obligation as a result of past events, and it is probable that an outflow of economic resources will be required to settle the obligation and the amount of the obligation can be reliably estimated. Provisions are measured at the present value of the expenditures expected to be required to settle the obligation on the balance sheet date, which is discounted using a pre-tax discount rate that reflects the current market

assessments of the time value of money and the risks specific to the obligation. When discounting is used, the increase in the provision due to passage of time is recognized as interest expense. Provisions are not recognized for future operating losses.

#### (30) Employee benefits

#### A. Short-term employee benefits

Short-term employee benefits are measured at the undiscounted amount of the benefits expected to be paid in respect of service rendered by employees in a period and should be recognized as expense in that period when the employees render service.

#### B. Pensions

#### (a) Defined contribution plans

For defined contribution plans, the contributions are recognized as pension expense when they are due on an accrual basis. Prepaid contributions are recognized as an asset to the extent of a cash refund or a reduction in the future payments.

#### (b) Defined benefit plans

- i. Net obligation under a defined benefit plan is defined as the present value of an amount of pension benefits that employees will receive on retirement for their services with the Group in current period or prior periods. The liability recognized in the balance sheet in respect of defined benefit pension plans is the present value of the defined benefit obligation at the balance sheet date less the fair value of plan assets. The net defined benefit obligation is calculated annually by independent actuaries using the projected unit credit method. The rate used to discount is determined by using interest rates of high-quality corporate bonds that are denominated in the currency in which the benefits will be paid, and that have terms to maturity approximating to the terms of the related pension liability; when there is no deep market in high-quality corporate bonds, the Group uses interest rates of government bonds (at the balance sheet date) instead.
- ii. Remeasurements arising on defined benefit plans are recognized in other comprehensive income in the period in which they arise and are recorded as retained earnings.
- iii. Past service costs are recognized immediately in profit or loss.

#### C. Employees' compensation and directors' and supervisors' remuneration

Employees' compensation and directors' and supervisors' remuneration are recognized as expense and liability, provided that such recognition is required under legal or constructive obligation and those amounts can be reliably estimated. Any difference between the resolved amounts and the subsequently actual distributed amounts is accounted for as changes in estimates. If employee compensation is paid by shares, the Group calculates the number of shares based on the closing price at the previous day of the board meeting resolution.

#### (31) Employee share-based payment

A. For the equity-settled share-based payment arrangements, the employee services received are measured at the fair value of the equity instruments granted at the grant date, and are recognized

as compensation cost over the vesting period, with a corresponding adjustment to equity. The fair value of the equity instruments granted shall reflect the impact of market vesting conditions and non-vesting conditions. Compensation cost is subject to adjustment based on the service conditions that are expected to be satisfied and the estimates of the number of equity instruments that are expected to vest under the non-market vesting conditions at each balance sheet date. Ultimately, the amount of compensation cost recognized is based on the number of equity instruments that eventually vest.

### B. Restricted stocks:

- (a) Restricted stocks issued to employees are measured at the fair value of the equity instruments granted at the grant date, and are recognized as compensation cost over the vesting period.
- (b) For restricted stocks where those stocks do not restrict distribution of dividends to employees and employees are not required to return the dividends received if they resign during the vesting period, the Group recognizes the fair value of the dividends received by the employees who are expected to resign during the vesting period as compensation cost at the date of dividends declared.
- (c) For restricted stocks where employees have to pay to acquire those stocks, if employees resign during the vesting period, they must return the stocks to the Group and the Group must refund their payments on the stocks, the Group recognizes the payments from the employees who are expected to resign during the vesting period as liabilities at the grant date, and recognizes the payments from the employees who are expected to be eventually vested with the stocks in 'capital surplus others'.

### (32) Income tax

- A. The tax expense for the period comprises current and deferred tax. Tax is recognized in profit or loss, except to the extent that it relates to items recognized in other comprehensive income or items recognized directly in equity, in which cases the tax is recognized in other comprehensive income or equity.
- B. The current income tax expense is calculated on the basis of the tax laws enacted or substantively enacted at the balance sheet date in the countries where the Company and its subsidiaries operate and generate taxable income. Management periodically evaluates positions taken in tax returns with respect to situations in accordance with applicable tax regulations. It establishes provisions where appropriate based on the amounts expected to be paid to the tax authorities. An additional tax is levied on the unappropriated retained earnings and is recorded as income tax expense in the year the stockholders resolve to retain the earnings.
- C. Deferred income tax is recognized, using the balance sheet liability method, on temporary differences arising between the tax bases of assets and liabilities and their carrying amounts in the consolidated balance sheet. However, the deferred income tax is not accounted for if it arises from initial recognition of goodwill or of an asset or liability in a transaction other than a business combination that at the time of the transaction affects neither accounting nor taxable profit or

loss. Deferred income tax is provided on temporary differences arising on investments in subsidiaries and associates, except where the timing of the reversal of the temporary difference is controlled by the Group and it is probable that the temporary difference will not reverse in the foreseeable future. Deferred income tax is determined using tax rates (and laws) that have been enacted or substantially enacted by the balance sheet date and are expected to apply when the related deferred income tax asset is realised or the deferred income tax liability is settled.

- D. Deferred income tax assets are recognized only to the extent that it is probable that future taxable profit will be available against which the temporary differences can be utilized. At each balance sheet date, unrecognized and recognized deferred income tax assets are reassessed.
- E. Current income tax assets and liabilities are offset and the net amount is reported in the balance sheet when there is a legally enforceable right to offset the recognized amounts and there is an intention to settle on a net basis or realise the asset and settle the liability simultaneously. Deferred income tax assets and liabilities are offset on the balance sheet when the entity has the legally enforceable right to offset current tax assets against current tax liabilities and they are levied by the same taxation authority on either the same entity or different entities that intend to settle on a net basis or realise the asset and settle the liability simultaneously.
- F. A deferred tax asset shall be recognized for the carryforward of unused tax credits resulting from acquisitions of equipment or technology, research and development expenditures and equity investments to the extent that it is possible that future taxable profit will be available against which the unused tax credits can be utilized.

### (33) Dividends

Dividends are recorded in the Company's financial statements in the period in which they are approved by the Company's shareholders. Cash dividends are recorded as liabilities; stock dividends are recorded as stock dividends to be distributed and are reclassified to ordinary shares on the effective date of new shares issuance.

# (34) Revenue recognition

- A. The Group manufactures and sells consumer electronics products. Sales are recognized when control of the products has transferred, being when the products are delivered to the customers, the customers has full discretion over the channel and price to sell the products, and there is no unfulfilled obligation that could affect the customer's acceptance of the products. Delivery occurs when the products have been shipped to the specific location, the risks of obsolescence and loss have been transferred to the customers, and either the customers has accepted the products in accordance with the sales contract, or the Group has objective evidence that all criteria for acceptance have been satisfied.
- B. The Group renders telecommunication service. Service revenue is measured by the fair value of the consideration received or receivable taking into account business tax and rebates for the sale of goods to external customers in the ordinary course of the Group's activities. The main methods of revenue recognition are as follows:

- (a) The communication charges of fixed network and mobile services, as well as the connection charges among telecom operators, are recognized on the basis of the contract terms, which are calculated by predetermined rates and the actual usage volume.
- (b) Fixed monthly service fees are recognized monthly.
- (c) Prepaid card revenue is recognized on the basis of the actual usage volume by the customers.
- C. The Group recognizes an asset (shown as 'other non-current assets') the incremental costs (mainly comprised of sales commissions) of obtaining a telecommunication contract if the Group expects to recover those costs. The recognized asset is amortised and consistent with the transfers to the customer of the goods or services to which the asset relates. The Group recognizes an impairment loss to the extent that the carrying amount of the asset exceeds the remaining amount of consideration that the Group expects to receive less the costs that have not been recognized as expenses.
- D. Sales revenue is recognized based on the price specified in the contract, net of the estimated sales discounts and allowances. Revenue is only recognized to the extent that it is highly probable that a significant reversal will not occur. The estimation is subject to an assessment at each reporting date. The contract cost does not include a significant financing component as the sales are made with credit term consistent with market practice.
- E. A receivable is recognized when the goods are delivered as this is the point in time that the consideration is unconditional because only the passage of time is required before the payment is due.
- F. The Group's obligation to provide a refund for faulty products under the standard warranty terms is recognized as a provision.
- G. The customer pays at the time specified in the payment schedule. If the products sold exceed the payment, a contract asset is recognized. If the payments exceed the products sold, a contract liability is recognized.

### (35) Government grants

Government grants are recognized in profit or loss on a systematic basis over the periods in which the Group recognizes expenses for the related costs for which the grants are intended to compensate. Government grants related to property, plant and equipment are recognized as non-current liabilities and are amortised to profit or loss over the estimated useful lives of the related assets using the straight-line method.

### (36) Business combinations

A. The Group uses the acquisition method to account for business combinations. The consideration transferred for an acquisition is measured as the fair value of the assets transferred, liabilities incurred or assumed and equity instruments issued at the acquisition date, plus the fair value of any assets and liabilities resulting from a contingent consideration arrangement. All acquisition-related costs are expensed as incurred. Identifiable assets acquired and liabilities and contingent liabilities assumed in a business combination are measured initially at their fair values at the

acquisition date. For each business combination, the Group measures at the acquisition date components of non-controlling interests in the acquiree that are present ownership interests and entitle their holders to the proportionate share of the entity's net assets in the event of liquidation at either fair value or the present ownership instruments' proportionate share in the recognized amounts of the acquiree's identifiable net assets. All other non-controlling interests should be measured at the acquisition-date fair value.

B. The excess of the consideration transferred, the amount of any non-controlling interest in the acquiree and the fair value of any previous equity interest in the acquiree over the fair value of the identifiable assets acquired and the liabilities assumed is recorded as goodwill at the acquisition date. If the total of consideration transferred, non-controlling interest in the acquiree recognized and the fair value of previously held equity interest in the acquiree is less than the fair value of the identifiable assets acquired and the liabilities assumed, the difference is recognized directly in profit or loss on the acquisition date.

### (37) Operating segments

Operating segments are reported in a manner consistent with the internal reporting provided to the chief operating decision maker, who is responsible for allocating resources and assessing performance of the operating segments.

# 5. <u>CRITICAL ACCOUNTING JUDGMENTS</u>, <u>ESTIMATES AND ASSUMPTIONS ON</u> UNCERTAINTY

The preparation of these consolidated financial statements requires management to make critical judgments in applying the Group's accounting policies and make critical assumptions and estimates concerning future events. Assumptions and estimates may differ from the actual results and are continually evaluated and adjusted based on historical experience and other factors. The above information is addressed below:

### (1) <u>Critical judgments in applying the Group's accounting policies</u>

### A. Revenue recognition

The Group determines whether the nature of its performance obligation is to provide the specified goods or services itself (i.e. the Group is a principal) or to arrange for the other party to provide those goods or services (i.e. the Group is an agent) based on the transaction model and its economic substance. The Group is a principal if it controls a promised good or service before it transfers the good or service to a customer. The Group recognizes revenue at gross amount of consideration to which it expects to be entitled in exchange for those goods or services transferred. The Group is an agent if its performance obligation is to arrange for the provision of goods or services by another party. The Group recognizes revenue at the amount of any fee or commission to which it expects to be entitled in exchange for arranging for the other party to provide its goods or services.

Indicators that the Group controls the good or service before it is provided to a customer include the following:

(a) The Group is primarily responsible for the provision of goods or services;

- (b) The Group assumes the inventory risk before transferring the specified goods or services to the customer or after transferring control of the goods or services to the customer.
- (c) The Group has discretion in establishing prices for the goods or services.

### B. Offsetting financial instruments

The Company's financial assets and liabilities are offset and reported in the net amount in the balance sheet when there is a legally enforceable right to offset the recognized amounts and there is an intention to settle on a net basis or realise the asset and settle the liability simultaneously.

# (2) Critical accounting estimates and assumptions

The Group makes estimates and assumptions based on the expectation of future events that are believed to be reasonable under the circumstances at the end of the reporting period. The resulting accounting estimates might be different from the actual results. The estimates and assumptions that may significantly adjust the carrying amounts of assets and liabilities within the next financial year are addressed below:

# A. Impairment assessment of tangible and intangible assets (excluding goodwill)

The Group assesses impairment based on its subjective judgement and determines the separate cash flows of a specific group of assets, useful lives of assets and the future possible income and expenses arising from the assets depending on how assets are utilized and industrial characteristics. Any changes of economic circumstances or estimates due to the change of Group strategy might cause adjustments on impairment of assets.

### B. Impairment assessment of goodwill

The Group assesses impairment of goodwill based on subjective judgment which includes identifying and allocating assets, liabilities and goodwill to related cash-generating unit to determine recoverable amount of this unit. Details of impairment assessment of goodwill is provided in Note 6(13).

As of December 31, 2020, the Group recognized goodwill after impairment assessment of \$14.916.895.

### C. Evaluation of inventories

As inventories are stated at the lower of cost and net realisable value, the Group must determine the net realisable value of inventories on balance sheet date based on judgments and estimates. Due to the rapid technology innovation, the Group evaluates the amounts of normal inventory consumption, obsolete inventories or inventories without market selling value on balance sheet date, and writes down the cost of inventories to the net realisable value. Such an evaluation of inventories is principally based on the demand for the products within the specified period in the future. Therefore, there might be significant changes to the evaluation.

As of December 31, 2020, the carrying amount of inventories was \$582,113,735.

# 6. DETAILS OF SIGNIFICANT ACCOUNTS

# (1) Cash and cash equivalents

	December 31, 2020		December 31, 2019	
Cash on hand and revolving funds	\$	146,814	\$	216,905
Checking accounts and demand deposits		1,008,741,819		649,335,476
Cash equivalents - Time deposits		215,392,563		208,182,131
Cash equivalents - Repo bonds		8,512,819		129,850
	\$	1,232,794,015	\$	857,864,362

- A. The Group transacts with a variety of financial institutions with high credit quality for the purpose of dispersing credit risk, so it expects that the probability of counterparty default is low.
- B. The Group's time deposits pledged to others as collateral and with maturity of over three months had been transferred to "Financial assets at amortised cost". Please refer to Note 6(4) for details.

# (2) Financial assets and liabilities at fair value through profit or loss

	December 31, 2020		December 31, 2019	
Assets				
Current items:				
Beneficiary certificates	\$	535,164	\$	639,679
Derivatives		5,750,430		2,312,370
	\$	6,285,594	\$	2,952,049
Non-current items:				
Equity instruments	\$	3,187,930	\$	12,744,243
Beneficiary certificates		79,443,386		63,546,321
Derivatives		1,049,870		6,370,161
	\$	83,681,186	\$	82,660,725
<u>Liabilities</u>	Dece	ember 31, 2020	Dece	ember 31, 2019
Current items:				
Derivatives	( <u>\$</u>	2,291,221)	(\$	1,881,685)

- A. The descriptions of financial assets and liabilities at fair value through profit or loss are as follows:
  - (a) Equity instruments: Including listed, unlisted and emerging stocks.
  - (b) Beneficiary certificates: Including investment in open-end funds and private equity fund.
  - (c) Derivatives: Including cross currency swap contracts, forward exchange contracts and convertible bonds payable.
- B. Amounts recognized in profit or loss in relation to financial assets at fair value through profit or loss are listed below:

	 Years ended December 31,			
	 2020		2019	
Equity instruments	1,975,357 \$ 9,3			
Beneficiary certificates	9,686,785	(	4,720,893)	
Derivatives	 2,065,425		6,343,300	
	\$ <u>\$ 13,727,567</u> <u>\$ 10,9</u>		10,996,109	

C. The non-hedging derivative instruments transaction and contract information are as follows:

	December 31, 2020					
	Contract amount					
<b>Derivative Financial Assets</b>	(Notional Principa	l in thousands)	Contract period			
Current items:						
Cross currency swap contracts	USD (BUY)	1,600,000	2016.09.13~2021.09.24			
	JPY (BUY)	38,000,000	2020.12.11~2021.06.28			
	TWD (SELL)	38,582,000	2020.12.11~2021.06.28			
	JPY (SELL)	61,555,000	2016.09.13~2021.09.24			
Foreign exchange forward	RMB (BUY)	59,779,402	2020.10.26~2021.06.23			
contracts	CZK (BUY)	1,070,550	2020.12.28~2021.02.26			
	BRL (BUY)	262,540	2020.12.28~2021.01.29			
	JPY (BUY)	14,216,752	2020.11.04~2021.02.08			
	USD (BUY)	50,000	2020.12.31~2021.01.06			
	RMB (SELL)	325,505	2020.12.31~2021.01.06			
	USD (SELL)	9,208,233	2020.10.26~2021.06.23			
Convertible contract	USD	30,000	2016.12.19~2021.12.15			
Non-current items:						
Cross currency swap contracts	USD (BUY)	400,000	2016.09.13~2026.09.24			
	JPY (SELL)	41,064,000	2016.09.13~2026.09.24			
<u>Derivative Financial Liabilities</u> Current items:						
	HGD (DIM)	2.050.000	2020 02 02 2021 07 14			
Cross currency swap contracts	USD (BUY)	3,050,000	2020.03.03~2021.07.14			
	TWD (SELL)	88,925,000	2020.03.03~2021.07.14			
Foreign exchange forward	USD (BUY)	420,128	2020.06.08~2021.04.30			
contracts	BRL (BUY)	260,490	2020.12.28~2021.01.29			
	MXN (BUY)	3,619,834	2020.12.09~2021.02.26			
	RMB (BUY)	4,070,580	2020.12.17~2021.05.31			
	USD (SELL)	852,000	2020.12.09~2021.05.31			
	RMB (SELL)	2,616,495	2020.12.04~2021.02.09			
	MXN (SELL)	452,693	2020.06.08~2021.04.30			

	Contract	amount	
<b>Derivative Financial Assets</b>	(Notional Principal in thousands)		Contract period
Current items:			
Cross currency swap contracts	JPY (BUY)	27,500,000	2019.12.23~2020.03.26
	TWD (SELL)	7,584,500	2019.12.23~2020.03.26
Foreign exchange forward	EUR (BUY)	128,000	2019.12.11~2020.03.18
contracts	CZK (BUY)	5,766,370	2019.11.05~2020.02.18
	MXN (BUY)	3,803,496	2019.10.22~2020.02.27
	RMB (BUY)	43,373,233	2019.10.23~2020.05.28
	TWD (BUY)	47,466,350	2019.11.11~2020.04.01
	USD (SELL)	8,323,670	2019.10.22~2020.05.28
Capital guarantee financial	USD	56,000	2019.11.29~2020.12.10
product			
Non-current items:			
Convertible contract	USD	30,000	2016.12.19~2021.12.15
Cross currency swap contracts	USD (BUY)	1,000,000	2016.09.13~2026.09.18
	JPY (SELL)	102,619,000	2016.09.13~2026.09.18
Derivative Financial Liabilities			
Current items:			

USD (BUY)

JPY (BUY)

TWD (SELL)

USD (BUY)

RMB (BUY)

MXN (SELL)

USD (SELL)

HKD (SELL)

AUD (SELL)

December 31, 2019

1,700,000

141,250,000

92,004,305

1,316,383

467,519

188,000

475,569

9,000

90,473

2019.09.09~2020.05.29

2019.11.19~2020.06.30

2019.09.09~2020.06.30

2019.05.24~2020.03.30

2019.12.18~2020.04.10

2019.05.24~2020.03.30

2019.12.18~2020.04.10

2019.12.11~2020.03.02

2019.12.11~2020.01.13

### (a) Cross currency swap contracts

Cross currency swap contracts

Foreign exchange forward

contracts

The cross currency swap contracts signed by the Company are to fulfill capital movement. For exchange rate, principals denominated in two currencies are exchanged at the same exchange rate at the initial and final exchanges. Thus, there is no foreign exchange risk. For interest rate, the fixed rate between two currencies is used to exchange. Thus, there is no interest rate risk.

### (b) Forward foreign exchange contracts

The Group enters into foreign exchange forward transactions to hedge the following risk of exchange rate:

- A. Operating activities: Import of raw materials and export sales
- B. Investing activities: Import of machinery and equipment
- C. Financing activities: Long-term and short-term foreign currency assets and liabilities

### (c) Financial products

All of the structured products the Group entered into an agreement with financial institutions pertain to hybrid financial products which are principal guaranteed products in combination with embedded derivative financial products.

### (d) Convertible bonds payable

The Company's indirect subsidiary, PCE Paragon Solutions Kft., acquired convertible bonds issued by Nanthealth, Inc. in the amount of US\$30 million. The convertible bonds are embedded derivatives. Based on the contract, PCE Paragon Solutions Kft. has the right to require conversion after issue date and until maturity date if the written consent is submitted in advance. If there are remaining convertible bonds at maturity, such convertible bonds will be redeemed in the form of cash.

- D. Details of the Group's investment in equity instruments and beneficiary certificates are provided in Table 3.
- E. The Group has no financial assets at fair value through profit or loss pledged to others.
- F. Information relating to credit risk of financial assets and liabilities at fair value through profit or loss is provided in Note 12(2).

# (3) Financial assets at fair value through other comprehensive income

Items	December 31, 2020		December 31, 2019	
Equity instruments	\$	55,486,110	\$	59,365,998
Valuation adjustment		31,587,979		9,441,219
	\$	87,074,089	\$	68,807,217

- A. The Group has elected to classify equity investments that are considered to be strategic investments as financial assets at fair value through other comprehensive income.
- B. Amounts recognized in profit or loss and other comprehensive income in relation to the financial assets at fair value through other comprehensive income are listed below:

	Years ended December 31,				
	2020		2019		
Equity instruments at fair value through					
other comprehensive income					
Fair value change recognized in other					
comprehensive income	\$	19,999,225	\$	4,720,616	
Cumulative gains (loss) reclassified to					
retained earnings due to derecognition	(\$	4,656,501)	\$	1,545,121	

- C. The Group has no financial assets at fair value through other comprehensive income pledged to others.
- D. Details of the Group's investment in equity instruments is provided in Table 3.

### (4) Financial assets at amortised cost

Items		ember 31, 2020	December 31, 2019	
Current items:				
Capital guarantee financial products	\$	-	\$	18,341,333
Time deposits with maturity over three				
months		36,252,968		33,401,517
Refundable deposits		1,815,433		758,872
Restricted bank deposits		468,414		133,411
Pledged time deposits		246,751		319,744
	\$	38,783,566	\$	52,954,877
Non-current items:				
Financial bonds-trust fund	\$	11,321,960	\$	12,484,790
Time deposits with maturity over twelve				
months		6,010,077		-
Restricted bank deposits		1,400,641		-
Pledged time deposits		53,352		43,779
-	\$	18,786,030	\$	12,528,569

A. Amounts recognized in profit or loss in relation to financial assets at amortised cost are listed below:

	Years ended December 31,			ber 31,
		2020		2019
Interest income	\$	3,867,799	\$	2,337,822

- B. The Group invested in the trust fund named Guangdong Finance Trust Peng Yun Tian Hua Collection Fund Trust in December 2017 which was mainly created for the investment in Guangzhou Guangyin Nanyue Intelligent Technology Industrial Investment Partnership. As of December 31, 2020, the Group has invested a total of RMB 3.5 billion and has redeemed RMB 900 million. Under the agreement, the Group will take over the share in the trust of the preferred beneficiary, Bank of Guangzhou, in case it initiates a redemption.
- C. The counterparties of the Group's investments have good credit quality.
- D. Information relating to financial asset at amortised cost pledged as collateral is provided in Note 8.

# (5) Notes and accounts receivable

	Dec	December 31, 2020		cember 31, 2019
Notes receivable	\$	249,501	\$	440,306
Accounts receivable		909,750,714		992,631,562
Less: Allowance for sales returns and allowances	(	6,929,985)	()	5,793,430)
	\$	903,070,230	\$	987,278,438

A. As of December 31, 2020 and 2019, accounts receivable and notes receivable were all from

- contracts with customers. As of January 1, 2019, the balance of receivables from contracts with customers amounted to \$1,062,285,356.
- B. On December 31, 2020 and 2019, the Group had accounts receivable are expected to be factored were classified as financial assets at fair value through other comprehensive income in the amounts of \$109,052,508 and \$108,993,188, respectively.
- C. The Group entered into a factoring agreement with the following banks to sell its accounts receivable. Under the agreement, the Group is not obligated to bear the default risk of the transferred accounts receivable, but is liable for the losses incurred on any business dispute. The Group does not have any continuing involvement in the transferred accounts receivable. Thus, the Group derecognized the transferred accounts receivable.

As of December 31, 2020 and 2019, the relevant information of accounts receivable factored but unsettled were as follows:

December 31, 2020				
Accounts receivable	Amount of accounts		Amount of consideration	
factoring not due yet	receivable derecognized	Amount advanced	retained	
\$ 37,739,204	\$ 37,739,204	\$ 37,739,204	\$	
	December 3	31, 2019		
Accounts receivable	Amount of accounts		Amount of consideration	
factoring not due yet	receivable derecognized	Amount advanced	retained	
\$ 15,957,505	\$ 15,957,505	\$ 15,957,505	\$ -	

As of December 31, 2020 and 2019, the Group has no retention for the factoring of accounts receivable.

- D. As of December 31, 2020 and 2019, the Group has not signed promissory notes as guarantee for accounts receivable in commercial dispute.
- E. For the years ended December 31, 2020 and 2019, the financing charges (expenses) incurred from accounts receivable factoring information is provided in Note 6(36).
- F. The Group does not hold any collateral as security.
- G. Information relating to credit risk is provided in Note 12(2).

### (6) Other receivables

	Dec	December 31, 2020		December 31, 2019	
Tax refund receivable	\$	30,296,437	\$	27,552,147	
Interest receivable		13,230,731		28,008,152	
Loans to others		2,181,655		2,280,745	
Others		12,528,896		10,013,255	
	\$	58,237,719	\$	67,854,299	

The Group's other receivables are due from entities and government agencies with good credit quality. There is no significant credit risk as default is unlikely to occur.

# (7) <u>Inventories</u>

	Dec	ember 31, 2020	Dece	mber 31, 2019
Raw materials	\$	184,832,767	\$	148,887,252
Work in process		124,724,802		105,747,965
Finished goods		268,629,479		261,457,747
Inventory in transit		30,145,057		23,526,271
		608,332,105		539,619,235
Less: Allowance for inventory obsolescence				
and market price decline	(	26,218,370)	(	23,847,058)
	\$	582,113,735	\$	515,772,177

Expenses and losses incurred on inventories for the years ended December 31, 2020 and 2019 were as follows:

	Years ended December 31,								
		2020		2019					
Cost of inventories sold	\$	5,057,980,656	\$	5,032,378,954					
Loss on inventory obsolescence and market									
price decline (Gain from price recovery)		2,441,825	(	303,359)					
Revenue from sale of scraps	(	5,711,177)	(	5,431,538)					
Others		393,038		298,513					
	\$	5,055,104,342	\$	5,026,942,570					

As the Group sold some inventory with net realizable value lower than its cost, the allowance for inventory obsolescence and market price decline was reversed for the year ended December 31, 2019.

# (8) Investments accounted for using equity method

		2020	2019
At January 1	\$	168,631,642 \$	160,316,664
Addition of investments accounted for using			
equity method		3,131,377	1,243,716
Disposal of investments accounted for using			
equity method	(	23,705) (	4,493,137)
Earnings distribution of investments accounted			
for using equity method	(	5,262,181) (	4,805,210)
Share of profit or loss of investments accounted			
for using equity method		7,825,449	19,634,053
Changes in retained earnings		22,673 (	513,217)
Changes in capital surplus		10,032 (	950,756)
Changes in other equity items		2,592,295	1,931,534
Impairment loss		- (	157,082)
Others	(	1,728,141) (	3,574,923)
At December 31	\$	175,199,441 \$	168,631,642

- A. The Group acquired the new shares issued by Asia Pacific Telecom Co., Ltd. (the "Asia Pacific") in 2019. After the acquisition, the Company owned 40.74% equity interest in Asia Pacific which represented majority of the voting rights of its shareholders and the Company has control over the main activities of Asia Pacific. Accordingly, it was included in the consolidated financial statements since the control date. Meanwhile, the Company lost significant influence over Asia Pacific and remeasured the fair value of the remaining investment. The Company recognized the difference between the fair value and book value of \$1,691,090 (shown as "other gains and losses"). Details of business combination about Asia Pacific is provided in Note 6(39).
- B. The Group has assessed impairment of certain investees for the years ended December 31, 2020 and 2019, and has accrued impairment loss of \$0 and \$157,082, respectively (shown as "other gains and losses").

#### C. Associates

(a) The basic information of the associates that are material to the Group is as follows:

	Principal	Sharehol	ding ratio		
Company name	place of business	December 31, 2020	December 31, 2019	Nature of relationship	Method of measurement
Sharp Corporation	Japan	42%	42%	Strategic	Equity method
Foxconn Technology	Taiwan	29%	29%	Investment Supplier	Equity method
Co., Ltd. Zhen Ding Technology Holding Limited	Cayman	32%	34%	Supplier	Equity method

(b) The summarized financial information of the associates that are material to the Group is as follows:

#### Balance sheet

	Sharp Corporation								
	Dec	ember 31, 2020	Dec	cember 31, 2019					
Current assets	\$	328,978,941	\$	318,630,526					
Non-current assets		206,441,054		214,183,459					
Current liabilities	(	258,063,115)	(	254,314,425)					
Non-current liabilities	(	191,282,832)	(	185,840,064)					
Total net assets		86,074,048		92,659,496					
Effect of accounting principles	(	5,682,633)	(	11,943,340)					
The fair value adjustment of trademarks, other intangible net assets and tangible									
net assets		110,989,019		112,859,837					
Total net assets after adjustment	\$	191,380,434	\$	193,575,993					
Share in associate's net assets (Note)	\$	73,338,398	\$	73,410,848					
Goodwill		12,197,171		12,450,964					
Others	(	670,048)	(	975,970)					
Carrying amount of the associate	\$	84,865,521	\$	84,885,842					

Note: Share in associate's net assets is determined based on the equity of ordinary shares, excluding Class C shares of Sharp Corporation.

	Foxconn Technology Co., Ltd.						
	Dec	ember 31, 2020	Dec	December 31, 2019			
Current assets	\$	113,612,184	\$	108,072,195			
Non-current assets		55,497,536		56,503,622			
Current liabilities	(	58,012,616)	(	54,840,529)			
Non-current liabilities	(	828,349)	()	1,129,678)			
Total net assets	\$	110,268,755	\$	108,605,610			
Share in associate's net assets	\$	32,501,783	\$	32,011,570			
Goodwill		338,190		338,190			
Others	(	592,437)		3,930			
Carrying amount of the associate	\$	32,247,536	\$	32,353,690			
	Zł	nen Ding Technolo	gy Ho	olding Limited			
	Dec	ember 31, 2020	Dec	ember 31, 2019			
Current assets	\$	99,312,005	\$	83,203,716			
Non-current assets		81,808,482		56,677,619			
Current liabilities	(	63,423,798)	(	39,032,879)			
Non-current liabilities	(	13,658,813)	(	10,504,355)			
Total net assets	\$	104,037,876	\$	90,344,101			
Share in associate's net assets	\$	25,297,197	\$	22,741,808			
Others		122,937	()	28,971)			
Carrying amount of the associate	\$	25,420,134	\$	22,712,837			
Statement of comprehensive income							
	-	Sharp Co	rporat	ion			
		Years ended I	Decen	iber 31,			
		2020		2019			
Revenue	\$	645,878,758	\$	676,371,949			
Profit for the year from continuing							
operations		2,500,510		18,648,819			
Other comprehensive income, net of tax		865,144		7,421,513			
Total comprehensive income		3,365,654		26,070,332			
Effect of accounting principles		5,383,833		10,277,033			
Total comprehensive income after adjustment	\$	8,749,487	\$	36,347,365			
Dividends received from associates	\$	1,105,471	\$	1,277,406			
Dividends received from associates	Ψ	1,105,71	Ψ	1,277,700			

	Foxconn Technology Co., Ltd.								
		Years ended	Decem	ber 31,					
		2020		2019					
Revenue	\$	104,789,599	\$	99,802,129					
Profit for the year from continuing									
operations		4,686,123		7,037,114					
Other comprehensive income, net of tax		513,048		6,824,527					
Total comprehensive income	\$	5,199,171	\$	13,861,641					
Dividends received from associates	\$	1,042,301	\$	1,334,145					
	Zl		December 31,						
		2020		2019					
Revenue	\$	131,278,537	\$	120,067,508					
Profit for the year from continuing operations		11,508,290		12,401,617					
Other comprehensive income (loss),		, ,		, ,					
net of tax		1,194,101	(	3,312,504					
Total comprehensive income	\$	12,702,391	\$	9,089,113					
Dividends received from associates	\$	1.374.359	\$	1,336,457					

(c) The carrying amount of the Group's interests in all individually immaterial associates and the Group's share of the operating results are summarized below:

As of December 31, 2020 and 2019, the carrying amount of the Group's individually immaterial associates amounted to \$32,666,250 and \$28,679,273, respectively.

	Years ended December 31,									
		2020	2019							
Profit for the year from continuing operations	\$	7,256,748	\$	3,351,246						
Other comprehensive income (loss), net of tax		1,371,830	(	779,886)						
Total comprehensive income	\$	8,628,578	\$	2,571,360						

(d) The fair value of the Group's material associates which have quoted market price was as follows:

	Dec	ember 31, 2020	Dec	ember 31, 2019
Sharp Corporation	\$	95,941,221	\$	103,325,835
Foxconn Technology Co., Ltd.		22,263,548		27,600,129
Zhen Ding Technology Holding Limited		34,828,781		38,968,380
	\$ 153,033,550		\$	169,894,344

- (e) The Group is the single largest shareholder of the following companies, and has no control, but only has a significant influence on the company as described below.
  - i. The Group is the single largest shareholder of Sharp Corporation with a 42% equity interest. Given that the director candidates of Sharp Corporation are decided by the nomination committee chaired by an outside director, and then resolved by Board of Directors, the shareholders will adopt a majority decision. Natural persons are elected as directors, legal shareholders cannot dominate, and the main managerial officers of Sharp Corporation is not appointed by the Group, which indicate that the Group has no current ability to direct the relevant activities of Sharp Corporation. Thus, the Group has no control, but only has significant influence, over the investee.
  - ii. The Group is the single largest shareholder of Foxconn Technology Co., Ltd. with a 29% equity interest. Given that the Group does not hold the voting rights of more than half of its shareholders attendance rate, which indicates that the Group has no current ability to direct the relevant activities of Foxconn Technology Co., Ltd., the Group has no control, but only has significant influence, over the investee.
  - iii. The Group is the single largest shareholder of Zhen Ding Technology Holding Limited with a 32% equity interest. Given that the Group does not hold the voting rights of more than half of its shareholders attendance rate, which indicates that the Group has no current ability to direct the relevant activities of Zhen Ding Technology Holding Limited, the Group has no control, but only has significant influence, over the investee.

# (9) Property, plant and equipment

								2020						
							Co	omputer and						
					M	achinery and	co	mmunication			C	onstruction		
At January 1, 2020		Land		Buildings		equipment		equipment		Others		in progress		Total
Cost	\$	14,233,757	\$	208,869,510	\$	275,816,855	\$	39,326,807	\$	160,547,139	\$	28,415,269	\$	727,209,337
Accumulated depreciation														
and impairment			(	88,283,906)	(	208,403,723)	(_	29,795,877) (	_	113,202,578)			(	439,686,084)
	\$	14,233,757	\$	120,585,604	\$	67,413,132	\$	9,530,930	\$	47,344,561	\$	28,415,269	\$	287,523,253
<u>2020</u>														
Opening net book amount														
as at January1	\$	14,233,757	\$	120,585,604	\$	67,413,132	\$	9,530,930	\$	47,344,561	\$	28,415,269	\$	287,523,253
Additions		185,346		3,069,325		20,683,563		1,352,450		16,620,782		23,985,927		65,897,393
Transfer		1,181		2,471,466		3,424,276		1,137,498		3,732,238	(	16,962,187)	(	6,195,528)
Acquired through business														
combinations		-		2,396		147		-		1,384,078		1,195,685		2,582,306
Disposals	(	58,861)	(	600,188)	(	3,891,260)	(	208,172) (	(	1,838,861)	(	330,269)	(	6,927,611)
Depreciation charge		-	(	10,388,031)	(	22,493,118)	(	3,162,970) (	(	15,487,260)		- (	(	51,531,379)
Impairments		-		-	(	959,481)		-		-		- (	(	959,481)
Net exchange differences	(	2,030,887)		419,248		255,356	(	51,421) (	<u> </u>	1,470,554)	(	418,717)	(	3,296,975)
Closing net book amount														
as at December 31	\$	12,330,536	\$	115,559,820	\$	64,432,615	\$	8,598,315	\$	50,284,984	\$	35,885,708	\$	287,091,978
At December 31, 2020														
Cost	\$	12,330,536	\$	214,266,695	\$	279,733,859	\$	41,002,101	\$	174,306,451	\$	35,885,708	\$	757,525,350
Accumulated depreciation														
and impairment			(	98,706,875)	(	215,301,244)	(	32,403,786) (		124,021,467)	_		(	470,433,372)
	\$	12,330,536	\$	115,559,820	\$	64,432,615	\$	8,598,315	\$	50,284,984	\$	35,885,708	\$	287,091,978

								2019						
							C	omputer and						
					$\mathbf{N}$	Sachinery and	co	mmunication			C	Construction		
At January 1, 2019		Land		Buildings	_	equipment		equipment		Others		in progress		Total
Cost	\$	4,187,609	\$	199,046,485	\$	249,832,617	\$	8,768,524	\$	151,844,877	\$	24,418,437	\$	638,098,549
Accumulated depreciation														
and impairment			(	81,242,477)	(	169,196,450)	(	7,112,646)	(	102,686,964)	_	<u>-</u>	(	360,238,537)
	\$	4,187,609	\$	117,804,008	\$	80,636,167	\$	1,655,878	\$	49,157,913	\$	24,418,437	\$	277,860,012
<u>2019</u>														
Opening net book amount														
as at January1	\$	4,187,609	\$	117,804,008	\$	80,636,167	\$	1,655,878	\$	49,157,913	\$	24,418,437	\$	277,860,012
Additions		7,505,720		15,068,196		14,351,055		660,831		12,788,063		19,100,838		69,474,703
Transfer		-		6,479,118		5,799,056		78,160		580,476	(	13,898,334)	(	961,524)
Acquired through business														
combinations		1,319,286		459,236		7,054		8,501,571		156,039		1,604,762		12,047,948
Disposals		-	(	159,250)	(	2,299,953)		49,796)	(	1,176,296)	(	1,566,386)	(	5,251,681)
Depreciation charge		-	(	12,770,961)	(	27,207,430)		565,709)	(	16,204,358)		-	(	56,748,458)
Impairments		-		-	(	95,971)		-		-		-	(	95,971)
Net exchange differences		1,221,142	(	6,294,743)	(	3,776,846)	(	750,005)	_	2,042,724	(	1,244,048)	(	8,801,776)
Closing net book amount	Ф	14 000 757	Ф	120 505 604	ф	67 412 122	Ф	0.520.020	ф	47 244 561	ф	20 417 260	Ф	207 522 252
as at December 31	\$	14,233,757	\$	120,585,604	\$	67,413,132	\$	9,530,930	<u>\$</u>	47,344,561	\$	28,415,269	\$	287,523,253
At December 31, 2019														
Cost	\$	14,233,757	\$	208,869,510	\$	275,816,855	\$	39,326,807	\$	160,547,139	\$	28,415,269	\$	727,209,337
Accumulated depreciation														
and impairment			(	88,283,906)	(	208,403,723)		29,795,877)	(	113,202,578)			(\$	439,686,084)
	\$	14,233,757	\$	120,585,604	\$	67,413,132	\$	9,530,930	\$	47,344,561	\$	28,415,269	\$	287,523,253

Details of property, plant and equipment pledged as collateral are provided in Note 8.

# (10) Leasing arrangements—lessee

- A. The Group leases various assets including land, land use right, buildings, transportation equipment and other equipment. Except for contracts of land use right which cover periods of 50 years, other rental contracts are typically made for periods of 1 to 20 years. Lease terms are negotiated on an individual basis and contain a wide range of different terms and conditions. The lease agreements do not impose covenants, but leased assets may not be used as security for borrowing purposes.
- B. Short-term leases with a lease term of 12 months, including dormitories, business vehicles and office.
- C. The carrying amount of right-of-use assets and the depreciation charge are as follows:

	Dec	ember 31, 2020	Dece	ember 31, 2019		
	Ca	rrying amount	Car	rrying amount		
Land and land use right	\$	18,525,528	\$	21,248,308		
Buildings		25,881,653		23,633,305		
Other equipment		1,861,504		1,878,727		
	\$ 46,268,685		\$	46,760,340		
		Years ended	December 31,			
		2020	2019			
	Dep	reciation charge	Depr	reciation charge		
Land and land use right	\$	821,887	\$	2,372,018		
Buildings		8,194,638		5,731,167		
Other equipment		404,361		292,403		
	\$	9,420,886	\$	8,395,588		

- D. For the years ended December 31, 2020 and 2019, the additions to right-of-use assets were \$16,428,979 and \$11,422,804, respectively.
- E. The information on income and expense accounts relating to lease contracts is as follows:

	Years ended December 31,							
		2020		2019				
Items affecting profit or loss								
Interest expense on lease liabilities	\$	1,193,246	\$	1,174,008				
Expense on short-term lease contracts	\$	4,084,492	\$	3,385,617				

F. For the years ended December 31, 2020 and 2019, the Group's total cash outflow for leases were \$14,077,260 and \$9,741,334, respectively.

# (11) <u>Leasing arrangements – lessor</u>

A. The Group mainly leases machinery and equipment. Rental contracts are typically made for 5 years.

B. The maturity analysis of the undiscounted lease payments in the finance lease is as follows:

	Dece	mber 31, 2020	Dece	mber 31, 2019
No later than one year	\$	469,917	\$	496,589
Later than one year but not later than				
five years		1,517,607		1,941,955
•	\$	1,987,524	\$	2,438,544

C. Reconciliation of the undiscounted lease payments and the net investment in the finance lease is provided as follows:

		December 3	1, 2020
		Current	Non-current
Undiscounted lease payments	\$	467,917 \$	1,517,607
Unearned finance income	(	8,636) (	58,441)
Net investment in lease	\$	459,281 \$	1,459,166
		December 3	1, 2019
		Current	Non-current
Undiscounted lease payments	\$	496,589 \$	1,941,955
Unearned finance income	(	27,548) (	69,638)
Net investment in lease	\$	469,041 \$	1,872,317

The net investment in the financial lease is shown as "other receivable" and "other non-current asset", respectively.

# (12) <u>Investment property</u>

	ngs		
	2020		2019
\$	8,015,199	\$	4,129,588
(	3,595,287)	(	1,605,625)
\$	4,419,912	\$	2,523,963
	_		
\$	4,419,912	\$	2,523,963
	7,411,747		418,901
	-		2,047,982
(	737,696) (	(	272,910)
(	10,690)	(	298,024)
\$	11,083,273	\$	4,419,912
\$	15,528,707	\$	8,015,199
(	4,445,434) (	(	3,595,287)
\$	11,083,273	\$	4,419,912
	\$ \$ ( ( <u>\$</u>	\$ 8,015,199 ( 3,595,287) \$ 4,419,912 \$ 4,419,912 7,411,747 ( 737,696) ( 10,690) \$ 11,083,273 \$ 15,528,707 ( 4,445,434)	\$ 8,015,199 \$ ( 3,595,287) ( \$ 4,419,912 \$ \$ 7,411,747 \$ ( 737,696) ( 10,690) ( \$ 11,083,273 \$ \$ \$ 15,528,707 \$ ( 4,445,434) (

A. Rental income from the lease of the investment property and direct operating expenses arising

from the investment property are shown below:

	Years ended December 31,						
		2020		2019			
Rental income from the lease of the							
investment property	\$	894,888	\$	548,677			
Direct operating expenses arising from							
the investment property that generated							
rental income for the year	\$	737,696	\$	272,910			

- B. The Group assesses the recoverable amounts of those assets where there is an indication that they are impaired. There was no impairment loss during the years ended December 31, 2020 and 2019.
- C. The fair value of the investment property held by the Group as at December 31, 2020 and 2019 was \$28,531,066 and \$5,045,896, respectively, which was revalued by independent appraisers. The valuation is based on latest market price of similar investment property in the same area and condition which is categorized within Level 3 in the fair value hierarchy.

# (13) <u>Intangible assets</u>

							20	20							
								I	Developed	T	echnology	(	Customer		
At January 1	Goodwill	Conc	ession	P	atents	T	rademarks	t	echnology	i	n progress	re	lationships		Total
Cost	\$ 17,880,17	5 \$ 14,	169,255	\$ 4	4,805,694	\$	9,721,511	\$	4,239,016	\$	-	\$	1,744,836	\$	52,560,487
Accumulated amortization															
and impairment	(2,473,63	1) (3,	810,083) (	2	2,911,823)	(	305,822)	(	1,468,219)			(	210,553)	(	11,180,134)
	\$ 15,406,54	\$ 10,	359,172	\$ 1	1,893,871	\$	9,415,689	\$	2,770,797	\$		\$	1,534,283	\$	41,380,353
Opening net book amount															
as at January 1 Acquired through	\$ 15,406,54	\$ 10,	359,172	\$ 1	1,893,871	\$	9,415,689	\$	2,770,797	\$	-	\$	1,534,283	\$	41,380,353
business combinations		_	_		142,697		-		-		6,360,000		-		6,502,697
Additions		-	412,000		26,487		102,763		-		-		-		541,250
Amortization charge		- (	909,487) (		352,563)	(	236,257)	(	641,298)		-	(	162,968)	(	2,302,573)
Purchase price allocation	187,71	2	-		-		-		-		-		-		187,712
Net exchange differences	(677,35	3)			332,454)	(	353,268)	(	115,411)			(	70,865)	(	1,549,356)
Closing net book amount as at December 31	\$ 14,916,89	<u>\$ 9,</u>	861,685	\$ 1	1,378,038	\$	8,928,927	\$	2,014,088	\$	6,360,000	\$	1,300,450	\$	44,760,083
At December 31															
Cost	\$ 17,266,76	\$ 14,	581,255	\$ 4	4,323,547	\$	9,447,950	\$	4,026,924	\$	6,360,000	\$	1,657,536	\$	57,663,976
Accumulated amortization															
and impairment	(2,349,86	9) (4,	719,570) (	2	2,945,509)	(	519,023)	(	2,012,836)			(	357,086)	(	12,903,893)
	\$ 14,916,89	\$ 9,	861,685	\$ 1	1,378,038	\$	8,928,927	\$	2,014,088	\$	6,360,000	\$	1,300,450	\$	44,760,083

								2017					
At January 1		Goodwill	(	Concession		Patents	Т	Frademarks		Developed technology	r	Customer relationships	Total
Cost	\$	17,491,247	\$		\$	4,903,625	\$	7,683,529	\$	4,343,649	\$	1,787,904 \$	36,209,954
Accumulated amortization		, ,				, ,		, ,		, ,		, , ,	, ,
and impairment	(	2,440,238)			(	2,563,462)	<u> </u>	72,280)	(	760,559)	(	16,390) (	5,852,929)
	\$	15,051,009	\$		\$	2,340,163	\$	7,611,249	\$	3,583,090	\$	1,771,514 \$	30,357,025
Opening net book amount													
as at January 1	\$	15,051,009	\$	-	\$	2,340,163	\$	7,611,249	\$	3,583,090	\$	1,771,514 \$	30,357,025
Acquired through													
business combinations		861,693		10,460,762		-		2,221,851		-		_	13,544,306
Additions		-		-		21,261		10		-		-	21,271
Amortization charge		-	(	101,590)	(	423,090)		241,865)	(	705,269)	(	200,594) (	1,672,408)
Impairment loss	(	95,037)		-		-		-	(	43,233)		- (	138,270)
Net exchange differences	(	411,124)		<u> </u>	(	44,463)		175,556)	(	63,791)	(	36,637) (	731,571)
Closing net book amount													
as at December 31	\$	15,406,541	\$	10,359,172	\$	1,893,871	\$	9,415,689	\$	2,770,797	\$	1,534,283 \$	41,380,353
At December 31													
Cost	\$	17,880,175	\$	14,169,255	\$	4,805,694	\$	9,721,511	\$	4,239,016	\$	1,744,836 \$	52,560,487
Accumulated amortization													
and impairment	(	2,473,634)	(	3,810,083)	(	2,911,823)	<u>(\$</u>	305,822)	(\$	1,468,219)	(	210,553) (	11,180,134)
-	\$	15,406,541	\$	10,359,172	\$	1,893,871	\$	9,415,689	\$	2,770,797	\$	1,534,283 \$	41,380,353

# A. Impairment assessment for goodwill of Belkin International Inc.

The Group acquired Belkin International Inc. (referred herein as "Belkin") which generated goodwill of \$13,563,157. Impairment assessment of goodwill is allocated to the Belkin's CGU. The recoverable amount of the CGU relating to the goodwill arising from acquisition of Belkin was determined based on value-in-use calculation. The calculation uses projected cash flows based on financial budgets for the next five-year period.

Management determined budgeted gross margin based on past performance and their expectations of market development. The weighted average growth rates used are consistent with the projection included in industry reports. Cash flows beyond the five-year period are extrapolated using the estimated growth rates. As of December 31, 2020, pre tax discount rate is 16.5%.

Based on previous assessment, there is no impairment loss on goodwill as of December 31, 2020.

### B. The details of amortization are as follows:

		Years ended	December 31,			
		2020		2019		
Operating costs	\$	2,302,573	\$	1,672,408		
(14) Other non-current assets						
	Dece	ember 31, 2020	Dece	ember 31, 2019		
Utility duct access	\$	913,198	\$	1,095,837		
Computer software cost		2,369,522		2,713,429		
Refundable deposits		2,483,407		2,737,880		
Assets recognized for incremental costs						
of obtaining contract with customers		2,146,582		2,081,358		
Prepayments for equipment		1,748,399		704,407		
Others		6,073,563		6,502,388		
	\$	15,734,671	\$	15,835,299		

A. Refundable deposits mainly pertain to deposits for the lease of office buildings and data centers as well as bid bond for 1800MHz, 3.5GHz and 28GHz spectrum. The Company participated in the National Communications Commission's mobile broadband auction of 2019 for the bidding of 1800MHz, 3.5GHz and 28GHz spectrum, and paid the bid bond amounting to \$1,000,000 in September 2019 which was refunded later in March 2020.

### B. Utility duct access

A subsidiary of the Company, Asia Pacific Telecom Co., Ltd. ("Asia Pacific"), entered into a use of assets contract with Taiwan Railways Administration ("TRA") in January 2001. According to the contract, TRA provides the right to use 50% of the capacity of optical fiber duct (30 cm width), which was along the same path on both of the rails for 25 years since the Ministry of Transportation and Communication issued the 3G license. Under the contract, Asia Pacific should pay \$8,425,569 as compensation for the 25-year use right to TRA, and both parties agreed that TRA can use the compensation of \$8,000,000 as capital to invest in Asia Pacific. Under the

contract, Asia Pacific should pay \$100,000 per year to TRA for 25 years as compensation of the use right, and TRA will no longer allow other telecom companies to use the optical fiber ducts; if any, Asia Pacific can deduct the payment based on the percentage that the other telecom companies used.

# C. Incremental costs of obtaining a contract

A subsidiary of the Company, Asia Pacific Telecom Co., Ltd., recognizes the incremental costs (mainly comprised of sales commissions) of obtaining a contract with a customer as an asset if the Group expects to recover those costs. The recognized asset is amortised on a systematic basis that is consistent with the transfers to the customer of the goods or services to which the asset relates. The Group recognized amortised costs of \$1,858,896 and \$192,403 in profit or loss for the years ended December 31, 2020 and 2019.

D. Details of other non-current assets pledged as collateral are provided in Note 8.

### (15) Short-term notes and bills payable

	Dece	ember 31, 2020	Dece	December 31, 2019	
Commercial paper	\$	39,139,779	\$	30,590,067	
Less: Unamortized discount	(	37,886)	(	61,771)	
	\$	39,101,893	\$	30,528,296	
Interest rates per annum	0.4	98%~1.238%	0.7	18%~1.438%	

### (16) Short-term loans

Type of loans	December 31, 2020	Interest rate range	Collateral
Bank loans			
Credit loans	\$ 446,422,100	0.08%~8%	None
Type of loans	December 31, 2019	Interest rate range	Collateral
1 ype of loans	December 31, 2017	interest rate range	- Conatciai
Bank loans	<u>December 31, 2017</u>	interest rate range	Conaterar

The Group has signed an agreement to offset financial assets and liabilities with financial institutions. The agreement meets the offsetting criteria of IAS 32, whereby the financial assets and liabilities are offset and reported in the net amount in the balance sheet. Details of the offset as of December 31, 2020 and 2019 are as follows:

December 31, 2020								
	Gross amount of	Net amount of						
	recognized	recognized financial	financial assets and					
	financial assets	assets and liabilities offset	liabilities presented					
Description	and liabilities	in the balance sheet	in the balance sheet					
Bank deposits and loans	\$ 1,259,254,404	\$ 1,259,254,404	\$ -					

December 31, 2019

	December 31, 2019							
	Gross amount of		ross amount of	Net amount of financial assets and				
	recognized	recognized financial						
	financial assets	assets	and liabilities offset	t liabilities presented				
Description	and liabilities	in tl	he balance sheet	in the balance sheet				
Bank deposits and loans	\$ 1,424,606,382	\$	1,424,606,382	\$ -				
(17) Other payables								
		Dec	ember 31, 2020	December 31, 2019				
Awards and salaries payable	e	\$	54,865,333	\$ 50,765,551				
Accrued interest payable			11,989,073	28,568,433				
Employees' bonuses payabl	e		20,510,641	17,584,644				
Payables for equipment			22,979,363	22,418,721				
Consumption goods expens	e payable							
(including indirect materia	ls)		12,695,792	10,509,888				
Royalty fees payable			6,186,346	7,206,087				
Tax payable			6,074,678	6,152,745				
Restricted stock repurchase	obligation		3,436,024	4,052,806				
Others			81,439,965	70,473,854				
		\$	220,177,215	\$ 217,732,729				

A subsidiary of the Company, Foxconn Industrial Internet Co., Ltd., issued employees' restricted shares in 2019. Employees have to pay to acquire those stocks, and if employees resign during the vesting period, they must return the stocks to the Group and the Group must refund payments made on the stocks. The Group recognizes the payments from the employees who are expected to resign during the vesting period as liabilities at the grant date.

# (18) Other current liabilities

	December 31, 2020		December 31, 2019	
Receipts in advance of payments for				
equipment on behalf of others	\$	17,510,796	\$	8,218,433
Contract liabilities - advance payment		17,761,388		18,231,021
Contract liabilities - deferred income		7,451,145		6,922,868
Bonds payable maturing within one year		42,231,956		38,546,364
Long-term loans maturing within one year		14,718,255		14,553,911
Others		5,799,671		5,404,263
	\$	105,473,211	\$	91,876,860

### (19) Bonds payable

	December 31, 2020		ecember 31, 2019
Convertible bonds payable	\$	14,778,442 \$	16,596,000
Add: Premium on bonds payable		7,500	7,500
Less: Discount on bonds payable	(	442,599) (	752,592)
		14,343,343	15,850,908
Corporate bonds payable		130,400,000	124,450,000
Foreign unsecured corporate bonds		99,180,176	73,750,800
		243,923,519	214,051,708
Less: Current portion (shown as "other			
current liabilities")	(	42,231,956) (	38,546,364)
	\$	201,691,563 \$	175,505,344

### A. First overseas convertible bond issue of 2017

- (a) The Company issued the first overseas unsecured convertible bonds totaling USD 500 million with the approval of the competent authority on August 22, 2017. The bonds carry zero coupon rate over five years. The circulation period is from November 6, 2017 to November 6, 2022.
- (b) The conversion price is adjusted in line with the model specified in the conversion rules. As of December 31, 2020, there has not been any converted common stock at the conversion price of NT\$157.135 (using the exchange rate of 1 USD: 30.192 TWD) which was adjusted by the Company on July 31, 2020 based on the conversion rules of the first overseas convertible bond issue of 2017.
- (c) In accordance with the conversion rules, if the convertible bond is purchased (including purchased from the secondary market), early redeemed, or repaid at maturity by the Company, or if the convertible bond is converted into common stocks or redeemed by the bondholder, the bond is to be retired and will not be reissued.
- (d) In accordance with the conversion rules, the rights and obligations of common stocks converted are the same as the outstanding ones previously subscribed.
- (e) The conversion options for the first overseas convertible bond issue of 2017 are separated from the liabilities and recorded as 'capital surplus share options' amounting to \$1,099,253.
- (f) In accordance with the conversion rules, bondholders have the right to request the Company to redeem any bonds at the price of the bonds' par value upon three years from the issue date. On November 6, 2020, bondholders requested to redeem bonds totaling \$1,817,558 (USD 60,200 thousand).

### B. First unsecured convertible bond issue of 2018

(a) ShunSin Technology Holdings Limited, a subsidiary of the Company, issued the first unsecured convertible bonds totaling \$1,500 million with the approval of the competent authority on January 10, 2018. The bonds carry zero coupon rate over five years. The

- circulation period is from February 12, 2018 to February 12, 2023.
- (b) The conversion price is NT\$171.3 after adjusting in line with the model specified in the conversion rules.
- (c) As the bondholders have the right to request the Company to redeem the bond at the price of the bond's par value after three years from the bonds' issue date (February 12, 2021 is the selling base day of the bondholders), the subsidiary, ShunSin Technology Holdings Limited, needs to redeem the bonds at par value, therefore the corporate bonds payable and the financial assets and liabilities at fair value through profit or loss-non-current were reclassified into other current liabilities. Nevertheless, the bonds payable is not required to be fully paid off within one year.
- (d) In accordance with the conversion rules, bondholders have the right to request the Company to redeem the bonds at the price of the bonds' par value after three years from the bonds' issue date. On February 12, 2021, no bondholder has requested to redeem the bonds.
- (e) The conversion options of the bonds were separated from liabilities and recognized respectively as equity and liabilities at its issuance as follows:

Convertible bonds' present value at compound interest	\$ 1,357,350
Embedded derivatives (i.e. put options and redemption rights)	13,650
Components of equity at issuance	 129,000
	\$ 1,500,000

(f) The details of financial asset (liabilities) at fair value through profit or loss are as follows.

	December 31, 2020		December 31, 2019		
Embedded derivatives (i.e. put options and redemption rights)	\$	2,250	(\$	22,800)	
Valuation gain		300		25,050	
	\$	2,550	\$	2,250	

C. For details of principal, interest rate, maturity and other information of corporate bonds payable and foreign unsecured corporate bonds, please refer to Table 10.

# (20) Long-term loans

· <del></del>		Interest		
Institution	Loan period	rate	Collateral	December 31, 2020
Long-term loans				
Mizuho Corporate Bank	2019/03/19~	0.9952%~		
Ltd., etc. syndicated loan	2022/02/26	1.0452%	None	\$ 16,376,000
Mizuho Corporate Bank	2020/11/21~			
Ltd., etc. syndicated loan	2025/11/25	0.4800%	None	4,552,600
	2011/11/30~			
First Commercial Bank	2030/11/30	1.2791%	Yes	2,022,857
	2013/09/06~			
First Commercial Bank	2033/09/06	1.4905%	Yes	1,147,355
	2015/04/09~			
First Commercial Bank	2022/03/10	1.5433%	None	1,929
The Shanghai Commercial	2013/6/17~			
& Savings Bank, Ltd.	2028/04/15	1.6700%	Yes	11,400
	2019/01/29~			
Jincheng Bank Company Limited	2022/01/25	9.1000%	Yes	322,240
Jih Sun International	2019/11/25~			
Bank Ltd.	2022/11/25	1.0300%	None	1,000,000
Agricultural Bank of	2017/5/23~	4.4100%~		
China Limited	2027/12/26	4.900%	None	6,549,138
	2019/12/16~			
Taiwan Cooperative Bank	2024/12/16	1.5000%	None	8,737
SG Equipment Finance	2017/11/09~			
Czech Republic s.r.o.	2022/08/15	3.4700%	Yes	2,404
ChinaTrust Commercial Bank	2020/10/29~			
Ltd., etc. syndicated loan	2022/12/26	1.8499%	None	840,000
Other loan				
China Bills Finance				
Corporation etc.	2018/8/22~	1.038%~	None	
syndicated loan	2021/08/21	1.046%		13,500,000
				46,334,660
Less: Current portion				( 14,718,255)
Administration fee of syndic		( 12,555)		
Unamortized discount				( 10,653)
				\$ 31,593,197

		Interest		
Institution	Loan period	rate	<b>Collateral</b>	December 31, 2019
Long-term loans				
Mizuho Corporate Bank	2019/03/19~	2.7048%~		
Ltd., etc. syndicated loan	2022/02/26	2.7600%	None	\$ 17,238,500
Mizuho Corporate Bank	2015/11/30~			
Ltd., etc. syndicated loan	2020/11/30	0.4800%	None	5,038,500
	2017/05/17~			
Citi Bank	2020/05/17	0.5500%	None	2,760,000
ING Bank, N.V. etc.	2013/01/07~			
syndicated loan	2020/07/29	1.7900%	None	142,035
First Commercial Bank	2011/11/30~			
	2030/11/30	1.5433%	Yes	2,142,857
First Commercial Bank	2013/09/06~			
	2033/09/06	1.7548%	Yes	1,235,613
First Commercial Bank	2015/04/09~			
	2022/04/09	1.8076%	None	3,472
The Shanghai Commercial	2013/6/17~	1.9900%~		
& Savings Bank, Ltd.	2028/04/15	2.2000%	Yes	14,782
	2019/01/29~			
Jincheng Bank Company Limited	2022/01/25	9.1000%	Yes	361,628
Jih Sun International	2019/11/25~	1.00000		4 000 000
Bank Ltd.	2022/11/25	1.0300%	None	1,000,000
Agricultural Bank of	2017/5/23~	4.4100%~		
China Limited	2027/12/26	4.900%	None	6,332,503
	2019/12/16~	1 65000/	<b>N</b> T	1.000
Taiwan Cooperative Bank	2024/12/16	1.6500%	None	1,000
Other loan				
China Bills Finance Corporation	2017/12/25~	1.038%~	None	
etc. syndicated loan	2020/4/25	1.046%		19,900,000
Others			None	6,081
				56,176,971
Less: Current portion				( 14,553,911)
Administration fee of syndic		( 24,709)		
Unamortized discount				( 22,099)
				\$ 41,576,252

A. Throughout the term of Mizuho Corporate Bank Ltd., JihSun International Commercial Bank Co., Ltd., ING Bank, N.V., First Commercial Bank, Citibank Ltd. and ChinaTrust Commercial Bank Ltd., etc. syndicated long-term loan agreement, the Group shall maintain certain financial ratios including current ratio, net debt to tangible assets and interest coverage ratio, to be tested semi-annually and annually on consolidated basis.

B. Details of long-term loans pledged as collateral are provided in Note 8.

### (21) Pensions

# A. Defined benefit plans

- (a) The Company has a defined benefit pension plan in accordance with the Labor Standards Law, covering all regular employees' service years prior to the enforcement of the Labor Pension Act on July 1, 2005 and service years thereafter of employees who chose to continue to be subject to the pension mechanism under the Law. Under the defined benefit pension plan, two units are accrued for each year of service for the first 15 years and one unit for each additional year thereafter, subject to a maximum of 45 units. Pension benefits are based on the number of units accrued and the average monthly salaries and wages of the last 6 months prior to retirement. The Company contributes monthly an amount equal to 2% of the employees' monthly salaries and wages to the retirement fund deposited with Bank of Taiwan, the trustee, under the name of the independent retirement fund committee. Also, the Company would assess the balance in the aforementioned labor pension reserve account by December 31, every year. If the account balance is insufficient to pay the pension calculated by the aforementioned method to the employees expected to qualify for retirement in the following year, the Company will make contributions for the deficit by next March.
- (b) The amounts recognized in the balance sheet are as follows (shown as "other non-current liabilities"):

	Dec	ember 31, 2020	Dec	ember 31, 2019
Present value of defined benefit obligations	\$	1,944,761	\$	1,954,134
Fair value of plan assets	(	543,215)	(	566,295)
Net defined benefit liability	\$	1,401,546	\$	1,387,839

# (c) Movements in net defined benefit liabilities are as follows:

	2020							
	def	sent value of fined benefit obligations	Fair value of plan assets			Net defined benefit liability		
At January 1	\$	1,954,134	\$	566,295	\$	1,387,839		
Current service cost		8,223		-		8,223		
Interest income		-		4,530	(	4,530)		
Interest expense		15,633		_	_	15,633		
		1,977,990		570,825		1,407,165		
Remeasurements:								
Return on plan assets (excluding amounts included in interest income or								
expense)		-		21,537	(	21,537)		
Change in financial								
assumptions		94,390		-		94,390		
Experience adjustments	(	25,227)			(_	25,227)		
		69,163		21,537	_	47,626		
Pension fund contribution		-		15,947	(	15,947)		
Paid pension	(	102,392)	(	65,094)	(_	37,298)		
At December 31	\$	1,944,761	\$	543,215	\$	1,401,546		

	2019						
	Present value of defined benefit obligations		Fair value of plan assets			Net defined benefit liability	
At January 1	\$	2,085,143	\$	651,298	9	\$ 1,433,845	
Current service cost		10,865		-		10,865	
Interest income		-		7,165	(	7,165)	
Interest expense		22,937			_	22,937	
		2,118,945		658,463	_	1,460,482	
Remeasurements:							
Return on plan assets (excluding amounts included in interest income or							
expense)		-		23,659	(	23,659)	
Change in financial							
assumptions		73,724		-		73,724	
Experience adjustments	(	42,661)		_	(	42,661)	
		31,063		23,659		7,404	
Pension fund contribution		-		17,929	(	17,929)	
Paid pension	(	195,874)	(	133,756)	(	62,118)	
At December 31	\$	1,954,134	\$	566,295	9	\$ 1,387,839	

- (d) The Bank of Taiwan was commissioned to manage the Fund of the Company's defined benefit pension plan in accordance with the Fund's annual investment and utilisation plan and the "Regulations for Revenues, Expenditures, Safeguard and Utilisation of the Labor Retirement Fund" (Article 6: The scope of utilisation for the Fund includes deposit in domestic or foreign financial institutions, investment in domestic or foreign listed, over-the-counter, or private placement equity securities, investment in domestic or foreign real estate securitization products, etc.). With regard to the utilisation of the Fund, its minimum earnings in the annual distributions on the final financial statements shall be no less than the earnings attainable from the amounts accrued from two-year time deposits with the interest rates offered by local banks. If the earnings is less than aforementioned rates, government shall make payment for the deficit after being authorized by the Regulator. The Company has no right to participate in managing and operating that fund and hence the Company is unable to disclose the classification of plan assets fair value in accordance with IAS 19 paragraph 142. The composition of fair value of plan assets as of December 31, 2020 and 2019 is given in the Annual Labor Retirement Fund Utilisation Report announced by the government.
- (e) The principal actuarial assumptions used were as follows:

	2020	2019
Discount rate	0.4%	0.80%
Future salary increases	3.5%	3.50%

Assumptions regarding future mortality experience are set based on actuarial advice in accordance with published statistics and experience in each territory.

Because the main actuarial assumption changed, the present value of defined benefit obligation is affected. The analysis was as follows:

		Discount rate				Future salary increases			
	_	ncrease 0.25%	Decrease 0.25%				_	Decrease 0.25%	
<u>December 31, 2020</u>									
Effect on present value of defined benefit obligation	( <u>\$</u>	59,721)	\$	62,244	<u>\$</u>	55,505	( <u>\$</u>	53,680)	
<u>December 31, 2019</u>									
Effect on present value of defined benefit obligation	(\$	61,696)	\$	64,388	\$	57,843	(\$	55,861)	

The sensitivity analysis above is based on one assumption which changed while the other conditions remain unchanged. In practice, more than one assumption may change all at once. The method of analysing sensitivity and the method of calculating net pension liability in the balance sheet are the same.

The methods and types of assumptions used in preparing the sensitivity analysis did not change compared to the previous period

- (g) Expected contributions to the defined benefit pension plans of the Group for the year ending December 31, 2021 amount to \$15,845.
- (h) As of December 31, 2020, the weighted average duration of the retirement plan is 13 years

### B. Defined contribution plans

- (a) Effective July 1, 2005, the Company and its domestic subsidiaries have established a defined contribution pension plan (the "New Plan") under the Labor Pension Act (the "Act"), covering all regular employees with R.O.C. nationality. Under the New Plan, the Company and its domestic subsidiaries contribute monthly an amount based on 6% of the employees' monthly salaries and wages to the employees' individual pension accounts at the Bureau of Labor Insurance. The benefits accrued are paid monthly or in lump sum upon termination of employment.
- (b) The subsidiaries in mainland China have defined contribution pension plans and contribute an amount monthly based on 8%~9% of employees' monthly salaries and wages to an independent fund administered by a government agency. The plan is administered by the government of mainland China. Other than the monthly contributions, the Group does not have further pension liabilities.
- (c) The pension costs under the defined contribution pension plans of the Group for the years ended December 31, 2020 and 2019 were \$10,737,739 and \$15,145,169, respectively. As a result of the coronavirus pandemic in China in early 2020, the local government reduced by

half the pension insurance for a period of six months from February 2020.

### (22) Share-based payment

As of December 31, 2020 and 2019, the share-based payment transactions of Foxconn Interconnect Limited and Foxconn Industrial Internet Co., Ltd., subsidiaries of the Company, are set forth below:

		Quantity	Vesting
Type of arrangement	Grant date	granted	conditions
Senior management share grant plan	January 1, 2015	349,440,000	Note (1)
Employee restricted shares plans	January 1, 2016	65,624,000	Note (2)
Restricted share plan	December 6, 2017	259,240,433	Note (3)
"	April 30, 2019	149,183,352	Note (3)
"	September 11, 2019	10,348,325	Note (3)
"	December 31, 2019	18,881,226	Note (3)
Employee stock options	April 30, 2019	25,947,021	Note (4)
"	September 11, 2019	473,000	Note (4)
"	December 31, 2019	6,013,755	Note (4)
Share award scheme	June, 2018	2,874,000	Note (5)
"	August, 2019	2,983,000	Note (5)
"	November and December, 2020	6,483,000	Note (5)
Employee stock options	December 28, 2018	41,763,000	Note (6)

- Note 1: Grantees do not need to pay to acquire those shares. Issuance of shares is based on grantees' service periods. Shares will be vested from March 31, 2017 in accordance with the number of the grantees' shares at 9% in each quarter of 2017, 3% in each quarter of 2018 and 3.25% in each quarter from 2019 to 2022. Such vesting schedule was subsequently revised by the Company in May 2017, under which the shares will be vested from March 31, 2018 in accordance with the number of the grantees' shares at 12% in each quarter of 2018 and 3.25% in each quarter from 2019 to 2022.
- Note 2: Grantees do not need to pay to acquire those shares. Issuance of shares is based on grantees' service periods and certain performance indicators. Shares will be vested from December 31, 2016 in accordance with the number of the grantees' shares on every December 31 at 25% over the 4-year period, subject to performance related adjustment.
- Note 3: The employees can only exercise the rights after fulfilling the stipulated term of service under the limited partnership agreement. The difference between the fair value of the equity instrument and the consideration paid by the employee to acquire the instrument is amortised over a service period of 3 to 5 years starting from the grant date.
- Note 4: From the date of grant that exercises issue annually in five years, each issue exercises 20% equally.
- Note 5: Vested immediately.
- Note 6: Vesting period is over 1 to 4 years starting from grant date which was December 28, 2018.
- A. Senior management share grant plan-Foxconn Interconnect Technology Limited

The weighted average fair value of shares granted under this plan determined using the H-model was USD 0.25 per share. The significant inputs into the model were weighted average cost of

capital of 13.4%, perpetuity growth rate of 3%, discount for lack of marketability of 20% and control premium of 20%. The volatility is measured at the standard deviation of continuously compounded share returns based on statistical analysis of daily share prices of comparable companies in the market. For the years ended December 31, 2020 and 2019, expenses incurred on senior management share grant plan were \$129,724 (USD4,390 thousand) and \$205,459 (USD6,647 thousand), respectively.

# B. Employees' share restricted share plan-Foxconn Interconnect Technology Limited

The weighted average fair value of shares granted determined using the market approach was USD0.375 per share. The significant input applied in this approach was price/earnings ratio of 13.5. For the years ended December 31, 2020 and 2019, expenses incurred on employees' restricted share plan were \$0 (USD0) and a reversal of \$11,591 (USD375 thousand), respectively.

### C. Restricted share plan-Foxconn Industrial Internet Co., Ltd

The fair value of shares granted was RMB3,873,301 thousand. For the years ended December 31, 2020 and 2019, expenses incurred on restricted share plan were \$3,894,434 (RMB909,532 thousand) and \$3,191,075 (RMB712,962 thousand), respectively.

# D. Employee stock options-Foxconn Industrial Internet Co., Ltd

The increment of fair value related to the Options determined using the Black-Scholes model was RMB217,098 thousand. For the years ended December 31, 2020 and 2019, expenses incurred on employee stock options were \$274,570 (RMB64,125 thousand) and \$185,236 (RMB41,386 thousand), respectively.

# E. Share award scheme-Foxconn Interconnect Technology Limited

Existing shares of the Company will be purchased by an independent trustee of the share award scheme from the market out of cash contributed by the Group and be held in trust until such shares are awarded and vested in accordance with the provisions of the share award scheme from 2018. For the years ended December 31, 2020 and 2019, expenses incurred on share award scheme were \$63,096 (USD2,135 thousand) and \$123,578 (USD4,182 thousand), respectively.

### F. Employee stock options-Foxconn Interconnect Technology Limited

On December 28, 2018, the Company granted certain eligible employees an aggregated 41,763,000 share options at an exercise price of HKD3.422 per share and will be vested over 1-year to 4-year period. The share options granted are subject to performance related adjustment. The fair value of the options determined using the Black-Scholes model was \$185,091 (USD6,139 thousand), and the share-based payment expenses incurred under this transaction for the years ended December 31, 2020 and 2019 were \$41,991 (USD1,421 thousand) and \$115,665 (USD3,742 thousand), respectively.

#### (23) Other non-current liabilities

	Dece	ember 31, 2020	December 31, 2019		
Deferred government grants	\$	4,598,516	\$	3,040,714	
Reserve for retirement pension		1,460,160		1,443,836	
Contract liabilities-non-current		1,693,008		-	
Others		3,231,652		2,781,969	
	\$	10,983,336	\$	7,266,519	

#### (24) Provisions

			Dec	commissioning	5			
		Warranty		liabilities		Others		Total
At January 1, 2020	\$	2,707,812	\$	369,953	\$	17,481	\$	3,095,246
Provisions during the year		3,252,760		37,962		1,138		3,291,860
Used during the year	(	642,717)		-	(	9,334) (	(	652,051)
Unused amounts								
reversed	(	1,045,457)		-	(	1,248) (	(	1,046,705)
Exchange differences	(	143,918)		<u>-</u> _		(	(	143,918)
At December 31, 2020	\$	4,128,480	\$	407,915	\$	8,037	\$	4,544,432

# Analysis of total provisions:

	Dece	December 31, 2020		
Current	\$	4,136,517	\$	2,725,293
Non-current	\$	407,915	\$	369,953

- A. The Group provides warranties on 3C products sold. Provision for warranty is estimated based on historical warranty data of 3C products.
- B. In accordance with the applicable agreements or the law/regulation requirements, the Group bears dismantling, removing the asset and restoring the site obligations for certain base stations. Provision was recognized at the present value of costs which was estimated to be incurred for dismantling, removing the asset and restoring the site. The decommissioning activities are ongoing.

#### (25) Share capital – common stock

- A. As of December 31, 2020, the Company's authorised capital was \$180,000,000, consisting of 18 billion shares of ordinary stock, and the paid-in capital was \$138,629,906, consisting of 13,862,991 thousand shares with a par value of \$10 (in dollars) per share. All proceeds from shares issued have been collected.
- B. Pursuant to the resolution adopted at the stockholders' meeting held on June 1, 1999, and after obtaining approval from the SFC, the Company issued 25 million units of global depository receipts (GDRs) in Europe, Asia and the USA. The issuance amounted to USD 347,250 thousand, and the main terms and conditions of the GDRs are as follows:

#### (a) Voting

Holders of GDRs have no right to directly exercise voting rights or attend the Company's stockholders' meeting, except when a motion is on the election of directors or supervisors. A holder or holders together holding at least 51% of the GDRs outstanding at the relevant record date of the stockholders' meeting can instruct the Depositary to vote in the same direction in respect of one or more resolutions to be proposed at the meeting.

#### (b) Sale and withdrawal of GDRs

Under the current R.O.C. law, shares represented by the GDRs may be withdrawn by holders of GDRs commencing three months after the initial issue of GDRs. A holder of a GDR may, provided that the Company has delivered to the custodian physical share certificates in respect of the Deposited Shares, request the Depositary to sell or cause to be sold on behalf of such holder the shares represented by such GDRs.

#### (c) Dividends

GDR holders are entitled to receive dividends to the same extent as the holders of common stock.

(d) As of December 31, 2020, 94,433 thousand units of GDRs were outstanding, which represents 188,867 thousand shares of common stock.

#### C. Treasury stocks

The Company's subsidiary, Hon Jin International Investment Co., Ltd., acquired ordinary shares issued by the Company in 1998. As of December 31, 2020 and 2019, the subsidiary all owned a total of 1,483,078 shares. The original cost of treasury stocks was \$18,901, and the cost after capital reduction was \$15,194.

#### (26) Capital surplus

Pursuant to the R.O.C. Company Act, capital reserve arising from paid-in capital in excess of par value on issuance of common stocks and donations can be used to cover accumulated deficit or to issue new stocks or cash to shareholders in proportion to their share ownership, provided that the Company has no accumulated deficit. Further, the R.O.C. Securities and Exchange Act requires that the amount of capital reserve to be capitalized mentioned above should not exceed 10% of the paid-in capital each year. Capital reserve should not be used to cover accumulated deficit unless the legal reserve is insufficient.

			2020		
	Share premium	Changes in ownership interests in subsidiaries	Net change in equity of associates	Share option	Total
At January 1, 2020	\$ 88,501,031	\$ 99,189,558	\$ 10,593,529	\$ 1,099,253	\$199,383,371
Adjustments arising from changes in percentage of ownership in subsidiaries Changes in equity of associates	-	3,252,539	-	-	3,252,539
and joint ventures accounted for under the equity method	_	_	10,032	_	10,032
At December 31, 2020	\$ 88,501,031	\$102,442,097	\$ 10,603,561	\$ 1,099,253	\$202,645,942
110 2 000 mo 01 0 1, 20 20	1	, , , , , , , , , , , , , , , , , , , ,	2019	,,,,,,,,,,,,,,,,,,,,,,,,,,,,,,,,,,,,,,,	1 - 7 - 7-
		Changes in ownership	Net change		
	Share	interests in	in equity	Share	
	premium	subsidiaries	of associates	option	Total
At January 1, 2019	\$ 88,501,031	\$ 88,873,887	\$ 11,544,285	\$ 1,099,253	\$190,018,456
Adjustments arising from changes in percentage of ownership in subsidiaries	- -	10,315,671	-	-	10,315,671
Changes in equity of associates and joint ventures accounted for under the equity method	_	_	( 950,756)	_	( 950,756)
At December 31, 2019	\$ 88,501,031	\$ 99,189,558	\$ 10,593,529	\$ 1,099,253	\$199,383,371
At December 31, 2019	Ψ 00,501,051	Ψ 77,107,550	Ψ 10,575,527	Ψ 1,077,233	Ψ177,505,571

#### (27) Retained earnings

- A. The annual net income of the Company shall be appropriated in accordance with the priorities listed as follows:
  - (a) Recovering of losses;
  - (b) Appropriation of 10% for legal reserve.
  - (c) Appropriation or reversal of special reserve pursuant to applicable law or regulation.

As to the earnings available for appropriation to shareholders including accumulated unappropriated earnings and earnings available for appropriation this year, the board of directors is authorised to draft an appropriation plan in accordance with the dividend policy in Section D of the Articles of Incorporation.

The board of directors is authorised to distribute dividends and bonuses in whole or in part, which may be paid in cash after a resolution has been adopted by a majority vote at a meeting of the board of directors attended by two-thirds of the total number of directors.

The Company is currently at a developing stage. The Company's dividend distribution policy is subject to the Company's current and future investment environment, fund requirements, competition from local and abroad, and capital budgets, as well as taking into consideration the interests of shareholders and the long-term financial planning. Shareholder dividends are set

- aside on accumulated unappropriated earnings, which shall not be less than 15% of earnings available for appropriation for the year and cash dividends shall not be less 10% of total dividends.
- B. Except for covering accumulated deficit or issuing new stocks or cash to shareholders in proportion to their share ownership, the legal reserve shall not be used for any other purpose. The use of legal reserve for the issuance of stocks or cash to shareholders in proportion to their share ownership is permitted, provided that the balance of the reserve exceeds 25% of the Company's paid-in capital.
- C. In accordance with the regulations, the Company shall set aside special reserve from the debit balance on other equity items at the balance sheet date before distributing earnings. When debit balance on other equity items is reversed subsequently, the reversed amount could be included in the distributable earnings.
- D. The appropriations of 2020 earnings was proposed during the board meeting on March 30, 2021. The appropriation of 2019 earnings had been resolved at the shareholders' meeting on June 23, 2020. Details are summarized as follows:

		20		 20	19		
		Dividends per				Divid	ends per
		Amount	share (in o	dollars)	 Amount	share (	in dollars)
Legal reserve	\$	9,711,843	\$	-	\$ 11,530,874	\$	-
Special reserve	(	15,136,594)		-	42,141,793		-
Cash dividends		55,451,962		4.0	58,224,561		4.2
	\$	50,027,211	\$	4.0	\$ 111,897,228	\$	4.2

The information on distribution of earnings will be posted on the "Market Observation Post System" of the TSEC.

## (28) Other equity items

	Fin	ancial assets at				
	fair	value through		Currency		
	other comprehensive income		translation adjustments		Total	
At January 1, 2020	\$	11,437,746	(\$	113,889,466) (\$	,	102,451,720)
- Group		25,301,449	(	12,757,150)		12,544,299
- Associates		497,658		2,094,637		2,592,295
At December 31, 2020	\$	37,236,853	<u>(\$</u>	124,551,979) (\$		87,315,126)

	Fina	ancial assets at				
	fair	value through		Currency		
	other	comprehensive		translation		
		income		adjustments		Total
At January 1, 2019	\$	5,089,256	(\$	65,399,183)	(\$	60,309,927)
- Group		3,320,113	(	47,393,440)	(	44,073,327)
- Associates		3,028,377	(	1,096,843)		1,931,534
At December 31, 2019	\$	11,437,746	(\$	113,889,466)	(\$	102,451,720)

#### (29) Non-controlling interests

	Years ended December 31,						
At January 1		2020	2019				
		159,641,071	\$	120,555,419			
Share attributable to non-controlling interests:							
Gain for the year		12,530,780		16,876,352			
Currency translation difference	(	2,623,729)	(	3,873,096)			
Unrealised losses on investments in							
equity instruments measured at fair value							
through other comprehensive income	(	645,723)	(	144,618)			
Changes in non-controlling interest		7,966,634		26,227,014			
At December 31	\$	176,869,033	\$	159,641,071			

- A. Certain subsidiaries of the Group have issued employee share-based payment and new shares during 2020 and 2019. The Group has not purchased additional shares in proportion to its ownership and thus, the non-controlling interest of the Group increased by \$424,634 and \$3,091,260 and equity attributable to owners of the parent increased by \$3,252,539 and \$10,315,671 for the years ended December 31, 2020 and 2019, respectively.
- B. The main reason of the change in 2020 is because the Group established Foxtron Vehicle Technologies Co., Ltd. ("Foxtron Vehicle") together with Hua-Chuang Automobile Information Technical Center Co., Ltd., where the Group owned 51% equity interest in Foxtron Vehicle. The non-controlling interest of the Group increased by \$7,542,000 due to this transaction.
- C. The main reason of the change in 2019 is because the Group acquired the new shares issued by Asia Pacific Telecom Co., Ltd. (shown as "Asia Pacific") on November 21, 2019. After acquisition, the Group owned 40.74% equity interest in Asia Pacific. The non-controlling intertest of the Group increased by \$23,135,754 due to this transaction. Details are provided in Note 6(39).

# (30) Operating revenue

A. Disaggregation of revenue from contracts with customers

The Group derives revenue from the transfer of goods and services over time and at a point in time. Details of major product lines and geographical regions are provided in Note 14(5).

#### B. Contract assets and liabilities

The Group has recognized the following revenue-related contract liabilities:

	Dece	mber 31, 2020	Dec	ember 31, 2019	Ja	nuary 1, 2019
Contract liabilities						
(shown as "other current						
liabilities" and "other						
non-current liabilities")	\$	26,905,541	\$	25,153,889	\$	14,843,660

Revenue of \$19,321,686 and \$9,253,850 were recognized in 2020 and 2019, respectively which were included in the contract liability balance at the beginning of the year.

# C. Assets recognized from costs to obtaining a contract

Under IFRS 15, the incremental costs related to obtaining a telecommunication contract was recognized as an asset as the Group expects to recover these costs. For the details on incremental costs recognized during the year ended December 31, 2020, please refer to Note 6(14).

## (31) Interest income

	Years ended December 31,					
		2020		2019		
Interest income from bank deposits	\$	44,066,553	\$	73,481,514		
Interest income from current financial assets at amortised cost		3,867,799		2,337,822		
	\$	47,934,352	\$	75,819,336		
(32) Other income						
	Years ended December 31,					
		2020		2019		
Rental income		2,937,565		2,878,314		
Dividend income		4,891,042		6,423,484		
Government grants		1,241,388		2,679,066		
Other non-operating income		2,817,538		2,580,054		
	\$	11,887,533	\$	14,560,918		

## (33) Other gains and losses

	Years ended December 31,						
		2020	2019				
Net gain on financial assets and liabilities							
at fair value through profit or loss	\$	13,727,567 \$	10,996,109				
Loss on disposal of property, plant and							
equipment	(	873,283) (	837,950)				
Gain on disposal of investment		633,645	1,869,967				
Net currency exchange loss	(	1,671,581) (	4,509,384)				
Impairment loss	(	959,481) (	391,323)				
Other losses	(	3,542,402) (	1,559,969)				
	\$	7,314,465 \$	5,567,450				

## (34) Expenses by nature

Additional disclosures related to cost of sales and operating expenses are as follows:

	Years ended December 31,						
		2020		2019			
Product warranty costs	\$	36,411,836	\$	49,931,158			
Employee benefit expense		316,031,261		305,622,749			
Depreciation		60,952,265		65,144,046			
Amortisation		4,161,469		1,864,811			
	\$	417,556,831	\$	422,562,764			

## (35) Employee benefit expense

	Years ended December 31,			
		2020		2019
Wages and salaries	\$	276,615,237	\$	261,371,295
Share-based payment		4,403,815		3,831,801
Labor and health insurance fees		8,187,657		10,392,808
Pension costs		10,757,065		15,180,806
Other personnel expenses		16,067,487		14,846,039
	\$	316,031,261	\$	305,622,749

- A. In accordance with the Articles of Incorporation of the Company, a ratio of distributable profit of the current year, after covering accumulated losses, shall be distributed as employees' compensation. The ratio shall be between 5% and 7% for employees' compensation and 0% for directors' and supervisors' remuneration.
- B. For the years ended December 31, 2020 and 2019, employees' compensation was accrued at \$6,001,329 and \$6,350,593, respectively. The aforementioned amounts were recognized in salary expenses. The expenses recognized for 2020 and 2019 were both estimated and accrued based on 5% of profit of current year distributable.

For 2020, the employees' compensation resolved by the Board of Directors amounted to \$6,001,329 on March 30, 2021. The amount was the same as the amount recognized in the financial statements for the year ended December 31, 2020, and will be distributed in the form of cash.

Information about the appropriation of employees' compensation (bonus) and directors' and supervisors' remuneration by the Company as proposed by the Board of Directors and resolved by the stockholders will be posted in the "Market Observation Post System" at the website of the Taiwan Stock Exchange.

# (36) Financial costs

	Years ended December 31,			
		2020		2019
Interest expense:				
Bank borrowings	\$	36,124,258	\$	62,179,187
Corporate bonds		2,831,396		2,755,509
Interest expense from lease liability		1,193,246		1,174,008
Financing expense from accounts				
receivable factoring		168,113		491,992
	\$	40,317,013	\$	66,600,696

#### (37) Income tax

#### A. Income tax expense

(a) Components of income tax expense:

	Years ended December 31,				
		2020		2019	
Current tax:					
Current tax on profits for the year	\$	30,671,601	\$	29,083,236	
Tax on undistributed surplus earnings		422,473		1,876,967	
Adjustments in respect of prior years		744,825	(	408,665)	
Total current tax		31,838,899		30,551,538	
Deferred tax:					
Origination and reversal of temporary					
differences		188,548		2,043,859	
Impact of change in tax rate	(	880,800)	(	902,538)	
Total deferred tax	(	692,252)		1,141,321	
Income tax expense	\$	31,146,647	\$	31,692,859	

(b) The income taxes (charge)/credit relating to components of other comprehensive income are as follows:

	Years ended December 31,				
		2020		2019	
Remeasurement of defined benefit obligations	\$	9,525	\$	1,481	

B. Reconciliations between income tax expense and accounting profit.

	Years ended December 31,				
		2020	2019		
Tax calculated based on profit before tax and statutory tax rate	\$	44,820,354 \$	53,789,473		
Expenses disallowed by tax regulation	(	13,979,463) (	22,743,457)		
Prior year income tax underestimation (overestimation)		744,825 (	408,665)		
Tax on undistributed earnings		422,473	1,876,967		
Others	(	861,542) (	821,459)		
Income tax expense		31,146,647	31,692,859		
Change in deferred income tax	(	188,548) (	2,043,859)		
Impact of change in the tax rate		880,800	902,538		
Prior year income tax (underestimation)					
overestimation	(	744,825)	2,231,922		
Prepaid income tax	(	5,916,004) (	8,424,540)		
Income tax payable (receivable) for prior					
years		638,116 (	2,909,750)		
Others	(	1,811,868) (	2,917,881)		
Current income tax liability	\$	24,004,318 \$	18,531,289		

# C. Amounts of deferred tax assets or liabilities as a result of temporary differences are as follows:

			Ye	ears ended De	cem	ber 31, 2020		
	Recognized							
						in other		
			Re	ecognized in	co	mprehensive		
		January 1	pı	rofit or loss		income	D	ecember 31
Temporary differences:								
— Deferred tax assets:								
Reserve for inventory obsolescence and market price decline	\$	1,392,595	\$	661,334	\$	-	\$	2,053,929
Deferred revenue		1,366,424		8,461		-		1,374,885
Unrealised loss on financial instruments		177,600		81,285		-		258,885
Accrued expenses		1,727,478	(	17,293)		-		1,710,185
Difference between accounting and								
tax bases due to depreciation		1,841,610		78,080		-		1,919,690
Reserve for pension cost		278,064		3,004		9,525		290,593
Unused compensated absences		775,714	(	238,383)		-		537,331
Others		11,141,980		659,374			_	11,801,354
		18,701,465		1,235,862		9,525		19,946,852
— Deferred tax liabilities:								
Foreign investment income using								
equity method	(	4,378,792)	(	437,189)		-	(	4,815,981)
Unrealised exchange gain	(	459,505)	(	267,074)		-	(	726,579)
Interest income	(	3,711,661)		1,134,757		-	(	2,576,904)
Others	(_	9,711,551)	(	974,104)			(	10,685,655)
	(	18,261,509)	(	543,610)		<u>-</u>	(	18,805,119)
	\$	439,956	\$	692,252	\$	9,525	\$	1,141,733

			Ye	ears ended De	cember 31, 2019		
	Recognized						
	in other						
			Re	ecognized in	comprehensive		
	_	January 1	p:	rofit or loss	income	Г	December 31
Temporary differences:							
—Deferred tax assets:							
Reserve for inventory obsolescence							
and market price decline	\$	2,593,980	(\$	1,201,385)	\$ -	\$	1,392,595
Deferred revenue		1,452,329	(	85,905)	-		1,366,424
Unrealised loss on financial instruments		905,098	(	727,498)	-		177,600
Accrued expenses		1,903,523	(	176,045)	-		1,727,478
Difference between accounting and							
tax bases due to depreciation		4,028,238	•	2,186,628)	-		1,841,610
Reserve for pension cost		286,833	(	10,250)	1,481		278,064
Unused compensated absences		238,191		537,523	-		775,714
Others		4,821,112		6,320,868			11,141,980
		16,229,304		2,470,680	1,481	_	18,701,465
—Deferred tax liabilities:							
Foreign investment income using							
equity method	(	5,545,097)		1,166,305	-	(	4,378,792)
Unrealised exchange gain	(	258,631)	(	200,874)	-	(	459,505)
Interest income	(	2,896,500)	(	815,161)	-	(	3,711,661)
Unrealised gain on financial instruments	(	272,430)		272,430	-		=
Others	(_	5,676,850)	(	4,034,701)		(_	9,711,551)
	(	14,649,508)	(	3,612,001)		(_	18,261,509)
	\$	1,579,796	(\$	1,141,321)	\$ 1,481	\$	439,956

- D. The Company has not recognized taxable temporary differences associated with investment in subsidiaries as deferred tax liabilities. As of December 31, 2020 and 2019, the temporary differences unrecognized as deferred tax liabilities were \$1,120,928,606 and \$1,059,304,231, respectively.
- E. The Company's income tax returns through 2018 have been assessed and approved by the Tax Authority.
- F. The Company applied for and has been approved to repatriate funds overseas (including Mainland China) within the time limit in accordance with the "The Management, Utilization, and Taxation of Repatriated Offshore Funds Act" issued by R.O.C government. The tax rate for the fund repatriation is 8% for the first year and 10% for the second year. For exemption from taxation under the general income tax system, within 1 year after the repatriation of funds, the Company can apply with the Ministry of Economic Affairs to engage in substantive investment, and those who complete it within the time limit can enjoy a 50% tax refund.

# (38) Earnings per share

	Years ended December 31, 2020					
		number of ordinary	Ear	rnings		
	Amount	shares outstanding	per	share		
	after tax	(shares in thousands)	(in o	dollars)		
Basic earnings per share						
Profit attributable to ordinary shareholders						
of the parent	<u>\$ 101,794,807</u>	13,861,508	\$	7.34		
Diluted earnings per share						
Profit attributable to ordinary shareholders	\$ 101,794,807	13,861,508				
of the parent						
Assumed conversion of all dilutive						
potential ordinary shares						
Employees' compensation	-	65,232				
Convertible bonds-overseas	227,880	96,070				
Profit attributable to ordinary shareholders						
of the parent plus assumed conversion of						
all dilutive potential ordinary shares	\$ 102,022,687	14,022,810	\$	7.28		
	Years	ended December 31, 20	19			
		Weighted average				
		number of ordinary	Ear	rnings		
	Amount	shares outstanding	pei	share		
	after tax	(shares in thousands)	(in o	dollars)		
Basic earnings per share						
Profit attributable to ordinary shareholders						
of the parent	\$ 115,308,736	13,861,508	\$	8.32		
Diluted earnings per share						
Profit attributable to ordinary shareholders	\$ 115,308,736	13,861,508				
of the parent						
Assumed conversion of all dilutive						
potential ordinary shares						
Employees' bonus		60.040				
1 ,	-	69,940				
Convertible bonds-overseas	224,339	91,240				
• •	224,339	,				
Convertible bonds-overseas	224,339	,				

#### (39) Business combinations

- A. The Group acquired the new shares issued by Asia Pacific Telecom Co., Ltd. ("Asia Pacific") for \$10,000,000 on November 21, 2019. After acquisition, the Group owned 40.74% interest in Asia Pacific, which represented majority of the voting rights of its shareholders, and has control over the main activities of Asia Pacific. Accordingly, it was included in the consolidated financial statements since control date. Communications is the main business of Asia Pacific. With the acquisition, the Group expects to develop 5-generation (5G) communication.
- B. The Group established Foxtron Vehicle Technologies Co., Ltd. ("Foxtron Vehicle") together with Hua-Chuang Co., Ltd. on November 6, 2020. Hua-Chuang Co., Ltd. contributed asset with a value of \$7,542,000 as capital, and the Group contributed cash amounting to \$7,850,321 as capital. From the business combination, the Group mainly obtained the technology in progress and construction in progress-mould equipment amounting to \$6,360,000 and \$1,128,000, respectively. With the acquisition, the Group looks forward to develop the business of electric vehicle.
- C. The fair value of identifiable assets acquired and liabilities assumed are summarized as follows:

		2020		2019
	Fo	Foxtron Vehicle		Asia Pacific
	T	echnologies		Telecom
		Co., Ltd.		Co., Ltd.
Purchase consideration				_
Cash paid	\$	7,850,321	\$	10,000,000
Fair value of equity interest		_		6,393,680
Fair value of the non-controlling interest		7,542,000		22,862,687
		15,392,321		39,256,367
Recognized amount of identifiable				
assets acquired and liabilities assumed				
Cash and cash equivalents		7,850,321		9,297,209
Notes receivable and accounts receivable		-		1,965,828
Other receivables		-		117,277
Inventories		-		495,850
Property, plant and equipment		1,182,000		11,608,612
Right-of-use assets		-		3,207,059
Intangible assets		6,360,000		12,680,996
Deferred income tax assets		-		4,309,033
Other non-current assets		-		6,549,306
Short-term loans and notes and bills				
payable		-	(	3,285,344)
Accounts payable		-	(	1,281,558)
Other payables		-	(	2,686,196)
Deferred income tax liabilities		-	(	608,502)
Lease liabilities		-	(	3,207,059)
Other liabilities		_	(	694,512)
Total identifiable net assets		15,392,321		38,467,999
Goodwill	\$	_	\$	788,368

- D. The fair value of the acquired identifiable tangible and intangible assets of \$7,542,000 (including electric vehicle platform, automobile power system and related developing technology, and mould equipment) is provisional pending the final purchase price allocation. For details, please refer to Notes 6(9) and 6(13).
- E. Fuxiang Precision Industrial (Kunshan) Co., Ltd., a subsidiary of the Company, acquired 100% equity interest in Mingyang Realty Development (Kunshan) Co., Ltd. and Tuozhan Property Development Co., Ltd. on April 12, 2019 and May 9, 2019, respectively, for a consideration of RMB217,730 thousand and RMB574,945 thousand, respectively. The combinations mainly acquired investment property of \$2,047,982 and goodwill of \$261,037.
- F. FuYang Soleros Technology (Nanyang) Co., Ltd., a subsidiary of the Company, acquired 100% equity interest in Shandong Chengshang Energy Co., Ltd. in the second quarter of 2020 for a consideration of RMB275,260 thousand. The combination mainly acquired property, plant and

equipment of \$1,400,306.

G. Foxconn Precision International Limited, a subsidiary of the Company, acquired 100% equity interest in Leapsy International Ltd. in the second quarter of 2020 for a consideration of RMB31,068 thousand. The combination mainly acquired patent of \$142,697.

## (40) Supplemental cash flow information

# A. Investing activities with partial cash payments

	Years ended December 31,				
		2020		2019	
Purchase of property, plant and equipment	\$	65,897,393	\$	69,474,703	
Add: Opening balance of payable on equipment		22,418,721		31,245,417	
Less: Ending balance of payable on equipment	(	22,979,363)	(	22,418,721)	
Net exchange differences		163,290	(	779,948)	
Cash paid during the year	\$	65,500,041	\$	77,521,451	
Disposal of property, plant and equipment	\$	6,054,328	\$	4,413,731	
Add: Opening balance of receivable on					
equipment		220,019		2,383,723	
Less: Ending balance of receivable on					
equipment	(	170,110)	(	220,019)	
Net exchange differences		362	(	7,483)	
Cash received during the year	\$	6,104,599	\$	6,569,952	

## B. Changes in liabilities from financing activities

For the years ended December 31, 2020 and 2019, liabilities from financing activities included short-term loans, short-term notes and bills payable, corporate bonds payable and long-term loans, the related changes resulting from cash flows from financing activities, discount amortisation and changes in exchange rate. Summarised amount is as follows, and relevant information is shown in the statements of cash flows:

		2020	2019
At January 1	\$	681,576,217 \$	778,219,243
Changes in cash flow from financing activities		96,662,052 (	97,615,713)
Changes in other non-cash items		357,478	3,492,753
Impact of changes in foreign exchange rate	(	2,836,783) (	2,520,066)
At December 31	\$	775,758,964 \$	681,576,217

# 7. <u>RELATED PARTY TRANSACTIONS</u>

# (1) Names of related parties and relationship

Names of related parties	Relationship with the Group
Sharp Corporation and subsidiaries	Associate
Foxconn Technology Co., Ltd. and subsidiaries	Associate
Pan International Industrial Corporation and subsidiaries	Associate
Eson Precision Ind. Co., Ltd. and subsidiaries	Associate
General Interface Solution Holding Limited and subsidiaries	Associate
Zhen Ding Technology Holding Limited and subsidiaries	Associate
Ennoconn Corporation and subsidiaries	Associate
CyberTAN Technology, Inc. and subsidiaries	Associate
Foxsemicon Integrated Technology Inc. and subsidiaries	Associate
G-TECH Optoelectronics Corporation	Associate
Advanced Optoelectronic Technology Inc.	Associate
Ampower Technology Co., Ltd.	Associate
Asia Pacific Telecom Co., Ltd.	Associate
Fitipower Integrated Technology Inc.	Associate
Zeitec Semiconductor Co., Ltd.	Associate
Foxstar Technology Co., Ltd.	Associate
CJ Electric Systems Co., Ltd.	Associate
Ampower (BeiHai) Ltd.	Associate
SafeDX S.R.O.	Associate
Beijing HengYu New Energy Auto Rental Co., Ltd.	Associate
Shanghai Topone Logistics Co., Ltd.	Associate
Hangzhou GengDe Electronics Co., Ltd.	Associate
Shenzhen Lluvia Technology Co., Ltd.	Associate
Trans-Iot Technology Co., Ltd.	Associate
Hongkang Zhihui Corporation Limited	Associate
HaiWei Technology (Shenzhen) Co., Ltd.	Associate
Morgen Precision Industry Co., Ltd. and subsidiaries	Associate
He Cheng Da Technology (Shenzhen) Co., Ltd.	Associate
Sichuang Cheng Gong Fu Chuang Technology Co., Ltd.	Associate

Maxnerva Technology Services Ltd and subsidiaries	Associate
FuDongQun Automation Technology (Shenzhen) Co., Ltd.	Associate
Cheng Uei Precision Industry Co., Ltd. and subsidiaries	Other related party
Innolux Corporation and subsidiaries	Other related party
SIO International Holdings Limited and subsidiaries	Other related party
ES Platform Limited	Other related party

# (2) Significant transactions and balances with related parties

#### A. Sales

	Years ended December 31,				
		2020		2019	
Sales of goods:					
Associates	\$	150,243,473	\$	175,044,681	
Other related parties		10,635,966		11,510,848	
	<u>\$</u>	160,879,439	\$	186,555,529	

The amounts above include administration and service revenue. Except for the circumstances in which there are no similar transactions for reference and accordingly the prices and credit periods are negotiated by both parties, the rest of the aforementioned related parties transactions are offered with prices very close to those offered to other customers and given a payment period of 45 to 90 days. For the transactions involving the sale of raw materials to the aforementioned related parties and subsequent repurchase of finished goods made from the same raw materials from the same party, the initial sale of raw materials is eliminated due to economic substance. The sales amount of materials and repurchase price of finished goods were offset against each other and shown at net amount in the financial statements.

#### B. Purchases

	Years ended December 31,					
	2020		2019			
Purchase of goods:						
Associates	\$	86,802,568	\$	79,158,346		
Other related parties		11,999,940		15,378,481		
	\$	98,802,508	\$	94,536,827		

Except for the circumstances in which there are no similar transactions for reference and accordingly the prices and payment terms are negotiated by both parties, the Group purchases from the supplier and aforementioned related parties at the prevailing market price. The payment terms dealt with other vendors and related parties are 45 to 90 days and 30 to 90 days, respectively.

## C. Receivables from related parties

	December 31, 2020		December 31, 2019	
Accounts receivable:				
Associates	\$	37,132,298	\$	44,003,230
Other related parties		2,296,652		2,214,499
Less: Reclassified as other receivables		-	(	1,449,260)
Less: Allowance for doubtful accounts	(	14,786)	(	13,865)
		39,414,164		44,754,604
Other receivables - sale of property, plant and equipment:				
Associates		126,389		38,441
Other receivables - purchase of materials on behalf of related parties:				
Associates		1,075,843		1,467,582
Other related parties		50,738		121,893
Other receivables - disposal of investment:				
ES Platform Limited		5,172,696		21,859,451
Other receivables:				
Associates		-		1,449,260
Less: Allowance for doubtful accounts	(	1,293,174)	(	762,872)
		5,132,492		24,173,755
	\$	44,546,656	\$	68,928,359

- (a) The amount is due 45 to 90 days after the transaction date.
- (b) The Company disposed the preferred C stock shares without voting rights of Sharp Corporation on December 29, 2017. The consideration for the disposal of 1,136,363 shares was \$93,128,046 (\div 352,490,712 thousand), which is due in each quarter beginning from the settlement date. Both of the transaction parties have agreed the last settlement date to be on March 31, 2022. As of December 31, 2020 and 2019, the allowance for doubtful accounts amounted to \$1,293,174 and \$762,872, respectively.
- (c) The receivables are unsecured and non-interest bearing.
- (d) Information relating to credit risk is provided in Note 12(2).

## D. Payables to related parties

	December 31, 2020		December 31, 201	
Accounts payable:				
Associates	\$	24,842,288	\$	30,846,862
Other related parties		2,837,758		4,662,265
Subtotal		27,680,046		35,509,127
Other payables - acquisition of property, plant				
and equipment:				
Associates		456,315		311,969
Other payables - procurement of raw materials				
on behalf of others:				
Associates		2,019,678		2,005,923
Subtotal		2,475,993		2,317,892
Total	\$	30,156,039	\$	37,827,019

The amount is due 30 to 90 days after the transaction date. The payables are non-interest bearing.

## E. Lease transactions—lessee

- (a) The Group leases buildings from associates. Rental contracts are typically made for periods of 1 to 3 years. Rents are paid at the end of each month.
- (b) For the years ended December 31, 2020 and 2019, the Group acquired right-of-use assets of \$803 and \$9,985, respectively, from related parties.
- (c) Lease liabilities

	Decen	December 31, 2019		
Associates	\$	156,507	\$	297,003

For the years ended December 31, 2020 and 2019, the interest expense incurred on lease liabilities were \$13,682 and \$14,364, respectively

#### F. Prepayments:

	December 31, 20		Decer	ecember 31, 2019	
Associates	\$	1,686	\$	3,888	

## G. Property transactions:

(a) Acquisition of property, plant and equipment:

		Years ended December 31,					
	2020		2019				
Acquisition of property, plant and equipment:							
Associates	\$	746,176	\$	1,429,367			

## (b) Proceeds from sale of property, plant and equipment and gain (loss) on disposal:

	Years ended December 31,							
		2020	)			2019		
	Proceeds from sale of property, plant and equipment G		Gain	Proceeds from sale of property, plant and equipment			Gain	
Sale of property, plant and equipment:								
Associates Other related parties	\$	83,684 51,098	\$	19,310 16,171	\$	105,123	\$	45,508
•	\$	134,782	\$	35,481	\$	105,123	\$	45,508

# (c) Acquisition of financial assets:

				Year ended	December 31, 2019
	Accounts	No. of shares	Objects	Cc	onsideration
Asia Pacific Telecom Co., Ltd.	Note	1 billion	Common Shares	\$	10,000,000
Shanghai Topon Logistics Co., Ltd.	e Investment accounted for using equity method	-	Common Shares		645,765
Ennoconn Corporation	Investment accounted for using equity method	1,892 thousand	Common Shares		416,186
Sharp Corporation	Financial assets at fair value though other comprehensive income	4,500 thousand	Preferred shares of Kantatsu Co., Ltd.		1,654,226
				\$	12,716,177

Note: The Group acquired the new shares issued by Asia Pacific Telecom Co., Ltd. (the "Asia Pacific") for \$10,000,000 on November 21, 2019. After acquisition, the Group owned 40.74% equity interest in Asia Pacific which represented the majority of the voting right of its shareholders and control the main activities of Asia Pacific. Accordingly, it was included in the consolidated financial statements since control date. Deatails are provided in Note 6(39)

# (d) Disposal of financial assets:

				Year ended December 31, 2020			)
	Item	Shares	Transaction	Pı	roceeds		
	recognised	traded	target	fron	n disposal	Gain or	n sale
Associates	Investment accounted	-	Efeihu (Taiwan)				
	using the		Limited				
	equity method			\$	10,199	\$	44

## H. Loans to related parties

# (a) Receivables from related parties

	Dec	December 31, 2020		December 31, 2019		
Associates	\$	153,282	\$	192,788		

For the information on the impairment loss on loans to related parties and related allowance for uncollectible accounts, please refer to Note 12(2). For collaterals, please refer to Table 1.

## (b) Interest income

	 Years ended December 31,				
	 2020		2019		
Associates	\$ 8,374	\$	28,331		

For the years ended December 31, 2020 and 2019, the interest were both recognized at the rates of  $1.8\% \sim 12\%$ .

# (3) Key management compensation

	Years ended December 31,					
		2020		2019		
Salaries and other short-term employee benefits	\$	596,514	\$	720,622		
Post-employment benefits		2,330		2,966		
Share-based payments		409,417		413,230		
	\$	1,008,261	\$	1,136,818		

## 8. PLEDGED ASSETS

As of December 31, 2020 and 2019, the book values of the Group's pledged assets are as follows:

Assets	Nature	December 31, 2020	December 31, 2019
Time deposits and cash (shown as "current financial assets at amortised cost")	Customs deposits and short-term loans	\$ 246,751	\$ 319,744
Restricted deposits (shown as "current financial assets at amortised cost")	Guarantee for prepaid card, performance bond, reserve accounts for short-term loans and security for litigation	468,414	133,411
Time deposits and cash (shown as "non-current financial assets at amortised cost")	Security deposit for provisional attachment, bond deposit as security	53,352	43,779
Restricted deposits (shown as "non-current financial assets at amortised cost") Property, plant and	Switch center lease guarantee, performance bond and the deposits restricted by the court Long-term loans	1,400,641	-
equipment and			
right-of-use asset		4,789,314	5,155,879
		\$ 6,958,472	\$ 5,652,813

# 9. <u>SIGNIFICANT CONTINGENT LIABILITIES AND UNRECOGNIZED CONTRACT COMMITMENTS</u>

Except for Note 6(4), contingencies and commitments are as follows:

# (1) Contingencies - Significant legal matter

On March 8, 2019, Microsoft Corporation and Microsoft Licensing, GP sued the Group over the dispute regarding the royalty payment under the patent licensing agreement. The two parties in the case has reached a settlement in August 2020. Accordingly, the Group has properly accrued the settlement value in the financial statements..

## (2) Commitments

A. Capital expenditure contracted for at the balance sheet date but not yet incurred is as follows:

	De	cember 31, 2020	De	December 31, 2019		
Property, plant and equipment	\$	6,191,810	\$	3,850,503		

- B. As of December 31, 2020 and 2019, a subsidiary of the Company, Asia Pacific Telecom Co., Ltd., had outstanding contracts for equipment procurements and base transceiver stations construction totaling \$4,248,875 and \$1,503,888, respectively, which will be paid in the future or paid by issuing promissory notes and commercial papers.
- C. On September 4, 2020, the Company passed the resolution of the Board of Directors to exchange 527,524,409 ordinary shares of Asia Pacific Telecom Co., Ltd. held by the Company in exchange for approximately 81,842,616 ordinary shares issued by Far EasTone Telecommunications Co., Ltd. After the approval by the authority, the share exchange is expected to be completed on June 30, 2022.
- D. The Group entered into a business cooperation agreement with FET. The period of the agreement is from September 4, 2020 to December 31, 2040. It is expected that after obtaining approval from the regulatory authority, the Group will cooperate with FET to provide service on 3.5GHz frequency band through Multi-Operator Core Networks (MOCN). The Group will share two-ninths of the network deployment cost of FET's 3.5GHz frequency band of which the cost of spectrum sharing amounted to \$9,473,000 in order to obtain two-ninths of use right capacity of the 3.5GHz frequency band. This cooperation agreement was approved with conditions by the National Communications Commission (NCC) Committee, the regulatory authority, on March 3, 2021. The aforementioned cooperation agreement will also need the approval of the Fair Trade Commission before it can be implemented.
- E. In order to enhance spectrum efficiency and increase competitiveness with FET, as resolved by the Board of Directors on November 5, 2020, the Group entered into (a) a service on 700MHz through MOCN agreement effective from November 5, 2020 to December 31, 2030 which the Group and FET agreed to share the costs and expenses arising from or related to the agreement in the proportions of two-ninths and seven-ninths, respectively; and (b) a frequency exchange agreement wherein the Group exchanges its 723MHz~728MHz (uplink) and 778MHz~783MHz (downlink) frequency bands with FET's 2595MHz~2615MHz frequency bands and the exchange value is based on mutual agreement. The two aforementioned agreements must be approved by the regulatory authority before they can be implemented. However, if the service on 700MHz through MOCN agreement is approved earlier than the frequency exchange exercise date, the frequency exchange agreement is automatically terminated.

## 10. <u>SIGNIFICANT DISASTER LOSS</u>

None.

#### 11. SIGNIFICANT EVENTS AFTER THE BALANCE SHEET DATE

- A. The appropriation of 2020 earnings was approved by the Board of Directors on March 30, 2021. Please refer to Note 6(27).
- B. The Company will issue the first overseas convertible unsecured corporate bonds of 2021, as approved by the Board of Directors on March 31, 2021. The total issue amount will not be more than USD700,000 thousand and the circulation period will not be more than five years.

C. The cooperation agreement between the Group and FET for the 3.5GHz frequency band through MOCN was approved with conditions by the NCC Committee, the regulatory authority, on March 3, 2021. For related details, please refer to Note 9(2) Commitments.

#### 12. OTHERS

## (1) Capital management

The Group's objectives when managing capital are to safeguard the Group's ability to operate with the goal to provide returns for shareholders and to maintain an optimal capital structure to reduce the cost of capital. In order to maintain or adjust the capital structure, the Group may adjust the amount of dividends paid to shareholders, issue new shares or sell assets to reduce debt. The Group monitors capital on the basis of the gearing ratio. This ratio is calculated as net debt divided by total capital. Net debt is calculated as total borrowings (including 'current and non-current borrowings' as shown in the consolidated balance sheet) less cash and cash equivalents. Total capital is calculated as 'equity' as shown in the consolidated balance sheet less the total intangible assets.

During 2020, the Group's strategy, which was unchanged from 2019, was to maintain the gearing ratio at 70% or below.

#### (2) Financial instruments

#### A. Financial instruments by category

Please refer to the consolidated balance sheets and Note 6 for the amounts and details of the financial assets (financial assets at fair value through profit or loss, financial assets at fair value through other comprehensive income, financial assets at amortised cost, accounts receivable (including related parties) and other receivables) and financial liabilities (financial liabilities at fair value through profit or loss, accounts payable (including related parties), other payables, short-term loans, long-term loans and corporate bonds payable).

#### B. Financial risk management policies

#### (a) Risk categories:

The Group employs a comprehensive risk management and control system to clearly identify, measure, and control the various kinds of financial risk it faces, including market risk (including foreign exchange risk, interest rate risk and price risk), credit risk, and liquidity risk.

#### (b) Management objectives:

- i. Except for market risk, which is controlled by outside factors, the remainder of the foregoing types of risks can be controlled internally or removed from business processes. Therefore, the goal in managing each of these risks is to reduce them to zero.
- ii. As for market risk, the goal is to optimize its overall position through strict analysis, suggestion, execution and audit processes, and proper consideration of a) long-term trends in the external economic/financial environment, b) internal operating conditions, and c) the actual effects of market fluctuations.
- iii. The Group's overall risk management policy focuses on the unpredictable item of

financial markets and seeks to reduce the risk that potentially pose adverse effects on the Group's financial position and financial performance.

iv. For the information on the derivative financial instruments that the Group enters into, please refer to Note 6(2).

## (c) Management system:

- i. Risk management is executed by the Group's finance department by following policies approved by the Board. Through cooperation with the Group's operating units, finance department is responsible for identifying, evaluating and hedging financial risks.
- ii. The Board has a written policy covering overall risk management. It also has written policies covering specific issues, such as exchange rate risk, interest rate risk, credit risk, derivative and non-derivative financial instruments used, and the investment of excess working capital.

#### C. Significant financial risks and degrees of financial risks

#### (a) Market risk

#### i. Foreign exchange risk

#### (i) Nature:

The Group is a multinational group in the Electronics manufacturing services industry. Most of the exchange rate risk from operating activities come from:

- a. Foreign exchange risk arises from different exchange rates to functional currency as the invoice dates of accounts receivable and payable denominated in non-functional foreign currency are different. Due to the characteristics of the subcontracting industry, the Company's revenue and expenditures are mostly denominated in foreign currency. Thus, the remaining net foreign exchange risk is not material after offsetting assets and liabilities. Furthermore, although the variations in currencies of the Company's certain foreign investments in emerging countries (i.e. Brazil, Mexico, etc.) are considered huge, the percentage of the investments is not significant and thus the Company's foreign exchange risk can be maintained in the controllable range. (Note: The Group has several sites in various countries and thus is exposed to various foreign exchange risks. The main risk arises from USD and RMB.)
- b. Except for the above transactions (operating activities) recognized in the income statement, assets and liabilities recognized in the balance sheet and the net investment in foreign operations also result in the exchange rate risk.

#### (ii) Management:

- a. For such risks, the Group has set up policies requiring companies in the Group to manage its exchange rate risks.
- b. As to the exchange rate risk arising from the difference between various functional currencies and the reporting currency in the consolidated financial statements, it is

managed by the Group's finance department.

## (iii) The source:

#### a. U.S. dollar and NT dollar:

Foreign exchange risk arises primarily from U.S. dollar-denominated cash, cash equivalents, accounts receivable and other receivables, other assets, loans, accounts payable and other payables and other liabilities, which results in exchange loss or gain when they are converted into New Taiwan dollars.

#### b. U.S. dollar and RMB:

Foreign exchange risk arises primarily from U.S. dollar-denominated cash, cash equivalents, accounts receivable and other receivables, other assets, loans, accounts payable and other payables and other liabilities, which results in exchange loss or gain when they are converted into RMB.

#### c. JPY and U.S. dollar:

Foreign exchange risk arises primarily from yen-denominated loans, accounts payable and other payables, which results in exchange loss or gain when they are converted into U.S. dollar.

#### d. JPY and NT dollar:

Foreign exchange risk arises primarily from yen-denominated loans, accounts payable and other payables, which results in exchange loss or gain when they are converted into New Taiwan dollars

#### (iv) Extent

The information on assets and liabilities denominated in foreign currencies whose values would be materially affected by the exchange rate fluctuations is as follows:

December 31, 2020

				ember 31, 2020		
	Foreign				Sensitiv	ity analysis
	currency					Effect
(Foreign currency:	amount	Exchange		Book value	Extent of	on profit
Functional currency)	(in thousands)	rate		(NTD)	variation	or loss
Financial assets		<u> </u>				
Monetary items						
USD : NTD	\$ 24,831,785	28.48	\$	707,209,237	1%	\$ 7,072,092
USD: RMB	21,170,183	6.5402		602,926,812	1%	6,029,268
JPY: USD	40,787,990	0.0097		11,269,722	1%	112,697
JPY: NTD	19,401,596	0.2763		5,360,661	1%	53,607
Net effect in						
consolidated entities						
with foreign						
<u>currency</u>						
USD : NTD	\$48,918,393	28.48	\$	1,393,195,833		
Financial liabilities						
Monetary items						
USD : NTD	\$ 20,957,158	28.48	\$	596,859,860	1%	\$ 5,968,599
USD: RMB	12,329,569	6.5402		351,146,125	1%	3,511,461
JPY: USD	8,459,700	0.0097		2,337,415	1%	23,374
JPY: NTD	1,329,434	0.2763		367,323	1%	3,673
				1 01 0010		
		D	ece	ember 31, 2019		
	Foreign	D	ece	ember 31, 2019	Sensitiv	ity analysis
	Foreign currency					Effect
(Foreign currency:	currency amount	Exchange		Book value	Extent of	Effect on profit
Functional currency)	currency					Effect
Functional currency) <u>Financial assets</u>	currency amount	Exchange		Book value	Extent of	Effect on profit
Functional currency) Financial assets Monetary items	currency amount (in thousands)	Exchange rate		Book value (NTD)	Extent of variation	Effect on profit or loss
Functional currency) Financial assets Monetary items USD: NTD	currency amount (in thousands) \$ 15,262,225	Exchange rate 29.98		Book value (NTD) 457,561,506	Extent of variation	Effect on profit or loss \$4,575,615
Functional currency) Financial assets Monetary items USD: NTD USD: RMB	currency amount (in thousands) \$ 15,262,225 29,249,562	Exchange rate  29.98 6.9638		Book value (NTD) 457,561,506 876,901,869	Extent of variation  1% 1%	Effect on profit or loss \$4,575,615 8,769,019
Functional currency) Financial assets Monetary items USD: NTD USD: RMB JPY: USD	currency amount (in thousands) \$ 15,262,225 29,249,562 91,298,663	Exchange rate  29.98 6.9638 0.0092		Book value (NTD) 457,561,506 876,901,869 25,198,431	Extent of variation  1% 1% 1%	Effect on profit or loss \$4,575,615 8,769,019 251,984
Functional currency) Financial assets Monetary items USD: NTD USD: RMB JPY: USD RMB: NTD	currency amount (in thousands) \$ 15,262,225 29,249,562	Exchange rate  29.98 6.9638		Book value (NTD) 457,561,506 876,901,869	Extent of variation  1% 1%	Effect on profit or loss \$4,575,615 8,769,019
Functional currency) Financial assets  Monetary items  USD: NTD  USD: RMB  JPY: USD  RMB: NTD  Net effect in	currency amount (in thousands) \$ 15,262,225 29,249,562 91,298,663	Exchange rate  29.98 6.9638 0.0092		Book value (NTD) 457,561,506 876,901,869 25,198,431	Extent of variation  1% 1% 1%	Effect on profit or loss \$4,575,615 8,769,019 251,984
Functional currency)  Financial assets  Monetary items  USD: NTD  USD: RMB  JPY: USD  RMB: NTD  Net effect in  consolidated entities	currency amount (in thousands) \$ 15,262,225 29,249,562 91,298,663	Exchange rate  29.98 6.9638 0.0092		Book value (NTD) 457,561,506 876,901,869 25,198,431	Extent of variation  1% 1% 1%	Effect on profit or loss \$4,575,615 8,769,019 251,984
Functional currency) Financial assets  Monetary items  USD: NTD  USD: RMB  JPY: USD  RMB: NTD  Net effect in	currency amount (in thousands) \$ 15,262,225 29,249,562 91,298,663	Exchange rate  29.98 6.9638 0.0092		Book value (NTD) 457,561,506 876,901,869 25,198,431	Extent of variation  1% 1% 1%	Effect on profit or loss \$4,575,615 8,769,019 251,984
Functional currency) Financial assets  Monetary items  USD: NTD  USD: RMB  JPY: USD  RMB: NTD  Net effect in  consolidated entities  with foreign  currency	currency amount (in thousands) \$ 15,262,225 29,249,562 91,298,663 86,240,866	Exchange rate  29.98 6.9638 0.0092 0.2760	\$	Book value (NTD) 457,561,506 876,901,869 25,198,431 23,802,479	Extent of variation  1% 1% 1%	Effect on profit or loss \$4,575,615 8,769,019 251,984
Functional currency) Financial assets Monetary items USD: NTD USD: RMB JPY: USD RMB: NTD Net effect in consolidated entities with foreign currency USD: NTD	currency amount (in thousands) \$ 15,262,225 29,249,562 91,298,663	Exchange rate  29.98 6.9638 0.0092	\$	Book value (NTD) 457,561,506 876,901,869 25,198,431	Extent of variation  1% 1% 1%	Effect on profit or loss \$4,575,615 8,769,019 251,984
Functional currency) Financial assets  Monetary items USD: NTD USD: RMB JPY: USD RMB: NTD Net effect in consolidated entities with foreign currency USD: NTD Financial liabilities	currency amount (in thousands) \$ 15,262,225 29,249,562 91,298,663 86,240,866	Exchange rate  29.98 6.9638 0.0092 0.2760	\$	Book value (NTD) 457,561,506 876,901,869 25,198,431 23,802,479	Extent of variation  1% 1% 1%	Effect on profit or loss \$4,575,615 8,769,019 251,984
Functional currency)  Financial assets  Monetary items  USD: NTD  USD: RMB  JPY: USD  RMB: NTD  Net effect in  consolidated entities  with foreign  currency  USD: NTD  Financial liabilities  Monetary items	currency amount (in thousands) \$ 15,262,225 29,249,562 91,298,663 86,240,866 \$ 44,243,649	Exchange rate  29.98 6.9638 0.0092 0.2760  29.98	\$	Book value (NTD) 457,561,506 876,901,869 25,198,431 23,802,479	Extent of variation  1% 1% 1% 1%	Effect on profit or loss \$4,575,615 8,769,019 251,984 238,025
Functional currency) Financial assets  Monetary items USD: NTD USD: RMB JPY: USD RMB: NTD Net effect in consolidated entities with foreign currency USD: NTD Financial liabilities Monetary items USD: NTD	currency amount (in thousands) \$ 15,262,225 29,249,562 91,298,663 86,240,866 \$ 44,243,649 \$ 11,994,176	29.98 6.9638 0.0092 0.2760 29.98	\$	Book value (NTD)  457,561,506 876,901,869 25,198,431 23,802,479  1,326,424,597  359,585,396	Extent of variation  1% 1% 1% 1%	Effect on profit or loss \$4,575,615 8,769,019 251,984 238,025
Functional currency)  Financial assets  Monetary items  USD: NTD  USD: RMB  JPY: USD  RMB: NTD  Net effect in  consolidated entities  with foreign  currency  USD: NTD  Financial liabilities  Monetary items  USD: NTD  USD: RMB	currency amount (in thousands) \$ 15,262,225 29,249,562 91,298,663 86,240,866 \$ 44,243,649 \$ 11,994,176 16,165,597	29.98 6.9638 0.0092 0.2760  29.98 6.9638	\$	Book value (NTD)  457,561,506 876,901,869 25,198,431 23,802,479  1,326,424,597  359,585,396 484,644,598	Extent of variation  1% 1% 1% 1% 1%	Effect on profit or loss \$4,575,615 8,769,019 251,984 238,025 \$3,595,854 4,846,446
Functional currency) Financial assets  Monetary items USD: NTD USD: RMB JPY: USD RMB: NTD Net effect in consolidated entities with foreign currency USD: NTD Financial liabilities Monetary items USD: NTD	currency amount (in thousands) \$ 15,262,225 29,249,562 91,298,663 86,240,866 \$ 44,243,649 \$ 11,994,176	29.98 6.9638 0.0092 0.2760 29.98	\$	Book value (NTD)  457,561,506 876,901,869 25,198,431 23,802,479  1,326,424,597  359,585,396	Extent of variation  1% 1% 1% 1%	Effect on profit or loss \$4,575,615 8,769,019 251,984 238,025

(v) Total exchange gain (loss), including realised and unrealised arising from significant foreign exchange variation on the monetary items held by the Group for the years ended December 31, 2020 and 2019 amounted to (\$1,671,581) and (\$4,509,384), respectively.

#### ii. Equity securities

#### (i) Nature

The Group primarily invests in domestic and foreign publicly traded equity instruments, which are accounted for as financial assets at fair value through profit or loss and financial assets at fair value through other comprehensive income. The price of those equity instruments will be affected by the uncertainty of the future value of the investment.

#### (ii) Extent

If such equity instruments' price rise or fall by 1%, with all other factors held constant, the impact on equity due to investments in equity instruments measured at fair value through other comprehensive income, and investments in equity at fair value through profit or loss are \$902,620 and \$815,515 for the years ended December 31, 2020 and 2019, respectively.

#### iii. Futures

#### (i) Nature

The Group is exposed to commodity price risk because of future commodity price fluctuations.

#### (ii) Extent

The Group sets stop-loss amount to reduce its futures market risk whenever futures contracts are entered into. As a result, there is no significant futures market risk.

#### iv. Cash flow and fair value interest rate risk

The Group's interest rate risk arises from long-term loans or corporate bonds with floating rates. The Company's long-term corporate bonds with fixed interest rates do not have interest rate risk or fair value interest rate risk.

Long-term loans or corporate bonds with floating rates expose the Group to cash flow interest rate risk, but most of the risks are offset by cash and cash equivalents with variable interest rates.

#### (b) Credit risk

i. Credit risk refers to the risk of financial loss to the Group arising from default by the clients or counterparties of financial instruments.

According to the Group's credit policy, each local entity in the Group is responsible for managing and analysing the credit risk for each of their new clients before standard payment and delivery terms and conditions are offered. The Group assesses the credit quality of the customers by taking into account their financial position, past experience and other factors to conduct its internal risk management.

Individual risk limits are set based on internal or external ratings in accordance with limits set by the board of directors. The utilisation of credit limits is regularly monitored. Major credit risk arises from cash and cash equivalents, derivative financial instruments and other financial instruments. The counterparties are banks with good credit quality and financial institutions with investment grade or above and government agencies, so there is no significant compliance concerns and credit risk.

- ii. The Group assumes that if the contract payments were past due over 90 days based on the terms, there has been a significant increase in credit risk on that instrument since initial recognition; if past due over 360 days, a default has occurred.
- iii. The following indicators are used to determine whether the credit impairment of debt instruments has occurred:
  - (i) It becomes probable that the issuer will enter bankruptcy or other financial reorganization due to their financial difficulties;
  - (ii) Default or delinquency in interest or principal repayments;
  - (iii) Adverse changes in national or regional economic conditions that are expected to cause a default.
- iv. The aging analysis of notes receivable and accounts receivable (including related parties) is as follows:

	December 31, 2020		De	cember 31, 2019
Not past due	\$	932,168,658	\$	1,001,387,391
Up to 90 days		10,579,283		24,455,224
91 to 180 days		652,993		4,753,352
181 to 270 days		476,187		2,567,063
271 to 360 days		232,608		1,172,202
Over 361 days		5,319,436		3,505,105
	\$	949,429,165	\$	1,037,840,337

The above aging analysis is based on days overdue.

- v. The Group applies the following approaches to assess the expected credit losses (ECLs) of accounts receivable:
  - (i) Assess the ECLs on an individual basis if a significant default has occurred to certain customers.
  - (ii) Classify the other customers' accounts receivable based on the Group's credit rating standards and estimates the ECLs using loss rate methodology or provision matrix.
  - (iii) Adjust the loss rates constructed from historical and recent information by taking into account the business cycle indicators of the National Development Council and forecasts of the Basel Committee on Banking Supervision.
  - (iv) As of December 31, 2020 and 2019, the individual provision for impairment of accounts receivable using loss rate methodology or provision matrix is as follows:

	 Individual	 Group 1	 Group 2		Group 3	·	Group 4	 Total
December 31, 2020								
Expected loss rate	100%	0.0375%	0.0875%	0	.09%~37.55%	0.0	06%~41.63%	
Total book value	\$ 5,338,814	\$ 685,428,941	\$ 213,283,588	\$	32,850,225	\$	12,527,597	\$ 949,429,165
Loss allowance	\$ 5,338,814	\$ 257,036	\$ 186,623	\$	464,359	\$	697,939	\$ 6,944,771
	Individual	Group 1	Group 2		Group 3		Group 4	Total
December 31, 2019								_
Expected loss rate	100%	0.03%	0.07%	(	0.01%~7.05%	0.0	)2%~69.30%	
Total book value	\$ 4,318,769	\$ 754,159,158	\$ 216,730,417	\$	23,888,891	\$	38,743,102	\$ 1,037,840,337
Loss allowance	\$ 4,318,769	\$ 217,984	\$ 145,002	\$	384,193	\$	741,347	\$ 5,807,295

- Group 1: Standard Poor's, Fitch's, or Moody's rating of A-level, or rated as A-level in accordance with the Group's credit policies for those that have no external credit ratings.
- Group 2: Standard Poor's or Fitch's rating of BBB, Moody's rating of Baa, or rated as B or C in accordance with the Group's credit policies for those that have no external credit ratings.
- Group 3: Standard Poor's or Fitch's rating of BB + and below, or Moody's rating of Ba1 and below.
- Group 4: Rated as other than A, B, or C in accordance with the Group's credit policies for those that have no external credit ratings.
- vi. As of December 31, 2020 and 2019, the Group assessed the impairment loss arising from other receivable related parties and recognized allowance for uncollectible accounts at \$1,293,174 and \$762,872, respectively.
- vii. Movements in relation to the Group's loss allowance for accounts receivable (including related parties) is as follows:

		2020	2019		
At January 1	\$	6,570,167 \$	4,748,936		
Impairment loss		1,705,559	1,876,660		
Effect of foreign exchange	(	37,781) (	55,429)		
At December 31	\$	8,237,945 \$	6,570,167		

#### (c) Liquidity risk

- i. Cash flow forecasting is performed by each operating entity of the Group and aggregated by Group treasury. The Group treasury monitors rolling forecasts of the Group's liquidity requirements to ensure it has sufficient cash to meet operational needs while maintaining sufficient headroom on its undrawn committed borrowing facilities at all times so that the Group does not breach borrowing limits or covenants (where applicable) on any of its borrowing facilities. Such forecasting takes into consideration the Group's debt financing plans, covenant compliance, compliance with internal balance sheet ratio targets and, if applicable, external regulatory or legal requirements, for example, currency restrictions.
- ii. The table below analyses the Group's non-derivative financial liabilities and net-settled or gross-settled derivative financial liabilities into relevant maturity groups based on the remaining period at the balance sheet date to the contractual maturity date for non-derivative financial liabilities and to the expected maturity date for derivative financial liabilities. The amounts disclosed in the table are the contractual undiscounted cash flows.

# Non-derivative financial liabilities:

December 31, 2020	Le	ss than 1 year	Betw	een 1 to 2 years	Betw	veen 2 to 5 years	 Over 5 years	 Total
Bonds payable	\$	42,288,000	\$	36,785,978	\$	92,510,640	\$ 72,774,000	\$ 244,358,618
Long-term loans		14,728,908		19,678,483		8,330,826	3,596,443	46,334,660
Lease liabilities		9,058,272		7,792,086		9,880,171	 5,607,047	 32,337,576
	\$	66,075,180	\$	64,256,547	\$	110,721,637	\$ 81,977,490	\$ 323,030,854
December 31, 2019	Le	ss than 1 year	Betw	een 1 to 2 years	Betw	veen 2 to 5 years	 Over 5 years	 Total
Bonds payable	\$	38,546,364	\$	41,688,000	\$	96,026,436	\$ 38,536,000	\$ 214,796,800
Long-term loans		14,553,911		13,713,380		19,357,935	8,551,745	56,176,971
Lease liabilities		7,131,038		6,112,704		8,416,686	 6,451,935	 28,112,363
	\$	60,231,313	\$	61,514,084	\$	123,801,057	\$ 53,539,680	\$ 299,086,134

Beside those mentioned above, other non-derivative financial liabilities are to be settled within one year.

# <u>Derivative financial liabilities</u>:

December 31, 2020	 Less than 1 year	Between	1 to 2 years	Between	2 to 5 years	 Over 5 years	 Total
Forward exchange contracts	\$ 170,003	\$	-	\$	-	\$ -	\$ 170,003
Cross currency swap contracts	2,121,218		<u>-</u>			 	 2,121,218
	\$ 2,291,221	\$		\$		\$ _	\$ 2,291,221
December 31, 2019	 Less than 1 year	Between	1 to 2 years	Between	2 to 5 years	Over 5 years	 Total
Forward exchange contracts	\$ 43,180	\$	-	\$	-	\$ -	\$ 43,180
							1 020 505
Cross currency swap contracts	 1,838,505					 	 1,838,505

# (3) Fair value information

- A. The different levels that the inputs to valuation techniques are used to measure fair value of financial and non-financial instruments have been defined as follows:
  - Level 1: Quoted prices (unadjusted) in active markets for identical assets or liabilities that the entity can access at the measurement date. A market is regarded as active where a market in which transactions for the asset or liability take place with sufficient frequency and volume to provide pricing information on an ongoing basis. The fair value of the Group's investment in listed stocks is included in Level 1.
  - Level 2: Inputs other than quoted prices included within Level 1 that are observable for the asset or liability, either directly or indirectly. The fair value of the Group's investment in derivative instruments is included in Level 2.
  - Level 3: Unobservable inputs for the asset or liability. The fair value of the Group's equity investment without active market is included in Level 3.
- B. Fair value information of investment property at cost is provided in Note 6(12).
- C. Financial instruments not measured at fair value:
  - (a) Except for those listed in the table below, the carrying amounts of the Group's financial instruments not measured at fair value (including cash and cash equivalents, notes and accounts receivable, other receivables, financial assets at amortised cost (excluding bank debentures), short-term loans, notes and accounts payable, other payables and long-term loans approximate to their fair values.

	December 31, 2020								
	Fair Value								
	Book Value	Level 1	Level 2	Level 3					
Financial liabilities:									
Bonds payable	\$ 244,358,618	\$ -	\$ 241,667,699	\$ -					
		December	: 31, 2019						
			Fair Value						
	Book Value	Level 1	Level 2	Level 3					
Financial liabilities:									
Bonds payable	\$ 214,796,800	\$ -	\$ 210,235,461	\$ -					

- (b) The methods and assumptions of fair value measurement are as follows:
  - Bonds payable: Regarding the bonds issued by the Group, the coupon rate approximates to the current market rate. Therefore, the fair value is estimated using the present value of the expected cash flows and market interest rate.
- D. The related information on financial and non-financial instruments measured at fair value by level on the basis of the nature, characteristics and risks of the assets and liabilities at December 31, 2020 and 2019 is as follows:
  - (a) The related information on nature of the assets and liabilities is as follows:

December 31, 2020	Level 1	Level 2	Level 3	Total
Assets:				
Recurring fair value				
<u>measurements</u>				
Financial assets at fair value				
through profit or loss				
Equity instruments	\$ 1,754,913	\$ -	\$ 1,433,017	\$ 3,187,930
Beneficiary certificates	535,149	15	79,443,386	79,978,550
Derivatives	-	6,800,300	-	6,800,300
Financial assets at fair value				
through other comprehensive income				
Equity instruments	65,599,401	_	21,474,688	87,074,089
Accounts receivable	03,377,101		21,474,000	07,074,009
expected factoring	-	109,052,508	-	109,052,508
Total	\$ 67,889,463	\$115,852,823	\$102,351,091	\$ 286,093,377
Liabilities:	<u> </u>	· / /	· , , ,	· / /
Recurring fair value				
measurements				
Financial liabilities at fair				
value through profit or loss				
Derivatives	\$ -	(\$ 2,291,221)	\$ -	(\$ 2,291,221)
December 31, 2019	Level 1	Level 2	Level 3	Total
Assets:				
Recurring fair value				
<u>measurements</u>				
Financial assets at fair value				
through profit or loss				
Equity instruments	\$ 12,744,243	\$ -	\$ -	\$ 12,744,243
Beneficiary certificates	639,411	268	63,546,321	64,186,000
Derivatives	-	8,682,531	-	8,682,531
Financial assets at fair value				
through other				
comprehensive income				
Equity instruments	45,226,243	_	23,580,974	68,807,217
Accounts receivable	- , - , -		- , ,-	
expected factoring	_	108,993,188	-	108,993,188
Total	\$ 58,609,897	\$117,675,987	\$ 87,127,295	\$ 263,413,179
Liabilities:	+		+ 31,1-21,-22	+ = = = ; = = ; = ; = ;
Recurring fair value				
measurements				
Financial liabilities at fair				
value through profit or loss				
Derivatives	\$ -	(\$ 1,881,685)	\$ -	(\$ 1,881,685)
2011/401/03	<del>*</del>	1,001,000)	<del>*</del>	(* 1,001,005)

- (b) The methods and assumptions the Group used to measure fair value are as follows:
  - i. The instruments the Group used market quoted prices as their fair values (that is, Level 1) are listed below by characteristics:

Listed shares Open-end fund

Market quoted price Closing price Net asset value

- ii. Except for financial instruments with active markets, the fair value of other financial instruments is measured by using valuation techniques or by reference to counterparty quotes. The fair value of financial instruments measured by using valuation techniques method can be referred to current fair value of instruments with similar terms and characteristics in substance, discounted cash flow method or other valuation methods, including calculated by applying model using market information available at the consolidated balance sheet date.
- iii. When assessing non-standard and low-complexity financial instruments, for example, debt instruments without active market, interest rate swap contracts, foreign exchange swap contracts and options, the Group adopts valuation technique that is widely used by market participants. The inputs used in the valuation method to measure these financial instruments are normally observable in the market.
- iv. The valuation of derivative financial instruments is based on valuation model widely accepted by market participants, such as present value techniques and option pricing models. Forward exchange contracts are usually valued based on the current forward exchange rate.
- v. The output of valuation model is an estimated value and the valuation technique may not be able to capture all relevant factors of the Group's financial and non-financial instruments. Therefore, the estimated value derived using valuation model is adjusted accordingly with additional inputs, for example, model risk or liquidity risk and etc. In accordance with the Group's management policies and relevant control procedures relating to the valuation models used for fair value measurement, management believes adjustment to valuation is necessary in order to reasonably represent the fair value of financial and non-financial instruments at the consolidated balance sheet. The inputs and pricing information used during valuation are carefully assessed and adjusted based on current market conditions.
- vi. The Group takes into account adjustments for credit risks to measure the fair value of financial and non-financial instruments to reflect credit risk of the counterparty and the Group's credit quality.
- E. For the years ended December 31, 2020 and 2019, there was no transfer between Level 1 and Level 2.
- F. For the years ended December 31, 2020 and 2019, there was no transfer into or out from Level 3.

	2020		2019	
At January 1	\$	87,127,295	\$	76,982,820
Gains and losses recognised in profit or loss		8,074,864	(	6,247,376)
Gains and losses recognised in other				
comprehensive income	(	353,766)	(	5,302,440)
Acquired in the period		17,915,754		22,679,505
Sold in the period	(	8,629,617)	(	87,708)
Transfer in to Level 3		1,861,689		40,196
Effect of exchange rate changes	(	3,645,128)	(	937,702)
At December 31	\$	102,351,091	\$	87,127,295

- G. Investment segment is in charge of valuation procedures for fair value measurements being categorised within Level 3, which is to verify independent fair value of financial instruments. Such assessment is to ensure the valuation results are reasonable by applying independent information to make results close to current market conditions, confirming the resource of information is independent, reliable and in line with other resources and represented as the exercisable price, and frequently calibrating valuation model, performing back-testing, updating inputs used to the valuation model and making any other necessary adjustments to the fair value. Investment segment sets up valuation policies, valuation processes and rules for measuring fair value of financial instruments and ensures compliance with the related requirements in IFRS.
- H. The following is the qualitative information of significant unobservable inputs and sensitivity analysis of changes in significant unobservable inputs to valuation model used in Level 3 fair value measurement:

	Fair value at				Relationship
	December	Valuation	Significant	Range (weighted	of inputs to
	31, 2020	technique	unobservable input	average)	fair value
Non-derivativ	e equity instrume	ent:			
Unlisted	\$ 874,328	Market	Revenue multiple	0.24~20.86	The higher the revenue
shares		comparable	_	(12.88)	multiple, profit after tax, net
		companies			value multiple amd value to
			Profit after tax	18.07	EBIT multiple, the higher
			multiple		the fair value; the higher the
			Net value multiple	1.43~1.88	discount for lack of
				(1.88)	marketability, the lower the
			Discount for lack	20.00%~	fair value.
			of marketability	35.00%	
				(26.09%)	
			Value to EBIT	1.89~14.32	
			multiple	(14.32)	

	Fair value at	W-1d'	G' 'C' 4	Danie (m. laka d	Relationship
	December	Valuation	Significant	Range (weighted	of inputs to
	31, 2020	technique	unobservable input	average)	fair value
Non-derivativ	ve equity instrume	ent:			
Unlisted shares	\$ 8,021,999	Stock value in complex capital structure	Weighted average cost of capital  Long-term revenue growth rate  Long-term pre-tax operating margin  Discount for lack of marketability  Discount for lack of control  Expected equity value volatility  Revenue multiple  Value to EBIT multiple	14.18%~ 27.28% (18.06%) 2%  25.04%~65.96% (33.76%) 10.00%~20.00% (15.10%) 10.00%~15.00% (10.39%) 39.11%~115.07% (51.76%) 0.24~31.81 (4.00) 7.08	The higher the long-term revenue growth rate, long-term pre-tax operating margin, value to EBIT multiple and revenue multiple, expected equity value volatility, the higher the fair value; the higher the discount for lack of marketability, discount for lack of control and weighted average cost of capital, the lower the fair value.
	\$ 6,047,203	Net assets value	Discount for lack of marketability Discount for lack of control Not applicable	9.46%~25% (9.52%) 5.00%~15.00% (9.26%) Not applicable	The higher the discount for lack of marketability and discount for lack of control, the lower the fair value.  Not applicable
Venture capital	\$ 7,964,175 \$ 26,107,499	non-active market price Net assets value	Discount for lack of marketability	9.46%~14.74% (11.79%)	The higher the discount for lack of marketability,
shares and private equity fund investment	\$ 47,528,449	Stock value in complex capital structure	Discount for lack of control Discount for lack of marketability Expected equity value volatility	6.57%~19.95% (9.26%) 5% 21.88%	discount for lack of control, the lower the fair value. The higher the expected equity value volatility, the higher the fair value; the higher the discount for lack of marketability, the lower
	\$ 5,807,438	Recent non-active market price	Not applicable	Not applicable	the fair value. Not applicable

	Fair value at December 31, 2019	Valuation technique	Significant unobservable input	Range (weighted average)	Relationship of inputs to fair value
Non-derivative of Unlisted shares	equity instrumen  \$ 408,733		Profit after tax multiple Net value multiple Discount for lack of marketability	0.53~9.28 (2.05) 12.53~19.42 (15.73) 1.8 15%~35% (23.58%)	The higher the revenue multiple, value to EBIT multiple and net value multiple, the higher the fair value; the higher the discount for lack of marketability, the lower the fair value.
	<u>\$ 15,026,251</u>	Stock value in complex capital structure	Weighted average cost of capital Long-term revenue growth rate Long-term pre-tax operating margin Discount for lack of marketability Discount for lack of control Expected equity value volatility Revenue multiple Value to EBIT	14.61%~15.52% (14.79%) 2% 23.53%~29.72% (28.52%) 5%~35% (18.12%) 10%~15% (14.6%) 23.68%~110.82% (42.11%) 0.28~12.75 (2.46) 6.7	The higher the long-term revenue growth rate, long-term pre-tax operating margin, revenue multiple and value to EBIT multiple, the higher the fair value; the higher the discount for lack of marketability, discount for lack of control and weighted average cost of capital, the lower the fair value.
Venture capital shares and private equity fund investment	\$ 6,302,878 \$ 65,389,433	Recent non-active market price Net assets value	multiple Not applicable  Discount for lack of marketability Discount for lack of control	Not applicable  4.49%~10% (4.85%) 3.97%~15% (4.62%)	Not applicable  The higher the discount for lack of marketability and lack of control, the lower the fair value.

I. The Group has carefully assessed the valuation models and assumptions used to measure fair value. However, use of different valuation models or assumptions may result in different measurement. The following is the effect on profit or loss or on other comprehensive income from financial assets and liabilities categorised within Level 3 if the inputs used to valuation models have changed:

				December	r 31, 2020	
				gnised in t or loss	· ·	sed in other
	Input	Change	Favourable change	Unfavourable change	Favourable change	Unfavourable change
Financial assets Equity instruments and beneficiary	Discount for lack of control and marketability	±1%				
cereificates	•		\$ 811,840	(\$ 811,869)	\$ 168,231	(\$ 164,527)
				Decembe	r 31, 2019	
				gnised in t or loss	_	sed in other
			Favourable	Unfavourable	Favourable	Unfavourable
	Input	Change	change	change	change	change
Financial assets						
Equity instruments and beneficiary	Discount for lack of control and marketability	±1%				
cereificates			\$ 688,468	(\$ 688,468)	\$ 148,223	(\$ 148,057)

### 13. <u>SUPPLEMENTARY DISCLOSURES</u>

# (1) Significant transactions information

- A. Loans to others: Please refer to table 1.
- B. Provision of endorsements and guarantees to others: Please refer to table 2.
- C. Holding of marketable securities at the end of the period (not including subsidiaries, associates and joint ventures): Please refer to table 3.
- D. Acquisition or sale of the same security with the accumulated cost reaching NT\$300 million or 20% of paid-in capital or more: Please refer to table 4.
- E. Acquisition of real estate reaching NT\$300 million or 20% of paid-in capital or more: None.
- F. Disposal of real estate reaching NT\$300 million or 20% of paid-in capital or more: None.
- G. Purchases or sales of goods from or to related parties reaching NT\$100 million or 20% of paid-in capital or more: Please refer to table 5.
- H. Receivables from related parties reaching NT\$100 million or 20% of paid-in capital or more: Please refer to table 6.
- I. Trading in derivative instruments undertaken during the reporting periods: Please refer to Note 6(2).

J. Significant inter-company transactions during the reporting periods: Please refer to table 7.

## (2) <u>Information on investees</u>

Names, locations and other information of investee companies (not including investees in Mainland China): Please refer to table 8.

### (3) Information on investments in Mainland China

- A. Basic information: Please refer to table 9.
- B. Significant transactions, either directly or indirectly through a third area, with investee companies in the Mainland Area: The Company appointed Foxconn (Far East) Limited's Mainland investee to render processing services and to trade. The transactions were eliminated in the consolidated financial statements. For significant transactions of processing services, trading, receivables and payables, endorsements and guarantees or collaterals provided, and financing, please refer to Note 13(1) A, B, G and H.

### (4) Major shareholders

For the names, number and ratio of shares held by shareholders holding over 5% of the Company's shares: Please refer to Table 11.

### 14. SEGMENT INFORMATION

### (1) General information

The Group has adopted eCMMS (E-enabled Components, Modules, Moves & Services) strategy, and provided a one-stop shop to its customers, which are primarily in the 3C industries, with a total solution for design, development, engineering, procurement, manufacturing, logistics and after-sales service. The Group segregates operating segments from both a customer service and product perspective.

In accordance with IFRS No. 8, "Operating Segments", the Group has determined the operating segments and reportable operating segments. Operating segments which have met certain quantitative threshold are disclosed individually or aggregately as reportable operating segments; other segments which have not met the quantitative threshold are included in the 'all other segments'. The Group has identified the electronic manufacturing integrated services department, which provides global 3C production-related one-stop services, as a reportable operating segment.

### (2) Measurement of segment information

The chief operating decision maker assesses performance and allocates resources of the operating segments based on each operating segment's revenue and operating income after adjusting the internal costs and allocated expenses. Except for the recognition of internal costs which shall be in accordance with the Group's related internal calculation basis, the operating segments' accounting policies are the same as disclosed in Note 4.

### (3) Segment information

The financial information of reportable segments provided to chief operating decision maker is as follows:

		Years ended	Dece	mber 31,
		2020		2019
		Electronic		Electronic
	I	Manufacturing	]	Manufacturing
	Int	egration Service	Int	egration Service
Net external revenue	\$	5,519,321,881	\$	5,114,320,217
Revenue from internal customers		321,786,196		307,961,623
Segment revenue	\$	\$ 5,841,108,077		5,422,281,840
Segment profit	\$	139,694,514	\$	151,924,612

# (4) Reconciliation for segment income (loss)

Sales between segments are carried out at arm's length. The revenue from external parties reported to the chief operating decision-maker is measured in a manner consistent with that in the income statement.

A reconciliation of reportable segment profit or loss to the profit before tax and discontinued operations for the years ended December 31, 2020 and 2019 is provided as follows:

		Years ended l	Dece	mber 31,
Operating revenue		2020		2019
Total reported segment revenue	\$	5,841,108,077	\$	5,422,281,840
Other operating segment revenue		140,062,007		73,929,968
Elimination of intersegment revenue	(	623,147,019)	(	153,400,813)
Total corporate revenue	\$	5,358,023,065	\$	5,342,810,995
		Years ended l	Dece	mber 31,
Profit and loss		2020		2019
Profit of reported segment	\$	139,694,514	\$	151,924,612
Profit of other operating segments				
Elimination of intersegment transactions and				
internal costs and allocated expenses		10,002,197		7,120,189
adjustments	(	4,224,477)		4,833,146
Profit before income tax	\$	145,472,234	\$	163,877,947

# (5) Geographical information

	Year ended Dec	ceml	ber 31, 2020	Year ended Dec	ceml	per 31, 2019
			Non-current			Non-current
	Revenue		assets	Revenue		assets
U.S.A	\$ 1,731,206,941	\$	23,037,241	\$ 1,743,726,612	\$	17,469,867
Ireland	1,689,433,499		1,612	1,423,594,027		1,201
China	509,164,254		264,875,861	560,194,840		271,073,387
Singapore	370,084,875		43,967	501,088,752		7,780
Japan	223,293,804		403,507	196,914,882		399,603
Taiwan	137,320,445		52,808,106	110,917,511		49,882,132
Others	697,519,247		63,768,396	806,374,371		57,085,187
	\$ 5,358,023,065	\$	404,938,690	\$ 5,342,810,995	\$	395,919,157

# (6) Major customer information

		Years ended I	Decembe	er 31,
	2	.020		2019
	Revenue	(in million)	Reve	nue (in million)
Client E	\$	2,891,396	\$	2,680,870

Table 1

Expressed in thousands of TWD (Except as otherwise indicated)

					Maximum												
					outstanding					Amount of	Reason						
			General	Is a	balance during					transactions	for short-	Allowance	Co	llateral	Limit on loans	Ceiling on	
			ledger	related	the year ended	Balance at	Actual amount	Interest	Nature of	with the	term	for doubtful			granted to	total loans	
No		Borrower	account	party	December 31, 2020 D		drawn down	rate (%)	loan	borrower	financing	accounts	Item	Value	a single party	granted	Footnote
1	Hyield Venture Capital Co., Ltd.	Jusda International Logistics (Taiwan) Co., Ltd.	Other Receivables	Y	\$ 60,000 \$	\$ 60,000	\$ 60,000	2.000	Short term financing	\$ -	Business operation	\$ -	None	\$ -	\$ 2,489,853	\$ 9,959,412	Note 1
1	Hyield Venture Capital Co., Ltd.	Linkooh Technology Inc.	Other Receivables	Y	30,000	10,000	10,000	2.000	Short term financing	-	Business operation	-	None	-	2,489,853	9,959,412	Note 1
1	Hyield Venture Capital Co., Ltd.	Foxnum Technology Co., Ltd.	Other Receivables	Y	322,000	267,000	267,000	0.900	Short term financing	-	Business operation	-	None	-	2,489,853	9,959,412	Note 1
2	Bon Shin International Investment Co., Ltd.	Flnet Co., Ltd.	Other Receivables	Y	170,000	-	-	N/A	Short term financing	-	Business operation	-	None	-	1,868,741	7,474,963	Note 1
2	Bon Shin International Investment Co., Ltd.	Altus Technology Inc.	Other Receivables	Y	220,000	220,000	220,000	2.000	Short term financing	-	Business operation	-	None	-	1,868,741	7,474,963	Note 1
2	Bon Shin International Investment Co., Ltd.	Jusda International Logistics (Taiwan) Co., Ltd.	Other Receivables	Y	60,000	-	-	N/A	Short term financing	-	Business operation	-	None	-	1,868,741	7,474,963	Note 1
2	Bon Shin International Investment Co., Ltd.	Big Innovation Company Ltd.	Other Receivables	Y	25,000	25,000	25,000	2.000	Short term financing	-	Business operation	-	None	-	1,868,741	7,474,963	Note 1
2	Bon Shin International Investment Co., Ltd.	Breaktime Inc.	Other Receivables	Y	30,000	30,000	30,000	0.900	Short term financing	-	Business operation	-	None	-	1,868,741	7,474,963	Note 1
3		Hongfuzhun Precision Shenzhen Co., Ltd.	Other Receivables	Y	657,300	-	-	N/A	Short term financing	-	Business operation	-	None	-	11,506,811	23,013,622	Note 2

			General	Is a	Maximum outstanding balance during					Amount of transactions	Reason for short-	Allowance	Col	llateral	Limit on loans	Ceiling on	
No	Creditor	Borrower	ledger account	related party	the year ended December 31, 2020	Balance at	Actual amount drawn down	Interest rate (%)	Nature of loan	with the borrower	term financing	for doubtful accounts	Itam	Value	granted to a single party	total loans granted	Esstuata
No. 3	Premier Image Technology (China) Ltd.	Shenzhen Xunfeng	Other Receivables		\$ 697,472			3.915	Short term financing		Business operation		Item None		- \$ 2,301,362	_ <u> </u>	Note 2
4	Foxconn Precision Component (Shenzhen) Co., Ltd.	,	Other Receivables	N	175,280	174,184	174,184	3.915	Short term financing	-	Business operation	-	None		- 215,930	863,722	Note 2
4	Foxconn Precision Component (Shenzhen) Co., Ltd.	Industry (Shenzhen)	Other Receivables	Y	876,400	827,374	827,374	3.465	Short term financing	-	Business operation	-	None		- 4,318,610	8,637,220	Note 2
5	Fuhuajie Industrial (Shenzhen) Co., Ltd.	Shenzhen Xunfeng Business Co., Ltd.	Other Receivables	N	196,164	-	-	N/A	Short term financing	-	Business operation	-	None		- 256,146	1,024,585	Note 2
6	Futaihua Industrial (Shenzhen) Co., Ltd.	Shenzhen Xunfeng Business Co., Ltd.	Other Receivables	N	197,190	195,957	195,957	3.915	Short term financing	-	Business operation	-	None		- 25,061,638	100,246,550	Note 2
7	Ur Materials (Shenzhen) Co., Ltd.	U	Other Receivables	Y	227,864	161,120	161,120	3.915	Short term financing	-	Business operation	-	None		- 2,192,471	4,384,941	Note 2
8	Hongfujin Precision Industry (Shenzhen) Co., Ltd.	Hon Fu Cheng Precision Electronics (Chengdu) Co., Ltd.	Other Receivables	Y	6,573,000	6,531,900	6,531,900	3.500	Short term financing	-	Business operation	-	None		- 251,112,268	502,224,537	Note 2
9	Jusda Supply Chain Management International Ltd.	Guangzhou Jusda Supply Chain Management Co., Ltd.	Other Receivables	Y	213,165	-	-	N/A	Short term financing	-	Business operation	-	None		- 4,621,478	9,242,957	Note 6
9	Jusda Supply Chain Management International Ltd.		Other Receivables	Y	3,067,400	3,048,220	3,048,220	3.915	Short term financing	-	Business operation	-	None		- 4,621,478	9,242,957	Note 6
9	Jusda Supply Chain Management International Ltd.		Other Receivables	Y	152,572	-	-	N/A	Short term financing	-	Business operation	-	None		- 4,621,478	9,242,957	Note 6
9	Jusda Supply Chain Management International Ltd.		Other Receivables	Y	65,388	-	-	N/A	Short term financing	-	Business operation	-	None		- 4,621,478	9,242,957	Note 6

			General	Is a	outstanding balance during					Amount of transactions	Reason for short-	Allowance	Colla	ateral	Limit	on loans	Ceiling on	
Ŋ	G III	D	ledger	related	the year ended	Balance at	Actual amount	Interest		with the	term	for doubtful	<b>.</b>	** •	_	nted to	total loans	
<u>N</u>	O. Creditor  Jusda Supply Chain  Management  International Ltd.	Shenzhen Topone Logistics Co., Ltd.	Other Receivables		December 31, 2020 \$ 65,388		drawn down \$ -	rate (%) N/A	Short term financing	\$ -	Business operation	\$ -	Item None	Value \$		gle party -,621,478 \$	granted 9,242,957	Note 6
ğ	Jusda Supply Chain Management International Ltd.	Kaopu (Shaanxi) Logistics Co., Ltd.	Other Receivables	Y	74,494	74,028	-	N/A	Short term financing	-	Business operation	-	None		. 4	4,621,478	9,242,957	Note 6
Ģ	Jusda Supply Chain Management International Ltd.	Kaopu (Xinjiang) Supply Chain Management International Ltd.	Other Receivables	Y	83,258	82,737	-	N/A	Short term financing	-	Business operation	-	None		- 4	4,621,478	9,242,957	Note 6
Ç	Jusda Supply Chain Management International Ltd.	Kaopu (Inner Mongolia) Supply Chain Management International Ltd.	Other Receivables	Y	131,460	130,638	76,206	6.000	Short term financing	-	Business operation	•	The equity of Shanghai Topone Logistics Co., Ltd. held by a third party is pledged	260,579	4	,621,478	9,242,957	Note 6
Ş	Jusda Supply Chain Management International Ltd.	Kaopu Information Technology (Tianjin) Co., Ltd.	Other Receivables	Y	157,752	156,766	156,766	6.000	Short term financing	-	Business operation	•	The equity of Shanghai Topone Logistics Co., Ltd. held by a third party is pledged	260,579	4	,621,478	9,242,957	Note 6
Ģ	Jusda Supply Chain Management International Ltd.	Shandong Anjie Supply Chain Management Co., Ltd.	Other Receivables	N	1,242,367	1,223,643	1,223,643	3.850	Short term financing	-	Business operation		The equity of Grand Talent Limited held by a third party is pledged	1,380,408	. 4	4,621,478	9,242,957	Note 6
1	O Zhengzhou Jusda Industrial Park Development Co., Ltd.	Shenzhen Fertile Plan International Logistics Co., Ltd.	Other Receivables	Y	289,212	287,404	287,404	3.465	Short term financing	-	Business operation	-	None		-	647,245	1,294,491	Note 2
1	1 Kaopu Information Technology (Beijing) Co., Ltd.	Xilingol League Beiguobatuo Supply Chain Management Co., Ltd.	Other Receivables	Y	4,359	-	-	N/A	Short term financing	-	Business operation	-	None			628	2,513	Note 2

			General ledger	Is a related	outstanding balance during the year ended	Balance at	Actual amount	Interest	Nature of	Amount of transactions with the	Reason for short- term	Allowance _ for doubtful	Co	llateral	Limit on loans	Ceiling on total loans	
No.	Creditor	Borrower	account	party	December 31, 2020	December 31, 2020	drawn down	rate (%)	loan	borrower	financing	accounts	Item	Value	a single party	granted	Footnote
	Kaopu Information Technology (Beijing) Co., Ltd.	Guangzhou Mengtong Logistics Co., Ltd.	Other	Y				N/A	Short term financing		Business operation	· <del></del>	None	-	\$ 628		Note 2
12	Shenzhen Fertile Plan International Logistics Co., Ltd.	Guangzhou Jusda Supply Chain Management Co., Ltd.	Other Receivables	Y	261,552	-	-	N/A	Short term financing	-	Business operation	-	None	-	2,678,110	5,356,220	Note 2
13	Jusda International Limited	Jusda Supply Chain Management Corporation	Other Receivables	Y	91,065	34,176	34,176	1.090	Short term financing	-	Business operation	-	None	-	3,300,260	6,600,520	Note 2
13	Jusda International Limited	Jusda Supply Chain Management Mexico., S. De R.L. De C.V.	Other Receivables	Y	82,572	79,744	79,744	1.01- 1.42	Short term financing	-	Business operation	-	None	-	3,300,260	6,600,520	Note 2
13	Jusda International Limited	Jusda Europe S.R.O	Other Receivables	Y	105,770	99,680	99,680	1.420	Short term financing	-	Business operation	-	None	-	3,300,260	6,600,520	Note 2
14	Jusda Europe S.R.O	. Jusda NL, B.V.	Other Receivables	Y	31,572	31,518	31,518	0.600	Short term financing	-	Business operation	-	None	-	108,225	216,451	Note 2
15	Chongqingshi Futaitong Plan Logistics Co., Ltd.	Shenzhen Fertile Plan International Logistics Co., Ltd.	Other Receivables	Y	108,980	-	-	N/A	Short term financing	-	Business operation	-	None	-	447,465	894,930	Note 2
16	Hongzhun Precision Tooling (Kunshan) Co., Ltd.	Nanjing Hongfuxia Precision Electronics Co., Ltd.		Y	1,743,680	-	-	N/A	Short term financing	-	Business operation		None		16,619,334	33,238,668	Note 2
16	Hongzhun Precision Tooling (Kunshan) Co., Ltd.	Hongqing Precision Machine Co., Ltd.	Other Receivables	Y	438,200	435,460	435,460	3.850	Short term financing	-	Business operation		None	-	16,619,334	33,238,668	Note 2
17	Fuxiang Precision Industrial (Kunshan) Co., Ltd.	Huaian Mingyang Real Estate Development Co., Ltd.	Other Receivables	Y	287,707	-	-	N/A	Short term financing	-	Business operation	-	None	-	32,673,762	65,347,525	Note 2
18	Fu Ding Electronical Technology (Jiashan) Co., Ltd.	Nanjing Hongfuxia Precision Electronics		Y	1,291,650	-	-	N/A	Short term financing	-	Business operation	-	None	-	62,396,229	124,792,458	Note 2

					Maximum outstanding					Amount of	Reason							
			General	Is a related	balance during the year ended	Balance at	Actual amount	Interest	Nature of	transactions with the	for short- term	Allowance for doubtful	Col	lateral		Limit on loans granted to	Ceiling on total loans	
No.	Creditor	Borrower	ledger account		December 31, 2020 1		drawn down	rate (%)	loan	borrower	financing	accounts	Item	Value	;	a single party	granted	Footnote
18	Fu Ding Electronical Technology (Jiashan) Co., Ltd.	Beijing Hengyu New Energy Auto Rental Co., Ltd.	Other Receivables		\$ 154,246		\$ 153,282	5.000	Short term financing	\$ -	Business operation	\$ -	None	\$	-		\$ 12,479,246	
18	Fu Ding Electronical Technology (Jiashan) Co., Ltd.	Shanghai Foxconn Co., Ltd.	Other Receivables	Y	4,601,100	4,572,330	4,572,330	3.920	Short term financing	-	Business operation	-	None		-	62,396,229	124,792,458	Note 2
19	Fuzhun Precision Tooling (Huaian) Co., Ltd.	Nanjing Hongfuxia Precision Electronics Co., Ltd.		Y	2,833,480	-	-	N/A	Short term financing	-	Business operation	-	None		-	9,713,111	19,426,223	Note 2
20	Huaian Mingyang Real Estate Development Co., Ltd.	Fuyu (Funing) Energy Technology Co., Ltd.	Other Receivables	Y	13,078	-	-	N/A	Short term financing	-	Business operation	-	None		-	1,236,436	2,472,872	Note 2
21	Foxway Precision Industry (Hangzhou) Co., Ltd.	Nanjing Hongfuxia Precision Electronics Co., Ltd.		Y	871,840	217,730	217,730	3.915	Short term financing	-	Business operation	-	None		-	2,225,440	4,450,879	Note 2
22	0 3	Foxconn Precision Electronics (Yantai) Co., Ltd.		Y	2,989,968	2,805,280	2,805,280	1.000	Short term financing	-	Business operation	-	None		-	85,950,855	171,901,710	Note 2
22	Hongfujin Precision Electronics (Yantai) Co., Ltd.	Synergy Technology (Chengdu) Co., Ltd.		Y	367,930	-	-	N/A	Short term financing	-	Business operation	-	None		-	4,297,543	17,190,171	Note 2
22	Hongfujin Precision Electronics (Yantai) Co., Ltd.	Hongfutai Precision Electronics (Yantai) Co., Ltd.		Y	3,035,500	-	-	N/A	Short term financing	-	Business operation	-	None		-	85,950,855	171,901,710	Note 2
22	Hongfujin Precision Electronics (Yantai) Co., Ltd.		Other Receivables	Y	2,177,300	2,177,300	2,177,300	3.000	Short term financing	-	Business operation	-	None		-	85,950,855	171,901,710	Note 2
22	Hongfujin Precision Electronics (Yantai) Co., Ltd.	Yantai Fuhuada Precision Electronics Co., Ltd.	Other Receivables	Y	4,978,987	4,692,308	4,692,308	1.000	Short term financing	-	Business operation	-	None		-	85,950,855	171,901,710	Note 2
23	Hongfujin Precision Electronics (Zhengzhou) Co., Ltd.	Zhengzhou Fulianwang Electronic Technology Co., Ltd.	Other Receivables	Y	1,945,440	-	-	N/A	Short term financing	-	Business operation	-	None		-	244,617,778	489,235,557	Note 2

					outstanding					Amount of	Reason							
			General	Is a	balance during					transactions	for short-	Allowance	Col	lateral	Ι	Limit on loans	Ceiling on	
			ledger	related	the year ended	Balance at	Actual amount	Interest	Nature of	with the	term	for doubtful			,	granted to	total loans	
No.	Creditor	Borrower	account	party	December 31, 2020 December 31, 2020	ecember 31, 2020	drawn down	rate (%)	loan	borrower	financing	accounts	Item	Value		a single party	granted	Footnote
23	Hongfujin Precision Electronics (Zhengzhou) Co., Ltd.	Fuyang Soleros Technology (Nanyang) Co., Ltd.	Other Receivables	Y	\$ 3,217,275 \$	2,046,662	2,046,662	3.915	Short term financing	\$ -	Business operation	\$ -	None	\$	- \$	244,617,778	\$ 489,235,557	Note 2
23	Hongfujin Precision Electronics (Zhengzhou) Co., Ltd.	Hongfusheng Precision Electronics (Zhengzhou) Co., Ltd.	Other Receivables	Y	376,803	-	-	N/A	Short term financing	-	Business operation	-	None		-	244,617,778	489,235,557	Note 2
23	Hongfujin Precision Electronics (Zhengzhou) Co., Ltd.	Nanjing Hongfuxia Precision Electronics Co., Ltd.		Y	4,249,700	-	-	N/A	Short term financing	-	Business operation	-	None		-	244,617,778	489,235,557	Note 2
23	Hongfujin Precision Electronics (Zhengzhou) Co., Ltd.	First Special Material (Henan) Limited	Other Receivables	Y	131,460	130,638	130,638	3.915	Short term financing	-	Business operation	-	None		-	244,617,778	489,235,557	Note 2
23	Hongfujin Precision Electronics (Zhengzhou) Co., Ltd.	Shandong Chengshang Energy Co., Ltd.	Other Receivables	Y	394,380	391,914	391,914	3.915	Short term financing	-	Business operation	-	None		-	244,617,778	489,235,557	Note 2
23	Hongfujin Precision Electronics (Zhengzhou) Co., Ltd.	Dongyi GCL-Power Photovoltaic Technology Co., Ltd.	Other Receivables	Y	438,200	435,460	435,460	3.915	Short term financing	-	Business operation	-	None		-	244,617,778	489,235,557	Note 2
23	Hongfujin Precision Electronics (Zhengzhou) Co., Ltd.	Inner Mongolia Xin Jing Photovoltaic Power Generation Co., Ltd.	Other Receivables	Y	652,918	648,835	648,835	3.915	Short term financing	-	Business operation	-	None		-	244,617,778	489,235,557	Note 2
23	Hongfujin Precision Electronics (Zhengzhou) Co., Ltd.	Lankao Yufu Precision Technology Co., Ltd.	Other Receivables	Y	2,191,000	2,177,300	2,177,300	3.915	Short term financing	-	Business operation	-	None		-	244,617,778	489,235,557	Note 2
24	Hongfujin Precision Electronics (Chengdu) Co., Ltd.	Precision Electronics	Other Receivables	Y	648,480	-	-	N/A	Short term financing	-	Business operation	-	None		-	130,296,234	260,592,468	Note 2
25	Foxconn Precision Electronics (Taiyuan) Co., Ltd.	WWW (Jincheng) Co., Ltd.	Other Receivables	Y	1,062,425	996,800	996,800	1.400	Short term financing	-	Business operation	-	None		-	88,320,844	176,641,688	Note 2

			General	Is a	outstanding balance during					Amount of transactions	Reason for short-	Allowance	Col	llateral	Limit on loans	Ceiling on	
No.	Creditor	Borrower	ledger account	related party	the year ended December 31, 2020	Balance at	Actual amount drawn down	Interest rate (%)	Nature of loan	with the borrower	term financing	for doubtful accounts	Item	Value	granted to a single party	total loans granted	Footnata
	Fujin Precision Industrial (Jincheng) Co., Ltd.	Hon Fu Cheng	Other	Y	\$ 4,354,600			3.000	Short term financing		Business operation		None	- — — —	\$ 69,059,778		Note 2
26	Fujin Precision Industrial (Jincheng) Co., Ltd.	Hongfujin Precision Electronics (Chengdu) Co., Ltd.	Other Receivables	Y	4,359,200	-	-	N/A	Short term financing	-	Business operation	-	None	-	69,059,778	138,119,555	Note 2
26	Fujin Precision Industrial (Jincheng) Co., Ltd.	WWW (Jincheng) Co., Ltd.	Other Receivables	Y	1,796,620	1,785,386	1,785,386	3.915	Short term financing	-	Business operation	-	None	-	69,059,778	138,119,555	Note 2
27	Funayuanchuang Technology Co.,	Tianjin Funayuanchuang Technology Co., Ltd.	Other Receivables	Y	56,966	56,610	56,610	3.850	Short term financing	-	Debt repayment	-	None	-	1,435,264	2,870,528	Note 2
28	Foxconn (Far East) Limited	Foxconn Singapore Pte. Ltd.	Other Receivables	Y	91,065	-	-	N/A	Short term financing	-	Business operation	-	None	-	2,506,008,210	5,012,016,421	Note 2
28	Foxconn (Far East) Limited	Ambit International Limited	Other Receivables	Y	612,108	-	-	N/A	Short term financing	-	Business operation	-	None	-	2,506,008,210	5,012,016,421	Note 2
28	Foxconn (Far East) Limited	Fullertain Information Technologies Limited	Other Receivables	Y	60,710	56,960	56,960	0.000	Short term financing	-	Business operation	-	None	-	2,506,008,210	5,012,016,421	Note 2
28	Foxconn (Far East) Limited	Big Innovation Holding Limited	Other Receivables	Y	270,238	254,042	254,042	0.000	Short term financing	-	Business operation	-	None	-	2,506,008,210	5,012,016,421	Note 2
28	Foxconn (Far East) Limited	Pce Paragon Solutions Kft	Other Receivables	Y	1,424,000	1,424,000	1,424,000	0.000	Short term financing	-	Business operation	-	None	-	2,506,008,210	5,012,016,421	Note 2
29	Smart Technologies Inc.	Smart Technologies ULC	Other Receivables	Y	6,088,033	5,770,766	5,770,766	0-5.000	Short term financing	-	Business operation	-	None	-	259,455,417	518,910,835	Note 2
30	Smart Technologies Corp.	Smart Technologies ULC	Other Receivables	Y	614,689	576,720	576,720	0.180	Short term financing	-	Business operation	-	None	-	259,455,417	518,910,835	Note 2

			General	Is a	outstanding balance during					Amount of transactions	Reason for short-	Allowance	Col	lateral	Limit on loans	Ceiling on	
N	G I'	D	ledger	related	the year ended	Balance at	Actual amount	Interest	Nature of	with the	term	for doubtful		** .	granted to	total loans	
No. 31	Smart Technologies ULC	Smart Technologies (China) Co., Ltd.	Other Receivables	y Y	December 31, 2020 \$ 56,090		drawn down \$ 10,575	rate (%) 1.000	Short term financing	s -	Business operation	\$ -	Item None	\$ -	a single party \$ 259,455,417	granted \$ 518,910,835	Note 2
32	Global Services Solutions S.R.O.	Vaultdx S.R.O.	Other Receivables	Y	7,980	-	-	N/A	Short term financing	-	Business operation	-	None	-	410,166	820,333	Note 2
33	Pce Paragon Solutions Kft	Foxconn Europe Digital Solutions S.R.O.	Other Receivables	Y	174,600	39,872	39,872	0.9505	Short term financing	-	Business operation	-	None	-	60,311,892	120,623,784	Note 2
34	Foxconn (Kunshan) Computer Connector Co., Ltd.	r Hongteng Technology Co.,	Other Receivables	Y	65,388	-	-	N/A	Short term financing	-	Business operation	-	None	-	1,980,961	3,961,922	Note 3
35	Fuyu Electronical Technology (Huaian) Co., Ltd.	Ltd. Fumeng Electronical Technology (Heze) Co., Ltd.		Y	175,280	174,184	174,184	3.915	Short term financing	-	Business operation	-	None	-	2,261,164	4,522,327	Note 3
36	Shunsin Technology (Samoa) Corporation Limited	Microelectronics	Other Receivables	Y	32,694	-	-	N/A	Short term financing	-	Business operation	-	None	-	94,097	376,387	Note 2
36	Shunsin Technology (Samoa) Corporation Limited	Shunsin Technology Holdings Limited	Other Receivables	Y	701,120	696,736	632,995	0.000	Short term financing	-	Business operation	-	None	-	3,763,868	3,763,868	Note 4
37	FIH Precision Component (Beijing) Co., Ltd.	Guizhou Fuzhikang Precision Electronics Co., Ltd.		Y	1,525,720	-	-	N/A	Short term financing	-	Business operation	-	None	-	23,640,366	47,280,732	Note 5
37	FIH Precision Component (Beijing) Co., Ltd.	TNS Mobile (Beijing) Co., Ltd.	Other Receivables	Y	1,533,700	1,524,110	1,524,110	3.915	Short term financing	-	Business operation	-	None	-	23,640,366	47,280,732	Note 5
37	FIH Precision Component (Beijing) Co., Ltd.	FIH (Tianjin) Precision Industry Co., Ltd.	Other Receivables	Y	3,637,060	3,614,318	3,614,318	3.850- 3.915	Short term financing	-	Business operation	-	None	-	23,640,366	47,280,732	Note 5
38	FIH Precision Electronics (Lang Fang) Co., Ltd.	Guizhou Fuzhikang Precision Electronics Co., Ltd.		Y	1,307,760	-	-	N/A	Short term financing	-	Business operation	-	None	-	33,907,171	67,814,342	Note 5

			General	Is a	outstanding balance during					Amount of transactions	Reason for short-	Allowance	Col	lateral	I	Limit on loans	Ceiling on	
No	. Creditor	Borrower	ledger account	related	the year ended December 31, 2020	Balance at	Actual amount drawn down	Interest rate (%)	Nature of loan	with the borrower	term financing	for doubtful accounts	Itam	Value		granted to a single party	total loans granted	F44-
	FIH Precision Electronics (Lang Fang) Co., Ltd.	Shenzhen Next Generation Communications Limited	Other Receivables	Y				3.915	Short term financing		Business operation		Item None			33,907,171		Note 5
38	FIH Precision Electronics (Lang Fang) Co., Ltd.	Hengyang Futaihong Precision Industry Co., Ltd.	Other Receivables	Y	438,200	435,460	435,460	3.915	Short term financing	-	Business operation	-	None		-	33,907,171	67,814,342	Note 5
38	FIH Precision Electronics (Lang Fang) Co., Ltd.	Shenzhen Futaihong Precision Industry Co., Ltd.	Other Receivables	Y	4,795,120	1,306,380	1,306,380	3.915	Short term financing	-	Business operation	-	None		-	33,907,171	67,814,342	Note 5
39	Honxun Electrical Industry (Hangzhou) Co., Ltd.	Guizhou Fuzhikang Precision Electronics Co., Ltd.		Y	871,840	-	-	N/A	Short term financing	-	Business operation	-	None		-	19,151,271	38,302,542	Note 5
40	FIH Mobile Limited	TNS Mobile Oy	Other Receivables	Y	740,750	-	-	N/A	Short term financing	-	Business operation	-	None		-	5,911,761	23,647,043	Note 5
40	FIH Mobile Limited	Fushan Technology (Vietnam) Limited Liability Company	Other Receivables	Y	900,600	854,400	854,400	0.900	Short term financing	-	Business operation	-	None		-	5,911,761	23,647,043	Note 5
40	FIH Mobile Limited	TNS Limited	Other Receivables	Y	3,344,366	2,921,122	2,921,122	0.000	Short term financing	-	Business operation	-	None		-	5,911,761	23,647,043	Note 5
40	FIH Mobile Limited	Chief Expertise Limited	Other Receivables	Y	3,252,177	3,125,954	3,125,954	0.000	Short term financing	-	Business operation	-	None		-	5,911,761	23,647,043	Note 5
41	Hongfujin Precision Industry (Wuhan) Co., Ltd.		Other Receivables	Y	131,460	-	-	N/A	Short term financing	-	Business operation	-	None		-	40,086,636	80,173,271	Note 2
41	Hongfujin Precision Industry (Wuhan) Co., Ltd.	Fuguikang Precision Electrons (Guizhou) Co., Ltd.		Y	1,095,500	1,088,650	1,088,650	3.915	Short term financing	-	Business operation	-	None		-	40,086,636	80,173,271	Note 2
42	Shenzhenshi Yuzhan Precision Technology Co., Ltd.	Nanning Fugui Precision Industrial Co., Ltd.	Other Receivables	Y	3,051,440	-	-	N/A	Short term financing	-	Business operation	-	None		-	90,887,655	181,775,310	Note 7

			General	Is a	outstanding balance during					Amount of transactions	Reason for short-	Allowance	Col	lateral	_	on loans	Ceiling on	
No.	Creditor	Borrower	ledger account	related party	•	Balance at December 31, 2020	Actual amount drawn down	Interest rate (%)	Nature of loan	with the borrower	term financing	for doubtful accounts	Item	Value	U	anted to ngle party	total loans granted	Footnata
	Shenzhenshi Yuzhan Precision Technology Co., Ltd.	Wuhan Yuzhan Precision Technology Co., Ltd.	Other Receivables	<u> </u>				3.915	Short term financing		Business operation	· <del></del>	None			0,887,655 \$	181,775,310	Note 7
42	Shenzhenshi Yuzhan Precision Technology Co., Ltd.	Shenzhen Fugui Precision Industrial Co., Ltd.	Other Receivables	Y	18,874,680	5,225,520	5,225,520	3.915	Short term financing	-	Business operation	-	None	-	90	0,887,655	181,775,310	Note 7
43	Futaihua Precision Electronics (Zhengzhou) Co., Ltd.	Hebi Yuzhan Precision Technology Co., Ltd.	Other Receivables	Y	2,191,000	2,177,300	2,177,300	3.915	Short term financing	-	Business operation	-	None	-	90	0,887,655	181,775,310	Note 7
43	Futaihua Precision Electronics (Zhengzhou) Co., Ltd.	Hongfujing Precision Electronics (Tianjin) Co., Ltd.	Other Receivables	Y	6,134,800	6,096,440	6,096,440	3.915	Short term financing	-	Business operation	-	None	-	90	0,887,655	181,775,310	Note 7
43	Futaihua Precision Electronics (Zhengzhou) Co., Ltd.	Shenzhen Fugui Precision Industrial Co., Ltd.	Other Receivables	Y	23,975,600	10,886,500	10,886,500	3.915	Short term financing	-	Business operation	-	None	-	90	0,887,655	181,775,310	Note 7
44	Henan Yuzhan Technology Limited	Lankao Yuzhan Intelligent Manufacturing Technology Co., Ltd.	Other Receivables	Y	2,177,300	2,177,300	435,460	3.465	Short term financing	-	Business operation	-	None	-	90	0,887,655	181,775,310	Note 7
44		Nanning Fugui Precision Industrial Co., Ltd.	Other Receivables	Y	3,923,280	-	-	N/A	Short term financing	-	Business operation	-	None	-	90	0,887,655	181,775,310	Note 7
45	Futaihua Precision Electronics (Jiyuan) Co., Ltd.	Wuhan Yuzhan Precision Technology Co., Ltd.	Other Receivables	Y	1,314,600	1,306,380	1,306,380	3.915	Short term financing	-	Business operation	-	None	-	90	0,887,655	181,775,310	Note 7
45	Futaihua Precision Electronics (Jiyuan) Co., Ltd.	Shenzhen Fugui Precision Industrial Co., Ltd.	Other Receivables	Y	5,696,600	5,660,980	5,660,980	3.915	Short term financing	-	Business operation	-	None	-	90	0,887,655	181,775,310	Note 7
46	Ambit Microsystem (Shanghai) Co., Ltd.		Other Receivables	Y	1,072,425	-	-	N/A	Short term financing	-	Business operation	-	None	-	90	0,887,655	181,775,310	Note 7
47	IPL International Limited	Foxconn Technology CZ	Other Receivables	Y	1,951,300	1,851,200	1,851,200	0.000	Short term financing	-	Business operation	-	None	-	90	0,887,655	181,775,310	Note 7

					Maximum													
					outstanding					Amount of	Reason							
			General	Is a	balance during					transactions	for short-	Allowance	Col	lateral	I	Limit on loans	Ceiling on	
			ledger	related	the year ended	Balance at	Actual amount	Interest	Nature of	with the	term	for doubtful				granted to	total loans	
No	o. Creditor	Borrower	account	party	December 31, 2020	December 31, 2020	drawn down	rate (%)	loan	borrower	financing	accounts	Item	Value		a single party	granted	Footnote
47	7 IPL International Limited	Foxconn CZ S.R.O.	Other Receivables	Y	\$ 4,219,500	\$ 4,129,600	\$ 4,129,600	0.000	Short term financing	\$ -	Business operation	\$ -	None	\$	- \$	90,887,655	\$ 181,775,310	Note 7
47	7 IPL International Limited	Focus PC Enterprises Limited	Other Receivables	Y	13,570,540	11,676,800	11,676,800	0.000	Short term financing	-	Business	-	None		-	90,887,655	181,775,310	Note 7
47	7 IPL International Limited	Cloud Network Technology Kft.	Other Receivables	Y	14,693,100	14,524,800	14,524,800	0.83- 2.46	Short term financing	-	Business	-	None		-	90,887,655	181,775,310	Note 7
47	7 IPL International Limited	Cloud Network Technology Singapore Pte. Ltd.	Other Receivables	Y	34,222,800	29,619,200	29,619,200	0.000	Short term financing	-	Business operation	-	None		-	90,887,655	181,775,310	Note 7
48	3 Foxconn CZ S.R.O.	Safedx S.R.O.	Other Receivables	Y	21,399	21,362	21,362	0.600	Short term financing	-	Business operation	-	None		-	90,887,655	181,775,310	Note 7
48	Foxconn CZ S.R.O.	Foxconn Technology CZ	Other Receivables	Y	1,973,075	1,139,200	1,139,200	0.690	Short term financing	-	Business operation	-	None		-	90,887,655	181,775,310	Note 7
49	Cloud Network Technology Kft.	FII USA Inc.	Other Receivables	Y	6,251,770	6,180,160	6,180,160	0.84- 2.46	Short term financing	-	Business operation	-	None		-	90,887,655	181,775,310	Note 7
50	Hongfujing Precision Electronics (Tianjin) Co., Ltd.	Langfang Yuzhan s Technology Limited	Other Receivables	Y	65,730	65,319	65,319	3.850	Short term financing	-	Business operation	-	None		-	90,887,655	181,775,310	Note 7
51	Jinchen Hongren Technology Co. Ltd	Wuhan Yuzhan Precision Technology Co., Ltd.	Other Receivables	Y	438,200	435,460	435,460	3.915	Short term financing	-	Business operation	-	None		-	90,887,655	181,775,310	Note 7
52	2 Sharp Jusda Logistics Corp.	Sharp Jusda Logistics Operation(Thailand) Co., Ltd.	Other Receivables	Y	13,845	13,815	13,815	1.200	Short term financing	-	Business operation	-	None		-	64,694	258,774	Note 2
53	Fenix Industria De Eletronicos Ltda.	Foxconn MOEBG Industria De Eletronicos Ltda Brazil	Other Receivables	Y	274,120	274,120	164,472	0.000	Short term financing	-	Business operation	-	None		-	1,474,784	2,949,567	Note 2

					Maximum												
					outstanding					Amount of	Reason						
			General	Is a	balance during					transactions	for short-	Allowance	Co	ollateral	Limit on loans	Ceiling on	
			ledger	related	the year ended	Balance at	Actual amount	Interest	Nature of	with the	term	for doubtful			granted to	total loans	
No.	Creditor	Borrower	account	party	December 31, 2020	December 31, 2020	drawn down	rate (%)	loan	borrower	financing	accounts	Item	Value	a single party	granted	Footnote
54	Fuhongyuan(Shenzh en) Environmental Technology Limited	25	Other Receivables	Y	\$ 30,482	\$ 30,482	\$ 30,482	3.465	Short term financing	\$ -	Business operation	\$ -	None	\$ -	\$ 105,641	\$ 105,641	Note 2
54	en) Environmental	Changchun Leiguan Environmental Plastic Products Co., Ltd.	Receivables	Y	108,865	108,865	108,865	3.465	Short term financing	-	Business operation	-	None	-	528,207	1,056,414	Note 2

- Note 1: The ceiling on total loans granted by a domestic subsidiary to all parties is 40% of the net assets value of lender; the ceiling on single loan granted by a domestic subsidiary to all parties is 10% of of the net assets value of lender.
- Note 2: The policy for loans granted mutually between overseas subsidiaries of which the Company directly or indirectly holds 100% of their voting shares is as follows: ceiling on total loans granted by an overseas subsidiary to all overseas subsidiary is 200% of the net assets value of lender.

The policy for loans granted by subsidiaries to the company is as follows: ceiling on total loans granted by a subsidiary is 40% of the net assets value of lender; limit on loans granted by a subsidiary to a single party is 10% of the net assets value of lender. The policy for loans granted by Smart Technologies Inc., Smart Technologies Corp. and Smart Technologies ULC are as follows:

ceiling on total loans to all parties is 40% of the Company's net assets; limit on loans to a single party is 20% of the Company's net assets.

The policy for loans granted by Premier Image Technology (China) Ltd. and Fuhongyuan(Shenzhen) Environmental Technology Limited are as follows:

ceiling on total loans to all parties is 40% of the net assets value of lender; limit on loans to a single party is 40% of the net assets value of lender.

- Note 3: The policy for loans granted by Foxconn Interconnect Technology Limited is as follows: ceiling on total loans to all parties is 40% of the net assets value of Foxconn Interconnect Technology Limited; limit on loans to a single party is 10% of the net assets value of Foxconn Interconnect Technology Limited. Except for overseas subsidiaries of which the Foxconn Interconnect Technology Limited directly or indirectly holds 100% of their voting shares is as follows: ceiling on total loans granted by overseas subsidiaries is 40% of the net assets value of Foxconn Interconnect Technology Limited; limit on loans granted by an overseas subsidiary to a single party is 20% of the net assets value of Foxconn Interconnect Technology Limited.
- Note 4: The policy for loans granted by Shunsin Technology Holdings Limited is as follows: ceiling on total loans to all parties is 40% of the net assets value of Shunsin Technology Holdings Limited; limit on loans to a single party is 10% of the net assets value of Shunsin Technology Holdings Limited.
  - The policy for loans granted by overseas subsidiaries of which Shunsin Technology Holdings Limited directly or indirectly holds 100% of their voting shares is as follows:
  - ceiling on total loans granted by overseas subsidiaries is 200% of the net assets value of lender; limit on loans granted by an subsidiary to a single party is 100% of the net assets value of lender.
  - Except for overseas subsidiaries of which the Shunsin Technology Holdings Limited directly or indirectly holds 100% of their voting shares loan to Shunsin Technology Holdings Limited is as follows:
  - ceiling on total loans granted by overseas subsidiaries is 400% of the net assets value of lender; limit on loans granted by an overseas subsidiary to a single party is 400% of the net assets value of lender.
- Note 5: The policy for loans granted by FIH Mobile Limited is as follows: ceiling on total loans to all parties is 40% of the net assets value of FIH Mobile Limited; limit on loans to a single party is 10% of the net assets value of FIH Mobile Limited.

  The policy for loans granted by overseas subsidiaries of which FIH Mobile Limited directly or indirectly holds 100% of their voting shares is as follows: ceiling on total loans granted by overseas subsidiaries is 400% of the net assets value of lender; limit on loans granted by an subsidiary to a single party is 200% of the net assets value of lender.
- Note 6: The policy for loans granted by Jusda Supply Chain Management International Ltd. is as follows: ceiling on total loans to all parties is 60% of the net assets value of lender; limit on loans to a single party is 30% of the net assets value of lender.
- Note 7: The policy for loans granted by overseas subsidiaries of which Foxconn Industrial Internet Co., Ltd. (FII) directly or indirectly holds 100% of their voting shares is as follows: ceiling on total loans granted by overseas subsidiaries
  - ceiling on total loans granted by overseas subsidiaries is 40% of the net assets value of lender; limit on loans granted by an overseas subsidiary to a single party is 40% of the net assets value of lender.

is 40% of the net assets value of FII; limit on loans granted by an subsidiary to a single party is 20% of the net assets value of FII. Except for subsidiaries of FII loan to FII is as follows:

- The subsidiaries of FII loan to subsidiaries of which FII directly or indirectly holds more than 50% of their voting shares or subsidiaries of which lender directly or indirectly holds more than 50% of their voting shares as follows:
- ceiling on total loans granted by overseas subsidiaries is 40% of the net assets value of lender; limit on loans granted by an overseas subsidiary to a single party is 10% of the net assets value of lender.
- Note 8: Shandong Jusda Supply Chain Management Co., Ltd. was renamed Shandong Anjie Supply Chain Management Co., Ltd. on April 16, 2020.
- Note 9: The net assets referred to above are based on the latest audited financial statements.

Table 2

Expressed in thousands of TWD (Except as otherwise indicated)

		Party bei	-						Ratio of accumulated			(=:-		,
No.	Endorser/ guarantor	Company name	Relationship with the endorser/ guarantor	Limit on endorsements/ guarantees provided for a single party	Maximum outstanding endorsement/ guarantee amount as of December 31, 2020	Outstanding endorsement/ guarantee amount at December 31, 2020	Actual amount	Amount of endorsements/ guarantees secured with collateral	endorsement/ guarantee amount to net asset value of the endorser/ guarantor company (%)	Ceiling on total amount of endorsements/ guarantees provided	Provision of endorsements/ guarantees by parent company to subsidiary	Provision of endorsements/ guarantees by subsidiary to parent company	Provision of endorsements/ guarantees to the party in Mainland China	Footnote
0	Hon Hai Precision Industry Co., Ltd.	Hon Hai Precision Industry Co., Ltd.	Note 1	\$ 648,638,544		\$ 19,500	\$ 19,500	\$ -	0.00	\$ 1,297,277,087	N	N	N	Note 4 · 8
0	Hon Hai Precision Industry Co., Ltd.	Foxconn Slovakia, Spol. S.R.O.	Note 2	648,638,544	5,253,000	5,253,000	4,552,600	-	0.40	1,297,277,087	Y	N	N	Note 4 \ 8
0	Hon Hai Precision Industry Co., Ltd.	Falcon Precision Trading Limited	Note 2	648,638,544	8,325,800	8,273,740	-	-	0.64	1,297,277,087	Y	N	N	Note 4 · 8
0	Hon Hai Precision Industry Co., Ltd.	AFE Inc.	Note 2	648,638,544	33,352,556	31,292,400	31,292,400	-	2.41	1,297,277,087	Y	N	N	Note 4 · 8
0	Hon Hai Precision Industry Co., Ltd.	Competition Team Technologies Limited	Note 2	648,638,544	39,001,400	37,189,200	28,480,000	-	2.87	1,297,277,087	Y	N	N	Note 4 · 8
0	Hon Hai Precision Industry Co., Ltd.	Foxconn (Far East) Limited	Note 2	648,638,544	123,680,000	113,920,000	70,687,800	-	8.78	1,297,277,087	Y	N	N	Note 4 \ 8
0	Hon Hai Precision Industry Co., Ltd.	Fuyu Properties (Shanghai) Co., Ltd.	Note 2	648,638,544	531,213	498,400	498,400	-	0.04	1,297,277,087	Y	N	Y	Note 4 · 8
1	Hongfujin Precision Electronics (Zhenzhou) Co., Ltd.	Hongfujin Precision Electronics (Zhenzhou) Co., Ltd.	Note 1	122,308,889	2,975,582	1,341,217	1,341,217	-	0.10	122,308,889	N	N	Y	Note 6 · 8

					Maximum				endorsement/			Provision of		
				Limit on	outstanding	Outstanding		Amount of	guarantee amount	Ceiling on	Provision of	endorsements/	Provision of	
			Relationship	endorsements/	endorsement/	endorsement/		endorsements/	to net asset value	total amount	endorsements/	guarantees by	endorsements/	
			with the	guarantees	guarantee	guarantee		guarantees	of the endorser/	of endorsements/	guarantees by	subsidiary to	guarantees to	
	Endorser/		endorser/	provided for a	amount as of	amount at December	Actual amount	secured with	guarantor company	guarantees	parent company	parent	the party in	
No.	guarantor	Company name	guarantor	single party	December 31, 2020	31, 2020	drawn down	collateral	(%)	provided	to subsidiary	company	Mainland China	Footnote
1	Hongfujin Precision Electronics (Zhenzhou) Co., Ltd.	Lankao Yufu Precision Technology Co., Ltd.	Note 3	\$ 122,308,889	\$ 6,974,720	\$ 6,549,138	\$ 6,549,138	\$ -	0.50	\$ 122,308,889	N	N	Y	Note 5 · 8
2	Jusda International Limited	Jusda Europe S.R.O.	Note 2	1,650,130	365,720	365,095	365,095	-	0.03	1,650,130	Y	N	N	Note 7 · 8
3	Q-Edge Corporation	AFE Inc.	Note 3	532,314	139,258	-	-	-	0.00	532,314	N	N	N	Note 5 · 8
4	Smart Technologies Inc.	Smart Technologies ULC	Note 2	259,455,417	1,365,975	1,281,600	1,124,960	-	0.10	648,638,544	N	N	N	Note 7 · 8
5	Shanghai Topone Logistics Co., Ltd.	Inner Mongolia Topone Logistics Co., Ltd.	Note 2	734,604	4,362	-	-	-	0.00	734,604	Y	N	Y	Note 7 · 8
5	Shanghai Topone Logistics Co., Ltd.	Chengdu Yipu Logistics Co., Ltd.	Note 2	734,604	5,124	3,033	3,033	-	0.00	734,604	Y	N	Y	Note 7 · 8
5	Shanghai Topone Logistics Co., Ltd.	Shandong Wangliu Logistics Co., Ltd.	Note 2	734,604	7,322	3,504	3,504	-	0.00	734,604	Y	N	Y	Note 7 · 8
5	Shanghai Topone Logistics Co., Ltd.	Wuhan Topone Logistics Co., Ltd.	Note 2	734,604	18,152	8,130	8,130	-	0.00	734,604	Y	N	Y	Note 7 · 8
5	Shanghai Topone Logistics Co., Ltd.	Guangzhou Wangliu Logistics Co., Ltd.	Note 2	734,604	25,783	15,495	15,495	-	0.00	734,604	Y	N	Y	Note 7 · 8

Party being Ratio of endorsed/guaranteed accumulated

Maximum endorsement/

					Maximum				endorsement/			Provision of		
			Dalatianahin	Limit on endorsements/	outstanding endorsement/	Outstanding endorsement/		Amount of endorsements/	guarantee amount to net asset value	Ceiling on total amount	Provision of endorsements/	endorsements/ guarantees by	Provision of endorsements/	
			with the	guarantees	guarantee	guarantee		guarantees	of the endorser/	of endorsements/	guarantees by	subsidiary to	guarantees to	
	Endorser/		endorser/	provided for a	amount as of	amount at December	Actual amount	secured with	guarantor company	guarantees	parent company	parent	the party in	
No.		Company name	guarantor	single party	December 31, 2020	31, 2020	drawn down	collateral	(%)	provided	to subsidiary	company	Mainland China	
5	Shanghai Topone Logistics Co., Ltd.	Xi'An Topone Logistics Co., Ltd.	Note 2	\$ 734,604	\$ 53,813	\$ 18,818	\$ 18,818	\$ -	0.00	\$ 734,604	Y	N	Y	Note 7 × 8
6	Pce Paragon Solutions Kft	Cloud Network Technology Kft	Note 2	30,155,946	73,921	71,342	71,342	-	0.01	30,155,946	N	N	N	Note 6 · 8
7	Lankao Yufu Precision Technology Co., Ltd.	Lankao Yufu Precision Technology Co., Ltd.	Note 1	8,549,343	301,385	261,276	261,276	-	0.02	8,549,343	N	N	Y	Note 6 · 8
8	Hongfusheng Precision Electronics (Zhengzhou) Co., Ltd.	Hongfusheng Precision Electronics (Zhengzhou) Co., Ltd.	Note 1	994,529	156,473	47,901	47,901	-	0.00	994,529	N	N	Y	Note 6 · 8
9	Foxconn Precision Electronics (Yantai) Co., Ltd.	Foxconn Precision Electronics (Yantai) Co., Ltd.	Note 1	2,704,563	59,206	17,418	17,418	17,418	0.00	2,704,563	N	N	Y	Note 6 \ 8
10		Hongfujin Precision Electronics (Yantai) Co., Ltd.	Note 1	42,975,427	38,750	30,482	30,482	30,482	0.00	42,975,427	N	N	Y	Note 6 · 8
11	Hongfutai Precision Electronics (Yantai) Co., Ltd.	-	Note 1	12,820,300	21,910	21,773	21,773	21,773	0.00	12,820,300	N	N	Y	Note 6 · 8
12	Yantai Futaitong International Logistics Co., Ltd.	Yantai Futaitong International Logistics Co., Ltd.	Note 1	22,882	2,180	-	-	-	0.00	22,882	N	N	Y	Note 6 · 8
13	Precision	Kunshan Fuchengke Precision . Electronical Co., Ltd.	Note 1	1,030,441	395,356	392,884	392,884	-	0.03	1,030,441	N	N	Y	Note 6 · 8

	Endorser/		Relationship with the endorser/	Limit on endorsements/ guarantees provided for a	Maximum outstanding endorsement/ guarantee amount as of	Outstanding endorsement/ guarantee amount at December	Actual amount	Amount of endorsements/ guarantees secured with	endorsement/ guarantee amount to net asset value of the endorser/ guarantor company	Ceiling on total amount of endorsements/ guarantees	Provision of endorsements/ guarantees by parent company	Provision of endorsements/ guarantees by subsidiary to parent	Provision of endorsements/ guarantees to the party in	
No.	guarantor	Company name	guarantor	single party	December 31, 2020	31, 2020	drawn down	collateral	(%)	provided	to subsidiary	company	Mainland China	Footnote
14	Kangzhun Electronic Technology (Kunshan) Co., Ltd.	Kangzhun Electronic Technology (Kunshan) Co., Ltd.	Note 1	\$ 6,510,945	\$ 4,795	\$ -	\$ -	\$ -	0.00	\$ 6,510,945	N	N	Y	Note 6 \ 8
15	Fuxiang Precision Industrial (Kunshan) Co., Ltd.	Fuxiang Precision Industrial (Kunshan) Co., Ltd.	Note 1	16,336,881	151,711	13,064	13,064	-	0.00	16,336,881	N	N	Y	Note 6 · 8
16		Hongzhaoda Integrated Innovative Service (Kunshan) Co., Ltd.	Note 1	429,752	1,753	1,742	1,742	-	0.00	429,752	N	N	Y	Note 6 · 8
17	Hongzhun Precision Tooling (Kunshan) Co., Ltd.	Hongzhun Precision Tooling (Kunshan) Co., Ltd.	Note 1	8,309,667	8,764	4,355	4,355	-	0.00	8,309,667	N	N	Y	Note 6 \ 8
18	Fuzhun Precision Tooling (Huaian) Co., Ltd.	Fuzhun Precision Tooling (Huaian) Co., Ltd.	Note 1	4,856,556	4,359	-	-	-	0.00	4,856,556	N	N	Y	Note 6 · 8
19	Fu Ding Electronic Technology (Jiashan) Co., Ltd.	Fu Ding Electronic Technology (Jiashan) Co., Ltd.	Note 1	31,198,114	355,275	10,887	10,887	-	0.00	31,198,114	N	N	Y	Note 6 · 8
20	Hongfujin Precision Industry (Wuhan) Co., Ltd.	Hongfujin Precision Industry (Wuhan) Co., Ltd.	Note 1	20,043,318	738,805	620,966	620,966	-	0.05	20,043,318	N	N	Y	Note 6 · 8
21	Foxconn Precision Electronics (Taiyuan) Co., Ltd.	Foxconn Precision Electronics (Taiyuan) Co., Ltd.	Note 1	44,160,422	258,330	130,638	130,638	-	0.01	44,160,422	N	N	Y	Note 6 · 8
22	Triple Win Technology (Jincheng) Co., Ltd.	Triple Win Technology (Jincheng) Co., Ltd.	Note 1	1,159,340	95,902	-	-	-	0.00	1,159,340	N	N	Y	Note 6 · 8

(Kunshan) Co., Ltd. (Kunshan) Co., Ltd.

No.	Endorser/ guarantor	Company name	with the endorser/ guarantor	Limit on endorsements/ guarantees provided for a single party	Maximum outstanding endorsement/ guarantee amount as of December 31, 2020	Outstanding endorsement/ guarantee amount at December 31, 2020	drawn down	collateral	of the endorser/ guarantor company (%)	Ceiling on total amount of endorsements/ guarantees provided	Provision of endorsements/ guarantees by parent company to subsidiary	company	Provision of endorsements/ guarantees to the party in Mainland China	
23	Hongfujin Precision Electronics (Chengdu) Co., Ltd.	Electronics	Note 1	\$ 65,148,117	\$ 693,462	\$ 674,963	\$ 674,963	\$ -	0.05	\$ 65,148,117	N	N	Y	Note 6 · 8
23	Hongfujin Precision Electronics (Chengdu) Co., Ltd.	Precision Electronics	Note 2	65,148,117	174,368	54,433	54,433	-	0.00	65,148,117	Y	N	Y	Note 6 · 8
24	Hon Fu Cheng Precision Electronics (Chengdu) Co., Ltd.	Hon Fu Cheng Precision Electronics (Chengdu) Co., Ltd.	Note 1	4,619,622	174,368	93,188	93,188	-	0.01	4,619,622	N	N	Y	Note 6 · 8
25	Honfujin Precision Electronics (Chongqing) Co., Ltd.	Honfujin Precision Electronics (Chongqing) Co., Ltd.	Note 1	8,922,130	43,820	43,546	43,546	-	0.00	8,922,130	N	N	Y	Note 6 · 8
26	Fujun Precision Electronics (Chongqing) Co., Ltd.	Fujun Precision Electronics (Chongqing) Co., Ltd.	Note 1	371,247	8,764	8,709	8,709	8,709	0.00	371,247	N	N	Y	Note 6 · 8
27	Chongqing Hongteng Technology Co., Ltd.	Chongqing Hongteng Technology Co., Ltd.	Note 1	98,848	876	871	871	871	0.00	197,696	N	N	Y	Note 7 · 8
28	Fuyu Electronical Technology (Huaian) Co., Ltd.	Fuyu Electronical Technology (Huaian) Co., Ltd.	Note 1	5,652,909	258,330	156,766	156,766	-	0.01	11,305,818	N	N	Y	Note 7 · 8
29	Huaian Fulitong Trading Co., Ltd.	Huaian Fulitong Trading Co., Ltd.	Note 1	394,180	32,694	19,596	19,596	19,596	0.00	788,360	N	N	Y	Note 7 · 8
30	Fu Sheng Optoelectronics Technology	Fu Sheng Optoelectronics Technology	Note 1	270,709	26,617	26,450	26,450	26,450	0.00	541,418	N	N	Y	Note 7 · 8

No.	Endorser/ guarantor	Company name	Relationship with the endorser/ guarantor	Limit on endorsements/ guarantees provided for a single party	Maximum outstanding endorsement/ guarantee amount as of December 31, 2020	Outstanding endorsement/ guarantee amount at December 31, 2020	Actual amount drawn down	Amount of endorsements/ guarantees secured with collateral	endorsement/ guarantee amount to net asset value of the endorser/ guarantor company (%)	Ceiling on total amount of endorsements/ guarantees provided	Provision of endorsements/ guarantees by parent company to subsidiary	Provision of endorsements/ guarantees by subsidiary to parent company	Provision of endorsements/ guarantees to the party in Mainland China	Footnote
31	Foxconn Interconnect Technology Limited Taiwan Branch	Foxconn Interconnect Technology Limited Taiwan Branch	Note 1	\$ 32,038,993	\$ 8,000	\$ 8,000	\$ 8,000	\$ -	0.00	\$ 64,077,986	N	N	N	Note 7 · 8
32	Hon-Ling Technology Co., Ltd.	Hon-Ling Technology Co., Ltd.	Note 1	733,073	2,000	2,000	2,000	2,000	0.00	733,073	N	N	N	Note 6 · 8
33	Hengyang Futaihong Precision Industry Co., Ltd.	Hengyang Futaihong Precision Industry Co., Ltd.	Note 1	1,384,150	36,792	6,532	6,532	-	0.00	1,384,150	N	N	Y	Note 6 · 8
34	Shenzhen Futaihong Precision Industry Co., Ltd.	Shenzhen Futaihong Precision Industry Co., Ltd.	Note 1	17,912,033	129,573	65,319	65,319	-	0.01	17,912,033	N	N	Y	Note 6 · 8
35	Futaijing Precision Electrons (Yantai) Co., Ltd.	Futaijing Precision Electrons (Yantai) Co., Ltd.	Note 1	1,573,900	4,382	4,355	4,355	4,355	0.00	1,573,900	N	N	Y	Note 6 · 8
36	Futaihua Industrial (Shenzhen) Co., Ltd.	Futaihua Industrial (Shenzhen) Co., Ltd.	Note 1	250,616,375	1,371,566	709,800	709,800	-	0.05	250,616,375	N	N	Y	Note 6 · 8
37	Ur Materials (Shenzhen) Co., Ltd.	Ur Materials (Shenzhen) Co., Ltd.	Note 1	1,096,235	523,104	-	-	-	0.00	1,096,235	N	N	Y	Note 6 · 8
38	Hongfujin Precision Industry (Shenzhen) Co., Ltd.		Note 1	125,556,134	383,752	347,715	347,715	-	0.03	125,556,134	N	N	Y	Note 6 · 8
39	Triple Win Technology (Shenzhen) Co., Ltd.	Triple Win Technology (Shenzhen) Co., Ltd.	Note 1	7,690,065	26,292	26,128	26,128	-	0.00	7,690,065	N	N	Y	Note 6 · 8

			Relationship	Limit on endorsements/	Maximum outstanding endorsement/	Outstanding endorsement/		Amount of endorsements/	endorsement/ guarantee amount to net asset value	Ceiling on total amount	Provision of endorsements/	Provision of endorsements/ guarantees by	Provision of endorsements/	
	<b>.</b>		with the	guarantees	guarantee	guarantee		guarantees	of the endorser/	of endorsements/	guarantees by	subsidiary to	guarantees to	
No.	Endorser/ guarantor	Company name	endorser/ guarantor	provided for a single party	amount as of December 31, 2020	amount at December 31, 2020	Actual amount drawn down	secured with collateral	guarantor company (%)	guarantees provided	parent company to subsidiary	parent company	the party in Mainland China	Footnote
40	Fu Ding Precision Component	Fu Ding Precision Component (Shenzhen) Co., Ltd.	Note 1	\$ 4,899,338		·			0.00	\$ 9,798,677	N	N	Y	Note 7 · 8
41	Premier Image Technology (China) Ltd.	Premier Image Technology (China) Ltd.	Note 1	5,753,405	2,180	-	-	-	0.00	5,753,405	N	N	Y	Note 6 · 8
42	Hongfujin Precision Electrons (Hengyang) Co., Ltd.	Hongfujin Precision Electrons (Hengyang) Co., Ltd.	Note 1	3,597,603	1,308	-	-	-	0.00	3,597,603	N	N	Y	Note 6 · 8
43	Foxconn Hon Hai Technology India Mega Development	Foxconn Hon Hai Technology India Mega Development	Note 1	4,870,333	103,504	95,343	95,343	-	0.01	4,870,333	N	N	N	Note 6 · 8
44	Global Services Solutions S.R.O.	Global Services Solutions S.R.O.	Note 1	205,083	1,108	-	-	-	0.00	205,083	N	N	N	Note 6 · 8
45	Foxconn Slovakia, Spol. S.R.O.	Foxconn Slovakia, Spol. S.R.O.	Note 1	4,319,642	17,540	17,510	17,510	-	0.00	4,319,642	N	N	N	Note 6 · 8
46	Shunsin Technology (Zhong Shan) Limited	Shunsin Technology (Zhong Shan) Limited	Note 1	9,234,523	21,910	21,773	21,773	-	0.00	9,234,523	N	N	Y	Note 6 · 8
47	Henan Yuzhan Technology Limited	Henan Yuzhan Technology Co., Ltd.	Note 1	51,367,677	263,465	100,156	100,156	-	0.01	102,735,354	N	N	Y	Note 7 · 8
48	Futaihua Precision Electronics (Zhenzhou) Co., Ltd.	Futaihua Precision Electronics (Zhenzhou) Co., Ltd.	Note 1	28,920,377	888,338	888,338	888,338	-	0.07	57,840,755	N	N	Y	Note 7 · 8

		chdorsed/guar	anteed						accumulated					
					Maximum				endorsement/			Provision of		
				Limit on	outstanding	Outstanding		Amount of	guarantee amount	Ceiling on	Provision of	endorsements/	Provision of	
			Relationship	endorsements/	endorsement/	endorsement/		endorsements/	to net asset value	total amount	endorsements/	guarantees by	endorsements/	
			with the	guarantees	guarantee	guarantee		guarantees	of the endorser/	of endorsements/	guarantees by	subsidiary to	guarantees to	
	Endorser/		endorser/	provided for a	amount as of	amount at December	Actual amount	secured with	guarantor company	guarantees	parent company	parent	the party in	
No.	guarantor	Company name	guarantor	single party	December 31, 2020	31, 2020	drawn down	collateral	(%)	provided	to subsidiary	company	Mainland China	Footnote
49	Hebi Yuzhan Precision Technology Co., Ltd.	Hebi Yuzhan Precision Technology Co., Ltd.	Note 1	\$ 1,473,060	\$ 135,135	\$ 4,355	\$ 4,355	\$ -	0.00	\$ 2,946,120	N	N	Y	Note 7 · 8
50	Precision	Shenzhenshi Yuzhan Precision Technology Co., Ltd.	Note 1	30,647,473	201,572	200,312	200,312	-	0.02	61,294,947	N	N	Y	Note 7 · 8
51	Shenzhen Fugui Precision Industrial Co., Ltd.	Shenzhen Fugui Precision Industrial Co., Ltd.	Note 1	5,684,815	7,969,054	237,326	237,326	-	0.02	11,369,629	N	N	Y	Note 7 · 8
52	Ambit Microsystem (Shanghai) Co., Ltd.		Note 1	4,198,225	21,449	10,887	10,887	-	0.00	8,396,451	N	N	Y	Note 7 · 8
53	Amworld Microsystems (Shanghai) Ltd.	Amworld Microsystems (Shanghai) Ltd.	Note 1	505,461	42,274	13,064	13,064	-	0.00	1,010,922	N	N	Y	Note 7 × 8
54	System Integration Electronics (Hangzhou) Co., Ltd.	System Integration Electronics (Hangzhou) Co., Ltd.	Note 1	1,228,519	65,388	39,191	39,191	-	0.00	2,457,039	N	N	Y	Note 7 · 8
55	Shanxi Yuding Precision Technology Co., Ltd.	Shanxi Yuding Precision Technology Co., Ltd.	Note 1	8,384,543	12,682	6,532	6,532	6,532	0.00	16,769,087	N	N	Y	Note 7 · 8
56	Wuhan Yuzhan Precision Technology Co., Ltd.	Wuhan Yuzhan Precision Technology Co., Ltd.	Note 1	1,289,939	148,213	8,709	8,709	-	0.00	2,579,879	N	N	Y	Note 7 · 8
57	Chongqing Fugui Electronics Co., Ltd.	Chongqing Fugui Electronics Co., Ltd.	Note 1	700,658	657	653	653	653	0.00	1,401,317	N	N	Y	Note 7 · 8

					Maximum				endorsement/			Provision of		
				Limit on	outstanding	Outstanding		Amount of	guarantee amount	Ceiling on	Provision of	endorsements/	Provision of	
			Relationship	endorsements/	endorsement/	endorsement/		endorsements/	to net asset value	total amount	endorsements/	guarantees by	endorsements/	
			with the	guarantees	guarantee	guarantee		guarantees	of the endorser/	of endorsements/	guarantees by	subsidiary to	guarantees to	
	Endorser/		endorser/	provided for a	amount as of	amount at December	Actual amount		guarantor company	guarantees	parent company	parent	the party in	
No.		Company name	guarantor	single party	December 31, 2020	31, 2020	drawn down	collateral	(%)	provided	to subsidiary	company	Mainland China	
58	Baichang Technology Service (Tianjin) Co., Ltd.	Baichang Technology Service (Tianjin) Co., Ltd.	Note 1	\$ 631,498	\$ 36,361	\$ 36,361	\$ 36,361	\$ 36,361	0.00	\$ 1,262,996	N	N	Y	Note 7 · 8
59	Hongfujing Precision Electronics (Tianjin) Co., Ltd.		Note 1	15,218,754	1,727,640	435,460	435,460	-	0.03	30,437,508	N	N	Y	Note 7 · 8
60	Foxconn CZ S.R.O.	Foxconn CZ S.R.O.	Note 1	4,025,067	2,013	1,995	1,995	-	0.00	8,050,135	N	N	N	Note 7 · 8
61	Ingrasys Technology Inc.	Ingrasys Technology Inc.	Note 1	1,748,425	22,032	22,008	22,008	-	0.00	3,496,849	N	N	N	Note 7 · 8
62	Foxconn Cloud Network Technology Singapore Pte. Ltd., Taiwan Branch		Note 1	2,394,629	1,000	1,000	1,000	1,000	0.00	4,789,258	N	N	N	Note 7 × 8
63	Jincheng Futaihua Precision Electronic Co., Ltd.	Jincheng Futaihua Precision Electronic Co., Ltd.	Note 1	8,360,716	8,764	8,709	8,709	-	0.00	16,721,432	N	N	Y	Note 7 · 8
64	Zhengzhou Yu Teng Precision Technology Co., Ltd.	Precision		1,955,732	438	435	435	-	0.00	1,955,732	N	N	Y	Note 6 · 8
65	Fujin Precision Industrial (Jincheng) Co., Ltd.	Fujin Precision Industrial (Jincheng) Co., Ltd.	Note 1	34,529,889	8,764	8,709	8,709	-	0.00	34,529,889	N	N	Y	Note 6 · 8
66	Ingrasys (Singapore) Pte. Ltd.	Ingrasys (Singapore) Pte. Ltd.	Note 1	3,301,697	10,197	9,896	9,896	-	0.00	6,603,394	N	N	N	Note 7 · 8

		endorsed/gua	ranteed						accumulated					
					Maximum				endorsement/			Provision of		
				Limit on	outstanding	Outstanding		Amount of	guarantee amount	Ceiling on	Provision of	endorsements/	Provision of	
			Relationship	endorsements/	endorsement/	endorsement/		endorsements/	to net asset value	total amount	endorsements/	guarantees by	endorsements/	
			with the	guarantees	guarantee	guarantee		guarantees	of the endorser/	of endorsements/	guarantees by	subsidiary to	guarantees to	
	Endorser/		endorser/	provided for a	amount as of	amount at December	Actual amount	secured with	guarantor company	guarantees	parent company	parent	the party in	
No.	guarantor	Company name	guarantor	single party	December 31, 2020	31, 2020	drawn down	collateral	(%)	provided	to subsidiary	company	Mainland China	Footnote
67	Foxconn Industrial Internet Co., Ltd.	Cloud Network Technology Singapore Pte. Ltd.	Note 2	\$ 227,219,138	\$ 17,778,000	\$ 17,088,000	\$ -	\$ -	1.32	\$ 454,438,275	N	N	N	Note 6 · 8
68	FIH Precision Electronics (Lang Fang) Co., Ltd.	FIH Precision Electronics (Lang Fang) Co., Ltd.	Note 1	16,953,586	13,146	13,064	13,064	-	0.00	16,953,586	N	N	Y	Note 6 · 8
69	FIH Mobile Limited	FIH (Hong Kong) Limited	Note 2	29,558,803	8,730,000	8,544,000	-	-	0.66	59,117,606	Y	N	N	Note 8 · 9

Ratio of

Note 1: Having business relationship.

Note 2: The endorser/guarantor parent company owns directly and indirectly more than 50% voting shares of the endorsed/guaranteed company.

Note 3: The endorser/guarantor parent company owns directly and indirectly more than 90% voting shares of the endorsed/guaranteed company.

Note 4: The total endorsements and guarantees of the Company to others should not be in excess of the Company's net assets, and for a single party should not be in excess of 50% of the Company's net assets.

The total endorsements and guarantees of the Company and its subsidiaries to others as a whole should not be in excess of the Company's net assets, and for a single enterprise should not be in excess of 50% the Company's net assets.

Note 5: The total endorsements and guarantees of overseas subsidiaries of which the Company directly or indirectly holds 100% of their voting shares to others should not be in excess of the endorsement guarantee Company's net assets, and for a single party should not be in excess of the endorsement guarantee Company's net assets.

Note 6: The total amount of the Company's subsidiaries' guarantees for customs duties to itself should not be in excess of the endorsement guarantee Company's net assets,

and for a single party should not be in excess of the endorsement guarantee Company's net assets.

Party being

Note 7: The total endorsements and guarantees of Smart Technologies Inc. to others should not be in excess 50% of the Company's net assets, and for a single party should not be in excess of 20% of the Company's net assets.

The total endorsements and guarantees of Foxconn Industrial Internet Co., Ltd. and its subsidiary and Foxconn Interconnect Technology Limited and its subsidiary to others should not be in excess of the endorsement guarantee Company's net assets, and for a single party should not be in excess 50% of the endorsement guarantee Company's net assets.

The total endorsements and guarantees of Jusda Supply Chain Management International Ltd. and its subsidiary to others should not be in excess of the endorsement guarantee Company's net assets, and for a single party should not be in excess of the endorsement guarantee Company's net assets.

Note 8: The net assets referred to above are based on the latest audited financial statements.

Note 9: FIH Mobile Limited and its 100% subsidiary, FIH (Hong Kong) Limited, and FIH Mexico Industry Sa De Cv mutually endorse their bank debts, and the ceiling on total amount of endorsements/ guarantees provided is US\$300 million.

Among them, the ceiling on total amount of endorsements/ guarantees provided of FIH (Hong Kong) Limited endorsement guarantee is 100% of its own net asset value, and the ceiling of single party is 50% of its own net asset value; The ceiling on total amount of endorsements/ guarantees provided of FIH Mexico Industry Sa De Cv / FIH (Hong Kong) Limited endorsement guarantee is 200% of its own net asset value, and the ceiling of single party is 100% of its own net asset value.

Since no company has incurred bank debts, FIH (Hong Kong) Limited acts as the representative of the guarantor to disclose. When the company actually incurs bank debts, the actual amount of debts will be disclosed, and the net asset value of the company providing endorsement guarantee is used to calculate the limit.

The limit on endorsements/guarantees are calculated as follows:

Company name	Limit on endorsements/guarantees provided for a single party	Ceiling on total amount of endorsements/ guarantees provided		
FIH Mobile Limited	29,558,803	59,117,606		
FIH Mexico Industry Sa De Cv	3,571,594	7,143,188		
FIH (Hong Kong) Limited	-	-		

### Hon Hai Precision Industry Co., Ltd. and Subsidiaries

### Holding of marketable securities (not including subsidiaries, associates and joint ventures)

#### December 31, 2020

Table 3

Expressed in thousands of TWD (Except as otherwise indicated)

				As of December 31, 2020				
Securities held by	Marketable securities (Note 1)	Relationship with the securities issuer	General ledger account (Note 2)	Number of shares (in thousand shares or thousand units)	Book value	Owner ship (%)	Fair value	Footnote
Hon Hai Precision Industry Co., Ltd.	Common Stock of Innolux Co., Ltd.	Other related party	(1)	147,965 \$	2,086,312	1 \$	2,086,312	
"	Common Stock of Usun Technology Co., Ltd.	None	(1)	5,180	221,704	8	221,704	
"	Common Stock of Shieh Yong Investment Co., Ltd.	None	(1)	11,562	200,603	2	200,603	
"	Others (Note 3)	None	(1)	-	212	-	212	
Bon Shin International Investment Co., Ltd. and subsidiaries	Common Stock of Simplo Technology Co., Ltd.	None	(1)	7,730	2,705,657	4	2,705,657	
"	Common Stock of UVAT Technology Co., Ltd.	None	(1)	4,064	245,038	10	245,038	
"	Others (Note 3)	None	(1)	-	198,133	-	198,133	
Hon Yuan International Investment Co., Ltd.	Common Stock of Usun Technology Co., Ltd.	None	(1)	784	33,555	1	33,555	
n,	Others (Note 3)		(1)	-	256	-	256	
Lin Yih International Investment Co., Ltd. and subsidiaries	Common Stock of Waltop International Corporation	None	(1)	44	256	-	256	
n	Others (Note 3)	None	(1)	-	872	-	872	
Hyield Venture Capital Co., Ltd. and subsidiaries	Common Stock of Innolux Co., Ltd.	Other related party	(1)	176,311	2,485,988	2	2,485,988	
n	Common Stock of Microelectronics Technology Inc.	None	(1)	7,616	253,978	3	253,978	
n	Common Stock of Simplo Technology Co., Ltd.	None	(1)	8,215	2,875,132	4	2,875,132	
n	Common Stock of Taiwan Mobile Co., Ltd.	None	(1)	31,974	3,162,253	1	3,162,253	
n	Common Stock of Usun Technology Co., Ltd.	None	(1)	3,836	164,181	6	164,181	
"	Common Stock of Tai Tung Communication Co., Ltd.	None	(2)	-	105,653	-	105,653	
"	Others (Note 3)	None	(1)(2)	-	145,010	-	145,010	
Hongqi Venture Capital Co., Ltd. and subsidiaries	Waltop International Corporation	None	(1)	44	256	-	256	
Foxconn (Far East) Limited and subsidiaries	Digital Currency Group, Inc.	None	(1)	9	277,930	1	277,930	
"	Cloudminds Inc.	None	(1)	-	347,456	1	347,456	
n .	Galaxy Digital Holdings Ltd.	None	(1)	4,537	1,176,341	7	1,176,341	

Δc	of I	)ece	mher	31	.2020	

				Number of shares				
	W 1 (11 22	District State	General	(in thousand		Owner		
Securities held by	Marketable securities (Note 1)	Relationship with the securities issuer	ledger account (Note 2)	shares or thousand units)	Book value	ship (%)	Fair value	Footnote
Foxconn (Far East) Limited and subsidiaries	Common Stock of HMD Global Oy	None	(1)	- \$		- \$	4,471,360	
subsidiaries "	Hopu-Arm Innovation Fund, L.P.	None	(2)	-	374,489	-	374,489	
"	IDG China Capital Fund III L.P.	None	(2)	-	3,319,970	-	3,319,970	
"	Dongguan U-Bond Material Technology Co., Ltd.	None	(1)	2,750	128,444	5	128,444	
"	ZAP Medical System, Ltd.	None	(1)	18	150,758	1	150,758	
"	Megvii AI Technology	None	(1)	2,276	1,041,560	2	1,041,560	
"	Keyssa, Inc.	None	(1)	-	197,119	-	197,119	
"	Molekule Inc.	None	(1)	-	139,552	-	139,552	
"	Moran Cognitive Technology (Cayman) Limited	None	(1)	16,993	300,056	12	300,056	
"	Nanoplus Technology Ltd.	None	(1)	12,383	185,993	9	185,993	
"	Viu International Limited	None	(1)	3,000	726,240	5	726,240	
"	Common Stock of SK Holding Co., Ltd.	None	(1)	2,450	15,103,015	3	15,103,015	
"	Skycus China Fund, L.P.	None	(2)	-	2,005,508	5	2,005,508	
"	Softbank Vision Fund L.P.	None	(2)	-	23,764,225	1	23,764,225	
"	Best Educational Organization	None	(1)	-	102,528	-	102,528	
"	Common Stock of Vizio Inc.	None	(1)	515	558,506	3	558,506	
"	Visionnaire Ventures Fund II, L.P.	None	(2)	-	505,333	-	505,333	
"	China Harmony New Energy Auto Holding Ltd.	None	(2)	128,734	1,745,217	8	1,745,217	
"	Xiaoju Kuaizhi Inc.	None	(1)	3,136	3,118,356	-	3,118,356	
"	Beijing-based Pensees Technology Co., Ltd.	None	(1)	-	63,834	4	63,834	
"	Henan Ancai Hi-Tech Co., Ltd.	None	(1)	147,013	4,282,811	17	4,282,811	
"	Shenzhen Yuto Packaging Technology Co., Ltd.	None	(1)	30,650	4,086,741	-	4,086,741	
"	Contemporary Amperex Technology Co., Limited	None	(1)	16,100	24,615,342	1	24,615,342	
"	China Unicom Smart Connection Technology Co., Ltd.	None	(1)	-	179,540	3	179,540	
"	Artificial Intelligent Speech Co., Ltd.	None	(1)	-	217,730	1	217,730	
"	Asia-IO Holdings Limited	None	(1)	-	356,000	-	356,000	
"	Figure Technologies Inc.	None	(1)	-	170,435	-	170,435	
"	Ningbo Radi-Cool Advanced Energy Technologies Co., Ltd.	None	(1)	-	52,628	3	52,628	
"	Jinan Fujie industrial investment fund partnership (limited partnership)	None	(2)	-	347,453	-	347,453	
n	Plume Design, Inc.	None	(1)	-	280,528	-	280,528	

Table 3, Page 2 274

Δc	of I	)ece	mher	31	.2020	

				Number of shares				
			General	(in thousand		Owner		
	Marketable securities	Relationship with the	ledger account	shares or		ship		_
Securities held by	(Note 1)	securities issuer	(Note 2)	thousand units)	Book value		Fair value	Footnote
Foxconn (Far East) Limited and subsidiaries	Nuwa Robotics Corporation	None	(1)	- \$	113,920	- \$	113,920	
"	Airspan Network Inc.	None	(1)	-	199,363	-	199,363	
"	Suzhou Xindalu Precision Technology Co. Ltd.	None	(1)	-	118,481	-	118,481	
"	Luster LightTech Group Co., Ltd.	None	(1)	-	1,088,650	-	1,088,650	
"	Pegasus Holdings Limited	None	(2)	-	121,752	-	121,752	
"	IDG Breyer Capital Fund L.P.	None	(2)	-	5,328,852	-	5,328,852	
"	Wise Road Industry Investment Fund I, L.P.	None	(2)	-	182,398	-	182,398	
"	Others (Note 3)	None	(1)(2)	-	6,425,036	-	6,425,036	
"	Finance Trust Peng Yun Tian Hua Collection Fund Trust	None	(3)	-	11,321,960	-	11,321,960	
Foxconn Holding Ltd. and subsidiaries	500 Startups III, L.P.	None	(2)	-	255,606	6	255,606	
"	S.A.S. Dragon Holdings Ltd.	None	(1)	124,000	1,366,698	-	1,366,698	
"	Airspan Networks Inc.	None	(1)	97	19,146	3	19,146	
"	Cloudminds Technologies Co., Ltd.	None	(1)	6,206	672,493	2	672,493	
"	Globant S.A. (GLOB)	None	(1)	45	279,874	-	279,874	
"	GVFX1 L.P.	None	(2)	-	368,071	-	368,071	
"	Sinovation Fund III, L.P.	None	(2)	-	1,302,750	-	1,302,750	
"	Innovation Works Development Fund. L.P.	None	(2)	-	787,102	-	787,102	
"	Innovation Works Limited	None	(1)	2,600	125,882	-	125,882	
"	Inuitive, Ltd.	None	(1)	1,193	175,464	5	175,464	
"	Kinova, Inc.	None	(1)	3,000	212,746	4	212,746	
"	Keyssa, Inc.	None	(1)	1,826	97,993	3	97,993	
"	Nautilus Venture Partners Fund I, L.P.	None	(2)	-	749,791	-	749,791	
"	Playground Global, LLC	None	(2)	-	157,619	-	157,619	
"	Playground Ventures II, L.P.	None	(2)	-	2,885,365	-	2,885,365	
"	Playground Ventures, L.P.	None	(2)	-	1,373,295	-	1,373,295	
"	Riverwood Capital Partners L.P.	None	(2)	-	278,019	-	278,019	
"	Silverlink Capital, L.P.	None	(2)	-	4,640,060	-	4,640,060	
"	Sinovation Fund IV, L.P.	None	(2)	-	712,613	-	712,613	
"	Softbank Vision Fund L.P.	None	(2)	-	23,764,225	-	23,764,225	
"	TJ 2015 Fund L.P.	None	(2)	-	764,681	-	764,681	

Table 3, Page 3 275

	CD	1	2.1	2020
As	or D	ecember	.3 L	. 2020

	Number of shares											
			General	(in thousand								
	Marketable securities	Relationship with the	ledger account	shares or		ship						
Securities held by	(Note 1)	securities issuer	(Note 2)	thousand units)	Book value	(%)	Fair value	Footnote				
Foxconn Holding Ltd. and subsidiaries	Translink Capital Partners II, L.P.	None	(2)	- \$	236,690	- \$	236,690					
"	Translink Capital Partners III, L.P.	None	(2)	-	503,347	-	503,347					
n	Translink Capital Partners IV, L.P.	None	(2)	-	101,318	-	101,318					
"	WRV II-A, L.P.	None	(2)	-	2,854,704	-	2,854,704					
"	WRVI Capital Ⅲ, L.P.	None	(2)	-	1,200,145	-	1,200,145					
"	Devialet SA	None	(1)	41	269,447	5	269,447					
"	Others (Note 3)	None	(1)(2)	-	514,596	-	514,596					
Foxconn Singapore Pte. Ltd.	Common Stock of Hike Global Pte, Ltd.	None	(1)	-	64,080	-	64,080					
Margini Holdings Limited-B.V.I. and subsidiaries	IDG Breyer Capital Fund L.P.	None	(2)	-	99,110	-	99,110					

Note 1: Marketable securities in the table refer to stocks, bonds, beneficiary certificates and other related derivative securities within the scope of IFRS 9 'Financial instruments'.

Note 2: Code of general ledger accounts: (1) Financial asset measured at fair value through other comprehensive income (2) Financial assets at fair value through profit or loss (3) Financial asset measured at amortised cost

Note 3: Due to the amount is insignificant, combined disclosure is adopted.

# Hon Hai Precision Industry Co., Ltd. and Subsidiaries

# Acquisition or sale of the same security with the accumulated cost reaching NT \$300 million or 20% of paid-in capital or more

For the year ended December 31, 2020

Table 4

Technology Co., Ltd.

Expressed in thousands (Except as otherwise indicated)

Balance	96	at
Darance	as	aı

						January 1	, 2020	Addition			Disposal	Balance as at December 31, 2020			
	Marketable 	General ledger	Counterparty		Transaction	Number of shares (in thousand		Number of shares (in thousand		Number of shares (in thousand	Selling	Book	Gain (loss)	Number of shares (in thousand	
Investor	securities	account	(Note 6)	(Note 6)	currency	shares)	Amount	shares)	Amount	shares)	price	value	on disposal	shares)	Amount
Hon Hai Precision Industry Co., Ltd.	Foxconn Holding Limited	Note 1	Foxconn Holding Ltd.	Note 7	USD	1,453,568 \$	1,453,568	68,383	\$ 68,383	- \$	- \$	-	\$ -	1,521,951 \$	1,521,951
"	Foxconn Singapore Pte. Ltd.	Note 1	Foxconn Singapore Pte. Ltd.	Note 7	USD	299,838	299,838	104,000	104,000	-	-	-	-	403,838	403,838
"	Foxtron Vehicle Technologies Co., Ltd.	Note 1	Foxtron Vehicle Technologies Co., Ltd.	Note 7	TWD	-	-	785,032	7,850,321	-	-	-	-	785,032	7,850,321
Foxconn (Far East) Limited and Subsidiaries	Softbank Vision Fund L.P.	Note 4, 5	-	-	USD	-	664,993	-	38,282	-	-	-	-	-	834,418
"	Common Stock of Dell Technologies Inc. Class C	Note 4	-	-	USD	1,734	89,136	-	-	1,734	95,900	95,900	-	-	-
"	Ainemo Inc.	Note 2	-	-	USD	196,528	7,995	-	-	196,528	38,706	38,706	-	-	-
//	IDG Breyer Capital Fund L.P.	Note 4	-	-	USD	-	-	-	187,109	-	-	-	-	-	187,109
"	HMD Global Oy	Note 2	-	-	USD	-	49,000	-	51,300	-	-	-	-	-	157,000
"	Luster LightTech Group Co., Ltd.	Note 2	-	-	RMB	-	-	-	250,000	-	-	-	-	-	250,000
"	Tianjin Aiqi Honhai Smart Transportation Equity Investment Fund Partnership L.P.	Note 2	-	-	RMB	-	165,582	-	380,000	-	-	-	-	-	1,174,845
"	Shandong Chengshang Energy Co., Ltd.	Note 1	-	Note 7	RMB	-	-	-	275,260	-	-	-	-	-	275,260
//	Mobile Drive	Note 1	-	Note 7	TWD	-	-	50,000	500,000	-	-	-	-	50,000	500,000

### Balance as at

						January 1, 2020		Addition			Disposal	Balance as at December 31, 2020			
Investor	Marketable securities	General ledger account	Counterparty (Note 6)	Relationship with the investor (Note 6)	Transaction currency	Number of shares (in thousand shares)	Amount	Number of shares (in thousand shares)	Amount	Number of shares (in thousand shares)	Selling price	Book value	Gain (loss) on disposal	Number of shares (in thousand shares)	Amount
Foxconn (Far East) Limited and Subsidiaries	Guangzhou Xiaopeng Motors Technology Company Ltd.	Note 2	-	-	RMB	25,385 \$	330,000	-	\$ -	25,385 \$	330,000 \$	330,000	\$ -	- \$	-
n	Hongfutai Precision Electronics (Yantai) Co., Ltd.	Note 1	-	Note 7	USD	-	-	-	100,000	-	-	-	-	-	100,000
"	RMB Continuous Serial Deposits Financial Products	Note 3	-	-	RMB	-	-	-	400,000	-	402,541	400,000	2,541	-	-
"	RMB Continuous Serial Deposits Financial Products	Note 3	-	-	RMB	-	-	-	400,000	-	402,541	400,000	2,541	-	-
"	RMB Continuous Serial Deposits Financial Products	Note 3	-	-	RMB	-	1,000,000	-	-	-	1,003,074	1,000,000	3,074	-	-
"	RMB-Structured Deposits	Note 3	-	-	RMB	-	150,000	-	-	-	150,562	150,000	562	-	-
"	RMB-Structured Deposits	Note 3	-	-	RMB	-	300,000	-	-	-	301,093	300,000	1,093	-	-
"	RMB-Structured Deposits	Note 3	-	-	RMB	-	-	-	350,000	-	351,074	350,000	1,074	-	-
//	Wealth Shuttle No.3	Note 3	-	-	RMB	-	300,000	-	-	-	302,515	300,000	2,515	-	-
"	Wealth Shuttle No.3	Note 3	-	-	RMB	-	200,000	-	-	-	201,677	200,000	1,677	-	-
//	Wealth Shuttle No.3	Note 3	-	-	RMB	-	500,000	-	-	-	504,192	500,000	4,192	-	-
//	Wealth Shuttle No.3	Note 3	-	-	RMB	-	300,000	-	-	-	302,515	300,000	2,515	-	-
"	RMB Continuous Serial Deposits Financial Products	Note 3	-	-	RMB	-	200,000	-	-	-	201,825	200,000	1,825	-	-
"	RMB-Structured Deposits	Note 3	-	-	RMB	-	-	-	600,000	-	602,249	600,000	2,249	-	-
"	Wealth Shuttle No.2	Note 3	-	-	RMB	-	500,000	-	-	-	502,630	500,000	2,630	-	-
//	Wealth Shuttle No.1	Note 3	-	-	RMB	-	-	-	200,000	-	200,535	200,000	535	-	-

### Balance as at

						January 1, 2020 Addition			Disposa	Balance as at December 31, 2020					
				Relationship			, 2020		311011	N. 1 C	Disposa	1			<u> </u>
		General		with		Number of		Number of		Number of				Number of	
	Marketable	ledger	Counterparty	the investor	Transaction	shares		shares		shares	C-11:	D1-	C-:- (1)	shares	
Investor	securities	account	(Note 6)	(Note 6)	currency	(in thousand shares)	Amount	(in thousand shares)	Amount	(in thousand shares)	Selling price	Book value	Gain (loss) on disposal	(in thousand shares)	Amount
Foxconn (Far East) Limited and Subsidiaries	RMB Continuous Serial Deposits Financial Products	Note 3	-	-	RMB	- \$		- stidies)		- \$				- \$	-
"	RMB Continuous Serial Deposits Financial Products	Note 3	-	-	RMB	-	-	-	400,000	-	401,151	400,000	1,151	-	-
"	RMB Continuous Serial Deposits Financial Products	Note 3	-	-	RMB	-	-	-	400,000	-	401,206	400,000	1,206	-	-
"	RMB Continuous Serial Deposits Financial Products	Note 3	-	-	RMB	-	-	-	400,000	-	401,124	400,000	1,124	-	-
"	RMB-Structured Deposits	Note 3	-	-	RMB	-	75,000	-	-	-	76,413	75,000	1,413	-	-
"	RMB Continuous Serial Deposits Financial Products	Note 3	-	-	RMB	-	-	-	100,000	-	100,873	100,000	873	-	-
"	"Winners" Currency and Bond Series Financial Products	Note 3	-	-	RMB	-	-	-	500,000	-	502,637	500,000	2,637	-	-
"	RMB Continuous Serial Deposits Financial Products	Note 3	-	-	RMB	-	-	-	1,000,000	-	1,004,863	1,000,000	4,863	-	-
n	RMB-Structured Deposits	Note 3	-	-	RMB	-	-	-	200,000	-	200,524	200,000	524	-	-
"	"Ben Li Feng" RMB Wealth Management Products	Note 3	-	-	RMB	-	-	-	400,000	-	402,762	400,000	2,762	-	-
"	RMB Continuous Serial Deposits Financial Products	Note 3	-	-	RMB	-	-	-	200,000	-	201,800	200,000	1,800	-	-
"	"Ben Li Feng" RMB Wealth Management Products	Note 3	-	-	RMB	-	-	-	396,000	-	398,734	396,000	2,734	-	-

#### Balance as at

						January 1, 2020		Addi	Addition		Disposal	Balance as at December 31, 2020			
Investor	Marketable securities	General ledger account	Counterparty (Note 6)	Relationship with the investor (Note 6)	Transaction currency	Number of shares (in thousand shares)	Amount	Number of shares (in thousand shares)	Amount	Number of shares (in thousand shares)	Selling price	Book value	Gain (loss) on disposal	Number of shares (in thousand shares)	Amount
Foxconn (Far East) Limited and Subsidiaries	RMB Continuous Serial Deposits Financial Products	Note 3	-	-	RMB	-		\$			1,003,255 \$	1,000,000		- \$	-
"	RMB Continuous Serial Deposits Financial Products	Note 3	-	-	RMB	-			40,000	-	40,245	40,000	245	-	-
"	"Winners" Currency and Bond Series Financial Products	Note 3	-	-	RMB	-			550,000	-	554,719	550,000	4,719	-	-
n	"Winners" Currency and Bond Series Financial Products	Note 3	-	-	RMB	-			300,000	-	301,385	300,000	1,385	-	-
n	RMB Continuous Serial Deposits Financial Products	Note 3	-	-	RMB	-			400,000	-	402,490	400,000	2,490	-	-
"	RMB Continuous Serial Deposits Financial Products	Note 3	-	-	RMB	-			300,000	-	301,867	300,000	1,867	-	-
"	RMB Continuous Serial Deposits Financial Products	Note 3	-	-	RMB	-			400,000	-	401,588	400,000	1,588	-	-
"	RMB Continuous Serial Deposits Financial Products	Note 3	-	-	RMB	-			100,000	-	100,622	100,000	622	-	-
п	RMB Continuous Serial Deposits Financial Products	Note 3	-	-	RMB	-			150,000	-	150,934	150,000	934	-	-
n .	RMB Continuous Serial Deposits Financial Products	Note 3	-	-	RMB	-			100,000	-	100,397	100,000	397	-	-
n	RMB Continuous Serial Deposits Financial Products	Note 3, 5	-	-	RMB	-			45,000	-	45,417	45,000	417	-	-
n	"Winners" Currency and Bond Series Financial Products	Note 3	-	-	RMB	-			100,000	-	100,540	100,000	540	-	-

#### Balance as at

						Balanc	e as at									
						January	1, 2020		Additio	n		Dispos	al		Balance as at Dec	cember 31, 2020
				Relationship		Number of		Number o	of		Number of				Number of	
		General		with		shares		shares			shares				shares	
	Marketable	ledger	Counterparty		Transaction	(in thousand		(in thousar			(in thousand	Selling	Book	Gain (loss)		
Investor	securities	account	(Note 6)	(Note 6)	currency	shares)	Amount	shares)		Amount	shares)	price	value	on disposal		Amount
	"Winners"					- Silares)					- \$					
Foxconn (Far East) Limited and Subsidiaries	Currency and Bond Series Financial Products	Note 3	-	-	RMB	-	\$	-	- \$	300,000	- \$	302,389 \$	300,000	\$ 2,389	- 2	-
n	RMB Continuous Serial Deposits Financial Products	Note 3	-	-	RMB	-		-	-	1,200,000	-	1,210,415	1,200,000	10,415	-	-
"	RMB Continuous Serial Deposits Financial Products	Note 3	-	-	RMB	-		-	-	1,000,000	-	1,008,778	1,000,000	8,778	-	-
"	RMB-Structured Deposits	Note 3	-	-	RMB	-		-	-	400,000	-	401,118	400,000	1,118	-	-
"	RMB-Structured Deposits	Note 3	-	-	RMB	-		-	-	300,000	-	300,921	300,000	921	. <del>-</del>	-
"	RMB Continuous Serial Deposits Financial Products	Note 3	-	-	RMB	-		-	-	200,000	-	200,652	200,000	652	-	-
n	"Winners" Currency and Bond Series Financial Products	Note 3	-	-	RMB	-		-	-	550,000	-	554,416	550,000	4,416	-	-
"	RMB Continuous Serial Deposits Financial Products	Note 3	-	-	RMB	-		-	-	300,000	-	301,223	300,000	1,223	-	-
"	RMB Continuous Serial Deposits Financial Products	Note 3	-	-	RMB	-		-	-	300,000	-	301,683	300,000	1,683	-	-
"	RMB Continuous Serial Deposits Financial Products	Note 3	-	-	RMB	-		-	-	400,000	-	401,964	400,000	1,964	-	-
"	RMB Continuous Serial Deposits Financial Products	Note 3	-	-	RMB	-		-	-	100,000	-	100,491	100,000	491	-	-
"	RMB-Structured Deposits	Note 3	-	-	RMB	-		-	-	400,000	-	401,211	400,000	1,211		-
//	Wealth Shuttle No.3	Note 3	-	-	RMB	-		-	-	150,000	-	151,184	150,000	1,184	-	-
n	"Winners" Currency and Bond Series Financial Products	Note 3	-	-	RMB	-		-	-	550,000	-	554,504	550,000	4,504	-	-

Balance as at

						January	1, 2020	Addi	tion		Disposal			Balance as at Dec	ember 31, 2020
Investor	Marketable securities	General ledger account	Counterparty (Note 6)	Relationship with the investor (Note 6)	Transaction currency	Number of shares (in thousand shares)	Amount	Number of shares (in thousand shares)	Amount	Number of shares (in thousand shares)	Selling price	Book value	Gain (loss) on disposal	Number of shares (in thousand shares)	Amount
Foxconn (Far East) Limited and Subsidiaries	RMB Continuous Serial Deposits Financial Products	Note 3	-	- (1:000 0)	RMB	-				- \$	100,529 \$	100,000		- \$	-
"	Finance Trust Peng Yun Tian Hua Collection Fund Trust	Note 3	-	-	RMB	-	1,400,000	-	-	-	382,826	300,000	82,826	-	1,100,000
"	Playground Ventures II, L.P.	Note 4	-	-	USD	-	44,913	-	16,000	-	-	-	-	-	101,312
"	Common Stock of Digiwin Software Co., Ltd.	Note 1	-	-	RMB	-	-	39,971	559,798	-	-	-	-	39,971	559,798
"	Alibaba Group Holding Limited	Note 4	-	-	USD	1,260	267,246	-	-	1,260	382,113	382,113	-	-	-
Foxconn Holding Ltd. and Subsidiaries	Softbank Vision Fund L.P.	Note 4, 5	-	-	USD	-	664,993	-	38,282	-	-	-	-	-	834,418
"	WRVI CAPITAL III, L.P.	Note 4	-	-	USD	-	-	-	38,165	-	-	-	-	-	42,140
//	GRAM Labs Inc.	Note 1	-	-	USD	3,574	3,668	-	-	3,574	16,435	2,420	14,015	-	-
Hyield Venture Capital Co., Ltd.	Common Stock of Foxsemicon Integrated Technology Inc.	Note 1	-	-	TWD	5,198	268,854	1,755	322,581	-	-	-	-	6,953	414,922

Note 1: Code of general ledger account is "investments accounted for under equity method".

Note 2: Code of general ledger account is "financial assets at fair value through Other Comprehensive Income". The disposal gain or loss would be reclassified from "Other Comprehensive Income" to "Retained Earnings".

Note 3: Code of general ledger account is "financial assets at amortized cost". The disposal gain and loss is from interest income.

Note 4: Code of general ledger account is "financial assets at fair value through profit or loss". Due to adoption of IFRS, it would be valued at fair value rather than recognised disposal gain or loss.

Note 5: The total amount of the Group's acquisition or sale of the same security is reaching NT\$300 million or more.

Note 6: Fill in the columns the counterparty and relationship if securities are accounted for under the equity method; otherwise leaves the columns blank.

Note 7: The counterparty is a subsidiary of the Company.

#### Hon Hai Precision Industry Co., Ltd. and Subsidiaries

#### Purchases or sales of goods from or to related parties reaching NT\$100 million or 20% of paid-in capital or more

For the year ended December 31, 2020

Table 5

Expressed in thousands of TWD (Except as otherwise indicated)

### Differences in transaction terms Compared to third party

		_		Tra	nsaction		transa	ctions	Notes/acCounts recei	vable (payable)	
		Relationship with	Purchases		Percentage of total					Percentage of total notes/acCounts	
Purchaser/seller	Counterparty	the Counterparty	(sales)	Amount	purchases (sales)	Credit term	Unit price	Credit term	Balance	receivable (payable)	Footnote
Hon Hai Precision Industry Co., Ltd.	eCMMS Precision Singapore Pte. Ltd.	Subsidiary	Sales	\$ 15,576,083	1	Payment term 90 days	Note 1	Note 1	\$ 6,424,226	1	Note 2
Hon Hai Precision Industry Co., Ltd.	FoxConn (Far East) Limited and subsidiaries	Subsidiary	Sales	11,019,139	-	Payment term 45~90 days	Note 1	Note 1	212,609,094	36	Note 2
Hon Hai Precision Industry Co., Ltd.	Sharp Corporation	Affiliate	Sales	8,993,118	-	Payment term 60 days	Note 1	Note 1	756,679	-	
Hon Hai Precision Industry Co., Ltd.	Sharp Manufacturing Corporation (Malaysia) Sdn. Bhd.	Affiliate	Sales	2,811,281	-	Payment term 90 days	Note 1	Note 1	814,060	-	Note 2
Hon Hai Precision Industry Co., Ltd.	Innolux Corporation	Other related party	Sales	2,236,222	-	Payment term 90 days	Note 1	Note 1	378,959	-	
Hon Hai Precision Industry Co., Ltd.	Ningbo Innolux Optoelectronics Ltd.	Other related party	Sales	1,735,989	-	Payment term 60 days	Note 1	Note 1	526,286	-	
Hon Hai Precision Industry Co., Ltd.	Sharp Hong Kong Limited	Affiliate	Sales	1,605,205	-	Payment term 45~90 days	Note 1	Note 1	350,354	-	Note 2
Hon Hai Precision Industry Co., Ltd.	Ningbo Innolux Display Ltd.	Other related party	Sales	1,535,099	-	Net 90 days	Note 1	Note 1	438,033	-	
Hon Hai Precision Industry Co., Ltd.	FoxConn Japan Co., Limited	Subsidiary	Sales	1,113,876	-	Payment term 90 days	Note 1	Note 1	358,064	-	
Hon Hai Precision Industry Co., Ltd.	Goldtek Technology Co., Ltd.	Affiliate	Sales	873,755	-	Payment term 90 days	Note 1	Note 1	355,245	-	
Hon Hai Precision Industry Co., Ltd.	Interface Optoelectronics (Wuxi) Co., Ltd.	Affiliate	Sales	836,387	-	Payment term 90 days	Note 1	Note 1	246,269	-	
Hon Hai Precision Industry Co., Ltd.	Cheng Uei Precision Industry Co., Ltd.	Other related party	Sales	646,814	-	Payment term 30~90 days	Note 1	Note 1	61,870	-	
Hon Hai Precision Industry Co., Ltd.	FoxConn Slovakia, Spol. S.R.O.	Subsidiary	Sales	621,731	-	Payment term 60 days	Note 1	Note 1	-	-	
Hon Hai Precision Industry Co., Ltd.	FoxConn European Manufacturing Services S.R.O.	Subsidiary	Sales	549,135	-	Payment term 45 days	Note 1	Note 1	-	-	Note 2
Hon Hai Precision Industry Co., Ltd.	S&T Hrvatska d.o.o	Affiliate	Sales	502,362	-	Net 75 days	Note 1	Note 1	-	-	
Hon Hai Precision Industry Co., Ltd.	CASwell, Inc.	Affiliate	Sales	434,154	-	Payment term 90 days	Note 1	Note 1	99,388	-	
Hon Hai Precision Industry Co., Ltd.	Sharp (Taiwan) Electronics Corporation	Affiliate	Sales	352,633	-	Payment term 60 days	Note 1	Note 1	65,325	-	Note 2
Hon Hai Precision Industry Co., Ltd.	Nanjing Sharp Electronics Co., Ltd.	Affiliate	Sales	210,837	-	Payment term 90 days	Note 1	Note 1	305,048	-	Note 2
Hon Hai Precision Industry Co., Ltd.	Nanjing Innolux Optoelectronics Ltd.	Other related party	Sales	177,908	-	Payment term 90 days	Note 1	Note 1	7,574	-	
Hon Hai Precision Industry Co., Ltd.	Suntain Co., Ltd.	Other related party	Sales	172,773	-	Net 60 days	Note 1	Note 1	8,607	-	
Hon Hai Precision Industry Co., Ltd.	Foshan Innolux Optoelectronics Ltd.	Other related party	Sales	163,086	-	Payment term 90 days	Note 1	Note 1	42,505	-	
Hon Hai Precision Industry Co., Ltd.	Sharp Manufacturing France S.A.	Affiliate	Sales	117,134	-	Net 60 days	Note 1	Note 1	268	-	
Hon Hai Precision Industry Co., Ltd.	P.T. Sharp Electronics Indonesia	Affiliate	Sales	112,582	-	Payment term 90 days	Note 1	Note 1	19,784	-	Note 2
Hon Hai Precision Industry Co., Ltd.	Sharp Electronics Corporation	Affiliate	Sales	110,249	-	Payment term 60 days	Note 1	Note 1	22,728	-	

				Tra	nsaction		transa			Notes/acCounts receiv	able (payable)	
			-	114	isaction		transa	Zuons		Notes/accounts receiv	Percentage of	
		Relationship with	Purchases		Percentage of total						total notes/acCounts	
Purchaser/seller	Counterparty	the Counterparty	(sales)	Amount	purchases (sales)	Credit term	Unit price	Credit term		Balance	receivable (payable)	Footnote
Hon Hai Precision Industry Co., Ltd.	EnnoConn (Suzhou) Technology Co., Ltd.	Affiliate	Sales	\$ 106,234	- parenases (sales)	Payment term 90 days	Note 1	Note 1	\$	21,624	-	Toomote
Hon Hai Precision Industry Co., Ltd.	FoxConn (Far East) Limited and subsidiaries	Subsidiary	Purchases	1,341,301,281	45	Payment term 30~90 days	Note 1	Note 1	(	485,919,793)	( 38)	Note 2
Hon Hai Precision Industry Co., Ltd.	Fast Victor Limited	Subsidiary	Purchases	244,876,314	8	Payment	Note 1	Note 1	(	142,103,340)	( 11)	Note 2
Hon Hai Precision Industry Co., Ltd.	FalCon Precision Trading Limited	Subsidiary	Purchases	163,042,265	5	term 90 days 45 days after validation	Note 1	Note 1		-	-	
Hon Hai Precision Industry Co., Ltd.	Competition Team Technologies Limited	Subsidiary	Purchases	108,917,755	4	Payment term 90 days	Note 1	Note 1	(	724,181)	-	Note 2
Hon Hai Precision Industry Co., Ltd.	Best Leap Enterprises Limited	Subsidiary	Purchases	59,199,249	2	Payment term 90 days	Note 1	Note 1	(	79)	-	Note 2
Hon Hai Precision Industry Co., Ltd.	FoxConn Global Services Division S.R.O.	Subsidiary	Purchases	56,538,012	2	Payment term 90 days	Note 1	Note 1	(	13,126,675)	( 1)	Note 2
Hon Hai Precision Industry Co., Ltd.	Hongfujin Precision Electronics (Chengdu) Co., Ltd.	Subsidiary	Purchases	8,668,609	-	Payment term 30~90 days	Note 1	Note 1	(	2,569,152)	-	Note 2
Hon Hai Precision Industry Co., Ltd.	Sharp Corporation	Affiliate	Purchases	2,759,025	-	Net 30 days	Note 1	Note 1	(	422,187)	-	
Hon Hai Precision Industry Co., Ltd.	Innolux Corporation	Other related party	Purchases	2,673,718	-	Payment term 90 days	Note 1	Note 1	(	842,910)	-	
Hon Hai Precision Industry Co., Ltd.	Sharp Manufacturing Corporation (Malaysia)	Affiliate	Purchases	1,702,587	-	Payment term 60 days	Note 1	Note 1	(	381,304)	-	Note 2
Hon Hai Precision Industry Co., Ltd.	Cheng Uei Precision Industry Co., Ltd.	Other related party	Purchases	1,441,789	-	Payment term 60 days	Note 1	Note 1	(	500,143)	-	
Hon Hai Precision Industry Co., Ltd.	eCMMS Precision Singapore Pte. Ltd.	Subsidiary	Purchases	1,441,785	-	Net 30 days	Note 1	Note 1	(	513,795)	-	Note 2
Hon Hai Precision Industry Co., Ltd.	FoxConn Slovakia, Spol. S.R.O.	Subsidiary	Purchases	1,064,743	-	60 days after	Note 1	Note 1		-	-	
Hon Hai Precision Industry Co., Ltd.	Nanjing Sharp Electronics Co., Ltd.	Affiliate	Purchases	652,105	-	Net 30 days	Note 1	Note 1	(	143,214)	-	
Hon Hai Precision Industry Co., Ltd.	Pan-International Industrial Corp.	Affiliate	Purchases	444,587	-	Payment term 90 days	Note 1	Note 1	(	83,268)	-	
Hon Hai Precision Industry Co., Ltd.	Sharp Hong Kong Limited	Affiliate	Purchases	280,019	-	Payment term 45~90 days	Note 1	Note 1	(	65,144)	-	Note 2
Hon Hai Precision Industry Co., Ltd.	Foxstar Technology Co., Ltd	Affiliate	Purchases	172,499	-	Payment term 90 days	Note 1	Note 1	(	12,999)	-	
Hon Hai Precision Industry Co., Ltd.	NSG Technology Inc.	Subsidiary	Purchases	159,952	-	Payment term 30 days	Note 1	Note 1	(	13,821)	-	Note 2
Hon Hai Precision Industry Co., Ltd.	FoxConn (Far East) Limited and subsidiaries	Subsidiary	Processing and molding Costs	3,349,837	10	-	Note 1	Note 1	(	2,558,010)	( 20)	
							Note 1	Note 1	(Sho	own as other payables)		
Hon Hai Precision Industry Co., Ltd.	Fast Victor Limited	Subsidiary	Processing and molding Costs	29,438,255	89	-	Note 1	Note 1	(	10,269,709)	( 80)	
							Note 1	Note 1	(Sho	own as other payables)		
Hon Hai Precision Industry Co., Ltd.	Carston Ltd.	Subsidiary	Processing and molding Costs	116,135	-	-	Note 1	Note 1	(01	- 11 )	-	
CI C: T I I (ZI CI )		0.1.1.	6.1	1 204 624	42	ъ.	Note 1	Note 1	(Sho	own as other payables)	<b>20</b>	
ShunSin Technology (Zhong Shan) Limited ShunSin Technology (Zhong Shan)	ShunSin Technology Holdings Limited	Subsidiary	Sales	1,394,624	43	Payment term 45 days	Note 1	Note 1		635,952	69	
ShunSin Technology (Zhong Shan) Limited	Triple Win Technology (Shenzhen) Co., Ltd.	Subsidiary	Sales	1,653,187	51	Payment term 45 days	Note 1	Note 1		598,826	65	
Shanghai Futaitong International Logistics Co., Ltd.	Jusda Supply Chain Management International Co., Ltd.	Subsidiary	Sales	114,122	14	Net 30 days	Note 1	Note 1		7,874	3	

Table 5, Page 2

							terms Compare	ed to third party	7			
				Tra	nsaction		transa	ctions		Notes/acCounts receive	vable (payable)	
											Percentage of	
		Relationship with	Purchases		Percentage of total						total notes/acCounts	
D 1 / 11	<b>a</b>	-			-	G. P.	** **	G . P		D 1		<b>.</b>
Purchaser/seller	Counterparty	the Counterparty	(sales)	 Amount	purchases (sales)	Credit term	Unit price	Credit term		Balance	receivable (payable)	Footnote
Shanghai Futaitong International Logistics Co., Ltd.	Sharp Office Equipments (Changshu) Co., Ltd.	Affiliate	Sales	\$ 109,519	13	Payment term 30 days	Note 1	Note 1	\$	49,813	21	
Shanghai Futaitong International Logistics Co., Ltd.	Wuxi Sharp Electronic Components Co., Ltd.	Affiliate	Sales	120,720	14	Payment term 30 days	Note 1	Note 1		27,732	11	
Ambit Microsystem (Shanghai) Co., Ltd.	AMB Logistics Ltd.	Subsidiary	Sales	885,162	4	Payment term 60 days	Note 1	Note 1		-	-	
Ambit Microsystem (Shanghai) Co., Ltd.	Amworld Microsystems (Shanghai) Ltd.	Subsidiary	Sales	266,544	1	Payment	Note 1	Note 1		-	-	
Ambit Microsystem (Shanghai) Co., Ltd.	Funing Precision Component Co., Ltd.	Subsidiary	Sales	1,758,536	7	term 90 days Net 60 days				344,347	6	
Ambit Microsystem (Shanghai) Co., Ltd.	System Integration Electronics (Hangzhou) Co., Ltd.	Subsidiary	Sales	116,821	-	Net 60 days	Note 1	Note 1		114,974	2	
Ambit Microsystem (Shanghai) Co., Ltd.	Cloud Network Technology Singapore Pte. Ltd.	Subsidiary	Sales	3,632,768	15	Net 60 days	Note 1	Note 1		597,243	10	
Ambit Microsystem (Shanghai) Co., Ltd.	Fuyu Precision Component Co., Ltd.	Subsidiary	Sales	250,660	1	Net 90 days	Note 1	Note 1		248,002	4	
Ambit Microsystem (Shanghai) Co., Ltd.	Fuhong Precision Component (Bac Giang) Limited	Subsidiary	Sales	4,425,524	19	Net 60 days	Note 1	Note 1		552,496	9	
AMB Logistics Ltd.	Cloud Network Technology Singapore Pte. Ltd.	Subsidiary	Sales	904,378	100	Payment term 30 days	Note 1	Note 1		-	-	
Ingrasys Technology Co., Ltd.	Ingrasys Technology USA Inc.	Subsidiary	Sales	8,446,090	11	Payment term 90 days	Note 1	Note 1		5,452,290	20	
Ingrasys Technology Co., Ltd.	Hon-Ling Technology Co., Ltd.	Subsidiary	Sales	187,868	-	Payment term 60 days	Note 1	Note 1		-	-	
Ingrasys Technology Co., Ltd.	FoxConn European Manufacturing Services S.R.O.	Subsidiary	Sales	147,476	-	Payment term 90 days	Note 1	Note 1		-	-	
Ingrasys Technology Co., Ltd.	Hongfujin Precision Industry (Wuhan) Co., Ltd.	Subsidiary	Sales	957,268	1	Payment term 60 days	Note 1	Note 1		192,423	1	
Ingrasys Technology Co., Ltd.	FoxConn Technology (India) Private Limited	Subsidiary	Sales	1,462,920	2	Payment term 90 days	Note 1	Note 1		804,731	3	
Ingrasys Technology Co., Ltd.	FoxConn Technology CZ S.R.O.	Subsidiary	Sales	4,592,814	6	Payment term 90 days	Note 1	Note 1		1,872,545	7	
Ingrasys Technology Co., Ltd.	Hongfujin Precision Electronics (Tianjin) Co., Ltd.	Subsidiary	Sales	8,493,722	11	Payment term 90 days	Note 1	Note 1		1,345,304	5	
Ingrasys Technology Co., Ltd.	Nanning Fugui Precision Industrial Co., Ltd.	Subsidiary	Sales	141,547	-	Payment term 90 days	Note 1	Note 1		137,063	-	
Ingrasys Technology Co., Ltd.	Ingrasys (Singapore) Pte. Ltd.	Subsidiary	Sales	18,864,787	24	Payment term 90 days	Note 1	Note 1		11,248,457	41	
Ingrasys Technology Co., Ltd.	Ingrasys Technology Korea, Inc.	Subsidiary	Sales	647,653	1	Payment term 90 days	Note 1	Note 1		321,739	1	
Ingrasys Technology Co., Ltd.	Shenzhen Fugui Precision Industrial Co., Ltd.	Subsidiary	Sales	3,482,180	4	Payment term 30 days	Note 1	Note 1		242,272	1	
Ingrasys Technology Co., Ltd.	Cloud Network Technology Singapore Pte. Ltd.	Subsidiary	Sales	1,329,845	2	Payment term 60 days	Note 1	Note 1		297,627	1	
Ingrasys Technology Co., Ltd.	Yuzhang Precision Technology Japan Co., Ltd.	Subsidiary	Sales	1,773,675	2	Payment term 60 days	Note 1	Note 1		429,923	2	
Ingrasys Technology Co., Ltd.	Cloud Network Technology Kft.	Subsidiary	Sales	1,523,735	2	Payment term 45 days	Note 1	Note 1		239,756	1	
Ingrasys Technology Co., Ltd.	Cloud Network Technology USA Inc.	Subsidiary	Sales	1,040,441	1	Payment term 30 days	Note 1	Note 1		332,320	1	

							terms Compare	ea to tnira party				
				Tra	nsaction		transa	ections		Notes/acCounts receiv	able (payable)	
											Percentage of	
		Relationship with	Purchases		Percentage of total						total notes/acCounts	
Purchaser/seller	Counterparty	the Counterparty	(sales)	Amount	purchases (sales)	Credit term	Unit price	Credit term		Balance	receivable (payable)	Footnote
Ingrasys Technology Co., Ltd.	AFE, Inc.	Subsidiary	Sales	\$ 500,119	1	Payment term 30 days	Note 1	Note 1	\$	-	-	
Ingrasys Technology Co., Ltd.	Boardtek Electronics Corporation	Affiliate	Purchases	138,092	-	Payment term 90 days	Note 1	Note 1	(	29,112)	-	
Ingrasys Technology USA Inc.	eCMMS Precision Singapore Pte. Ltd.	Subsidiary	Sales	1,074,902	1	Payment term 90 days	Note 1	Note 1		167,769	1	
Ingrasys Technology USA Inc.	Ingrasys (Singapore) Pte. Ltd.	Subsidiary	Sales	131,782	-	Payment term 90 days	Note 1	Note 1		-	-	
Ingrasys Info-Tech Corp.	Hongfujin Precision Electronics (Tianjin) Co., Ltd.	Subsidiary	Sales	105,310	52	Payment term 90 days	Note 1	Note 1		-	-	
Jusda International Logistics (Taiwan) Co., Ltd.	Jusda International Limited	Subsidiary	Sales	253,864	53	Net 30 days	Note 1	Note 1		35,364	36	
Socle Technology Corp.	Socle Technology Corporation (Shanghai)	Subsidiary	Sales	114,169	5	Payment term 30 days	Note 1	Note 1		14,930	3	
Socle Technology Corp.	Fitipower Integrated Technology Inc.	Affiliate	Sales	1,405,974	59	Payment term 30 days	Note 1	Note 1		390,364	81	
Socle Technology Corp.	Sharp Corporation	Affiliate	Purchases	1,961,536	83	Payment term 30 days	Note 1	Note 1		-	-	
Hon-Ling Technology Co., Ltd.	Hongfujin Precision Electronics (Tianjin) Co., Ltd.	Subsidiary	Sales	2,332,876	48	Net 30 days	Note 1	Note 1		572,608	55	
Hon-Ling Technology Co., Ltd.	Mega Well Limited	Subsidiary	Sales	2,406,972	50	Net 30 days	Note 1	Note 1		464,833	44	
FoxConn Global Network Corporation	Asia Pacific TeleCom Co., Ltd.	Subsidiary	Sales	365,603	64	90 days after validation	Note 1	Note 1		166,736	36	
Shenzhen Fu Tai Hong Precision Industry Co., Ltd.	Chiun Mai Communication Systems, Inc.	Subsidiary	Sales	488,724	1	Payment term 90 days	Note 1	Note 1		78,663	1	
Shenzhen Fu Tai Hong Precision Industry Co., Ltd.	FIH (Hong Kong) Limited	Subsidiary	Sales	30,060,152	48	Net 120 days	Note 1	Note 1		3,382,609	28	
Shenzhen Fu Tai Hong Precision Industry Co., Ltd.	Hongfujin Precision Industry (Shenzhen) Co., Ltd.	Subsidiary	Sales	828,718	1	Payment term 45 days	Note 1	Note 1		343,038	3	
Shenzhen Fu Tai Hong Precision Industry Co., Ltd.	General Interface Solution Limited	Affiliate	Purchases	229,306	-	Payment term 60 days	Note 1	Note 1	(	71,948)	-	
Shenzhen Fu Tai Hong Precision Industry Co., Ltd.	Garuda International Limited	Affiliate	Purchases	175,592	-	Payment term 90 days	Note 1	Note 1	(	79,843)	( 1)	
Shenzhen Fu Tai Hong Precision Industry Co., Ltd.	Sharp (Taiwan) Electronics Corporation	Affiliate	Purchases	476,683	1	Net 60 days	Note 1	Note 1	(	3,310)	-	
FIH Precision Componet (Beijing) Co., Ltd.	FIH (Hong Kong) Limited	Subsidiary	Sales	253,200	37	Payment term 30 days	Note 1	Note 1		60,848	13	
FIH Precision Componet (Beijing) Co., Ltd.	Futaihua Precision Electronics (Jiyuan) Co., Ltd.	Subsidiary	Sales	151,047	22	Payment term 30 days	Note 1	Note 1		61,721	14	
FIH Precision Componet (Beijing) Co., Ltd.	Hon Fujin Precision Industry (Taiyuan) Co., Ltd.	Affiliate	Sales	127,673	18	Payment term 90 days	Note 1	Note 1		130,811	29	
Futaijing Precision Electronics (Beijing)	FIH Precision Electronics (Lang Fang)	Subsidiary	Sales	760,901	77	Payment	Note 1	Note 1		232,151	82	
Co., Ltd. Futaijing Precision Electronics (Beijing)	Co., Ltd. FIH (Hong Kong) Limited	Subsidiary	Sales	147,930	15	term 90 days Payment	Note 1	Note 1		20,457	7	
Co., Ltd. FIH Precision Electronics (Lang Fang)	Shenzhen Fu Tai Hong Precision Industry	Subsidiary	Sales	5,460,832	73	term 60 days Payment	Note 1	Note 1		1,061,303	16	
Co., Ltd. FIH Precision Electronics (Lang Fang)	Co., Ltd. FIH (Hong Kong) Limited	Subsidiary	Sales	327,951	4	term 30 days Payment	Note 1	Note 1		93,103	1	
Co., Ltd. FIH Precision Electronics (Lang Fang)	Fu Yu Precision Components (Kunshan)	Affiliate	Purchases	126,082	3	term 30 days Payment	Note 1	Note 1	(	133,627)	( 4)	
Co., Ltd.	Co., Ltd.					term 90 days						

Transaction transactions

							terms Compare	a to unia party	,			
		-		Tra	nsaction		transa	ections		Notes/acCounts receive	able (payable)	
											Percentage of	
		Relationship with	Purchases		Percentage of total						total notes/acCounts	
Purchaser/seller	Counterparty	the Counterparty	(sales)	Amount	purchases (sales)	Credit term	Unit price	Credit term		Balance	receivable (payable)	Footnote
FIH (Hong Kong) Limited	Shenzhen Fu Tai Hong Precision Industry Co., Ltd.	Subsidiary	Sales	\$ 1,000,600	1	Payment term 60 days	Note 1	Note 1	\$	620,959	2	
FIH (Hong Kong) Limited	Rising Stars Mobile India Private Limited	Subsidiary	Sales	294,260	-	Payment term 60 days	Note 1	Note 1		38,564	-	
FIH (Hong Kong) Limited	Ensky Technology Pte. Ltd.	Subsidiary	Sales	39,655,544	38	Payment term 90 days	Note 1	Note 1		19,094,358	64	
FIH (Hong Kong) Limited	Innolux Corporation	Other related party	Purchases	320,251	-	Payment term 60 days	Note 1	Note 1	(	97,834)	-	
FIH (Hong Kong) Limited	Hon Fujin Precision Industry (Taiyuan) Co., Ltd.	Affiliate	Sales	139,785	-	Payment term 90 days	Note 1	Note 1		5,331	-	
FIH (Hong Kong) Limited	Pan-International Industrial Corp.	Affiliate	Purchases	729,313	1	Payment term 90 days	Note 1	Note 1	(	226,630)	( 1)	
FIH (Hong Kong) Limited	Garuda International Limited	Affiliate	Purchases	221,567	-	Payment term 90 days	Note 1	Note 1	(	60,858)	-	
FIH (Hong Kong) Limited	Sharp Corporation	Affiliate	Sales	23,049,173	22	Net 25 days	Note 1	Note 1		689,301	2	
FIH (Hong Kong) Limited	Sharp Corporation	Affiliate	Purchases	5,074,167	5	Net 30 days	Note 1	Note 1	(	311,518)	( 1)	
FIH (Hong Kong) Limited	Yantai Xiaye Electrons Co., Ltd.	Affiliate	Sales	1,771,917	2	Payment term 60 days	Note 1	Note 1		1,707,756	6	
FIH (Hong Kong) Limited	Cheng Uei Precision Industry Co., Ltd.	Other related party	Purchases	190,674	-	Payment term 90 days	Note 1	Note 1	(	57,124)	-	
Futaijing Precision Electrons (Yantai) Co., Ltd.	FIH (Hong Kong) Limited	Subsidiary	Sales	19,638,383	93	Payment term 30 days	Note 1	Note 1		3,517,741	82	
Futaijing Precision Electrons (Yantai) Co., Ltd.	Pan-International Industrial Corp.	Affiliate	Purchases	1,373,660	7	Payment term 60 days	Note 1	Note 1	(	4,954)	-	
Futaijing Precision Electrons (Yantai) Co., Ltd.	Sharp Corporation	Affiliate	Purchases	1,311,615	7	Payment term 60 days	Note 1	Note 1	(	298,309)	( 6)	
Futaijing Precision Electrons (Yantai) Co., Ltd.	Sharp Hong Kong Limited	Affiliate	Purchases	3,636,996	19	Net 60 days	Note 1	Note 1	(	1,236,631)	( 24)	
Futaijing Precision Electrons (Yantai) Co., Ltd.	Sharp (Taiwan) Electronics Corporation	Affiliate	Purchases	1,466,009	8	Payment term 75 days	Note 1	Note 1	(	690,147)	( 13)	
Futaijing Precision Electrons (Yantai) Co., Ltd.	Yantai Xiaye Electrons Co., Ltd.	Affiliate	Sales	1,371,777	7	Payment term 60 days	Note 1	Note 1		763,430	18	
Hengyang Futaihong Precision Industry Co., Ltd.	FIH (Hong Kong) Limited	Subsidiary	Sales	33,766,701	100	Payment term 120 days	Note 1	Note 1		9,520,066	100	
FoxConn (Far East) Limited	Oriental Dragon Holdings Limited	Subsidiary	Sales	141,840	25	Payment term 90 days	Note 1	Note 1		136,704	25	
FoxConn (Far East) Limited	Foxteq Holdings Inc.	Subsidiary	Sales	141,840	25	Payment term 90 days	Note 1	Note 1		136,704	25	
FoxConn (Far East) Limited	FoxConn (Far East) Holdings Limited	Subsidiary	Sales	141,840	25	Payment term 90 days	Note 1	Note 1		136,704	25	
FoxConn (Far East) Limited	Best Behaviour Holdings Limited	Subsidiary	Sales	141,840	25	Payment	Note 1	Note 1		136,704	25	
Precision Technology Investments Pte.	Simply Smart Limited	Subsidiary	Sales	259,409	75	Payment	Note 1	Note 1		93,225	94	
LtdSingapore Best Behaviour Holdings Limited	Rich Dreams Network Technology Limited	Subsidiary	Sales	107,614	100	Payment	Note 1	Note 1		-	-	
Carston Limited	FIH (Hong Kong) Limited	Subsidiary	Sales	110,058	10	term 120 days Net 90 days	Note 1	Note 1				
		•		· · · · · · · · · · · · · · · · · · ·		•				-	-	
Carston Limited	Smart Top International Limited	Subsidiary	Sales	112,292	10	Net 30 days	Note 1	Note 1		108,226	29	

Table 5, Page 5 287

								a to unia party			
				Trai	nsaction		transa	ctions	 Notes/acCounts receiv	vable (payable)	
										Percentage of	
		Relationship with	Purchases		Percentage of total					total notes/acCounts	
Purchaser/seller	Counterparty	the Counterparty	(sales)	Amount	purchases (sales)	Credit term	Unit price	Credit term	Balance	receivable (payable)	Footnote
Carston Limited	Best Leap Enterprises Limited	Subsidiary	Sales	\$ 484,776	45	Net 30 days	Note 1	Note 1	\$ 260,932	70	
Hongfujin Precision Industry (Shenzhen) Co., Ltd.	Shenzhen Fu Tai Hong Precision Industry Co., Ltd.	Subsidiary	Sales	368,461	2	Net 90 days	Note 1	Note 1	284,537	4	
Hongfujin Precision Industry (Shenzhen) Co., Ltd.	Carston Limited	Subsidiary	Sales	202,408	1	60 days after validation	Note 1	Note 1	-	-	
Hongfujin Precision Industry (Shenzhen) Co., Ltd.	Fu Ding Precision Component (Shenzhen) Co., Ltd.	Subsidiary	Sales	773,418	5	Net 90 days	Note 1	Note 1	45,786	1	
Hongfujin Precision Industry (Shenzhen) Co., Ltd.	Hongfujin Precision Industry (Wuhan) Co., Ltd.	Subsidiary	Sales	348,151	2	Net 90 days	Note 1	Note 1	82,523	1	
Hongfujin Precision Industry (Shenzhen) Co., Ltd.	Hongfujin Precision Electronics (Yantai) Co., Ltd.	Subsidiary	Sales	186,740	1	Net 90 days	Note 1	Note 1	135,674	2	
Hongfujin Precision Industry (Shenzhen) Co., Ltd.	FoxConn Image & Printing Product Pte. Ltd.	Subsidiary	Sales	4,979,908	31	Net 30 days	Note 1	Note 1	3,591,818	44	
Hongfujin Precision Industry (Shenzhen) Co., Ltd.	Futaihua Industrial (Shenzhen) Co., Ltd.	Subsidiary	Sales	421,584	3	Net 90 days	Note 1	Note 1	365,762	5	
Hongfujin Precision Industry (Shenzhen) Co., Ltd.	Hongfujin Precision Electrons (Hengyang) Co., Ltd.	Subsidiary	Sales	123,594	1	Payment term 30 days	Note 1	Note 1	72,580	1	
Hongfujin Precision Industry (Shenzhen) Co., Ltd.	FalCon Precision Trading Pte. Ltd.	Subsidiary	Sales	1,419,251	9	Net 60 days	Note 1	Note 1	706,971	9	
Hongfujin Precision Industry (Shenzhen) Co., Ltd.	Henan Yuzhan Precision Technology Co., Ltd.	Subsidiary	Sales	175,856	1	Payment term 90 days	Note 1	Note 1	169,938	2	
Hongfujin Precision Industry (Shenzhen) Co., Ltd.	Ur Materials (ShenZhen) Co., Ltd.	Subsidiary	Sales	174,771	1	Net 90 days	Note 1	Note 1	162,195	2	
Hongfujin Precision Industry (Shenzhen) Co., Ltd.	Shenzhenshi Yuzhan Precision Technology Co., Ltd.	Subsidiary	Sales	583,691	4	Net 60 days	Note 1	Note 1	639,453	8	
Hongfujin Precision Industry (Shenzhen) Co., Ltd.	Shenzhen Fugui Precision Industrial Co., Ltd.	Subsidiary	Sales	416,482	3	Net 90 days	Note 1	Note 1	210,730	3	
Hongfujin Precision Industry (Shenzhen) Co., Ltd.	Interface Optoelectronics (SZ) Co., Ltd	Affiliate	Sales	380,780	2	Net 30 days	Note 1	Note 1	201,320	2	
Hongfujin Precision Industry (Shenzhen) Co., Ltd.	Keenest Electronic Corp.	Affiliate	Sales	121,966	1	Net 90 days	Note 1	Note 1	66,949	1	
ShunSin Technology Holdings Limited	FoxConn InterConnect Technology Limited	Subsidiary	Sales	408,260	14	Net 90 days	Note 1	Note 1	97,549	21	
Fu Ding Precision Component (Shenzhen) Co., Ltd.	New Beyond Maximum Industrial Limited	Subsidiary	Sales	8,493,513	2	Payment term 60 days	Note 1	Note 1	5,625,625	3	
Fuding Electronic Technology (Jiashan) Co., Ltd.	Fuxiang Precision Industrial (Kunshan) Co., Ltd.	Subsidiary	Sales	5,852,357	18	Payment term 90 days	Note 1	Note 1	1,777,427	17	
Fuding Electronic Technology (Jiashan) Co., Ltd.	Hongfujin Precision Electronics (Chengdu) Co., Ltd.	Subsidiary	Sales	5,303,581	16	Payment term 90 days	Note 1	Note 1	2,506,774	24	
Fuding Electronic Technology (Jiashan) Co., Ltd.	Fuzhun Precision Tooling (Jiashan) Co., Ltd.	Subsidiary	Sales	1,097,908	3	Payment term 90 days	Note 1	Note 1	241,883	2	
Triple Win Technology (Shenzhen) Co., Ltd.	Best Ever Industries Limited	Subsidiary	Sales	51,143,145	72	Net 30 days	Note 1	Note 1	12,614,129	89	
Co., Ltd.  Triple Win Technology (Shenzhen)  Co., Ltd.	Triple Win Technology (JinCheng) Co., Ltd.	Subsidiary	Sales	1,523,308	2	Net 90 days	Note 1	Note 1	74,609	1	
Triple Win Technology (Shenzhen) Co., Ltd.	General Interface Solution Limited	Affiliate	Purchases	3,053,805	4	Net 30 days	Note 1	Note 1	-	-	
Triple Win Technology (Shenzhen)	Garuda International Limited	Affiliate	Purchases	1,090,878	2	Net 90 days	Note 1	Note 1	-	-	
Co., Ltd.  Kangzhun Electronic Technology  (Kungkan) Co. Ltd.	FoxConn Image & Printing Product Pte. Ltd.	Subsidiary	Sales	529,392	47	Net 60 days	Note 1	Note 1	124,577	38	
(Kunshan) Co., Ltd.  Kangzhun Electronic Technology (Kunshan) Co., Ltd.	EnnoConn (Suzhou) Technology Co., Ltd.	Affiliate	Sales	178,964	16	Payment term 90 days	Note 1	Note 1	92,667	28	

Table 5, Page 6 288

Notes/acCounts receivable (payable)

terms Compared to third pa Transaction transactions

				114	iisactioii		uansa	CHOHS		Notes/accounts recei	vable (payable)	
		Relationship with	Purchases		Percentage of total						Percentage of total notes/acCounts	
Purchaser/seller	Counterparty	the Counterparty	(sales)	 Amount	purchases (sales)	Credit term	Unit price	Credit term		Balance	receivable (payable)	Footnote
Fuxiang Precision Industrial (Kunshan) Co., Ltd.	Fuding Electronic Technology (Jiashan) Co., Ltd.	Subsidiary	Sales	\$ 9,377,994	43	Payment term 90 days	Note 1	Note 1	\$	4,249,312	37	
Fuxiang Precision Industrial (Kunshan) Co., Ltd.	Hongzhun Precision Tooling (Kunshan) Co., Ltd.	Subsidiary	Sales	210,334	1	Net 30 days	Note 1	Note 1		182,657	2	
Fuxiang Precision Industrial (Kunshan) Co., Ltd.	Fusing International Inc. Pte. Ltd.	Subsidiary	Sales	343,687	2	Payment term 90 days	Note 1	Note 1		124,991	1	
Fuxiang Precision Industrial (Kunshan) Co., Ltd.	Hongfujin Precision Electronics (Chengdu) Co., Ltd.	Subsidiary	Sales	3,543,009	16	Payment term 90 days	Note 1	Note 1		2,574,584	22	
Fuxiang Precision Industrial (Kunshan) Co., Ltd.	Fuzhun Precision Tooling (Jiashan) Co., Ltd.	Subsidiary	Sales	184,436	1	Payment term 90 days	Note 1	Note 1		103,116	1	
Fuxiang Precision Industrial (Kunshan) Co., Ltd.	Cloud Network Technology Singapore Pte. Ltd.	Subsidiary	Sales	137,307	1	Net 90 days	Note 1	Note 1		61,717	1	
Fuxiang Precision Industrial (Kunshan) Co., Ltd.	Fu Yu Precision Components (Kunshan) Co., Ltd.	Affiliate	Sales	289,940	1	Net 90 days	Note 1	Note 1		75,032	1	
FoxConn (KunShan) Computer Connector Co., Ltd.	Hongzhaoda Integrated Innovative Service (Kunshan) Co., Ltd.	Subsidiary	Sales	208,510	1	Net 60 days	Note 1	Note 1		65,719	1	
FoxConn (KunShan) Computer Connector Co., Ltd.	New Beyond Maximum Industrial Limited	Subsidiary	Sales	16,634,227	2	Payment term 90 days	Note 1	Note 1		10,238,787	2	
FoxConn (KunShan) Computer Connector Co., Ltd.	Fu Yu Precision Components (Kunshan) Co., Ltd.	Affiliate	Purchases	144,501	1	Payment term 90 days	Note 1	Note 1	(	74,250)	( 1)	
FoxConn (KunShan) Computer Connector Co., Ltd.	FoxConn Technology Pte. Ltd.	Affiliate	Purchases	151,526	1	Payment term 60 days	Note 1	Note 1	(	85,319)	( 1)	
FoxConn (KunShan) Computer Connector Co., Ltd.	Garuda International Limited	Affiliate	Purchases	283,888	1	Net 90 days	Note 1	Note 1	(	148,810)	( 3)	
FoxConn Electronic Industrial Development (Kunshan) Co., Ltd.	FoxConn (KunShan) Computer Connector Co., Ltd.	Subsidiary	Sales	5,111,969	3	Payment term 30 days	Note 1	Note 1		1,707,586	3	
Competition Team Technologies Limited	Best Behaviour Holdings Limited	Subsidiary	Sales	23,769,052	13	Payment term 90 days	Note 1	Note 1		21,929,094	90	
Competition Team Technologies Limited	Best Behaviour Limited	Subsidiary	Sales	5,060,603	3	Payment term 90 days	Note 1	Note 1		4,877,359	20	
Competition Team Technologies Limited	Armadale Holdings Limited	Subsidiary	Sales	313,799	-	Payment term 90 days	Note 1	Note 1		302,436	1	
Hightech Electronics Components Inc.	FoxConn Image & Printing Product Pte. Ltd.	Subsidiary	Sales	2,960,513	47	Payment term 90 days	Note 1	Note 1		-	-	
Hightech Electronics Components Inc.	Honfujin Precision Electronics (Chongqing) Co., Ltd.	Subsidiary	Sales	286,785	5	Payment term 60 days	Note 1	Note 1		-	-	
Hightech Electronics Components Inc.	Fusing International Inc.	Subsidiary	Sales	631,805	10	Payment term 60 days	Note 1	Note 1		25,610	100	
Hightech Electronics Components Inc.	Competition Team Ireland Limited	Subsidiary	Sales	2,306,326	36	Payment term 60 days	Note 1	Note 1		-	-	
Hightech Electronics Components Inc.	FoxConn Japan Co., Limited	Subsidiary	Sales	162,156	3	Payment term 60 days	Note 1	Note 1		-	-	
Best Ever Industries Limited	Nanning Fugui Precision Industrial Co., Ltd.	Subsidiary	Sales	180,626	-	Net 60 days	Note 1	Note 1		70,290	1	
Best Ever Industries Limited	FoxConn Precision Electronics (Taiyuan) Co., Ltd.	Subsidiary	Sales	168,829	-	Net 60 days	Note 1	Note 1		54,488	-	
Best Leap Enterprises Limited	Best Behaviour Holdings Limited	Subsidiary	Sales	6,241,286	9	Payment term 90 days	Note 1	Note 1		5,046,970	100	
Best Leap Enterprises Limited	Futaihua Industrial (Shenzhen) Co., Ltd.	Subsidiary	Sales	1,025,095	1	30 days after validation	Note 1	Note 1		-	-	

							terms Compare	ed to third party				
				Tra	nsaction		transa	ctions		Notes/acCounts receive	able (payable)	
											Percentage of	
		Relationship with	Purchases		Percentage of total						total notes/acCounts	
Purchaser/seller	Counterparty	the Counterparty	(sales)	Amount	purchases (sales)	Credit term	Unit price	Credit term		Balance	receivable (payable)	Footnote
Yantaishi Fulitong International Trading Co., Ltd.	Futaijing Precision Electrons (Yantai) Co., Ltd.	Subsidiary	Sales	\$ 108,540	9	Payment term 90 days	Note 1	Note 1	\$	-	-	1 comote
Hongfutai Precision Electronics	Futaijing Precision Electrons (Yantai)	Subsidiary	Sales	112,451	-	Net 90 days	Note 1	Note 1		35,888	-	
(YanTai) Co., Ltd. Hongfutai Precision Electronics	Co., Ltd. Hongfujin Precision Electronics (Yantai)	Subsidiary	Sales	17,450,502	44	Net 90 days	Note 1	Note 1		7,203,621	63	
(YanTai) Co., Ltd. Hongfutai Precision Electronics	Co., Ltd. Yantai Fuhuada Precision Electronics	Subsidiary	Sales	225,552	1	Payment	Note 1	Note 1		3,479	-	
(YanTai) Co., Ltd. Hongfutai Precision Electronics	Co., Ltd.  Kunshan Fuchengke Precision Electronical	Subsidiary	Sales	425,195	1	term 90 days Net 60 days	Note 1	Note 1		313,011	3	
(YanTai) Co., Ltd. Hongfutai Precision Electronics	Co., Ltd. FoxConn Technology Pte. Ltd.	Affiliate	Purchases	174,695	-	Net 90 days	Note 1	Note 1		_	_	
(YanTai) Co., Ltd.					-	•				-	-	
Hongfutai Precision Electronics (YanTai) Co., Ltd.	FoxConn Technology Co., Ltd	Affiliate	Purchases	187,394	-	Net 90 days	Note 1	Note 1	(	7,112)	-	
Hongfutai Precision Electronics (YanTai) Co., Ltd.	Pan-International Industrial Corp.	Affiliate	Purchases	1,075,079	3	90 days after	Note 1	Note 1		-	-	
Hongfutai Precision Electronics (YanTai) Co., Ltd.	Fitipower Integrated Technology Inc.	Affiliate	Purchases	132,139	-	90 days after	Note 1	Note 1		-	-	
Hongfutai Precision Electronics (YanTai) Co., Ltd.	Sharp Corporation	Affiliate	Purchases	1,144,299	3	Net 60 days	Note 1	Note 1	(	2,950)	-	
Hongfutai Precision Electronics (YanTai) Co., Ltd.	Nanjing Sharp Electronics Co., Ltd.	Affiliate	Sales	249,425	1	Payment term 90 days	Note 1	Note 1		128,822	1	
Hongfutai Precision Electronics (YanTai) Co., Ltd.	Wuxi Sharp Electronic Components Co., Ltd.	Affiliate	Purchases	131,643	-	Net 30 days	Note 1	Note 1	(	1,150)	-	
Hongfutai Precision Electronics (YanTai) Co., Ltd.	Yantai Xiaye Electrons Co., Ltd.	Affiliate	Sales	1,871,647	5	Net 60 days	Note 1	Note 1		630,142	5	
Hongfutai Precision Electronics (YanTai) Co., Ltd.	Yantai Xiaye Electrons Co., Ltd.	Affiliate	Purchases	550,943	1	Net 60 days	Note 1	Note 1	(	630,142)	( 5)	
eCMMS S.A. De C.V.	Ingrasys (Singapore) Pte. Ltd.	Subsidiary	Sales	138,405	5	Payment term 45 days	Note 1	Note 1		-	-	
eCMMS S.A. De C.V.	Cloud Network Technology Singapore Pte. Ltd.	Subsidiary	Sales	2,715,497	95	Payment term 45 days	Note 1	Note 1		660,902	100	
Futaijie Science & Technology Development (Shenzhen) Co., Ltd.	Hongfujin Precision Industry (Shenzhen) Co., Ltd.	Subsidiary	Sales	119,613	4	Net 90 days	Note 1	Note 1		95,007	11	
Futaijie Science & Technology Development (Shenzhen) Co., Ltd.	Futaihua Industrial (Shenzhen) Co., Ltd.	Subsidiary	Sales	516,764	17	Net 90 days	Note 1	Note 1		189,879	22	
Futaijie Science & Technology Development (Shenzhen) Co., Ltd.	Futaihua Precision Electronics (Jiyuan) Co., Ltd.	Subsidiary	Sales	100,636	3	Net 60 days	Note 1	Note 1		46,075	5	
Futaijie Science & Technology Development (Shenzhen) Co., Ltd.	Shenzhenshi Yuzhan Precision Technology Co., Ltd.	Subsidiary	Sales	135,552	4	Net 30 days	Note 1	Note 1		70,660	8	
Futaijie Science & Technology Development (Shenzhen) Co., Ltd.	Avary Holding (Shenzhen) Co., Ltd.	Affiliate	Sales	168,347	5	Net 90 days	Note 1	Note 1		74,865	9	
FoxConn CZ S.R.O.	FoxConn European Manufacturing Services S.R.O.	Subsidiary	Sales	115,001	-	Payment term 45 days	Note 1	Note 1		-	-	
FoxConn CZ S.R.O.	FoxConn Technology CZ S.R.O.	Subsidiary	Sales	462,997	-	Payment term 45 days	Note 1	Note 1		-	-	
FoxConn CZ S.R.O.	Cloud Network Technology Singapore Pte. Ltd.	Subsidiary	Sales	2,263,723	2	Payment term 45 days	Note 1	Note 1		446,349	2	
FoxConn CZ S.R.O.	Cloud Network Technology USA Inc.	Subsidiary	Sales	382,025	-	Payment term 45 days	Note 1	Note 1		-	-	

Transaction transactions Notes/acCounts receivable (payable) Percentage of Percentage of total total notes/acCounts Relationship with Purchases receivable (payable) Footnote Purchaser/seller Counterparty the Counterparty (sales) Amount purchases (sales) Credit term Unit price Credit term Balance \$ Fujin Precision Industrial (Jincheng) Hongfujin Precision Industry Subsidiary 102,684 2 Note 1 Note 1 \$ 10,250 1 Sales Payment (Shenzhen) Co., Ltd. Co., Ltd. term 90 days Fujin Precision Industrial (Jincheng) Best Ever Industries Limited Subsidiary Sales 252,508 Payment Note 1 Note 1 Co., Ltd. term 90 days Fujin Precision Industrial (Jincheng) Futaihua Industrial (Shenzhen) Subsidiary Sales 217,314 1,708 Payment Note 1 Note 1 Co., Ltd. Co., Ltd. term 90 days Fast Victor Limited Subsidiary 29 10 Fujin Precision Industrial (Jincheng) Sales 1,184,682 Payment Note 1 Note 1 87,804 Co., Ltd. term 90 days Fujin Precision Industrial (Jincheng) Futaihua Precision Electronics Subsidiary Sales 290,775 17,594 2 Payment Note 1 Note 1 Co., Ltd. (Jivuan) Co., Ltd. term 90 days Subsidiary 15 Fujin Precision Industrial (Jincheng) Henan Yuzhan Precision Technology Sales 268,181 Payment Note 1 Note 1 129,667 Co., Ltd. Co., Ltd. term 90 days Fujin Precision Industrial (Jincheng) Jincheng Futaihua Precision Electronic Subsidiary 374,492 12,008 Sales Payment Note 1 Note 1 1 Co., Ltd. Co., Ltd. term 90 days Fujin Precision Industrial (Jincheng) Shenzhenshi Yuzhan Precision Subsidiary Sales 468,628 11 Payment Note 1 Note 1 405,347 48 Co., Ltd. Technology Co., Ltd. term 90 days Hongzhun Precision Tooling (Kunshan) Fuding Electronic Technology (Jiashan) Subsidiary Sales 771.141 27 345.812 31 Payment Note 1 Note 1 Co., Ltd. Co., Ltd. term 30 days Hongzhun Precision Tooling (Kunshan) Fuxiang Precision Industrial (Kunshan) Subsidiary 31 Net 90 days Note 1 331,372 29 Sales 877,166 Note 1 Co., Ltd. Co., Ltd. Hongzhun Precision Tooling (Kunshan) FoxConn (KunShan) Computer Subsidiary 266,831 65.026 Sales Net 90 days Note 1 Note 1 6 Co., Ltd. Connector Co., Ltd. Hongzhun Precision Tooling (Kunshan) FoxConn Electronic Industrial Subsidiary Sales 143,951 Net 90 days Note 1 16,678 Note 1 Development (Kunshan) Co., Ltd. Co., Ltd. Hongzhun Precision Tooling (Kunshan) Fuzhun Precision Tooling (Jiashan) Subsidiary Sales 285,918 10 Payment Note 1 Note 1 168,420 15 Co., Ltd. Co., Ltd. term 60 days FoxConn EMS, Inc. Profit New Limited Subsidiary Sales 131.535 51 Payment Note 1 Note 1 56.977 62 term 30 days NWE Technology Inc.-USA/CA IPL International Limited Subsidiary Sales 222,695 Payment Note 1 Note 1 term 90 days PCE Technology Inc. Carston Limited Subsidiary Sales 133,081 22 Payment Note 1 Note 1 term 30 days PCE Technology Inc. Simply Smart Limited Subsidiary Sales 197,037 33 Payment Note 1 80,920 79 Note 1 term 30 days PCE Technology Inc. Cloud Network Technology Singapore Subsidiary Sales 185,245 31 Payment 8,055 8 Note 1 Note 1 Pte. Ltd. term 30 days Cloud Network Technology USA Inc. NWEA LLC Subsidiary Sales 168.525 100 Payment Note 1 Note 1 term 90 days FoxConn Assembly LLC Cloud Network Technology USA Inc. Subsidiary Sales 1,885,901 100 Net 30 days Note 1 Note 1 613,458 92 Shenzhen Fuhongije Technology FIH (Hong Kong) Limited Subsidiary Sales 393,082 51 Net 30 days Note 1 121,493 63 Note 1 Service Co., Ltd. Jizhun Precision Industry (Huizhou) Shenzhen Intelligent Manufacturing Subsidiary Sales 105,220 Net 30 days Note 1 Note 1 Valley Industrial Internet Innovation Co., Ltd. Center Co., Ltd

Payment

term 30 days

Payment

term 30 days

16

Note 1

Note 1

Note 1

Note 1

1.823.783

345.506

PCE Paragon Solutions (MexiCo)

PCE Paragon Solutions (MexiCo)

S.A. de C.V.

S.A. de C.V.

Ingrasys (Singapore) Pte. Ltd.

Cloud Network Technology

Singapore Pte. Ltd.

Subsidiary

Subsidiary

Sales

Sales

99

105.987

1,108

							ternis Compare	ea to tnira party			
				Tra	nsaction		transa	ections	Notes/acCounts receiv	able (payable)	
										Percentage of	
		Relationship with	Purchases		Percentage of total					total notes/acCounts	
Purchaser/seller	Counterparty	the Counterparty	(sales)	Amount	purchases (sales)	Credit term	Unit price	Credit term	Balance	receivable (payable)	Footnote
Shenzhen Fertile Plan International Logistics Co., Ltd.	Shenzhen Fu Tai Hong Precision Industry Co., Ltd.	Subsidiary	Sales	\$ 196,387	3	Net 90 days	Note 1	Note 1	\$ 176,983	4	
Shenzhen Fertile Plan International Logistics Co., Ltd.	Hengyang Futaihong Precision Industry Co., Ltd.	Subsidiary	Sales	153,836	2	Net 120 days	Note 1	Note 1	100,808	2	
Shenzhen Fertile Plan International Logistics Co., Ltd.	Guizhou Fuzhikang Electronic Co., Ltd.	Subsidiary	Sales	138,075	2	Net 45 days	Note 1	Note 1	20,539	-	
Shenzhen Fertile Plan International Logistics Co., Ltd.	Hongfujin Precision Industry (Shenzhen) Co., Ltd.	Subsidiary	Sales	175,605	2	Net 90 days	Note 1	Note 1	119,237	3	
Shenzhen Fertile Plan International Logistics Co., Ltd.	Hongfujin Precision Industry (Wuhan) Co., Ltd.	Subsidiary	Sales	231,688	3	Net 90 days	Note 1	Note 1	104,461	2	
Shenzhen Fertile Plan International Logistics Co., Ltd.	Futaihua Industrial (Shenzhen) Co., Ltd.	Subsidiary	Sales	255,463	3	Net 90 days	Note 1	Note 1	195,838	4	
Shenzhen Fertile Plan International Logistics Co., Ltd.	Honfujin Precision Electronics (Chongqing) Co., Ltd.	Subsidiary	Sales	308,238	4	Net 90 days	Note 1	Note 1	83,211	2	
Shenzhen Fertile Plan International Logistics Co., Ltd.	Hongfujin Precision Electronics (Tianjin) Co., Ltd.	Subsidiary	Sales	580,631	8	Net 60 days	Note 1	Note 1	246,319	5	
Shenzhen Fertile Plan International Logistics Co., Ltd.	Hongfujin Precision Electronics (Chengdu) Co., Ltd.	Subsidiary	Sales	186,957	3	Payment term 90 days	Note 1	Note 1	183,195	4	
Shenzhen Fertile Plan International Logistics Co., Ltd.	Nanning Fugui Precision Industrial Co., Ltd.	Subsidiary	Sales	438,443	6	Net 90 days	Note 1	Note 1	130,812	3	
Shenzhen Fertile Plan International Logistics Co., Ltd.	Hongfujin Precision Electronics (Zhenzhou) Co., Ltd.	Subsidiary	Sales	105,432	1	Net 90 days	Note 1	Note 1	70,781	2	
Shenzhen Fertile Plan International Logistics Co., Ltd.	FoxConn Precision Electronics (Taiyuan) Co., Ltd.	Subsidiary	Sales	146,899	2	Net 90 days	Note 1	Note 1	70,136	2	
Shenzhen Fertile Plan International Logistics Co., Ltd.	Jusda International Limited	Subsidiary	Sales	772,591	10	Net 30 days	Note 1	Note 1	564,427	12	
Shenzhen Fertile Plan International Logistics Co., Ltd.	Henan Yuzhan Precision Technology Co., Ltd.	Subsidiary	Sales	102,465	1	Payment term 90 days	Note 1	Note 1	68,673	2	
Shenzhen Fertile Plan International Logistics Co., Ltd.	Shenzhenshi Yuzhan Precision Technology Co., Ltd.	Subsidiary	Sales	193,351	3	Net 60 days	Note 1	Note 1	175,106	4	
Shenzhen Fertile Plan International Logistics Co., Ltd.	Shenzhen Fugui Precision Industrial Co., Ltd.	Subsidiary	Sales	218,761	3	Net 90 days	Note 1	Note 1	170,456	4	
Shenzhen Fertile Plan International Logistics Co., Ltd.	Beijing Topone Logistics Co., Ltd.	Subsidiary	Sales	103,843	1	Net 90 days	Note 1	Note 1	115,113	3	
Shenzhen Fertile Plan International Logistics Co., Ltd.	Interface Technology (ChengDu) Co., Ltd.	Affiliate	Sales	102,023	1	Net 30 days	Note 1	Note 1	83,515	2	
Fuzhun Precision Tooling (Huaian) Co., Ltd.	FoxConn (KunShan) Computer Connector Co., Ltd.	Subsidiary	Sales	139,313	22	Net 30 days	Note 1	Note 1	24,264	16	
Fuzhun Precision Tooling (Huaian) Co., Ltd.	Fuyu Electronical Technology (Huaian) Co., Ltd.	Subsidiary	Sales	403,810	64	Net 30 days	Note 1	Note 1	99,666	67	
Fuyu Electronical Technology (Huaian) Co., Ltd.	New Beyond Maximum Industrial Limited	Subsidiary	Sales	8,821,575	2	Payment term 30 days	Note 1	Note 1	6,596,597	2	
PCE Paragon Solutions (USA) Inc.	Hongfujin Precision Electronics (Tianjin) Co., Ltd.	Subsidiary	Sales	219,551	-	Payment term 30 days	Note 1	Note 1	-	-	
PCE Paragon Solutions (USA) Inc.	Profit New Limited	Subsidiary	Sales	599,415	-	Payment term 30 days	Note 1	Note 1	-	-	
Funing Precision Component Co., Ltd.	FIH (Hong Kong) Limited	Subsidiary	Sales	238,526	-	Net 60 days	Note 1	Note 1	-	-	
Funing Precision Component Co., Ltd.	Cloud Network Technology Singapore Pte. Ltd.	Subsidiary	Sales	64,705,866	99	Net 60 days	Note 1	Note 1	13,365,847	99	

Table 5, Page 10 292

terms Compared to third p
Transaction transactions

D. J. ( II		-		Trar	saction		transa	ections	Notes/acCounts recei	vable (payable)	
D 1 4 11										Percentage of	
D 1 / 11		Relationship with	Purchases		Percentage of total					total notes/acCounts	
	Counterparty	the Counterparty	(sales)	Amount	purchases (sales)	Credit term	Unit price	Credit term	Balance	receivable (payable)	Footnote
Purchaser/seller FoxConn Baja California S.A. De C.V.	eCMMS Precision Singapore Pte. Ltd.	Subsidiary	Sales	\$ 2,908,722	100	Payment	Note 1	Note 1	\$ 634,138	100	Pootilote
						term 60 days					
Hongfujin Precision Industry (Wuhan) Co., Ltd.	Hongfujin Precision Industry (Shenzhen) Co., Ltd.	Subsidiary	Sales	131,472	-	Net 90 days	Note 1	Note 1	48,152	-	
Hongfujin Precision Industry (Wuhan) Co., Ltd.	Top Step Enterprises Limited	Subsidiary	Sales	735,518	1	90 days after validation	Note 1	Note 1	561,103	4	
Hongfujin Precision Industry (Wuhan) Co., Ltd.	Futaihua Industrial (Shenzhen) Co., Ltd.	Subsidiary	Sales	103,446	-	Net 90 days	Note 1	Note 1	16,640	-	
Hongfujin Precision Industry	Jin Ji Full Precision Machinery (Wuhan)	Subsidiary	Sales	114,301	-	Net 30 days	Note 1	Note 1	52,452	-	
(Wuhan) Co., Ltd.	Co., Ltd										
Hongfujin Precision Industry (Wuhan) Co., Ltd.	Shenzhen Fugui Precision Industrial Co., Ltd.	Subsidiary	Sales	103,635	-	Net 90 days	Note 1	Note 1	-	-	
Hongfujin Precision Industry (Wuhan) Co., Ltd.	Wuhan Yuzhan Precision Technology Co., Ltd.	Subsidiary	Sales	309,211	-	Payment term 90 days	Note 1	Note 1	294,608	2	
Hongfujin Precision Industry (Wuhan) Co., Ltd.	Innolux Corporation	Other related party	Purchases	100,740	-	Net 90 days	Note 1	Note 1	-	-	
Hongfujin Precision Industry (Wuhan) Co., Ltd.	FoxConn Technology Pte. Ltd.	Affiliate	Purchases	365,439	-	Net 90 days	Note 1	Note 1	-	-	
Hongfujin Precision Industry	FoxConn Technology Co., Ltd	Affiliate	Purchases	312,420	-	Payment term 90 days	Note 1	Note 1	-	-	
(Wuhan) Co., Ltd. Hongfujin Precision Industry	Pan-International Industrial Corp.	Affiliate	Purchases	337,702	-	90 days	Note 1	Note 1	-	-	
(Wuhan) Co., Ltd. Hongfujin Precision Industry	Garuda International Limited	Affiliate	Purchases	129,327	-	after validation 90 days	Note 1	Note 1	-	-	
(Wuhan) Co., Ltd.						after validation					
Hongfujin Precision Electronics (Yantai) Co., Ltd.	Futaijing Precision Electrons (Yantai) Co., Ltd.	Subsidiary	Sales	113,519	-	Payment term 90 days	Note 1	Note 1	17	-	
Hongfujin Precision Electronics (Yantai) Co., Ltd.	Hongfutai Precision Electronics (YanTai) Co., Ltd.	Subsidiary	Sales	1,540,595	1	Net 90 days	Note 1	Note 1	322,967	1	
Hongfujin Precision Electronics (Yantai) Co., Ltd.	Fuguikang Precision Electronics (Guizhou) Co., Ltd.	Subsidiary	Sales	330,055	-	Payment term 90 days	Note 1	Note 1	87,629	-	
Hongfujin Precision Electronics (Yantai) Co., Ltd.	Kunshan Fuchengke Precision Electronical Co., Ltd.	Subsidiary	Sales	183,547	-	Payment term 60 days	Note 1	Note 1	109,723	-	
Hongfujin Precision Electronics	General Interface Solution Limited	Affiliate	Purchases	1,890,185	1	Net 90 days	Note 1	Note 1	-	-	
(Yantai) Co., Ltd. Hongfujin Precision Electronics	Innolux Corporation	Other related party	Purchases	3,710,927	2	Net 90 days	Note 1	Note 1	-	-	
(Yantai) Co., Ltd. Hongfujin Precision Electronics	FoxConn Technology Co., Ltd	Affiliate	Sales	66,847,036	43	Payment	Note 1	Note 1	14,190,643	35	
(Yantai) Co., Ltd.						term 30 days					
Hongfujin Precision Electronics (Yantai) Co., Ltd.	FoxConn Technology Co., Ltd	Affiliate	Purchases	1,514,831	1	Payment term 30 days	Note 1	Note 1	( 14,190,643)	( 35)	
Hongfujin Precision Electronics (Yantai) Co., Ltd.	Pan-International Industrial Corp.	Affiliate	Purchases	1,389,292	1	90 days after validation	Note 1	Note 1	-	-	
Hongfujin Precision Electronics (Yantai) Co., Ltd.	Garuda International Limited	Affiliate	Purchases	785,210	1	90 days after validation	Note 1	Note 1	-	-	
Hongfujin Precision Electronics (Yantai) Co., Ltd.	Sharp Corporation	Affiliate	Sales	1,821,816	1	Payment term 60 days	Note 1	Note 1	290,770	1	
Hongfujin Precision Electronics	Sharp Corporation	Affiliate	Purchases	100,261	-	Payment	Note 1	Note 1	( 290,770)	( 1)	
(Yantai) Co., Ltd. Top Step Enterprises Limited	Hongfujin Precision Industry (Wuhan)	Subsidiary	Sales	156,850	21	term 60 days Net 45 days	Note 1	Note 1	-	-	
FoxConn Technology CZ S.R.O.	Co., Ltd. Ingrasys Technology Co., Ltd.	Subsidiary	Sales	1,029,397	5	Payment term 45 days	Note 1	Note 1	-	-	

Table 5, Page 11 293

Transaction transactions Notes/acCounts receivable (payable) Percentage of Percentage of total total notes/acCounts Relationship with Purchases receivable (payable) Footnote Purchaser/seller Counterparty the Counterparty (sales) Amount purchases (sales) Credit term Unit price Credit term Balance FoxConn Technology CZ S.R.O. FoxConn CZ S.R.O. Subsidiary \$ 1,319,451 Note 1 \$ 182.301 5 Sales Payment Note 1 term 45 days FoxConn Technology CZ S.R.O. Ingrasvs (Singapore) Pte. Ltd. Subsidiary Sales 588,083 Payment Note 1 Note 1 252,030 7 term 45 days Global Services Solutions S.R.O. FoxConn European Manufacturing Subsidiary Sales 490,460 81 26,335 39 Payment Note 1 Note 1 Services S.R.O. term 45 days Fugion Material Technology Fu Ding Precision Component Subsidiary Sales 1,332,583 Net 90 days Note 1 Note 1 14,010 4 (Shenzhen) Co., Ltd. (Shenzhen) Co., Ltd. Fugion Material Technology Fuyu Electronical Technology Subsidiary Sales 686,192 Net 90 days Note 1 Note 1 64,784 16 (Shenzhen) Co., Ltd. (Huaian) Co., Ltd. Fugion Material Technology Fuding (Zhengzhou) Precision Subsidiary Sales 466,335 Net 90 days Note 1 Note 1 (Shenzhen) Co., Ltd. Industry Co., Ltd. Fugion Material Technology Avary Holding (Shenzhen) Co., Ltd. Affiliate 562,586 12,914 3 Sales Net 90 days Note 1 Note 1 (Shenzhen) Co., Ltd. Fugion Material Technology Fu Gang Electronics (Dong Guan) 476,211 Other related party Sales 2 Net 14 days Note 1 Note 1 (Shenzhen) Co., Ltd. Co., Ltd. Huaian Fulitong Trading Co., Ltd. Fu Ding Precision Component Subsidiary Sales 183,353 12 Net 60 days Note 1 Note 1 23,213 3 (Shenzhen) Co., Ltd. Huaian Fulitong Trading Co., Ltd. TekCon Huizhou Electronics Co., Ltd. Affiliate Sales 255,905 16 Payment Note 1 262,096 Note 1 term 90 days Sharp Manufacturing (Thailand) Co., Ltd. Affiliate 211,380 38,342 FoxConn Image & Printing Product Sales Net 60 days Note 1 Note 1 FoxConn Image & Printing Product Sharp Manufacturing France S.A. Affiliate Sales 215,190 Net 60 days Note 1 Note 1 17.071 Pte. Ltd. FoxConn Image & Printing Product Sharp Electronics Corporation Affiliate Sales 247,220 Net 60 days Note 1 64,849 Note 1 Pte. Ltd PCE Technology de Juarez S.A. eCMMS Precision Singapore Pte. Ltd. Subsidiary 1,483,128 Net 30 days 263,792 29 Sales Note 1 Note 1 de C.V. PCE Technology de Juarez S.A. Cloud Network Technology Subsidiary Sales 2,716,007 65 Net 30 days Note 1 Note 1 640,185 71 de C.V. Singapore Pte. Ltd. Futaihua Industrial (Shenzhen) Shenzhen Fu Tai Hong Precision Subsidiary Sales 649,778 Payment Note 1 Note 1 199,036 Co., Ltd. Industry Co., Ltd. term 90 days Futaihua Industrial (Shenzhen) Hengyang Futaihong Precision Subsidiary Sales 344.998 Net 120 days Note 1 Note 1 211.236 Industry Co., Ltd. Co., Ltd. Futaihua Industrial (Shenzhen) Hongfujin Precision Industry Subsidiary 160,667 Sales 298,574 Payment Note 1 Note 1 Co., Ltd. (Shenzhen) Co., Ltd. term 90 days Futaihua Industrial (Shenzhen) Fu Ding Precision Component Subsidiary 789,894 248,501 Sales Payment Note 1 Note 1 Co., Ltd. (Shenzhen) Co., Ltd. term 90 days Futaihua Industrial (Shenzhen) Best Leap Enterprises Limited Subsidiary Sales 74,351,380 18 Payment Note 1 14,613,414 8 Note 1 Co., Ltd. term 90 days Futaihua Industrial (Shenzhen) Hongfujin Precision Electronics Subsidiary Sales 120,941 Payment Note 1 Note 1 4,285 Co., Ltd. (Yantai) Co., Ltd. term 90 days Futaihua Industrial (Shenzhen) FoxConn Image & Printing Product 75 Net 30 days 141.345.213 80 Subsidiary Sales 317.067.631 Note 1 Note 1 Co., Ltd. Pte. Ltd. Futaihua Industrial (Shenzhen) Hongfujin Precision Electronics Subsidiary Sales 107,165 Payment 52,565 Note 1 Note 1 Co., Ltd. (Tianjin) Co., Ltd. term 90 days Futaihua Industrial (Shenzhen) Hongfujin Precision Electronics Subsidiary Sales 2,971,562 Payment Note 1 Note 1 270,438 Co., Ltd. (Chengdu) Co., Ltd. term 90 days FoxConn Precision Electronics Futaihua Industrial (Shenzhen) Subsidiary Sales 437,762 Payment Note 1 Note 1 71.128 Co., Ltd. (Taiyuan) Co., Ltd. term 90 days Futaihua Industrial (Shenzhen) Simply Smart Limited Subsidiary Sales 14,418,684 Net 60 days Note 1 Note 1 10,093,819

Co., Ltd.

							ternis Compare	ed to tillid party				
		_		Tra	nsaction		transa	actions		Notes/acCounts recei	vable (payable)	Ξ.
											Percentage of	
		Relationship with	Purchases		Percentage of total						total notes/acCounts	
Purchaser/seller	Counterparty	the Counterparty	(sales)	Amount	purchases (sales)	Credit term	Unit price	Credit term		Balance	receivable (payable)	Footnote
Futaihua Industrial (Shenzhen) Co., Ltd.	Futaihua Precision Electronics (Jiyuan) Co., Ltd.	Subsidiary	Sales	\$ 279,433	-	Payment term 90 days	Note 1	Note 1	\$	233,023	-	
Futaihua Industrial (Shenzhen) Co., Ltd.	Shenzhenshi Yuzhan Precision Technology Co., Ltd.	Subsidiary	Sales	4,220,074	1	Payment term 90 days	Note 1	Note 1		2,246,782	1	
Futaihua Industrial (Shenzhen) Co., Ltd.	Shenzhen Fugui Precision Industrial Co., Ltd.	Subsidiary	Sales	201,633	-	Net 90 days	Note 1	Note 1		29,847	-	
Futaihua Industrial (Shenzhen)	Shanxi Yuding Precision	Subsidiary	Sales	115,673	-	Payment	Note 1	Note 1		127,111	-	
Co., Ltd.	Technology Co., Ltd.					term 90 days						
Futaihua Industrial (Shenzhen) Co., Ltd.	Hongfu (Shenzhen) Equity Investment Fund Management Co., Ltd.	Subsidiary	Sales	412,022	-	Net 30 days	Note 1	Note 1		444,169	-	
Futaihua Industrial (Shenzhen) Co., Ltd.	G-Tech Optoelectronics Corporation	Affiliate	Sales	770,893	-	Net 45 days	Note 1	Note 1		147,680	-	
Futaihua Industrial (Shenzhen) Co., Ltd.	General Interface Solution Limited	Affiliate	Purchases	279,643	-	Payment term 90 days	Note 1	Note 1		-	-	
Futaihua Industrial (Shenzhen) Co., Ltd.	Hon Fujin Precision Industry (Taiyuan) Co., Ltd.	Affiliate	Purchases	110,195	-	Payment term 90 days	Note 1	Note 1	(	40,230)	-	
Futaihua Industrial (Shenzhen) Co., Ltd.	FoxConn Technology Pte. Ltd.	Affiliate	Purchases	739,168	-	Payment term 90 days	Note 1	Note 1		-	-	
Futaihua Industrial (Shenzhen) Co., Ltd.	NanJing Asiatek Inc.	Affiliate	Purchases	564,405	-	Payment term 90 days	Note 1	Note 1		-	-	
Futaihua Industrial (Shenzhen) Co., Ltd.	Shenzhen Asiatek INC.	Affiliate	Purchases	457,360	-	Payment term 90 days	Note 1	Note 1	(	6,166)	-	
Futaihua Industrial (Shenzhen) Co., Ltd.	Garuda International Limited	Affiliate	Purchases	142,705	-	Payment term 90 days	Note 1	Note 1		-	-	
Futaihua Industrial (Shenzhen)	Nanjing Sharp Electronics	Affiliate	Sales	512,908	-	Payment	Note 1	Note 1		135,909	-	
Co., Ltd. Honfujin Precision Electronics	Co., Ltd. Hightech Electronics	Subsidiary	Sales	5,292,244	16	term 60 days Payment	Note 1	Note 1		_	_	
(Chongqing) Co., Ltd.	Components Inc.	•				term 60 days				-	-	
Honfujin Precision Electronics (Chongqing) Co., Ltd.	FoxConn Image & Printing Product Pte. Ltd.	Subsidiary	Sales	6,726,989	20	Payment term 60 days	Note 1	Note 1		434,693	6	
Honfujin Precision Electronics (Chongqing) Co., Ltd.	Fujun Precision Electronics (Chongqing) Co., Ltd.	Subsidiary	Sales	3,773,314	11	Payment term 90 days	Note 1	Note 1		1,457,534	21	
Honfujin Precision Electronics (Chongqing) Co., Ltd.	Fusing International Inc.	Subsidiary	Sales	5,770,249	17	Net 60 days	Note 1	Note 1		2,321,383	34	
Honfujin Precision Electronics (Chongqing) Co., Ltd.	Competition Team Ireland Limited	Subsidiary	Sales	10,090,281	30	Net 60 days	Note 1	Note 1		1,972,090	29	
Honfujin Precision Electronics (Chongqing) Co., Ltd.	Simply Smart Limited	Subsidiary	Sales	262,875	1	Net 60 days	Note 1	Note 1		103,010	2	
Honfujin Precision Electronics (Chongqing) Co., Ltd.	Chongqing Hongteng Technology Co., Ltd.	Subsidiary	Sales	109,937	-	Payment term 90 days	Note 1	Note 1		32,753	-	
Honfujin Precision Electronics (Chongqing) Co., Ltd.	FoxConn Japan Co., Limited	Subsidiary	Sales	328,515	1	Payment term 60 days	Note 1	Note 1		110,488	2	
Honfujin Precision Electronics (Chongqing) Co., Ltd.	Innolux Corporation	Other related party	Purchases	718,227	2	Net 90 days	Note 1	Note 1		-	-	
Honfujin Precision Electronics (Chongqing) Co., Ltd.	Pan-International Industrial Corp.	Affiliate	Purchases	158,257	-	90 days after	Note 1	Note 1		-	-	
Honfujin Precision Electronics (Chongqing) Co., Ltd.	Sharp Office Equipments (Changshu) Co., Ltd.	Affiliate	Sales	144,991	-	validation Payment term 60 days	Note 1	Note 1		37,571	1	

Table 5, Page 13 295

Transaction transactions Notes/acCounts receivable (payable) Percentage of Relationship with Percentage of total total notes/acCounts Purchases Purchaser/seller Counterparty the Counterparty (sales) Amount purchases (sales) Credit term Unit price Credit term Balance receivable (payable) Footnote FoxConn Precision Electronics Futaijing Precision Electrons Subsidiary \$ 2,091,525 Note 1 Note 1 \$ 664,140 53 Sales Payment (Yantai) Co., Ltd. term 90 days (YanTai) Co., Ltd. FoxConn Precision Electronics Yantaishi Fulitong International Subsidiary Sales 967,538 18 Net 120 days Note 1 Note 1 12,605 (YanTai) Co., Ltd. Trading Co., Ltd. Hongfutai Precision Electronics 414,633 2 FoxConn Precision Electronics Subsidiary Sales Net 90 days Note 1 31,059 Note 1 (YanTai) Co., Ltd. (YanTai) Co., Ltd. FoxConn Precision Electronics Hongfuin Precision Electronics Subsidiary Sales 736,295 13 Net 90 days 177,485 14 Note 1 Note 1 (YanTai) Co., Ltd. (Yantai) Co., Ltd. FoxConn Precision Electronics Hongfujin Precision Electronics Subsidiary Sales 145,983 Net 60 days Note 1 Note 1 76,829 6 (YanTai) Co., Ltd. (Tianjin) Co., Ltd. FoxConn Precision Electronics YanTai Fuzhun Precision Affiliate Sales 346,069 Net 90 days Note 1 Note 1 60,883 5 Electronics Co., Ltd. (YanTai) Co., Ltd. Affiliate FoxConn Precision Electronics YanTai Fuzhun Precision 476,365 60,883) ( Purchases Net 90 days Note 1 Note 1 5) Electronics Co., Ltd. (YanTai) Co., Ltd. Affiliate 13 FoxConn Precision Electronics Sharp Hong Kong Limited Purchases 741.402 Net 60 days Note 1 Note 1 (YanTai) Co., Ltd. Hongfujin Precision Electronics Ingrasys Technology Co., Ltd. Subsidiary Sales 757,992 Net 90 days Note 1 Note 1 140,597 (Tianjin) Co., Ltd. Hongfujin Precision Electronics 981,909 425,001 Ingrasys Technology USA Inc. Subsidiary Sales Payment Note 1 Note 1 (Tianjin) Co., Ltd. term 30 days Hongfujin Precision Electronics Profit New Limited 109,414,661 27,172,088 72 Subsidiary Sales Net 30 days Note 1 Note 1 (Tianjin) Co., Ltd. Hongfujin Precision Electronics Ingrasys (Singapore) Pte. Ltd. Subsidiary Sales 27,602,290 12 Net 90 days Note 1 5.580.075 15 Note 1 (Tianjin) Co., Ltd. Hongfujin Precision Electronics Cloud Network Technology Subsidiary Sales 553,039 Net 75 days 134,916 Note 1 Note 1 Singapore Pte. Ltd. (Tianjin) Co., Ltd. Hongfujin Precision Electronics HighAim Technology Inc. Affiliate Purchases 228,335 6.738) Payment Note 1 Note 1 (Tianjin) Co., Ltd. term 30 days Garuda International Limited Affiliate 286,577 Hongfujin Precision Electronics Purchases Payment Note 1 Note 1 11,121) (Tianjin) Co., Ltd. term 90 days Hongfujin Precision Electronics FalCon Precision Trading Limited Subsidiary Sales 167,333,752 24 Net 90 days Note 1 Note 1 (Chengdu) Co., Ltd. Hongfujin Precision Electronics Futaihua Industrial (Shenzhen) Subsidiary 512.003 Sales Payment Note 1 Note 1 266,726 (Chengdu) Co., Ltd. Co., Ltd. term 90 days Hongfujin Precision Electronics FalCon Precision Trading Pte. Ltd. Subsidiary Sales 523,291,141 75 Net 90 days Note 1 220.682.488 98 Note 1 (Chengdu) Co., Ltd. Hongfujin Precision Electronics General Interface Solution Limited Affiliate 1,534,251 Purchases 60 days Note 1 Note 1 (Chengdu) Co., Ltd. after validation Hongfujin Precision Electronics Garuda International Limited Affiliate 1,332,703 Purchases Net 90 days Note 1 Note 1 (Chengdu) Co., Ltd. Hongfujin Precision Electronics Hangzhou Gengde Electronics Affiliate Sales 555,802 Payment 62,341 Note 1 Note 1 (Chengdu) Co., Ltd. Co., Ltd. term 90 days Hongfujin Precision Electronics 1.393.339 Cheng Uei Precision Industry Co., Ltd. Other related party Purchases 60 days Note 1 Note 1

(Chengdu) Co., Ltd.

after validation

Transaction transactions Notes/acCounts receivable (payable) Percentage of Relationship with Percentage of total total notes/acCounts Purchases Purchaser/seller Counterparty the Counterparty (sales) Amount purchases (sales) Credit term Unit price Credit term Balance receivable (payable) Footnote Futaihua Precision Electronics Hongfujin Precision Electronics Subsidiary \$ 878,000 73 Net 90 days Note 1 \$ 157,769 41 Sales Note 1 (Chengdu) Co., Ltd. (Chengdu) Co., Ltd. Fuding (Zhengzhou) Precision FoxConn InterConnect Technology Subsidiary Sales 2,412,452 Payment Note 1 Note 1 294,708 2 Industry Co., Ltd. Limited term 60 days 608,119 17 209,482 Fuding (Zhengzhou) Precision Henan Yuzhan Precision Technology Subsidiary Sales Payment Note 1 Note 1 Industry Co., Ltd. Co., Ltd. term 90 days Fuding (Zhengzhou) Precision Fugion Material Technology Subsidiary 449,448 15 Payment Purchases Note 1 Note 1 Industry Co., Ltd. (Shenzhen) Co., Ltd. term 60 days Fuding (Zhengzhou) Precision Henan Yuzhan Precision Technology Subsidiary Purchases 272,476 Payment Note 1 Note 1 92,227) ( 1) Industry Co., Ltd. Co., Ltd. term 90 days Yantai Fuhuada Precision Electronics Sharp Electronics Sales (China) Co., Ltd. Affiliate Sales 118,020 12 Net 60 days Note 1 Note 1 4,671 Co., Ltd. Affiliate Yantai Fuhuada Precision Electronics Nanjing Sharp Electronics Sales 144,916 15 15,068 3 Payment Note 1 Note 1 Co., Ltd. Co., Ltd. term 90 days Affiliate 35 Yantai Fuhuada Precision Electronics Nanjing Sharp Electronics Purchases 344.376 Payment Note 1 15,068) ( 3) Note 1 Co., Ltd. Co., Ltd. term 90 days Yantai Fuhuada Precision Electronics Sharp Universal Technology Affiliate Sales 300,478 30 Net 45 days Note 1 Note 1 117,862 22 (Shenzhen) Co., Ltd. Co., Ltd. Hongfujin Precision Electronics Subsidiary 1,357,520 42 278,193 28 AnPinDa Precision Industry Sales Payment Note 1 Note 1 (Huizhou) Co., Ltd. (Chengdu) Co., Ltd. term 90 days Shenzhenshi Yuzhan Precision 189.894 30,654 3 AnPinDa Precision Industry Subsidiary Sales Net 60 days Note 1 Note 1 (Huizhou) Co., Ltd. Technology Co., Ltd. AnPinDa Precision Industry Shenzhen Fugui Precision Subsidiary Sales 156,836 Net 30 days 43,102 4 Note 1 Note 1 (Huizhou) Co., Ltd. Industrial Co., Ltd. Jusda Supply Chain Management Hongfujin Precision Electronics Subsidiary 147,205 97,691 Q Sales Payment Note 1 Note 1 International Co., Ltd. (Chengdu) Co., Ltd. term 90 days Jusda Supply Chain Management Jusda Energy Technology (Shanghai) Co., Subsidiary 132,529 152,304 14 Sales Net 30 days Note 1 Note 1 International Co., Ltd. Ltd. 690,450 59,256 Jusda Supply Chain Management Foshan Innolux Optoelectronics Ltd. Other related party Sales 25 Net 90 days Note 1 Note 1 5 International Co., Ltd. Jusda Supply Chain Management Dynabook Technology (Hangzhou) Inc. Affiliate Sales 106,021 Payment Note 1 Note 1 20,102 2 International Co., Ltd. term 60 days System Integration Electronics Ambit Microsystem (Shanghai) Subsidiary 100,893 Sales Net 60 days Note 1 Note 1 (Hangzhou) Co., Ltd. Co., Ltd. System Integration Electronics Nanning Fugui Precision Subsidiary Sales 221,354 Net 60 days Note 1 Note 1 (Hangzhou) Co., Ltd. Industrial Co., Ltd. System Integration Electronics System Integration (Haining) 8,879,485 19 786,546 15 Subsidiary Sales Net 30 days Note 1 Note 1 (Hangzhou) Co., Ltd. Electronics Co., Ltd. Nanning Fugui Precision Mega Well Limited Subsidiary Sales 65,936,963 Payment Note 1 27,510,904 58 Note 1 Industrial Co., Ltd. term 30 days Nanning Fugui Precision Chongqing Fugui Electronics Subsidiary Sales 187,483 Net 60 days Note 1 Note 1 Industrial Co., Ltd. Co., Ltd.

297

Note 1

Note 1

Note 1

Note 1

1,481,952

Net 90 days

Net 30 days

140,082

1,485,756

Nanning Fugui Precision

Futaihua Precision Electronics

Industrial Co., Ltd.

(Zhenzhou) Co., Ltd.

Fuhong Precision Component

Cloud Network Technology

(Bac Giang) Limited

(Samoa) Limited

Subsidiary

Subsidiary

Sales

Sales

Transaction transactions Notes/acCounts receivable (payable) Percentage of Relationship with Percentage of total total notes/acCounts Purchases Purchaser/seller Counterparty the Counterparty (sales) Amount purchases (sales) Credit term Unit price Credit term Balance receivable (payable) Footnote IPL International Limited Subsidiary \$ 48,931,696 97 Note 1 14,280,151 87 Futaihua Precision Electronics Sales Payment Note 1 \$ (Zhenzhou) Co., Ltd. term 30 days Futaihua Precision Electronics Hon Fujin Precision Industry Affiliate Purchases 575,544 26 Payment Note 1 Note 1 149,416) ( 1) (Zhenzhou) Co., Ltd. (Taiyuan) Co., Ltd. term 30 days Futaihua Precision Electronics Affiliate Fuzhun Precision (Hebi) Electronics Purchases 261,138 12 Net 30 days 34,789) Note 1 Note 1 (Zhenzhou) Co., Ltd. Co., Ltd. Hongfujin Precision Electronics Competition Team Technologies Subsidiary Sales 184,482,545 14 Payment Note 1 Note 1 (Zhenzhou) Co., Ltd. Limited term 90 days Hongfujin Precision Electronics Futaihua Industrial (Shenzhen) Subsidiary Sales 183,983 Payment Note 1 Note 1 (Zhenzhou) Co., Ltd. Co., Ltd. term 90 days Hongfujin Precision Electronics FoxConn Precision Electronics Subsidiary Sales 20,301,687 Payment Note 1 Note 1 6,551,636 term 90 days (Zhenzhou) Co., Ltd. (Taiyuan) Co., Ltd. 258,651 Hongfujin Precision Electronics 114,146 Henan Yuzhan Precision Technology Subsidiary Sales Payment Note 1 Note 1 (Zhenzhou) Co., Ltd. Co., Ltd. term 90 days Hongfujin Precision Electronics Hongfusheng Precision Electronics Subsidiary Sales 280.080 Payment Note 1 Note 1 22.659 (Zhenzhou) Co., Ltd. (Zhengzhou) Co., Ltd. term 90 days 98 Hongfujin Precision Electronics FoxConn Singapore Pte. Ltd. Subsidiary Sales 1,098,043,400 84 Payment Note 1 Note 1 519,791,184 (Zhenzhou) Co., Ltd. term 90 days Hongfujin Precision Electronics FoxConn Brasil Industria e Subsidiary 5,038,796 2,725,525 Sales Payment Note 1 Note 1 (Zhenzhou) Co., Ltd. Comercio Ltda. term 90 days Hongfujin Precision Electronics FoxConn Hon Hai Technology 711,079 Note 1 391,530 Subsidiary Sales Payment Note 1 (Zhenzhou) Co., Ltd. India Mega Development term 90 days Hongfujin Precision Electronics Hon Fujin Precision Industry Affiliate Sales 1.041.853 Note 1 Payment Note 1 (Zhenzhou) Co., Ltd. (Taiyuan) Co., Ltd. term 90 days Hongfujin Precision Electronics Garuda International Limited Affiliate 354,673 Purchases Payment Note 1 Note 1 (Zhenzhou) Co., Ltd. term 90 days Profit New Limited Ingrasys Technology Co., Ltd. Subsidiary Sales 33,299,605 27 Payment Note 1 22,591,004 53 Note 1 term 30 days Profit New Limited Hongfujin Precision Electronics Subsidiary Sales 34,734,597 28 Payment Note 1 Note 1 6,367,459 15 (Tianjin) Co., Ltd. term 90 days Profit New Limited Ingrasys (Singapore) Pte. Ltd. Subsidiary Sales 268,723 Payment Note 1 Note 1 term 90 days Profit New Limited Cloud Network Technology Subsidiary Sales 54,247,417 Payment Note 1 Note 1 13,498,983 32 Singapore Pte. Ltd. term 30 days Profit New Limited Cloud Network Technology Subsidiary 546,708 Sales Payment Note 1 Note 1 USA Inc. term 30 days Mega Well Limited Nanning Fugui Precision Subsidiary Sales 117,116 Payment Note 1 Note 1 Industrial Co., Ltd. term 30 days Mega Well Limited Cloud Network Technology Subsidiary Sales 181,156,056 100 Payment Note 1 Note 1 73,605,543 100 Singapore Pte. Ltd. term 30 days Mega Well Limited Yuzhang Precision Technology Subsidiary Sales 460,669 Payment Note 1 Note 1 Japan Co., Ltd. term 30 days Fast Victor Limited Best Behaviour Limited Subsidiary Sales 2,511,750 Net 90 days Note 1 Note 1 Fast Victor Limited FoxConn Precision Electronics Subsidiary Sales 1,385,142 Net 60 days Note 1 Note 1 381,171

298

(Taiyuan) Co., Ltd.

Part									ed to till d party				
Part					Tra	nsaction		transa	actions		Notes/acCounts recei	vable (payable)	
Production   Company   C												Percentage of	
Final Note Lamined   10 mile pilgram fericate leading   10 mile pilgram fericate lea			Relationship with	Purchases		Percentage of total						total notes/acCounts	
Topins of Claim   Per Visio Limited   Per Vi	Purchaser/seller	Counterparty	the Counterparty	(sales)	Amount	purchases (sales)	Credit term	Unit price	Credit term		Balance	receivable (payable)	Footnote
Chaptein Co. Lat.   Competition Team Inclinated   Proceed Entropes   Subsidiary	Fast Victor Limited		Affiliate	Sales	\$ 16,622,953	5	Net 45 days	Note 1	Note 1	\$	4,250,224	3	
SR CO	Fast Victor Limited	•	Affiliate	Purchases	1,385,142	-	Net 45 days	Note 1	Note 1	(	28,538)	-	
Composition Team Incland Linined   Composition Team Incland Linined	Competition Team Ireland Limited		Subsidiary	Sales	2,544,690	11	Net 45 days	Note 1	Note 1		480,559	11	
Competition Fram Inclumed Limited   Cloud Network Technology   Suboisling   Suboi	Competition Team Ireland Limited		Subsidiary	Sales	8,329,665	36	Net 10 days	Note 1	Note 1		549,645	12	
Competition Team Inclanat Limited   Singuoce Pet. Life   Singuis   Singuis   Perchase   Percha	Competition Team Ireland Limited	0.00	Subsidiary	Sales	422,943	2	Net 60 days	Note 1	Note 1		132,868	3	
WWW clinchenge Co., Lat.   Beyond Maximum Industrial Limited   Subsidiary   Sales   219,844   22   Fayment   Favor	Competition Team Ireland Limited		Subsidiary	Sales	154,243	1	•	Note 1	Note 1		6,942	-	
WWW file Chengle Co., Ltd.	Competition Team Ireland Limited	Innolux Corporation	Other related party	Purchases	301,101	1	•	Note 1	Note 1		-	-	
Employ   1904   Logistics Co., Lat.   2404   International Limited   Subsidiary   Sales   113.896   19   Net 9 days   Not 1   Not 1   47.956   17   Net 2   21.002   24   Net 2   Not 1   Not 1   21.002   24   Net 2   Not 2   Not 2   24   Not 2	WWW (Jin Cheng) Co., Ltd.	Beyond Maximum Industrial Limited	Subsidiary	Sales	219,844	22		Note 1	Note 1		-	-	
Mesus Solutions Inc.   Simply Smart Limited   Subsidiary   Sales   116,236   2   Payment models   Note   21,002   34	WWW (Jin Cheng) Co., Ltd.	Triple Win Technology (JinCheng) Co., Ltd.	Subsidiary	Sales	113,704	11	•	Note 1	Note 1		57,709	16	
New Solutions Inc.   Big Innovation Holdings Limited   Subsidiary   Sales   276,513   47   Payment torm 30 days   1   1   1   1   1   1   1   1   1	Zhengzhou Jusda Logistics Co., Ltd.	Jusda International Limited	Subsidiary	Sales	113,896	19	Net 30 days	Note 1	Note 1		47,956	17	
FoxCom Precision Electronics   Hongfujin Precision Electronics   Chembroo   Co., Ltd.   Chembroo   Chembroo   Co., Ltd.   Chembroo   Chem	Mexus Solutions Inc.	Simply Smart Limited	Subsidiary	Sales	116,236	20	•	Note 1	Note 1		21,902	34	
Fox Comp Precision Electronics   Fast Victor Limited   Subsidiary   Sales   315,839,440   97   Net 90 days   Note 1   Note 1   139,233,430   99   Net Composition Electronics   Fox Comp Precision Electronics   Fox Composition Electronics   Fox Comp Precision Electronics   Hon Fujin Precision Industry   Affiliate   Purchases   16,674,797   5   Payment   Fox Comp Precision Electronics   Fox Comp Precision Electronics   Hon Fujin Precision Industry   Affiliate   Purchases   435,206   7   Net 90 days   Note 1   Note 1   Note 1   1,696,219   7   Note 1	Mexus Solutions Inc.	Big Innovation Holdings Limited	Subsidiary	Sales	276,513	47	•	Note 1	Note 1		25,770	40	
FoxConn Precision Electronics Cariyuan Co., Ltd.  FoxConn Precision Electronics Comercio Ltda.  FoxConn Precision Electronics Cariyuan Co., Ltd.  FoxConn Frecision Electronics Cariyuan Co., Ltd.  FoxEntific Allanta de MexiCo S.  God Network Fechnology  FoxEntific Allanta Cariyuan Co., Ltd.  FoxEntific Allanta Cariyuan Co., Ltd.  FoxEntific Allanta Cariyuan Co., Ltd.  FoxEntific Allanta Cariyuan Ca			Subsidiary	Sales	421,661	-	•	Note 1	Note 1		1,818	-	
Claiyuan) Co., Ltd.   Comercio Ltda.   Fox Conn Precision Electronics   Hon Fujin Precision Industry (Taiyuan) Co., Ltd.   Claiyuan) Co., Ltd.   Purchases   435,206   - Net 90 days   Note 1   Note 1     -		Fast Victor Limited	Subsidiary	Sales	315,839,440	97	Net 90 days	Note 1	Note 1		139,233,430	99	
Claiyuan) Co., Ltd.			Subsidiary	Sales	4,693,347	1	Net 120 days	Note 1	Note 1		1,696,219	1	
Claiyuan) Co., Ltd.   FoxConn Precision Electronics (Taiyuan) Co., Ltd.   Sharp Corporation   Sharp Corp		•	Affiliate	Purchases	16,674,797	5	•	Note 1	Note 1	(	1,182)	-	
(Taiyuan) Co., Ltd.  Simply Smart Limited FIH (Hong Kong) Limited Subsidiary Sales 402,309 2 Net 90 days Note 1 Note 1 115,267 1 Simply Smart Limited FoxConn (Far East) Limited Subsidiary Sales 1,168,074 7 Net 60 days Note 1 Note 1 415,071 4 Simply Smart Limited Futaihua Industrial (Shenzhen) Subsidiary Sales 14,854,391 89 Net 60 days Note 1 Note 1 10,117,620 91 Co., Ltd.  Simply Smart Limited Honfujin Precision Electronics (Chongqing) Co., Ltd.  Simply Smart Limited Subsidiary Sales 263,577 2 Net 60 days Note 1 Note 1 69,521 1 Co., Ltd.  Simply Smart Limited NexiCo S. Cloud Network Technology de R. L. de C. V. Singapore Pte. Ltd.  Futaihua Precision Electronics (Jiyuan) Co., Ltd.  Subsidiary Sales 2,250,032 100 Payment Note 1 Note 1 209,900 99 de R. L. de C. V. Singapore Pte. Ltd.  Futaihua Precision Electronics (Jiyuan) Co., Ltd.  Subsidiary Sales 316,764 1 Payment Note 1 Note 1		Garuda International Limited	Affiliate	Purchases	435,206	-	Net 90 days	Note 1	Note 1		-	-	
Simply Smart Limited FoxConn (Far East) Limited Subsidiary Sales 1,168,074 7 Net 60 days Note 1 Note 1 415,071 4 Simply Smart Limited Futaihua Industrial (Shenzhen) Subsidiary Sales 14,854,391 89 Net 60 days Note 1 Note 1 10,117,620 91 Co., Ltd.  Simply Smart Limited Honfujin Precision Electronics (Chongqing) Co., Ltd.  Scientific-Atlanta de MexiCo S. (Cloud Network Technology Singapore Pte. Ltd.  Futaihua Precision Electronics (Jiyuan) Co., Ltd.  Subsidiary Sales 263,577 2 Net 60 days Note 1 Note 1 69,521 1 Subsidiary Sales 2,250,032 100 Payment term 60 days  Futaihua Precision Electronics (Jiyuan) Co., Ltd.  Subsidiary Sales 244,453 1 Payment term 90 days  Futaihua Precision Electronics (Futaihua Precision Electronics (Jincheng) Co., Ltd.  Subsidiary Sales 316,764 1 Payment Note 1 Note 1		Sharp Corporation	Affiliate	Purchases	551,106	-	Net 60 days	Note 1	Note 1		-	-	
Simply Smart Limited FoxConn (Far East) Limited Subsidiary Sales 1,168,074 7 Net 60 days Note 1 Note 1 415,071 4 Simply Smart Limited Futaihua Industrial (Shenzhen) Subsidiary Sales 14,854,391 89 Net 60 days Note 1 Note 1 10,117,620 91 Co., Ltd.  Simply Smart Limited Honfujin Precision Electronics (Chongqing) Co., Ltd.  Scientific-Atlanta de MexiCo S. (Cloud Network Technology Singapore Pte. Ltd.  Futaihua Precision Electronics (Jiyuan) Co., Ltd.  Subsidiary Sales 263,577 2 Net 60 days Note 1 Note 1 69,521 1 Co., Ltd.  Scientific-Atlanta de MexiCo S. (Cloud Network Technology Singapore Pte. Ltd.  Futaihua Precision Electronics (Jiyuan) Co., Ltd.  Subsidiary Sales 244,453 1 Payment term 60 days  Futaihua Precision Electronics (Jincheng) Co., Ltd.  Futaihua Precision Electronics (Futaihua Precision Electronics (Jincheng) Co., Ltd.  Subsidiary Sales 316,764 1 Payment Note 1 Note 1	Simply Smart Limited	FIH (Hong Kong) Limited	Subsidiary	Sales	402,309	2	Net 90 days	Note 1	Note 1		115.267	1	
Simply Smart Limited Futaihua Industrial (Shenzhen) Co., Ltd.  Simply Smart Limited Honfujin Precision Electronics (Chongqing) Co., Ltd.  Subsidiary Sales 14,854,391 89 Net 60 days Note 1 Note 1 10,117,620 91  Scientific-Atlanta de MexiCo S. (Chongqing) Co., Ltd.  Scientific-Atlanta de MexiCo S. (Cloud Network Technology Singapore Pte. Ltd.  Futaihua Precision Electronics (Jiyuan) Co., Ltd.  Subsidiary Sales 2,250,032 100 Payment term 60 days  Futaihua Precision Electronics (Jiyuan) Co., Ltd.  Subsidiary Sales 244,453 1 Payment term 90 days  Futaihua Precision Electronics  Subsidiary Sales 316,764 1 Payment Note 1 Note 1			•				•					4	
Chongqing) Co., Ltd.  Scientific-Atlanta de MexiCo S. de R. L. de C. V.  Futaihua Precision Electronics (Jiyuan) Co., Ltd.  Subsidiary Sales Sales Subsidiary Sales Subsidiary Sales		Futaihua Industrial (Shenzhen)				89	-					91	
de R. L. de C. V.  Futaihua Precision Electronics  (Jiyuan) Co., Ltd.  Futaihua Precision Electronics  Subsidiary  Sales  244,453  1 Payment  Note 1 Note 1  Futaihua Precision Electronics  Note 1 Note 1  Payment  Note 1 Note 1  Payment  Note 1  Note 1  Payment  Note 1  Note 1  Payment  Note 1  Note 1  Payment  P	Simply Smart Limited	Honfujin Precision Electronics	Subsidiary	Sales	263,577	2	Net 60 days	Note 1	Note 1		69,521	1	
(Jiyuan) Co., Ltd. (Jincheng) Co., Ltd. term 90 days  Futaihua Precision Electronics Subsidiary Sales 316,764 1 Payment Note 1 Note 1			Subsidiary	Sales	2,250,032	100	•	Note 1	Note 1		209,900	99	
			Subsidiary	Sales	244,453	1	•	Note 1	Note 1		-	-	
			Subsidiary	Sales	316,764	1		Note 1	Note 1		-	-	

Table 5, Page 17 299

terms Compared to third party
Transaction transactions

				Tro	nsaction		ternis Compare	ctions	/	Notes/acCounts recei	vobla (povobla)	
				114	iisaction		uansa	cuons		Notes/accounts recei	Percentage of	
		Relationship with	Purchases		Percentage of total						total notes/acCounts	
Purchaser/seller	Counterparty	the Counterparty	(sales)	Amount	purchases (sales)	Credit term	Unit price	Credit term		Balance	receivable (payable)	Footnote
Futaihua Precision Electronics (Jiyuan) Co., Ltd.	Jincheng Futaihua Precision Electronic Co., Ltd.	Subsidiary	Sales	\$ 1,391,231	3	Payment term 90 days	Note 1	Note 1	\$	106,765	-	
Futaihua Precision Electronics (Jiyuan) Co., Ltd.	Shenzhenshi Yuzhan Precision Technology Co., Ltd.	Subsidiary	Sales	221,843	1	Payment term 90 days	Note 1	Note 1		129,167	1	
Futaihua Precision Electronics (Jiyuan) Co., Ltd.	Cloud Network Technology (Samoa) Limited	Subsidiary	Sales	5,108,659	12	Payment term 90 days	Note 1	Note 1		1,974,364	8	
Futaihua Precision Electronics (Jiyuan) Co., Ltd.	IPL International Limited	Subsidiary	Sales	32,242,773	78	Payment term 90 days	Note 1	Note 1		20,456,185	86	
Futaihua Precision Electronics (Jiyuan) Co., Ltd.	Wuhan Yuzhan Precision Technology Co., Ltd.	Subsidiary	Sales	1,428,093	3	Payment term 90 days	Note 1	Note 1		538,343	2	
Futaihua Precision Electronics (Jiyuan) Co., Ltd.	Hebi Yuzhan Precision Technology Co., Ltd.	Subsidiary	Sales	136,370	-	Payment term 90 days	Note 1	Note 1		-	-	
Futaihua Precision Electronics (Jiyuan) Co., Ltd.	Hon Fujin Precision Industry (Taiyuan) Co., Ltd.	Affiliate	Sales	191,833	-	Payment term 90 days	Note 1	Note 1		-	-	
Futaihua Precision Electronics (Jiyuan) Co., Ltd.	Hon Fujin Precision Industry (Taiyuan) Co., Ltd.	Affiliate	Purchases	361,277	1	Payment term 90 days	Note 1	Note 1	(	26,746)	-	
Futaihua Precision Electronics (Jiyuan) Co., Ltd.	Fuzhun Precision (Hebi) Electronics Co., Ltd.	Affiliate	Purchases	213,526	1	Payment term 90 days	Note 1	Note 1	(	4,152)	-	
Gold Charm Limited	Simply Smart Limited	Subsidiary	Sales	221,493	83	Payment term 90 days	Note 1	Note 1		213,473	83	
Hongfujin Precision Electrons (Hengyang) Co., Ltd.	FIH (Hong Kong) Limited	Subsidiary	Sales	636,390	22	Net 90 days	Note 1	Note 1		375,830	35	
Hongfujin Precision Electrons (Hengyang) Co., Ltd.	Futaihua Industrial (Shenzhen) Co., Ltd.	Subsidiary	Sales	632,561	22	Net 90 days	Note 1	Note 1		61,961	6	
Hongfujin Precision Electrons (Hengyang) Co., Ltd.	Futaihua Precision Electronics (Jiyuan) Co., Ltd.	Subsidiary	Sales	106,051	4	30 days after validation	Note 1	Note 1		51,155	5	
Hongfujin Precision Electrons (Hengyang) Co., Ltd.	Henan Yuzhan Precision Technology Co., Ltd.	Subsidiary	Sales	259,829	9	Payment term 90 days	Note 1	Note 1		102,127	10	
Hongfujin Precision Electrons (Hengyang) Co., Ltd.	Shenzhenshi Yuzhan Precision Technology Co., Ltd.	Subsidiary	Sales	1,111,666	38	Net 60 days	Note 1	Note 1		409,511	38	
Shenzhen Fu Neng New Energy Technology Co., Ltd.	Shenzhenshi Yuzhan Precision Technology Co., Ltd.	Subsidiary	Sales	153,897	9	Net 60 days	Note 1	Note 1		24,716	8	
FoxConn InterConnect Technology Limited	Ingrasys Technology Co., Ltd.	Subsidiary	Sales	116,304	-	Payment term 60 days	Note 1	Note 1		22,054	-	
FoxConn InterConnect Technology Limited	Hongfujin Precision Industry (Shenzhen) Co., Ltd.	Subsidiary	Sales	1,014,689	1	Payment term 90 days	Note 1	Note 1		103,116	-	
FoxConn InterConnect Technology Limited	Fu Ding Precision Component (Shenzhen) Co., Ltd.	Subsidiary	Sales	2,145,629	2	Net 60 days	Note 1	Note 1		635,568	2	
FoxConn InterConnect Technology Limited	FoxConn (KunShan) Computer Connector Co., Ltd.	Subsidiary	Sales	3,684,910	3	Net 60 days	Note 1	Note 1		730,866	2	
FoxConn InterConnect Technology Limited	FoxConn European Manufacturing Services S.R.O.	Subsidiary	Sales	192,502	-	Net 60 days	Note 1	Note 1		51,577	-	
FoxConn InterConnect Technology Limited	Fuyu Electronical Technology (Huaian) Co., Ltd.	Subsidiary	Sales	670,011	1	Payment term 30 days	Note 1	Note 1		68,681	-	

Table 5, Page 18 300

		_	Transaction				transa	actions	 Notes/acCounts recei	vable (payable)	_	
											Percentage of	
Donah a say/sallas	Country	Relationship with	Purchases		A	Percentage of total	C 1:4 4	T Y-: 4:	C dit t	Dalamas	total notes/acCounts	
Purchaser/seller FoxConn InterConnect Technology Limited	Counterparty Hongfujin Precision Industry (Wuhan) Co., Ltd.	the Counterparty Subsidiary	(sales) Sales	\$	Amount 1,422,627	purchases (sales)	Credit term Payment term 90 days	Unit price Note 1	Note 1	\$ Balance 272,898	receivable (payable)	Footnote
FoxConn InterConnect Technology Limited	Hongfujin Precision Electronics (Yantai) Co., Ltd.	Subsidiary	Sales		575,510	1	Payment term 90 days	Note 1	Note 1	130,073	-	
FoxConn InterConnect Technology Limited	Huaian Fulitong Trading Co., Ltd.	Subsidiary	Sales		1,432,342	1	Net 30 days	Note 1	Note 1	206,558	1	
FoxConn InterConnect Technology Limited	Futaihua Industrial (Shenzhen) Co., Ltd.	Subsidiary	Sales		287,240	-	Payment term 90 days	Note 1	Note 1	134,303	-	
FoxConn InterConnect Technology Limited	FoxConn Precision Electronics (YanTai) Co., Ltd.	Subsidiary	Sales		186,244	-	Payment term 90 days	Note 1	Note 1	58,719	-	
FoxConn InterConnect Technology Limited	Hongfujin Precision Electronics (Tianjin) Co., Ltd.	Subsidiary	Sales		1,524,185	1	Payment term 90 days	Note 1	Note 1	276,931	1	
FoxConn InterConnect Technology Limited	Hongfujin Precision Electronics (Chengdu) Co., Ltd.	Subsidiary	Sales		129,733	-	Payment term 60 days	Note 1	Note 1	66,481	-	
FoxConn InterConnect Technology Limited	Nanning Fugui Precision Industrial Co., Ltd.	Subsidiary	Sales		335,353	-	Payment term 90 days	Note 1	Note 1	69,159	-	
FoxConn InterConnect Technology Limited	Hongfujin Precision Electronics (Zhenzhou) Co., Ltd.	Subsidiary	Sales		254,702	-	Payment term 90 days	Note 1	Note 1	46,908	-	
FoxConn InterConnect Technology Limited	Hongzhaoda Integrated Innovative Service (Kunshan) Co., Ltd.	Subsidiary	Sales		457,896	-	Net 60 days	Note 1	Note 1	46,633	-	
FoxConn InterConnect Technology Limited	FoxConn InterConnect Technology Singapore Pte. Ltd.	Subsidiary	Sales		1,821,643	2	Net 60 days	Note 1	Note 1	299,185	1	
FoxConn InterConnect Technology Limited	New Beyond Maximum Industrial Limited	Subsidiary	Sales		8,505,436	8	Net 60 days	Note 1	Note 1	8,197,456	1	
FoxConn InterConnect Technology Limited	FIT Electronics, Inc.	Subsidiary	Sales		2,337,064	2	Net 60 days	Note 1	Note 1	1,710,879	5	
FoxConn InterConnect Technology Limited	New Wing InterConnect Technology (Bac Giang) Limited	Subsidiary	Sales		6,269,114	6	Net 90 days	Note 1	Note 1	2,029,156	6	
FoxConn InterConnect Technology Limited	Shenzhen Fugui Precision Industrial Co., Ltd.	Subsidiary	Sales		617,948	1	Net 60 days	Note 1	Note 1	141,638	-	
FoxConn InterConnect Technology Limited	Cloud Network Technology Singapore Pte. Ltd.	Subsidiary	Sales		521,966	-	Net 60 days	Note 1	Note 1	76,119	-	
FoxConn InterConnect Technology Limited	Belkin International, Inc.	Subsidiary	Sales		3,490,627	3	Net 90 days	Note 1	Note 1	2,062,051	6	
FoxConn InterConnect Technology Limited	Fuhong Precision Component (Bac Giang) Limited	Subsidiary	Sales		1,499,812	1	Payment term 90 days	Note 1	Note 1	50,378	-	
FoxConn InterConnect Technology Limited	FoxConn Brasil Industria e Comercio Ltda.	Subsidiary	Sales		173,825	-	Payment term 60 days	Note 1	Note 1	75,263	-	
FoxConn InterConnect Technology Limited	FoxConn Technology Pte. Ltd.	Affiliate	Purchases		122,939	-	Net 90 days	Note 1	Note 1	-	-	
FoxConn InterConnect Technology Limited	FoxConn Technology Co., Ltd	Affiliate	Sales		167,872	-	Payment term 90 days	Note 1	Note 1	26,461	-	
FoxConn InterConnect Technology Limited	Pan-International Industrial Corp.	Affiliate	Sales		1,581,393	1	Payment term 90 days	Note 1	Note 1	486,629	1	
FoxConn InterConnect Technology Limited	TekCon Electronics Corp.	Affiliate	Sales		328,979	-	Payment term 60 days	Note 1	Note 1	218,532	1	

Table 5, Page 19

301

Transaction transactions

							terms Compare	eu to umu party	y			
				Tra	nsaction		transa	ections		Notes/acCounts receive	vable (payable)	
											Percentage of	
		Relationship with	Purchases		Percentage of total						total notes/acCounts	
Purchaser/seller	Counterparty	the Counterparty	(sales)	 Amount	purchases (sales)	Credit term	Unit price	Credit term		Balance	receivable (payable)	Footnote
FoxConn InterConnect Technology Limited	New Ocean Precision Component (Jiangxi) Co., Ltd.	Affiliate	Sales	\$ 377,316	-	Payment term 90 days	Note 1	Note 1	\$	83,093	-	
FoxConn InterConnect Technology Limited	New Ocean Precision Component (Jiangxi) Co., Ltd.	Affiliate	Purchases	1,944,936	2	Payment term 90 days	Note 1	Note 1	(	426,296)	( 1)	
FoxConn InterConnect Technology Limited	Avary Holding (Shenzhen) Co., Ltd.	Affiliate	Sales	948,497	1	Payment term 90 days	Note 1	Note 1		380,507	1	
FoxConn InterConnect Technology Limited	Hong Qi Sheng Precision Electronics (Qinhuangdao) Co., Ltd.	Affiliate	Sales	472,189	-	Payment term 90 days	Note 1	Note 1		-	-	
FoxConn InterConnect Technology Limited	Garuda International Limited	Affiliate	Purchases	199,766	-	Net 90 days	Note 1	Note 1		-	-	
FoxConn InterConnect Technology Limited	Cheng Uei Precision Industry Co., Ltd.	Affiliate	Sales	2,023,787	2	Payment term 60 days	Note 1	Note 1		544,617	2	
View Great Limited	FIH (Hong Kong) Limited	Subsidiary	Sales	106,712	32	Payment term 60 days	Note 1	Note 1		-	-	
1St Special Material International Holdings Limited	Lankao Yufu Precision Technology Co., Ltd.	Subsidiary	Sales	109,223	93	Payment term 90 days	Note 1	Note 1		6,304	57	
FIT Electronics, Inc.	New Beyond Maximum Industrial Limited	Subsidiary	Sales	722,624	1	Net 30 days	Note 1	Note 1		72,263	1	
Fuguikang Precision Electronics (Guizhou) Co., Ltd.	Guizhou Fuzhikang Electronic Co., Ltd.	Subsidiary	Sales	177,578	6	Net 45 days	Note 1	Note 1		4,922	1	
Fuguikang Precision Electronics (Guizhou) Co., Ltd.	Hongfujin Precision Electronics (Yantai) Co., Ltd.	Subsidiary	Sales	461,892	15	Payment term 90 days	Note 1	Note 1		72,893	14	
Fuguikang Precision Electronics (Guizhou) Co., Ltd.	Pan-International Industrial Corp.	Affiliate	Purchases	140,203	4	Payment term 90 days	Note 1	Note 1		-	-	
Jusda International Limited	Ingrasys Technology Co., Ltd.	Subsidiary	Sales	932,320	7	Net 60 days	Note 1	Note 1		274,872	9	
Jusda International Limited	Jusda Supply Chain Management International Co., Ltd.	Subsidiary	Sales	699,049	5	Net 180 days	Note 1	Note 1		183,778	6	
Jusda International Limited	Competition Team Ireland Limited	Subsidiary	Sales	236,248	2	Net 60 days	Note 1	Note 1		76,343	2	
Jusda International Limited	FoxConn InterConnect Technology Limited	Subsidiary	Sales	143,023	1	Net 60 days	Note 1	Note 1		19,752	1	
Jusda International Limited	Sharp Jusda Logistics Corp.	Subsidiary	Sales	2,643,945	20	Net 180 days	Note 1	Note 1		600,617	19	
Jusda International Limited	Cloud Network Technology Singapore Pte. Ltd.	Subsidiary	Sales	1,162,483	9	Net 60 days	Note 1	Note 1		273,493	9	
Jusda International Limited	Jusda Supply Chain Management Corporation	Subsidiary	Sales	168,126	1	Net 180 days	Note 1	Note 1		167,359	5	
Jusda International Limited	Fortunebay Technology Pte Ltd.	Subsidiary	Sales	101,262	1	Net 30 days	Note 1	Note 1		93,218	3	
Jusda International Limited	Innolux Corporation	Other related party	Sales	386,057	3	Net 90 days	Note 1	Note 1		121,422	4	
Big Innovation Holdings Limited	FalCon Precision Trading Limited	Subsidiary	Sales	195,120	67	Payment term 120 days	Note 1	Note 1		188,055	67	
Chongqing Hongteng Technology Co., Ltd.	FoxConn InterConnect Technology Limited	Subsidiary	Sales	873,702	3	Payment term 60 days	Note 1	Note 1		39,569	3	
Chongqing Jingmei Precision Electronic Co., Ltd.	Honfujin Precision Electronics (Chongqing) Co., Ltd.	Subsidiary	Sales	567,098	100	Net 90 days	Note 1	Note 1		67,913	100	
Kunshan Fuchengke Precision Electronical Co., Ltd.	Hongfujin Precision Electronics (Yantai) Co., Ltd.	Subsidiary	Sales	618,760	8	Payment term 60 days	Note 1	Note 1		543,116	24	

Table 5, Page 20 302

		_	Transaction					transa	ctions	 Notes/acCounts recei	vable (payable)	
											Percentage of	
		Relationship with	Purchases			Percentage of total					total notes/acCounts	
Purchaser/seller	Counterparty	the Counterparty	(sales)		Amount	purchases (sales)	Credit term	Unit price	Credit term	 Balance	receivable (payable)	Footnote
Kunshan Fuchengke Precision Electronical Co., Ltd.	Wuxi Sharp Electronic Components Co., Ltd.	Affiliate	Sales	\$	144,349	2	Payment term 90 days	Note 1	Note 1	\$ 77,813	3	
Fushirui Zhengzhou Precision Industry Co., Ltd.	Henan Yuzhan Precision Technology Co., Ltd.	Subsidiary	Sales		155,938	21	Net 180 days	Note 1	Note 1	173,432	29	
Fushirui Zhengzhou Precision Industry Co., Ltd.	Shenzhenshi Yuzhan Precision Technology Co., Ltd.	Subsidiary	Sales		257,187	35	Net 180 days	Note 1	Note 1	169,688	28	
Fushirui ChengDu Precision Industry Co., Ltd.	Shenzhenshi Yuzhan Precision Technology Co., Ltd.	Subsidiary	Sales		124,227	42	Net 60 days	Note 1	Note 1	38,834	20	
Hongfuzhun Precision Shenzhen Co., Ltd.	Futaihua Precision Electronics (Zhenzhou) Co., Ltd.	Subsidiary	Sales		167,352	7	Payment term 90 days	Note 1	Note 1	79,041	5	
Hongfuzhun Precision Shenzhen Co., Ltd.	Futaihua Precision Electronics (Jiyuan) Co., Ltd.	Subsidiary	Sales		121,264	5	30 days after validation	Note 1	Note 1	78,922	5	
Hongfuzhun Precision Shenzhen Co., Ltd.	Henan Yuzhan Precision Technology Co., Ltd.	Subsidiary	Sales		136,649	6	Payment term 90 days	Note 1	Note 1	42,079	3	
Hongfuzhun Precision Shenzhen Co., Ltd.	Shenzhenshi Yuzhan Precision Technology Co., Ltd.	Subsidiary	Sales		787,490	35	Net 60 days	Note 1	Note 1	449,833	31	
Hongfuzhun Precision Shenzhen Co., Ltd.	Shanxi Yuding Precision Technology Co., Ltd.	Subsidiary	Sales		105,189	5	Net 45 days	Note 1	Note 1	79,730	5	
Fumeng Electronical Technology (Heze) Co., Ltd.	FoxConn InterConnect Technology Limited	Subsidiary	Sales		542,433	3	Payment term 60 days	Note 1	Note 1	72,176	3	
eCMMS Precision Singapore Pte. Ltd.	Competition Team Technologies USA Inc.	Subsidiary	Sales		37,545,595	38	Payment term 75 days	Note 1	Note 1	9,899,413	42	
eCMMS Precision Singapore Pte. Ltd.	Competition Team Technologies MexiCo S.A. De C.V.	Subsidiary	Sales		336,041	-	Payment term 75 days	Note 1	Note 1	209,858	1	
eCMMS Precision Singapore Pte. Ltd.	Cloud Network Technology Singapore Pte. Ltd.	Subsidiary	Sales		8,060,341	8	Net 120 days	Note 1	Note 1	2,645,590	11	
eCMMS Precision Singapore Pte. Ltd.	Eson Precision Industry (Singapore) Pte. Ltd.	Affiliate	Purchases		1,604,574	2	Net 30 days	Note 1	Note 1	-	-	
eCMMS Precision Singapore Pte. Ltd.	Sharp Corporation MexiCo, S.A. de C.V.	Affiliate	Sales		453,881	-	Net 75 days	Note 1	Note 1	280,856	1	
eCMMS Precision Singapore Pte. Ltd.	Sharp Electronics Corporation	Affiliate	Sales		583,130	1	Payment term 40 days	Note 1	Note 1	40,389	-	
Chengdu Zhunren Technology Co., Ltd.	Hongfujin Precision Electronics (Chengdu) Co., Ltd.	Subsidiary	Sales		379,802	82	Payment term 90 days	Note 1	Note 1	141,006	92	
Jinchen Hongren Technology Co., Ltd.	Futaihua Precision Electronics (Jiyuan) Co., Ltd.	Subsidiary	Sales		101,850	7	Payment term 90 days	Note 1	Note 1	-	-	
Jinchen Hongren Technology Co., Ltd.	Shenzhenshi Yuzhan Precision Technology Co., Ltd.	Subsidiary	Sales		131,960	9	Payment term 90 days	Note 1	Note 1	-	-	
Jinchen Hongren Technology Co., Ltd.	Shanxi Yuding Precision Technology Co., Ltd.	Subsidiary	Sales		106,789	7	Payment term 90 days	Note 1	Note 1	-	-	
Jinchen Hongren Technology Co., Ltd.	Hebi Yuzhan Precision Technology Co., Ltd.	Subsidiary	Sales		148,773	10	Payment term 90 days	Note 1	Note 1	-	-	
Jinchen Hongren Technology Co., Ltd.	Shenzhen Jingjiang Yunchuang Technology Co., Ltd.	Subsidiary	Sales		450,741	31	Payment term 90 days	Note 1	Note 1	217,763	58	

Transaction transactions Notes/acCounts receivable (payable) Percentage of Relationship with Percentage of total total notes/acCounts Purchases Purchaser/seller Counterparty the Counterparty (sales) Amount purchases (sales) Credit term Unit price Credit term Balance receivable (payable) Footnote Jinchen Hongren Technology Co., Ltd. Hon Fujin Precision Industry Affiliate \$ 100,262 7 Note 1 Note 1 \$ Sales Payment (Taiyuan) Co., Ltd. term 90 days HongQing Precision machine Co., Ltd Fushirui Zhengzhou Precision Industry Subsidiary Sales 103,105 37 Payment Note 1 Note 1 89,647 28 Co., Ltd. term 90 days 29,290,191 3 New Wing InterConnect Technology FoxConn InterConnect Technology Subsidiary Payment 6,081,271 Sales Note 1 Note 1 (Bac Giang) Limited Limited term 60 days New Wing InterConnect Technology Fuhong Precision Component Subsidiary Sales 327,071 Net 45 days 43,739 1 Note 1 Note 1 (Bac Giang) Limited (Bac Giang) Limited 72 First Special Material (Shenzhen) Limited LanKao Yude Environment Material Subsidiary Sales 181,208 70 Net 360 days Note 1 Note 1 117,518 Technology Inc. Jin Ji Full Precision Machinery (Wuhan) Futaihua Industrial (Shenzhen) Subsidiary Sales 397,282 66 Payment Note 1 Note 1 74,916 37 term 90 days Co., Ltd Co., Ltd. 1,485,383 5 Ingrasys (Singapore) Pte. Ltd. Ingrasys Technology Co., Ltd. Subsidiary Sales 3,510,621 3 Net 90 days Note 1 Note 1 Ingrasys (Singapore) Pte. Ltd. Ingrasys Technology USA Inc. Subsidiary Sales 71,618,500 60 Net 90 days Note 1 Note 1 17,109,444 63 FoxConn Technology CZ S.R.O. Subsidiary 2,184,709 Note 1 731,547 3 Ingrasys (Singapore) Pte. Ltd. Sales Payment Note 1 term 45 days Subsidiary Note 1 Ingrasys (Singapore) Pte. Ltd. Ingrasys Technology Korea, Inc. Sales 1,363,982 Net 90 days Note 1 737.676 3 Ingrasys (Singapore) Pte. Ltd. Cloud Network Technology Subsidiary 115.801 Sales 795.338 Payment Note 1 Note 1 Singapore Pte. Ltd. term 60 days Ingrasys (Singapore) Pte. Ltd. Yuzhang Precision Technology Subsidiary Sales 4,476,096 Payment Note 1 Note 1 1,158,614 4 Japan Co., Ltd. term 60 days Ingrasys (Singapore) Pte. Ltd. Cloud Network Technology Subsidiary 2.027,269 Net 45 days 367,363 Sales Note 1 Note 1 Ingrasys (Singapore) Pte. Ltd. FoxConn Brasil Industria e Subsidiary Sales 664,801 Payment Note 1 Note 1 492,608 2 Comercio Ltda. term 90 days FoxConn Industrial Internet Co., Ltd. Shenzhenshi Yuzhan Precision Subsidiary Sales 124,943 23 Payment Note 1 Note 1 112,443 36 Technology Co., Ltd. term 90 days FoxConn OE Technologies Singapore FoxConn CZ S.R.O. Subsidiary Sales 221,506 Net 30 days Note 1 Note 1 6,061 Pte. Ltd FoxConn OE Technologies Singapore FoxConn OE Technologies Inc. Subsidiary 876,973 397,702 24 Sales Net 60 days Note 1 Note 1 Pte. Ltd. FoxConn OE Technologies Singapore Cloud Network Technology Subsidiary Sales 144,689 Net 30 days Note 1 Note 1 15,962 1 Pte. Ltd. Singapore Pte. Ltd. Hongfujin Precision Electronics Cloud Network Technology Subsidiary Sales 2,404,947 Net 30, 60 days Note 1 Note 1 494,758 99 (Guiyang) Co., Ltd. Singapore Pte. Ltd. Henan Yuzhan Precision Technology Futaihua Precision Electronics Subsidiary Sales 869,714 Payment Note 1 Note 1 349,070 (Zhenzhou) Co., Ltd. Co., Ltd. term 90 days Henan Yuzhan Precision Technology Shenzhenshi Yuzhan Precision Subsidiary Sales 3,923,625 Payment Note 1 2,904,640 Note 1 Technology Co., Ltd. Co., Ltd. term 90 days Henan Yuzhan Precision Technology Cloud Network Technology Subsidiary Sales 1.150,495 Net 30 days Note 1 Note 1 (Samoa) Limited Co., Ltd. IPL International Limited 93 Henan Yuzhan Precision Technology Subsidiary Sales 94,534,161 94 Net 30 days Note 1 Note 1 45,515,377 Co., Ltd. Henan Yuzhan Precision Technology Fuzhun Precision (Hebi) Electronics Affiliate Purchases 262,372 Net 60 days Note 1 Note 1 163,376) ( 1) Co., Ltd. Co., Ltd.

Transaction transactions Notes/acCounts receivable (payable) Percentage of Relationship with Percentage of total total notes/acCounts Purchases receivable (payable) Footnote Purchaser/seller Counterparty the Counterparty (sales) Amount purchases (sales) Credit term Unit price Credit term Balance Hongfusheng Precision Electronics FoxConn Precision Electronics Subsidiary \$ 100,121 Net 90 days Note 1 \$ 6,100 3 Sales Note 1 (Zhengzhou) Co., Ltd. (Taiyuan) Co., Ltd. Ur Materials (ShenZhen) Co., Ltd. Nanning Fugui Precision Subsidiary Sales 103,166 Net 90 days Note 1 Note 1 67,999 11 Industrial Co., Ltd. Jincheng Futaihua Precision Shenzhen Fu Tai Hong Precision Subsidiary Sales 234,853 Payment Note 1 Note 1 Electronic Co., Ltd. Industry Co., Ltd. term 90 days Jincheng Futaihua Precision Futaihua Precision Electronics Subsidiary Sales 236.504 226.711 2 Payment Note 1 Note 1 Electronic Co., Ltd. (Zhenzhou) Co., Ltd. term 90 days Jincheng Futaihua Precision Futaihua Precision Electronics Subsidiary Sales 434.797 Payment Note 1 Note 1 Electronic Co., Ltd. (Jiyuan) Co., Ltd. term 90 days Jincheng Futaihua Precision Cloud Network Technology Subsidiary Sales 9.161.575 24 Payment Note 1 Note 1 1.862,634 14 Electronic Co., Ltd. (Samoa) Limited term 90 days Jincheng Futaihua Precision IPL International Limited 72 10.690.632 Subsidiary Sales 28,118,853 Payment Note 1 Note 1 82 Electronic Co., Ltd. term 90 days Jincheng Futaihua Precision Hon Fuiin Precision Industry Affiliate Purchases 1,452,200 Payment Note 1 Note 1 353,717) ( 4) Electronic Co., Ltd. (Taiyuan) Co., Ltd. term 90 days Lankao Yufu Precision Technology Futaihua Precision Electronics Subsidiary Sales 128.665 2 Net 90 days Note 1 Note 1 147.863 11 Co., Ltd. (Jiyuan) Co., Ltd. Lankao Yufu Precision Technology Henan Yuzhan Precision Technology Subsidiary Sales 1.527.617 25 Note 1 1.659 Payment Note 1 Co., Ltd. Co., Ltd. term 90 days Lankao Yufu Precision Technology FoxConn Singapore Pte. Ltd. Subsidiary 2,570,168 1.088.832 78 Sales Net 60 days Note 1 Note 1 Co., Ltd. LanKao Yude Environment Material Henan Yuzhan Precision Technology Subsidiary Sales 175.823 13 Payment Note 1 Note 1 39.646 Technology Inc. Co., Ltd. term 90 days LanKao Yude Environment Material Lankao Yufu Precision Technology Subsidiary 13 Sales 304,471 22 Net 15 days Note 1 Note 1 65,700 Technology Inc. Co., Ltd. LanKao Yude Environment Material Shenzhenshi Yuzhan Precision 105.584 21 Subsidiary Sales 230.061 16 Net 60 days Note 1 Note 1 Technology Inc. Technology Co., Ltd. Shenzhen Fu Tai Hong Precision Shenzhenshi Yuzhan Precision Subsidiary Sales 1.032,767 Net 90 days Note 1 Note 1 136,285 Technology Co., Ltd. Industry Co., Ltd. Shenzhenshi Yuzhan Precision Fujin Precision Industrial Subsidiary Sales 315,992 Net 90 days 363,142 Note 1 Note 1 Technology Co., Ltd. (Jincheng) Co., Ltd. Shenzhenshi Yuzhan Precision Shenzhen Fertile Plan International Subsidiary Sales 346,655 Net 90 days Note 1 Note 1 100,885 Technology Co., Ltd. Logistics Co., Ltd. Shenzhenshi Yuzhan Precision Futaihua Industrial (Shenzhen) Subsidiary 187,800 Net 90 days Sales Note 1 Note 1 Technology Co., Ltd. Co., Ltd. Shenzhenshi Yuzhan Precision Futaihua Precision Electronics Subsidiary Sales 1,614,666 Payment Note 1 Note 1 967,636 Technology Co., Ltd. (Zhenzhou) Co., Ltd. term 90 days Shenzhenshi Yuzhan Precision Futaihua Precision Electronics Subsidiary 1.516,109 30 days 1,636,082 Sales Note 1 Note 1 Technology Co., Ltd. (Jiyuan) Co., Ltd. after validation Shenzhenshi Yuzhan Precision Henan Yuzhan Precision Technology Subsidiary Sales 3.309.138 Payment Note 1 Note 1 1.931.985 Technology Co., Ltd. Co., Ltd. term 90 days

2,395,130

Shenzhenshi Yuzhan Precision

Technology Co., Ltd.

Jincheng Futaihua Precision

Electronic Co., Ltd.

Subsidiary

Sales

Note 1

Note 1

1,970,100

Net 30 days

terms Compared to third p
Transaction transactions

							terms Compare	a to unia party	/			
				Tra	nsaction		transa	ctions		Notes/acCounts received	vable (payable)	
											Percentage of	
		Relationship with	Purchases		Percentage of total						total notes/acCounts	
Purchaser/seller	Counterparty	the Counterparty	(sales)	Amount	purchases (sales)	Credit term	Unit price	Credit term		Balance	receivable (payable)	Footnote
Shenzhenshi Yuzhan Precision Technology Co., Ltd.	Lankao Yufu Precision Technology Co., Ltd.	Subsidiary	Sales	\$ 110,713	- purchases (sales)	Net 15 days	Note 1	Note 1	\$	-	-	Toothote
Shenzhenshi Yuzhan Precision Technology Co., Ltd.	Cloud Network Technology (Samoa) Limited	Subsidiary	Sales	47,372,901	19	Payment term 30 days	Note 1	Note 1		31,829,797	19	
Shenzhenshi Yuzhan Precision Technology Co., Ltd.	Shanxi Yuding Precision Technology Co., Ltd.	Subsidiary	Sales	4,350,955	2	Net 30 days	Note 1	Note 1		3,760,637	2	
Shenzhenshi Yuzhan Precision Technology Co., Ltd.	IPL International Limited	Subsidiary	Sales	178,305,468	73	Payment term 30 days	Note 1	Note 1		118,138,817	72	
Shenzhenshi Yuzhan Precision Technology Co., Ltd.	Wuhan Yuzhan Precision Technology Co., Ltd.	Subsidiary	Sales	721,197	-	Payment term 90 days	Note 1	Note 1		827,149	1	
Shenzhenshi Yuzhan Precision Technology Co., Ltd.	Hebi Yuzhan Precision Technology Co., Ltd.	Subsidiary	Sales	861,458	-	Net 90 days	Note 1	Note 1		406,891	-	
Shenzhenshi Yuzhan Precision Technology Co., Ltd.	Hengyang Yuzhan Precision Technology Co., Ltd	Subsidiary	Sales	144,666	-	Net 30 days	Note 1	Note 1		166,252	-	
Shenzhenshi Yuzhan Precision Technology Co., Ltd.	Hon Fujin Precision Industry (Taiyuan) Co., Ltd.	Affiliate	Sales	986,234	-	Net 90 days	Note 1	Note 1		1,114,914	1	
Shenzhenshi Yuzhan Precision Technology Co., Ltd.	Hon Fujin Precision Industry (Taiyuan) Co., Ltd.	Affiliate	Purchases	120,049	-	Payment term 90 days	Note 1	Note 1	(	40,500)	-	
Shenzhenshi Yuzhan Precision Technology Co., Ltd.	Fuzhun Precision (Hebi) Electronics Co., Ltd.	Affiliate	Sales	201,658	-	Net 90 days	Note 1	Note 1		-	-	
Shenzhenshi Yuzhan Precision Technology Co., Ltd.	FoxConn Technology Pte. Ltd.	Affiliate	Purchases	221,343	-	Payment term 90 days	Note 1	Note 1	(	67,974)	-	
Shenzhenshi Yuzhan Precision Technology Co., Ltd.	Champ Tech Optical (FoShan) Corporation	Affiliate	Purchases	122,341	-	Payment term 90 days	Note 1	Note 1	(	52,719)	-	
Fuzhun Precision Tooling (Jiashan) Co., Ltd.	Fuding Electronic Technology (Jiashan) Co., Ltd.	Subsidiary	Sales	3,856,620	100	Payment term 90 days	Note 1	Note 1		886,749	100	
Dong Guan Fu Yi Precision Industrial LTD	Nanning Fugui Precision Industrial Co., Ltd.	Subsidiary	Sales	117,647	100	Net 90 days	Note 1	Note 1		-	-	
Jusda Europe S.R.O.	FoxConn CZ S.R.O.	Subsidiary	Sales	187,906	19	Payment term 45 days	Note 1	Note 1		20,954	18	
Jusda Europe S.R.O.	FoxConn European Manufacturing Services S.R.O.	Subsidiary	Sales	201,088	20	Payment term 45 days	Note 1	Note 1		8,402	7	
Jusda Europe S.R.O.	FoxConn Technology CZ S.R.O.	Subsidiary	Sales	181,880	18	Payment term 45 days	Note 1	Note 1		29,641	26	
Nanjing Hongfusharp Precision Electronics Co., Ltd.	Nanjing Sharp Electronics Co., Ltd.	Affiliate	Sales	316,671	39	Payment term 60 days	Note 1	Note 1		211,918	93	
Sharp Jusda Logistics Corp.	Jusda Supply Chain Management Corporation	Subsidiary	Sales	282,798	1	Payment term 30 days	Note 1	Note 1		47,816	1	
Sharp Jusda Logistics Corp.	Sharp Jusda Logistics (Germany) Gmbh	Subsidiary	Sales	124,232	1	Payment term 30 days	Note 1	Note 1		46,048	1	
Sharp Jusda Logistics Corp.	Sharp Corporation	Affiliate	Sales	6,388,409	27	Payment term 30 days	Note 1	Note 1		811,274	25	
Sharp Jusda Logistics Corp.	Sharp Corporation	Affiliate	Purchases	11,734,220	50	Payment term 30 days	Note 1	Note 1	(	811,274)		
Sharp Jusda Logistics Corp.	Sharp Energy Solutions Corporation	Affiliate	Sales	258,945	1	Payment term 30 days	Note 1	Note 1		38,252	1	

terms Compared to third party
Transaction transactions

					_			terms Compare					
		-			Tra	nsaction		transa	ctions		Notes/acCounts recei		
												Percentage of	
		Relationship with	Purchases			Percentage of total						total notes/acCounts	
Purchaser/seller	Counterparty	the Counterparty	(sales)		mount	purchases (sales)	Credit term	Unit price	Credit term	_	Balance	receivable (payable)	Footnote
Sharp Jusda Logistics Corp.	Sharp Marketing Japan Corporation	Affiliate	Sales	\$	1,956,921	8	Payment term 30 days	Note 1	Note 1	\$	329,563	10	
Sharp Jusda Logistics Corp.	Nanjing Sharp Electronics Co., Ltd.	Affiliate	Purchases		276,165	1	Payment term 60 days	Note 1	Note 1	(	38)	-	
Sharp Jusda Logistics Corp.	Wuxi Sharp Electronic Components Co., Ltd.	Affiliate	Purchases		515,080	2	Payment term 60 days	Note 1	Note 1		-	-	
Sharp Jusda Logistics Corp.	Sharp Appliances (Thailand) Ltd.	Affiliate	Sales		155,203	1	Payment term 30 days	Note 1	Note 1		21,901	1	
Sharp Jusda Logistics Corp.	Sharp Middle East Free Zone Establishment	Affiliate	Sales		114,608	-	Payment term 30 days	Note 1	Note 1		10,883	-	
Sharp Jusda Logistics Corp.	Yantai Xiaye Electrons Co., Ltd.	Affiliate	Purchases		488,659	2	Payment term 60 days	Note 1	Note 1		-	-	
Sharp Jusda Logistics Corp.	Dynabook, Inc.	Affiliate	Sales		367,382	2	Payment term 30 days	Note 1	Note 1		64,858	2	
Jusda India Supply Chain Management Private Limited	Rising Stars Mobile India Private Limited	Subsidiary	Sales		136,944	28	Payment term 30 days	Note 1	Note 1		26,869	18	
Xingfox Energy Technology Co., Ltd.	FoxConn InterConnect Technology Limited	Subsidiary	Sales		115,500	99	Payment term 60 days	Note 1	Note 1		-	-	
Chongqing Fugui Electronics Co., Ltd.	Honfujin Precision Electronics (Chongqing) Co., Ltd.	Subsidiary	Sales		245,826	4	Net 90 days	Note 1	Note 1		-	-	
Chongqing Fugui Electronics Co., Ltd.	Nanning Fugui Precision Industrial Co., Ltd.	Subsidiary	Sales		259,403	4	Payment term 60 days	Note 1	Note 1		-	-	
Chongqing Fugui Electronics Co., Ltd.	Mega Well Limited	Subsidiary	Sales		6,017,310	90	Net 90 days	Note 1	Note 1		1,088,799	92	
Chongqing Fugui Electronics Co., Ltd.	Shenzhen Fugui Precision Industrial Co., Ltd.	Subsidiary	Sales		158,758	2	Net 60 days	Note 1	Note 1		-	-	
Chongqing Fugui Electronics Co., Ltd.	Garuda International Limited	Affiliate	Purchases		109,586	2	Net 90 days	Note 1	Note 1	(	40,622)	( 4)	
Shenzhen Fugui Precision Industrial Co., Ltd.	Ingrasys Technology Co., Ltd.	Subsidiary	Sales		556,143	-	Net 90 days	Note 1	Note 1		-	-	
Shenzhen Fugui Precision Industrial Co., Ltd.	Hongfujin Precision Industry (Shenzhen) Co., Ltd.	Subsidiary	Sales		210,534	-	Net 90 days	Note 1	Note 1		-	-	
Shenzhen Fugui Precision Industrial Co., Ltd.	Hongfujin Precision Electronics (Tianjin) Co., Ltd.	Subsidiary	Sales		444,444	-	Net 60 days	Note 1	Note 1		251,207	-	
Shenzhen Fugui Precision Industrial Co., Ltd.	Nanning Fugui Precision Industrial Co., Ltd.	Subsidiary	Sales		2,042,749	2	Net 90 days	Note 1	Note 1		609,667	1	
Shenzhen Fugui Precision Industrial Co., Ltd.	Profit New Limited	Subsidiary	Sales		21,845,148	17	Net 90 days	Note 1	Note 1		9,454,498	17	
Shenzhen Fugui Precision Industrial Co., Ltd.	Mega Well Limited	Subsidiary	Sales	1	103,840,345	82	Net 90 days	Note 1	Note 1		45,579,915	81	
Shenzhen Fugui Precision Industrial Co., Ltd.	General Interface Solution Limited	Affiliate	Purchases		277,007	-	60 days after validation	Note 1	Note 1	(	39,715)	-	
Shenzhen Fugui Precision Industrial Co., Ltd.	Innolux Corporation	Other related party	Purchases		324,518	-	Net 60 days	Note 1	Note 1	(	42,328)	-	

Notes/acCounts receivable (payable) Transaction transactions Percentage of Relationship with Percentage of total total notes/acCounts Purchases receivable (payable) Footnote Purchaser/seller Counterparty the Counterparty (sales) Amount purchases (sales) Credit term Unit price Credit term Balance Shenzhen Fugui Precision Sharp Appliances (Thailand) Ltd. Affiliate \$ 216,350 90 days Note 1 (\$ 109,822) ( 1) Purchases Note 1 Industrial Co., Ltd. after validation Shenzhen Fugui Precision FoxConn Technology Co., Ltd Affiliate Purchases 113,907 Net 90 days 42,204) Note 1 Note 1 Industrial Co., Ltd. Shenzhen Fugui Precision Garuda International Limited Affiliate Purchases 443,503 Net 90 days Note 1 Note 1 121,037) ( 1) Industrial Co., Ltd. Shenzhen Fugui Precision Cheng Uei Precision Industry Co., Ltd. Purchases 400,213 222,849) ( Other related party Net 90 days Note 1 Note 1 1) Industrial Co., Ltd. Cloud Network Technology Ingrasys Technology Co., Ltd. Subsidiary Sales 221,053 Payment Note 1 Note 1 Singapore Pte. Ltd. term 30 days Cloud Network Technology Ingrasys Technology USA Inc. 1.586,541 1.121.402 Subsidiary Sales Net 60 days Note 1 Note 1 Singapore Pte. Ltd. Cloud Network Technology Hongfujin Precision Industry Subsidiary Sales 156,902 Net 60 days Note 1 Note 1 Singapore Pte. Ltd. (Shenzhen) Co., Ltd. Cloud Network Technology FoxConn CZ S.R.O. Subsidiary 18,782,585 4 Sales 2 Net 180 days Note 1 9,284,326 Note 1 Singapore Pte. Ltd. Cloud Network Technology Funing Precision Component 50,855,721 6,319,921 Subsidiary Sales Net 90 days Note 1 Note 1 3 Singapore Pte. Ltd. Co., Ltd. Cloud Network Technology Hongfujin Precision Electronics 771,924 288,234 Subsidiary Sales Net 60 days Note 1 Note 1 Singapore Pte. Ltd. (Yantai) Co., Ltd. FoxConn Technology CZ S.R.O. Cloud Network Technology Subsidiary Sales 220,915 Net 45 days Note 1 Note 1 Singapore Pte. Ltd. Cloud Network Technology 8 Hongfujin Precision Electronics Subsidiary Sales 56,695,905 17,495,842 Payment Note 1 Note 1 Singapore Pte. Ltd. (Tianjin) Co., Ltd. term 90 days Cloud Network Technology Nanning Fugui Precision 1,142,396 Subsidiary Sales 8,768,911 Net 90 days Note 1 Note 1 Singapore Pte. Ltd. Industrial Co., Ltd. Cloud Network Technology Mega Well Limited Subsidiary Sales 1.068,909 Payment Note 1 Note 1 182,472 Singapore Pte. Ltd. term 30 days 5 Cloud Network Technology Ingrasys (Singapore) Pte. Ltd. Subsidiary Sales 17,111,557 2 Net 90 days Note 1 Note 1 9,469,308 Singapore Pte. Ltd. Cloud Network Technology Hongfujin Precision Electronics Subsidiary 799,778 234,540 Sales Net 60 days Note 1 Note 1 Singapore Pte. Ltd. (Guiyang) Co., Ltd. Cloud Network Technology Chongqing Fugui Electronics Subsidiary Sales 184,064 Payment Note 1 Note 1 Singapore Pte. Ltd. Co., Ltd. term 60 days Cloud Network Technology Shenzhen Fugui Precision Subsidiary Sales 7,499,140 Net 60 days Note 1 840.772 Note 1 Singapore Pte. Ltd. Industrial Co., Ltd. Cloud Network Technology Cloud Network Technology Subsidiary Sales 445,796 Net 45 days Note 1 Note 1 Singapore Pte. Ltd. Kft. Cloud Network Technology Net 180 days Cloud Network Technology Subsidiary Sales 41,162,884 15,518,226 Note 1 Note 1 Singapore Pte. Ltd. USA Inc. Cloud Network Technology IPL International Limited Subsidiary Sales 564,226 Payment Note 1 Note 1 180,723 Singapore Pte. Ltd. term 30 days Cloud Network Technology 532.448 513,167 Fuyu Precision Component Co., Ltd. Subsidiary Sales Payment Note 1 Note 1 Singapore Pte. Ltd. term 90 days

Table 5, Page 26 308

Transaction transactions Notes/acCounts receivable (payable) Percentage of Relationship with Percentage of total total notes/acCounts Purchases receivable (payable) Footnote Purchaser/seller Counterparty the Counterparty (sales) Amount purchases (sales) Credit term Unit price Credit term Balance Cloud Network Technology Fuhong Precision Component Subsidiary 35,101,609 Note 1 \$ 4,936,697 2 Sales \$ Payment Note 1 Singapore Pte. Ltd. (Bac Giang) Limited term 90 days Fenix Industria de EletroniCos Ltda. Cloud Network Technology Subsidiary Sales 230,110 Net 90 days Note 1 Note 1 Singapore Pte. Ltd. FoxConn MOEBG Industria De 428.288 Cloud Network Technology Subsidiary Sales Net 120 days Note 1 Note 1 Singapore Pte. Ltd. EletroniCos Ltda. Cloud Network Technology Cybertan Technology Inc. Affiliate Sales 108,852 Net 60 days Note 1 Note 1 Singapore Pte, Ltd. Affiliate Cloud Network Technology Cybertan Technology Inc. Purchases 683,473 Net 75 days Note 1 Note 1 70,587) Singapore Pte. Ltd. Cloud Network Technology FTC Technology Inc. Affiliate Purchases 146,969 Net 90 days Note 1 46,185) Note 1 Singapore Pte. Ltd. Affiliate Cloud Network Technology Garuda International Limited 1,054,908 217,901) Purchases Net 90 days Note 1 Note 1 Singapore Pte. Ltd. Affiliate 154.134 Cloud Network Technology Sharp Corporation Sales 1.038.391 Payment Note 1 Note 1 Singapore Pte. Ltd. term 60 days Cloud Network Technology Ingrasys (Singapore) Pte. Ltd. Subsidiary Sales 1,221,272 2 Payment Note 1 Note 1 285,877 5 term 45 days Cloud Network Technology Cloud Network Technology Subsidiary 7,350,517 14 Payment Sales Note 1 Note 1 Kft. Singapore Pte. Ltd. term 30 days 65,256,338 36,937,393 100 Cloud Network Technology FoxConn Precision International Subsidiary Sales 100 Net 30 days Note 1 Note 1 (Samoa) Limited Limited Shanxi Yuding Precision Jincheng Futaihua Precision Subsidiary Sales 4,132,716 12 Net 90 days Note 1 4,746,462 31 Note 1 Technology Co., Ltd. Electronic Co., Ltd. Shanxi Yuding Precision Shenzhenshi Yuzhan Precision Subsidiary Sales 313,029 Net 60 days 317,845 2 Note 1 Note 1 Technology Co., Ltd. Technology Co., Ltd. Shanxi Yuding Precision Cloud Network Technology Subsidiary Sales 631,151 Net 45 days Note 1 Note 1 Technology Co., Ltd. (Samoa) Limited IPL International Limited 30,198,877 9,880,211 65 Shanxi Yuding Precision Subsidiary Sales 85 Net 45 days Note 1 Note 1 Technology Co., Ltd. Shanxi Yuding Precision Hon Fujin Precision Industry Affiliate Sales 237,586 Net 90 days Note 1 Note 1 121,636 1 Technology Co., Ltd. (Taiyuan) Co., Ltd. Shanxi Yuding Precision Hon Fujin Precision Industry Affiliate 8,912,696 39 5,819,146) ( 48) Purchases Payment Note 1 Note 1 Technology Co., Ltd. (Taiyuan) Co., Ltd. term 30 days Shanxi Yuding Precision Fuzhun Precision (Hebi) Electronics Affiliate Purchases 234.368 Net 30 days 3,583) Note 1 Note 1 Technology Co., Ltd. Co., Ltd. FoxConn CZ S.R.O. Subsidiary 845,274 Cloud Network Technology Sales Net 45 days Note 1 Note 1 USA Inc. Cloud Network Technology Nanning Fugui Precision Subsidiary Sales 547,095 Payment Note 1 Note 1 USA Inc. Industrial Co., Ltd. term 90 days Shenzhen Fugui Precision 294,603 Note 1 Cloud Network Technology Subsidiary Sales Payment Note 1 Industrial Co., Ltd. USA Inc. term 30 days Cloud Network Technology Cloud Network Technology Subsidiary Sales 6,952,065 Payment Note 1 Note 1 2,144,813 21 USA Inc. Singapore Pte. Ltd. term 30 days Cloud Network Technology NSG Technology Inc. Subsidiary Sales 191,416 Net 30 days Note 1 Note 1

USA Inc.

Table 5, Page 27 309

terms Compared to third party
Transaction transactions

							terms Compare	a to unitu party			
				Tra	nsaction		transa	ections	 Notes/acCounts received	vable (payable)	
										Percentage of	
		Relationship with	Purchases		Percentage of total					total notes/acCounts	
Purchaser/seller	Counterparty	the Counterparty	(sales)	Amount	purchases (sales)	Credit term	Unit price	Credit term	Balance	receivable (payable)	Footnote
IPL International Limited	Futaihua Precision Electronics (Jiyuan) Co., Ltd.	Subsidiary	Sales	\$ 1,152,211	-	Payment term 30 days	Note 1	Note 1	\$ 369,154	-	
IPL International Limited	Henan Yuzhan Precision Technology Co., Ltd.	Subsidiary	Sales	1,698,941	-	Net 60 days	Note 1	Note 1	143,124	-	
IPL International Limited	Jincheng Futaihua Precision Electronic Co., Ltd.	Subsidiary	Sales	924,969	-	Net 45 days	Note 1	Note 1	205,568	-	
IPL International Limited	FoxConn Precision International Limited	Subsidiary	Sales	404,505,181	99	Payment term 30 days	Note 1	Note 1	168,862,290	99	
IPL International Limited	Shenzhenshi Yuzhan Precision Technology Co., Ltd.	Subsidiary	Sales	1,234,206	-	Net 45 days	Note 1	Note 1	189,749	-	
IPL International Limited	Shanxi Yuding Precision Technology Co., Ltd.	Subsidiary	Sales	531,621	-	Payment term 30 days	Note 1	Note 1	304,122	-	
Jusda Supply Chain Management Corporation	Jusda International Limited	Subsidiary	Sales	234,564	9	Payment term 30 days	Note 1	Note 1	127,242	24	
Jusda Supply Chain Management Corporation	Belkin International, Inc.	Subsidiary	Sales	214,584	8	Payment term 30 days	Note 1	Note 1	20,406	4	
Jusda Supply Chain Management Corporation	Sharp Devices (Europe) GmbH	Affiliate	Sales	298,870	12	Net 45 days	Note 1	Note 1	12,285	2	
Jusda Supply Chain Management Corporation	Sharp Electronics Corporation	Affiliate	Sales	262,718	10	Net 45 days	Note 1	Note 1	62,597	12	
Jusda Supply Chain Management Corporation	Dynabook Americas, Inc.	Affiliate	Sales	156,468	6	Payment term 15 days	Note 1	Note 1	8,894	2	
Jusda Supply Chain Management Corporation	Qolsys Inc.	Affiliate	Sales	167,493	7	Net 45 days	Note 1	Note 1	47,447	9	
Fu Sheng Optoelectronics Technology (Kunshan) Co., Ltd	FoxConn InterConnect Technology Limited	Subsidiary	Sales	431,326	3	Net 60 days	Note 1	Note 1	128,758	3	
AFE, Inc.	Cloud Network Technology Singapore Pte. Ltd.	Subsidiary	Sales	108,572	5	Net 30 days	Note 1	Note 1	59,557	39	
AFE, Inc.	FII USA Inc.	Subsidiary	Sales	1,787,695	85	Net 30 days	Note 1	Note 1	34,878	23	
Hon Fu Cheng Precision Electronics (Chengdu) Co., Ltd.	FalCon Precision Trading Limited	Subsidiary	Sales	4,019,253	6	Net 90 days	Note 1	Note 1	-	-	
Hon Fu Cheng Precision Electronics (Chengdu) Co., Ltd.	FalCon Precision Trading Pte. Ltd.	Subsidiary	Sales	61,709,371	94	Net 90 days	Note 1	Note 1	42,390,872	100	
Hon Fu Cheng Precision Electronics (Chengdu) Co., Ltd.	Garuda International Limited	Affiliate	Purchases	148,716	-	Net 90 days	Note 1	Note 1	-	-	
Fortunebay Technology Pte Ltd.	Ambit Microsystem (Shanghai) Co., Ltd.	Subsidiary	Sales	135,135	1	Net 45 days	Note 1	Note 1	76,653	2	
Fortunebay Technology Pte Ltd.	Ingrasys Technology Co., Ltd.	Subsidiary	Sales	100,455	1	Net 45 days	Note 1	Note 1	44,488	1	
Fortunebay Technology Pte Ltd.	FIH (Hong Kong) Limited	Subsidiary	Sales	1,899,647	12	Payment	Note 1	Note 1	363,141	8	
	(Itong Itong) Ellinou	Sassidiary	Sales	1,077,047	12	term 60 days	1.500 1	1.510 1	505,141	o	
Fortunebay Technology Pte Ltd.	Rising Stars Mobile India Private Limited	Subsidiary	Sales	406,958	3	Net 60 days	Note 1	Note 1	99,317	2	
Fortunebay Technology Pte Ltd.	FoxConn (KunShan) Computer Connector Co., Ltd.	Subsidiary	Sales	129,156	1	Net 45 days	Note 1	Note 1	22,310	-	
Fortunebay Technology Pte Ltd.	Hongfutai Precision Electronics (YanTai) Co., Ltd.	Subsidiary	Sales	153,252	1	Net 45 days	Note 1	Note 1	59,838	1	

Table 5, Page 28 310

Transaction transactions Notes/acCounts receivable (payable) Percentage of Percentage of total total notes/acCounts Relationship with Purchases receivable (payable) Footnote Purchaser/seller Counterparty the Counterparty (sales) Amount purchases (sales) Credit term Unit price Credit term Balance Fortunebay Technology Pte Ltd. Futaihua Industrial (Shenzhen) Subsidiary \$ 1,294,043 Net 45 days Note 1 \$ 381,554 8 Sales Note 1 Co., Ltd. Fortunebay Technology Pte Ltd. Hongfuin Precision Electronics Subsidiary Sales 116,274 Net 45 days Note 1 Note 1 88,694 2 (Tianjin) Co., Ltd. Hongfujin Precision Electronics 3,148,940 629,555 14 Fortunebay Technology Pte Ltd. Subsidiary 20 Net 45 days Sales Note 1 Note 1 (Chengdu) Co., Ltd. Fortunebay Technology Pte Ltd. Nanning Fugui Precision Subsidiary 172,758 Net 45 days 110,580 2 Sales Note 1 Note 1 Industrial Co., Ltd. 37 Fortunebay Technology Pte Ltd. Hongfujin Precision Electronics Subsidiary Sales 4,997,556 32 Net 45 days Note 1 Note 1 1,675,658 (Zhenzhou) Co., Ltd. Fortunebay Technology Pte Ltd. FoxConn Precision Electronics Subsidiary Sales 1,030,443 Net 45 days Note 1 202,460 4 Note 1 (Taiyuan) Co., Ltd. Shenzhen Fugui Precision 225,867 101.013 2 Fortunebay Technology Pte Ltd. Subsidiary Sales Net 45 days Note 1 Note 1 Industrial Co., Ltd. 249.350 Fortunebay Technology Pte Ltd. Cloud Network Technology Subsidiary Sales 391,687 Net 45 days Note 1 6 Note 1 Singapore Pte. Ltd. Fortunebay Technology Pte Ltd. Interface Optoelectronics (SZ) Co., Ltd Affiliate Sales 212,959 Net 45 days Note 1 Note 1 84,073 2 Wuhan Yuzhan Precision Technology Futaihua Precision Electronics Subsidiary Sales 5,490,047 92 Net 90 days Note 1 2,165,329 92 Note 1 (Jiyuan) Co., Ltd. Co., Ltd. Wuhan Yuzhan Precision Technology Shanxi Yuding Precision Subsidiary Sales 208,949 Net 90 days Note 1 Note 1 Co., Ltd. Technology Co., Ltd. Wuhan Yuzhan Precision Technology IPL International Limited Subsidiary Sales 184.374 Net 90 days Note 1 128.021 5 Note 1 Co., Ltd. Wuhan Yuzhan Precision Technology Hon Fujin Precision Industry Affiliate Purchases 651,670 Net 90 days 328,699) ( 34) 18 Note 1 Note 1 Co., Ltd. (Taiyuan) Co., Ltd. Hebi Yuzhan Precision Technology Futaihua Precision Electronics Subsidiary Sales 493.506 190.681 Q Payment Note 1 Note 1 Co., Ltd. (Zhenzhou) Co., Ltd. term 90 days Hebi Yuzhan Precision Technology Futaihua Precision Electronics Subsidiary Sales 786,252 13 Payment Note 1 Note 1 203,664 10 Co., Ltd. (Jiyuan) Co., Ltd. term 90 days Henan Yuzhan Precision Technology Subsidiary 56 1,010,625 50 Hebi Yuzhan Precision Technology Sales 3,271,133 Payment Note 1 Note 1 Co., Ltd. Co., Ltd. term 90 days Jincheng Futaihua Precision Hebi Yuzhan Precision Technology Subsidiary Sales 544,421 Payment Note 1 Note 1 213,161 10 Electronic Co., Ltd. Co., Ltd. term 90 days Hebi Yuzhan Precision Technology Shenzhenshi Yuzhan Precision Subsidiary Sales 184,354 Note 1 140,397 7 Payment Note 1 Co., Ltd. Technology Co., Ltd. term 90 days Hebi Yuzhan Precision Technology Hon Fujin Precision Industry Affiliate Sales 389,446 Payment Note 1 Note 1 122,028 6 Co., Ltd. (Taiyuan) Co., Ltd. term 90 days Hebi Yuzhan Precision Technology Hon Fujin Precision Industry Affiliate Purchases 196,525 23 42,580) ( 8) Payment Note 1 Note 1 Co., Ltd. (Taiyuan) Co., Ltd. term 90 days Hebi Yuzhan Precision Technology Fuzhun Precision (Hebi) Electronics Affiliate Purchases 167,875 20 Payment Note 1 148,980) ( 27) Note 1 Co., Ltd. Co., Ltd. term 90 days Shenzhen Fu Tai Hong Precision 295.730 Net 90 days 117.742 Shenzhen Jingjiang Yunchuang Subsidiary Sales Note 1 Note 1 11 Technology Co., Ltd. Industry Co., Ltd.

113,948

Shenzhen Jingjiang Yunchuang

Technology Co., Ltd.

FIH Precision Electronics

(Lang Fang) Co., Ltd.

Subsidiary

Sales

Note 1

Note 1

Net 90 days

Transaction transactions Notes/acCounts receivable (payable) Percentage of Percentage of total total notes/acCounts Relationship with Purchases Purchaser/seller Counterparty the Counterparty (sales) Amount purchases (sales) Credit term Unit price Credit term Balance receivable (payable) Footnote Shenzhen Jingjiang Yunchuang Futaihua Industrial (Shenzhen) \$ 242,946 Net 90 days Note 1 \$ Subsidiary Sales Note 1 Technology Co., Ltd. Co., Ltd. Shenzhen Jingjiang Yunchuang Futaihua Precision Electronics Subsidiary Sales 241,117 Net 30 days Note 1 Note 1 Technology Co., Ltd. (Jiyuan) Co., Ltd. 183,370 18 Shenzhen Jingjiang Yunchuang Jinchen Hongren Technology Co., Ltd. Subsidiary Sales 256,766 Payment Note 1 Note 1 Technology Co., Ltd. term 90 days Shenzhen Jingjiang Yunchuang Henan Yuzhan Precision Technology Subsidiary Sales 187,079 Payment Note 1 Note 1 Technology Co., Ltd. Co., Ltd. term 90 days Net 60 days Shenzhen Jingjiang Yunchuang Shenzhenshi Yuzhan Precision Subsidiary Sales 500,057 15 Note 1 Note 1 Technology Co., Ltd. Technology Co., Ltd. Shenzhen Jingjiang Yunchuang Shanxi Yuding Precision Subsidiary Sales 138,073 Net 45 days Note 1 Note 1 Technology Co., Ltd. Technology Co., Ltd. Shenzhen Jingjiang Yunchuang IPL International Limited 141,171 Subsidiary Sales Payment Note 1 Note 1 Technology Co., Ltd. term 30 days 190,316 Shenzhen Jingjiang Yunchuang Wuhan Yuzhan Precision Technology Subsidiary Sales Payment Note 1 Note 1 Technology Co., Ltd. Co., Ltd. term 30 days Shenzhen Jingjiang Yunchuang Hebi Yuzhan Precision Technology Subsidiary Sales 251,083 Payment Note 1 Note 1 Technology Co., Ltd. Co., Ltd. term 30 days Affiliate 132,749 Shenzhen Jingjiang Yunchuang Hon Fujin Precision Industry Sales Net 90 days Note 1 Note 1 Technology Co., Ltd. (Taiyuan) Co., Ltd. Sharp Jusda Logistics Malaysia Sdn. Bhd. Sharp Electronics (Malaysia) Sdn. Bhd. Affiliate 280,481 74 61 Sales Payment Note 1 21,107 Note 1 term 30 days Shenzhen Hyper Power Information Futaihua Precision Electronics Subsidiary Sales 144,214 47 Net 30 days Note 1 Note 1 24.860 94 Technology Co., Ltd. (Jiyuan) Co., Ltd. Triple Win Technology (JinCheng) Co., Ltd. Triple Win Technology (Shenzhen) Subsidiary Sales 16,605,209 92 Payment Note 1 Note 1 132,243 33 Co., Ltd. term 90 days Triple Win Technology (JinCheng) Co., Ltd. Best Ever Industries Limited Subsidiary Sales 1,213,635 Payment Note 1 Note 1 237,751 60 term 90 days 226,999 Sharp FIT Automotive Technology (Wuxi) Sharp FIT Automotive Technology Co., Ltd Affiliate Sales Payment Note 1 Note 1 Co., Ltd. term 60 days Sharp FIT Automotive Technology Co., Ltd. Sharp Corporation Affiliate Sales 389,742 3 Payment Note 1 Note 1 term 30 days Hongfujin Precision Industry 225.392 83 58 Shenzhen Hochichuang Technology Subsidiary Sales Net 90 days Note 1 Note 1 6.161 Co., Ltd. (Shenzhen) Co., Ltd. HCC Teletron (HK) Technology Honfujin Precision Electronics 53 Subsidiary Sales 168,064 33 Net 30 days Note 1 Note 1 21,964 Co., Limited (Chongqing) Co., Ltd. HCC Teletron (HK) Technology Fusing International Inc. Subsidiary Sales 139.012 28 Net 45 days Note 1 Note 1 Co., Limited Likom De MexiCo S.A De C.V. Cloud Network Technology Subsidiary 100 Sales 241.627 Payment Note 1 Note 1 term 30 days Singapore Pte. Ltd. Sharp JUSDA Logistics (Philippine) Corp. Sharp (Phils.) Corporation Affiliate Sales 133,617 Payment Note 1 Note 1 term 30 days Belkin International, Inc. Affiliate 1.335.090 5) Cybertan Technology Inc. Purchases Net 75 days Note 1 Note 1 315,216) ( Fine Tech Corporation Simply Smart Limited Subsidiary Sales 128,724 31 Net 90 days Note 1 Note 1 10,368 13

Notes/acCounts receivable (payable) Transaction transactions Percentage of Relationship with Purchases Percentage of total total notes/acCounts purchases (sales) receivable (payable) Footnote Purchaser/seller Counterparty the Counterparty (sales) Amount Credit term Unit price Credit term Balance Bang Tai International Logistics Jusda International Limited Subsidiary \$ 355,009 Net 60 days Note 1 Note 1 \$ 188.572 68 Sales Co., Ltd. FII USA Inc. Ingrasys Technology USA Inc. Subsidiary 274.929 100 Payment Note 1 264.973 100 Sales Note 1 term 90 days 100 Polight Technologies Ltd. Best Ever Industries Limited Subsidiary Sales 444.431 Payment Note 1 Note 1 61.033 100 term 30 days ICSA. Inc. Ingrasys Technology USA Inc. Subsidiary Sales 189.590 73 Net 90 days Note 1 Note 1 Shanghai Topone Logistics Co., Ltd. Shenzhen Fertile Plan International Subsidiary Sales 274,658 Note 1 32,415 2 Payment Note 1 Logistics Co., Ltd. term 30 days Sharp Jusda Logistics (Germany) Sharp Jusda Logistics Corp. 14.733 21 Subsidiary Sales 106.430 Payment Note 1 Note 1 Gmbh term 30 days Net 90 days Ensky Technology Pte. Ltd. FIH (Hong Kong) Limited Subsidiary Sales 107 492 Note 1 Note 1 9 973 Hengyang Yuzhan Precision Technology Co., Henan Yuzhan Precision Technology Subsidiary Sales 246,062 Payment Note 1 Note 1 250,246 43 term 90 days Co., Ltd. Hengyang Yuzhan Precision Technology Co., Shenzhenshi Yuzhan Precision Subsidiary 283,657 52 Net 60 days 325,982 56 Sales Note 1 Note 1 Technology Co., Ltd. NSG Technology Inc. Ingrasys Technology USA Inc. Subsidiary Sales 130,233 Payment Note 1 Note 1 term 30 days Mega Well Limited NSG Technology Inc. Subsidiary Sales 299,931 Payment Note 1 Note 1 term 30 days Shenzhen Fugui Precision Subsidiary 127,488 NSG Technology Inc. Sales Payment Note 1 Note 1 Industrial Co., Ltd. term 30 days NSG Technology Inc. Cloud Network Technology Subsidiary Sales 2,447,615 Payment Note 1 Note 1 348.505 77 USA Inc. term 30 days FalCon Precision Trading Pte. Ltd. 12 Net 60 days Premier Image Technology (China) Ltd. Subsidiary Sales 148,970 Note 1 Note 1 12.850 3 Premier Image Technology (China) Ltd. Champ Tech Optical (FoShan) Corporation Affiliate Sales 158,720 12 Payment Note 1 90,641 20 Note 1 term 90 days Affiliate 10 90 days Premier Image Technology (China) Ltd. Pan-International Industrial Corp. Purchases 124,507 Note 1 Note 1 after validation Fuhong Precision Component FoxConn InterConnect Technology Subsidiary Sales 4,546,003 Payment Note 1 Note 1 406,630 4 (Bac Giang) Limited Limited term 90 days New Wing InterConnect Technology Fuhong Precision Component Subsidiary Sales 774,913 Payment Note 1 Note 1 (Bac Giang) Limited (Bac Giang) Limited term 90 days Fuhong Precision Component Cloud Network Technology Subsidiary Sales 44,803,160 89 Payment Note 1 Note 1 9,903,744 95 Singapore Pte. Ltd. (Bac Giang) Limited term 90 days Jusda International Supply Chain FIH (Hong Kong) Limited Subsidiary Sales 126,212 Net 30 days Note 1 Note 1 58,709 13 Management (Vietnam) Company Limited Jusda International Supply Chain Funing Precision Component Subsidiary Sales 535,736 35 Net 30 days Note 1 130,391 29 Note 1 Management (Vietnam) Company Limited Co., Ltd. Jusda International Supply Chain Fuhong Precision Component Subsidiary 256,584 59,182 13 Sales Net 30 days Note 1 Note 1 Management (Vietnam) Company Limited (Bac Giang) Limited Jusda International Supply Chain Sharp Electronics (Vietnam) Company Affiliate Sales 177,366 12 Net 45 days 33,740 7 Note 1 Note 1 Management (Vietnam) Company Limited Limited

		_		Tra	nsaction		transa	ctions	 Notes/acCounts rece	ivable (payable)	
										Percentage of	
		Relationship with	Purchases		Percentage of total					total notes/acCounts	
Purchaser/seller	Counterparty	the Counterparty	(sales)	 Amount	purchases (sales)	Credit term	Unit price	Credit term	 Balance	receivable (payable)	Footnote
FoxConn MOEBG Industria De EletroniCos Ltda.	FoxConn Brasil Industria e Comercio Ltda.	Subsidiary	Sales	\$ 767,421	24	Payment term 30 days	Note 1	Note 1	\$ 70,463	18	

Note 1: The prices and terms to related parties were not significantly different from transaction with third parties, except for particular transactions with no similar transactions to Compare with. For these transactions, the prices and terms were determined in acCordance with mutual agreements.

Note 2: The Group sold materials to the above related parties for processing and repurchased the finished goods. The sales amount of materials and repurchase price of finished goods were offset against each other and shown at net amount in the financial statements.

# Hon Hai Precision Industry Co., Ltd. and Subsidiaries Receivables from related parties reaching NT\$100 million or 20% of paid-in capital or more For the year ended December 31, 2020

Table 6

Expressed in thousands of TWD (Except as otherwise indicated)

					Overdu	ue receivables	Amount collected	
Creditor	Counterparty	Relationship with the counterparty	Balance as at December 31, 2020	Turnover rate	A	A -4: 4-1	subsequent to the balance sheet date	Allowance for doubtful accounts
Hon Hai Precision Industry Co., Ltd.	Foxconn (Far East) Limited and subsidiaries	Subsidiary	\$ 212,609,094	3 \$	Amount 5,079,447	Action taken Subsequent Collection	\$ 29,376,531.00	
Hon Hai Precision Industry	Foxconn (Far East) Limited and subsidiaries	Subsidiary	80,371,002 (Shown as other received)	vables)(Note)	75,242,490	Subsequent Collection	80,371,002	-
Hon Hai Precision Industry	Hongfujin Precision Electronics (Zhenzhou) Co., Ltd.	Subsidiary	315,062,012 (Shown as other received)	vables)(Note)	-	-	101,702,713	-
Hon Hai Precision Industry	Futaihua Industrial (Shenzhen) Co., Ltd.	Subsidiary	123,416,745 (Shown as other received)	vables)(Note)	-	-	39,368,718	-
Hon Hai Precision Industry	Hongfujin Precision Electronics (Chengdu) Co., Ltd.	Subsidiary	164,757,798 (Shown as other received)	vables)(Note)	-	-	164,240,538	-
Hon Hai Precision Industry	Foxconn Precision Electronics (Taiyuan) Co., Ltd.	Subsidiary	121,703,410 (Shown as other recei	vables)(Note)	-	-	64,401,336	-
Hon Hai Precision Industry Co., Ltd.	Hongfujin Precision Electronics (Zhenzhou) Co., Ltd.	Subsidiary	182,896,630	-	-	-	8,836,662	-
Hon Hai Precision Industry Co., Ltd.	Foxconn Hon Hai Technology India Mega Development	Affiliate	11,549,969	2	3,458,962	Subsequent Collection	2,419,532	4,331
Hon Hai Precision Industry Co., Ltd.	eCMMS Precision Singapore Pte. Ltd.	Subsidiary	6,424,226	2	41,267	Subsequent Collection	3,470,093	-
Hon Hai Precision Industry Co., Ltd.	Dynabook Technology (Hangzhou) Inc.	Affiliate	850,072	4	332	Subsequent Collection	850,072	319
Hon Hai Precision Industry Co., Ltd.	Sharp Manufacturing Corporation (Malaysia) Sdn. Bhd.	Affiliate	814,060	4	154	Subsequent Collection	642,434	305
Hon Hai Precision Industry Co., Ltd.	Sharp Corporation	Affiliate	756,679	9	2,774	Subsequent Collection	756,679	284
Hon Hai Precision Industry Co., Ltd.	Dynabook Technology (Taiwan) Co., Ltd.	Affiliate	734,128	-	176	Subsequent Collection	712,468	275
Hon Hai Precision Industry Co., Ltd.	Ningbo Innolux Optoelectronics Ltd.	Other related party	526,286	4	109	Subsequent Collection	70,076	197
Hon Hai Precision Industry Co., Ltd.	Ningbo Innolux Display Ltd.	Other related party	438,033	3	-	-	381,953	164
Hon Hai Precision Industry Co., Ltd.	Innolux Corporation	Other related party	378,959	4	355	Subsequent Collection	378,959	142
Hon Hai Precision Industry Co., Ltd.	Foxconn Japan Co., Limited	Subsidiary	358,064	3	85,043	Subsequent Collection	233,997	-

				<u>-</u>	Overdu	ie receivables	Amount collected	
G. IV		Relationship	Balance as at	Turnover			subsequent to the	Allowance for
Creditor	Coldtel: Technology Co. Ltd.	with the counterparty	December 31, 2020 \$ 355,245	rate 2	Amount	Action taken	\$ 248,598	-
Hon Hai Precision Industry Co., Ltd.	Goldtek Technology Co., Ltd.	Affiliate	\$ 355,245	2	<b>5</b> -	-	\$ 248,398	\$ 133
Hon Hai Precision Industry Co., Ltd.	Sharp Hong Kong Limited	Affiliate	350,354	-	-	-	350,354	131
Hon Hai Precision Industry Co., Ltd.	Nanjing Sharp Electronics Co., Ltd.	Affiliate	305,048	3	-	-	26,353	114
Hon Hai Precision Industry Co., Ltd.	Foxconn Technology Pte. Ltd.	Affiliate	302,734	2	354	Subsequent Collection	239,242	114
Hon Hai Precision Industry Co., Ltd.	Interface Optoelectronics (Wuxi) Co., Ltd.	Affiliate	246,269	3	-	-	184,139	92
Hon Hai Precision Industry Co., Ltd.	Fuhong Precision Component (Bac Giang) Limited	Subsidiary	120,245	6	-	-	120,243	-
ShunSin Technology (Zhong Shan) Limited	ShunSin Technology Holdings Limited	Subsidiary	635,952	1	-	-	-	-
ShunSin Technology (Zhong Shan) Limited	Triple Win Technology (Shenzhen) Co., Ltd.	Subsidiary	598,826	1	-	-	-	-
Ambit Microsystem (Shanghai) Co., Ltd.	Funing Precision Component Co., Ltd.	Subsidiary	344,347	5	-	-	-	-
Ambit Microsystem (Shanghai) Co., Ltd.	System Integration Electronics (Hangzhou) Co., Ltd.	Subsidiary	114,974	2	-	-	-	-
Ambit Microsystem (Shanghai) Co., Ltd.	Cloud Network Technology Singapore Pte. Ltd.	Subsidiary	597,243	10	-	-	-	-
Ambit Microsystem (Shanghai) Co., Ltd.	Fuyu Precision Component Co., Ltd.	Subsidiary	248,002	2	-	-	-	-
Ambit Microsystem (Shanghai) Co., Ltd.	Fuhong Precision Component (Bac Giang) Limited	Subsidiary	552,496	7	-	-	-	-
Ingrasys Technology Co., Ltd.	Ingrasys Technology USA Inc.	Subsidiary	5,452,290	2	2,823,280	Subsequent Collection	-	-
Ingrasys Technology Co., Ltd.	Hongfujin Precision Industry (Wuhan) Co., Ltd.	Subsidiary	192,423	6	-	-	-	-
Ingrasys Technology Co., Ltd.	Foxconn Technology (India) Private Limited	Subsidiary	804,731	2	94,961	Subsequent Collection	-	-
Ingrasys Technology Co., Ltd.	Foxconn Technology CZ S.R.O.	Subsidiary	1,872,545	3	162,657	Subsequent Collection	-	-
Ingrasys Technology Co., Ltd.	Hongfujin Precision Electronics (Tianjin) Co., Ltd.	Subsidiary	1,345,304	7	1,334,956	Subsequent Collection	-	-
Ingrasys Technology Co., Ltd.	Nanning Fugui Precision Industrial Co., Ltd.	Subsidiary	137,063	2	-	-	-	-
Ingrasys Technology Co., Ltd.	Ingrasys (Singapore) Pte. Ltd.	Subsidiary	11,248,457	3	9,517,609	Subsequent Collection	-	-
Ingrasys Technology Co., Ltd.	Ingrasys Technology Korea, Inc.	Subsidiary	321,739	3	103,839	Subsequent Collection	-	-

Table 6, Page 2 316

				_	Overdo	ue receivables	Amount collected	
Creditor	Counterparty	Relationship with the counterparty	Balance as at December 31, 2020	Turnover rate	Amount	Action taken	subsequent to the balance sheet date	Allowance for doubtful accounts
Ingrasys Technology Co., Ltd.	Shenzhen Fugui Precision Industrial Co., Ltd.	Subsidiary	\$ 242,272	10	-	Subsequent Collection	\$ -	\$ -
Ingrasys Technology Co., Ltd.	Cloud Network Technology Singapore Pte. Ltd.	Subsidiary	297,627	5	10,065	Subsequent Collection	-	-
Ingrasys Technology Co., Ltd.	Yuzhang Precision Technology Japan Co., Ltd.	Subsidiary	429,923	2	21,079	Subsequent Collection	-	-
Ingrasys Technology Co., Ltd.	Cloud Network Technology Kft.	Subsidiary	239,756	7	150,089	Subsequent Collection	-	-
Ingrasys Technology Co., Ltd.	Cloud Network Technology USA Inc.	Subsidiary	332,320	3	117,615	Subsequent Collection	-	-
Foxnum Technology Co., Ltd.	Hong-Qi Mechatronics (Anhui) Co., Ltd.	Subsidiary	164,234	-	164,234	Subsequent Collection	-	-
Ingrasys Technology USA Inc.	eCMMS Precision Singapore Pte. Ltd.	Subsidiary	167,769	7	-	-	-	-
Socle Technology Corp.	Fitipower Integrated Technology Inc.	Affiliate	390,364	2	-	-	-	146
Hon-Ling Technology Co., Ltd.	Hongfujin Precision Electronics (Tianjin) Co., Ltd.	Subsidiary	572,608	1	-	-	-	-
Hon-Ling Technology Co., Ltd.	Mega Well Limited	Subsidiary	464,833	2	-	-	-	-
Foxconn Global Network Corporation	Asia Pacific Telecom Co., Ltd.	Subsidiary	166,736	1	2,745	Subsequent Collection	7,845	-
Shenzhen Fu Tai Hong Precision Industry Co., Ltd.	FIH (Hong Kong) Limited	Subsidiary	3,382,609	4	-	-	-	-
Shenzhen Fu Tai Hong Precision Industry Co., Ltd.	Hongfujin Precision Industry (Shenzhen) Co., Ltd.	Subsidiary	343,038	3	-	-	-	-
FIH Precision Component (Beijing) Co., Ltd.	Hon Fujin Precision Industry (Taiyuan) Co., Ltd.	Affiliate	130,811	2	-	-	-	49
Futaijing Precision Electronics (Beijing) Co., Ltd.	FIH Precision Electronics (Lang Fang) Co., Ltd.	Subsidiary	232,151	4	-	-	-	-
FIH Precision Electronics (Lang Fang) Co., Ltd.	Shenzhen Fu Tai Hong Precision Industry Co., Ltd.	Subsidiary	1,061,303	2	-	-	-	-
FIH (Hong Kong) Limited	Shenzhen Fu Tai Hong Precision Industry Co., Ltd.	Subsidiary	620,959	2	-	-	-	-
FIH (Hong Kong) Limited	Ensky Technology Pte. Ltd.	Subsidiary	19,094,358	2	-	-	-	-
FIH (Hong Kong) Limited	Sharp Corporation	Affiliate	689,301	10	-	-	-	258
FIH (Hong Kong) Limited	Yantai Xiaye Electrons Co., Ltd.	Affiliate	1,707,756	2	-	-	-	640
Futaijing Precision Electrons (Yantai) Co., Ltd.	FIH (Hong Kong) Limited	Subsidiary	3,517,741	6	-	-	-	-
Futaijing Precision Electrons (Yantai) Co., Ltd.	Yantai Xiaye Electrons Co., Ltd.	Affiliate	763,430	3	-	-	-	286

Table 6, Page 3 317

				_	Overdu	ne receivables	Amount collected	
Creditor	Counterparty	Relationship with the counterparty	Balance as at December 31, 2020	Turnover rate	Amount	A ation taken	subsequent to the balance sheet date	Allowance for
Hengyang Futaihong Precision Industry Co., Ltd.	FIH (Hong Kong) Limited	Subsidiary	\$ 9,520,066	2	Amount -	Action taken -	\$ -	\$ -
Foxconn (Far East) Limited	Oriental Dragon Holdings Limited	Subsidiary	136,704	-	-	-	-	-
Foxconn (Far East) Limited	Foxteq Holdings Inc.	Subsidiary	136,704	-	-	-	-	-
Foxconn (Far East) Limited	Foxconn (Far East) Holdings Limited	Subsidiary	136,704	-	-	-	-	-
Foxconn (Far East) Limited	Best Behaviour Holdings Limited	Subsidiary	136,704	-	-	-	-	-
Carston Limited	Smart Top International Limited	Subsidiary	108,226	1	-	-	-	-
Carston Limited	Best Leap Enterprises Limited	Subsidiary	260,932	-	-	-	-	-
Hongfujin Precision Industry (Shenzhen) Co., Ltd.	Shenzhen Fu Tai Hong Precision Industry Co., Ltd.	Subsidiary	284,537	-	7,589	Subsequent Collection	145,018	-
Hongfujin Precision Industry (Shenzhen) Co., Ltd.	Triple Win Technology (Shenzhen) Co., Ltd.	Subsidiary	119,596	-	56,489	Subsequent Collection	25,310	-
Hongfujin Precision Industry (Shenzhen) Co., Ltd.	Hongfujin Precision Electronics (Yantai) Co., Ltd.	Subsidiary	135,674	-	17,891	Subsequent Collection	132,453	-
Hongfujin Precision Industry (Shenzhen) Co., Ltd.	Foxconn Image & Printing Product Pte. Ltd.	Subsidiary	3,591,818	-	-	-	-	-
Hongfujin Precision Industry (Shenzhen) Co., Ltd.	Futaihua Industrial (Shenzhen) Co., Ltd.	Subsidiary	365,762	-	62,931	Subsequent Collection	296,086	-
Hongfujin Precision Industry (Shenzhen) Co., Ltd.	Falcon Precision Trading Pte. Ltd.	Subsidiary	706,971	1	153,582	Subsequent Collection	706,971	-
Hongfujin Precision Industry (Shenzhen) Co., Ltd.	Henan Yuzhan Precision Technology Co., Ltd.	Subsidiary	169,938	-	18,200	Subsequent Collection	24,451	-
Hongfujin Precision Industry (Shenzhen) Co., Ltd.	Ur Materials (ShenZhen) Co., Ltd.	Subsidiary	162,195	-	27,749	Subsequent Collection	99,271	-
Hongfujin Precision Industry (Shenzhen) Co., Ltd.	Shenzhenshi Yuzhan Precision Technology Co., Ltd.	Subsidiary	639,453	-	91,553	Subsequent Collection	271,977	-
Hongfujin Precision Industry (Shenzhen) Co., Ltd.	Shenzhen Fugui Precision Industrial Co., Ltd.	Subsidiary	210,730	-	7,267	Subsequent Collection	168,391	-
Hongfujin Precision Industry (Shenzhen) Co., Ltd.	Interface Optoelectronics (SZ) Co., Ltd	Affiliate	201,320	1	2,606	Subsequent Collection	149,891	75
Fu Ding Precision Component (Shenzhen) Co., Ltd.	New Beyond Maximum Industrial Limited	Subsidiary	5,625,625	1	-	-	-	-
Fuding Electronic Technology (Jiashan) Co., Ltd.	Fuxiang Precision Industrial (Kunshan) Co., Ltd.	Subsidiary	1,777,427	-	-	-	-	-
Fuding Electronic Technology (Jiashan) Co., Ltd.	Hongfujin Precision Electronics (Chengdu) Co., Ltd.	Subsidiary	2,506,774	1	-	-	-	-
Fuding Electronic Technology (Jiashan) Co., Ltd.	Fuzhun Precision Tooling (Jiashan) Co., Ltd.	Subsidiary	241,883	2	-	-	-	-

Table 6, Page 4 318

				=	Overdu	ue receivables	_ Amount collected	
Creditor	Constant	Relationship	Balance as at December 31, 2020	Turnover			subsequent to the	Allowance for
Triple Win Technology (Shenzhen) Co., Ltd.	Counterparty  Best Ever Industries Limited	with the counterparty Subsidiary	\$ 12,614,129	rate 1	Amount -	Action taken	\$ -	\$ -
Kangzhun Electronic Technology (Kunshan) Co., Ltd.	Foxconn Image & Printing Product Pte. Ltd.	Subsidiary	124,577	2	134,422	Subsequent Collection	114,298	-
Fuxiang Precision Industrial (Kunshan) Co., Ltd.	Fuding Electronic Technology (Jiashan) Co., Ltd.	Subsidiary	4,249,312	-	-	-	-	-
Fuxiang Precision Industrial (Kunshan) Co., Ltd.	Hongzhun Precision Tooling (Kunshan) Co., Ltd.	Subsidiary	182,657	-	63	Subsequent Collection	111,062	-
Fuxiang Precision Industrial (Kunshan) Co., Ltd.	Fusing International Inc. Pte. Ltd.	Subsidiary	124,991	-	25,174	Subsequent Collection	29,682	-
Fuxiang Precision Industrial (Kunshan) Co., Ltd.	Hongfujin Precision Electronics (Chengdu) Co., Ltd.	Subsidiary	2,574,584	-	2,112	Subsequent Collection	422,140	-
Fuxiang Precision Industrial (Kunshan) Co., Ltd.	Fuzhun Precision Tooling (Jiashan) Co., Ltd.	Subsidiary	103,116	1	-	-	-	-
Foxconn (KunShan) Computer Connector Co., Ltd.	New Beyond Maximum Industrial Limited	Subsidiary	10,238,787	2	-	-	-	-
Foxconn Electronic Industrial Development (Kunshan) Co.,Ltd.	Foxconn (KunShan) Computer Connector Co., Ltd.	Subsidiary	1,707,586	3	-	-	-	-
Competition Team Technologies Limited	Best Behaviour Holdings Limited	Subsidiary	21,929,094	1	-	-	-	-
Competition Team Technologies Limited	Best Behaviour Limited	Subsidiary	4,877,359	1	-	-	-	-
Competition Team Technologies Limited	Armadale Holdings Limited	Subsidiary	302,436	1	-	-	-	-
Best Leap Enterprises Limited	Best Behaviour Holdings Limited	Subsidiary	5,046,970	1	5,046,970	Subsequent Collection	-	-
Hongfutai Precision Electronics (YanTai) Co., Ltd.	Hongfujin Precision Electronics (Yantai) Co., Ltd.	Subsidiary	7,203,621	1	-	-	-	-
Hongfutai Precision Electronics (YanTai) Co., Ltd.	Guizhou Fuhuada Precision Electronics Co., Ltd.	Subsidiary	204,280	-	204,280	Subsequent Collection	-	-
Hongfutai Precision Electronics (YanTai) Co., Ltd.	Kunshan Fuchengke Precision Electronical Co., Ltd.	Subsidiary	313,011	1	-	-	-	-
Hongfutai Precision Electronics (YanTai) Co., Ltd.	Nanjing Sharp Electronics Co., Ltd.	Affiliate	128,822	1	-	-	-	48
Hongfutai Precision Electronics (YanTai) Co., Ltd.	Yantai Xiaye Electrons Co., Ltd.	Affiliate	630,142	1	912	Subsequent Collection	402,530	236
eCMMS S.A. De C.V.	Cloud Network Technology Singapore Pte. Ltd.	Subsidiary	660,902	1	145,191	Subsequent Collection	467,941	-
Futaijie Science & Technology Development (Shenzhen) Co., Ltd.	Futaihua Industrial (Shenzhen) Co., Ltd.	Subsidiary	189,879	1	1,034	Subsequent Collection	147,571	-

Table 6, Page 5 319

				_	Overdu	ue receivables	_ Amount collected	
Creditor	Counterparty	Relationship with the counterparty	Balance as at December 31, 2020	Turnover rate	Amount	Action taken	subsequent to the balance sheet date	Allowance for
Foxconn CZ S.R.O.	Cloud Network Technology Singapore Pte. Ltd.	Subsidiary	\$ 446,349	5 5		Subsequent Collection	\$ -	\$ -
Fujin Precision Industrial (Jincheng) Co., Ltd.	Henan Yuzhan Precision Technology Co., Ltd.	Subsidiary	129,667	1	47,430	Subsequent Collection	93,977	-
Fujin Precision Industrial (Jincheng) Co., Ltd.	Shenzhenshi Yuzhan Precision Technology Co., Ltd.	Subsidiary	405,347	1	40,743	Subsequent Collection	207,512	-
Hongzhun Precision Tooling (Kunshan) Co., Ltd.	Fuding Electronic Technology (Jiashan) Co., Ltd.	Subsidiary	345,812	-	346,073	Subsequent Collection	191,525	-
Hongzhun Precision Tooling (Kunshan) Co., Ltd.	Fuxiang Precision Industrial (Kunshan) Co., Ltd.	Subsidiary	331,372	1	333,358	Subsequent Collection	209,196	-
Hongzhun Precision Tooling (Kunshan) Co., Ltd.	Fuzhun Precision Tooling (Jiashan) Co., Ltd.	Subsidiary	168,420	-	168,525	Subsequent Collection	164,123	-
Foxconn Assembly LLC	Cloud Network Technology USA Inc.	Subsidiary	613,458	3	323,603	Subsequent Collection	-	-
Shenzhen Fuhongjie Technology Service Co., Ltd.	FIH (Hong Kong) Limited	Subsidiary	121,493	1	33,743	Subsequent Collection	71,661	-
PCE Paragon Solutions (Mexico) S.A. de C.V.	Ingrasys (Singapore) Pte. Ltd.	Subsidiary	105,987	2	-	-	-	-
Shenzhen Fertile Plan International Logistics Co., Ltd.	Shenzhen Fu Tai Hong Precision Industry Co., Ltd.	Subsidiary	176,983	-	694	Subsequent Collection	53,356	-
Shenzhen Fertile Plan International Logistics Co., Ltd.	Hengyang Futaihong Precision Industry Co., Ltd.	Subsidiary	100,808	-	-	-	-	-
Shenzhen Fertile Plan International Logistics Co., Ltd.	Hongfujin Precision Industry (Shenzhen) Co., Ltd.	Subsidiary	119,237	-	-	-	-	-
Shenzhen Fertile Plan International Logistics Co., Ltd.	Hongfujin Precision Industry (Wuhan) Co., Ltd.	Subsidiary	104,461	-	-	-	-	-
Shenzhen Fertile Plan International Logistics Co., Ltd.	Futaihua Industrial (Shenzhen) Co., Ltd.	Subsidiary	195,838	-	-	-	-	-
Shenzhen Fertile Plan International Logistics Co., Ltd.	Hongfujin Precision Electronics (Tianjin) Co., Ltd.	Subsidiary	246,319	1	344	Subsequent Collection	-	-
Shenzhen Fertile Plan International Logistics Co., Ltd.	Hongfujin Precision Electronics (Chengdu) Co., Ltd.	Subsidiary	183,195	-	-	-	-	-
Shenzhen Fertile Plan International Logistics Co., Ltd.	Nanning Fugui Precision Industrial Co., Ltd.	Subsidiary	130,812	1	-	-	-	-
Shenzhen Fertile Plan International Logistics Co., Ltd.	Jusda International Limited	Subsidiary	564,427	-	25,278	Subsequent Collection	89,063	-
Shenzhen Fertile Plan International Logistics Co., Ltd.	Shenzhenshi Yuzhan Precision Technology Co., Ltd.	Subsidiary	175,106	-	-	-	-	-
Shenzhen Fertile Plan International Logistics Co., Ltd.	Shenzhen Fugui Precision Industrial Co., Ltd.	Subsidiary	170,456	-	-	-	-	-

Table 6, Page 6 320

					Overdue receivables		Amount collected	
Creditor	Counterparty	Relationship with the counterparty	Balance as at December 31, 2020	Turnover rate	Amount	Action taken	subsequent to the balance sheet date	Allowance for
Shenzhen Fertile Plan International Logistics Co., Ltd.	Beijing Topone Logistics Co., Ltd.	Subsidiary	\$ 115,113	- \$	-	-	\$ -	\$ -
Fuyu Electronical Technology (Huaian) Co., Ltd.	New Beyond Maximum Industrial Limited	Subsidiary	6,596,597	2	1,012,227	Subsequent Collection	1,012,227	-
Funing Precision Component Co., Ltd.	Cloud Network Technology Singapore Pte. Ltd.	Subsidiary	13,365,847	5	645,692	Subsequent Collection	-	-
Foxconn Baja California S.A. De C.V.	eCMMS Precision Singapore Pte. Ltd.	Subsidiary	634,138	1	-	-	-	-
Hongfujin Precision Industry (Wuhan) Co., Ltd.	Top Step Enterprises Limited	Subsidiary	561,103	-	-	-	-	-
Hongfujin Precision Industry (Wuhan) Co., Ltd.	Wuhan Yuzhan Precision Technology Co., Ltd.	Subsidiary	294,608	-	75,571	Subsequent Collection	184,158	-
Hongfujin Precision Electronics (Yantai) Co., Ltd.	Hongfutai Precision Electronics (YanTai) Co., Ltd.	Subsidiary	322,967	1	-	-	-	-
Hongfujin Precision Electronics (Yantai) Co., Ltd.	Kunshan Fuchengke Precision Electronical Co., Ltd.	Subsidiary	109,723	1	109,723	Subsequent Collection	109,723	-
Hongfujin Precision Electronics (Yantai) Co., Ltd.	Foxconn Technology Co., Ltd	Affiliate	14,190,643	1	6	Subsequent Collection	8,815,781	5,321
Hongfujin Precision Electronics (Yantai) Co., Ltd.	Sharp Corporation	Affiliate	290,770	2	-	-	-	109
Foxconn Technology CZ S.R.O.	Foxconn CZ S.R.O.	Subsidiary	182,301	4	34	Subsequent Collection	-	-
Foxconn Technology CZ S.R.O.	Ingrasys (Singapore) Pte. Ltd.	Subsidiary	252,030	4	-	-	-	-
Huaian Fulitong Trading Co., Ltd.	Tekcon Huizhou Electronics Co., Ltd.	Affiliate	262,096	1	123,300	Subsequent Collection	10,111	98
PCE Technology de Juarez S.A. de C.V.	eCMMS Precision Singapore Pte. Ltd.	Subsidiary	263,792	1	-	-	-	-
PCE Technology de Juarez S.A. de C.V.	Cloud Network Technology Singapore Pte. Ltd.	Subsidiary	640,185	1	-	-	-	-
Futaihua Industrial (Shenzhen) Co., Ltd.	Shenzhen Fu Tai Hong Precision Industry Co., Ltd.	Subsidiary	199,036	1	11,030	Subsequent Collection	169,990	-
Futaihua Industrial (Shenzhen) Co., Ltd.	Hengyang Futaihong Precision Industry Co., Ltd.	Subsidiary	211,236	-	-	-	-	-
Futaihua Industrial (Shenzhen) Co., Ltd.	Hongfujin Precision Industry (Shenzhen) Co., Ltd.	Subsidiary	160,667	1	109,368	Subsequent Collection	155,854	-
Futaihua Industrial (Shenzhen) Co., Ltd.	Fu Ding Precision Component (Shenzhen) Co., Ltd.	Subsidiary	248,501	1	1,169	Subsequent Collection	143,800	-
Futaihua Industrial (Shenzhen) Co., Ltd.	Best Leap Enterprises Limited	Subsidiary	14,613,414	-	-	-	-	-
Futaihua Industrial (Shenzhen) Co., Ltd.	Foxconn Image & Printing Product Pte. Ltd.	Subsidiary	141,345,213	1	-	-	-	-

Table 6, Page 7 321

					Overdu	ue receivables	_ Amount collected	
G. IV		Relationship	Balance as at	Turnover			subsequent to the	Allowance for
Creditor Futaihua Industrial (Shenzhen)	Counterparty Hongfujin Precision Electronics	with the counterparty	December 31, 2020 \$ 270,438	rate 2 \$	Amount 7,322	Action taken	\$ 240,279.00	
Co., Ltd.	(Chengdu) Co., Ltd.	Subsidiary	\$ 270,438	2 \$	1,322	Subsequent Collection	\$ 240,279.00	Ф -
Futaihua Industrial (Shenzhen) Co., Ltd.	Simply Smart Limited	Subsidiary	10,093,819	1	-	-	-	-
Futaihua Industrial (Shenzhen) Co., Ltd.	Futaihua Precision Electronics (Jiyuan) Co., Ltd.	Subsidiary	233,023	1	225,222	Subsequent Collection	232,422	-
Futaihua Industrial (Shenzhen) Co., Ltd.	Shenzhenshi Yuzhan Precision Technology Co., Ltd.	Subsidiary	2,246,782	-	552,919	Subsequent Collection	1,064,823	-
Futaihua Industrial (Shenzhen) Co., Ltd.	Shanxi Yuding Precision Technology Co., Ltd.	Subsidiary	127,111	-	7,233	Subsequent Collection	120,234	-
Futaihua Industrial (Shenzhen) Co., Ltd.	Hongfu (Shenzhen) Equity Investment Fund Management Co., Ltd.	Subsidiary	444,169	-	-	-	-	-
Futaihua Industrial (Shenzhen) Co., Ltd.	G-Tech Optoelectronics Corporation	Affiliate	147,680	1	-	-	-	55
Futaihua Industrial (Shenzhen) Co., Ltd.	Nanjing Sharp Electronics Co., Ltd.	Affiliate	135,909	2	7,257	Subsequent Collection	24,834	51
Honfujin Precision Electronics (Chongqing) Co., Ltd.	Foxconn Image & Printing Product Pte. Ltd.	Subsidiary	434,693	8	11,769	Subsequent Collection	12,355	-
Honfujin Precision Electronics (Chongqing) Co., Ltd.	Fujun Precision Electronics (Chongqing) Co., Ltd.	Subsidiary	1,457,534	1	478,503	Subsequent Collection	478,503	-
Honfujin Precision Electronics (Chongqing) Co., Ltd.	Fusing International Inc.	Subsidiary	2,321,383	1	555,626	Subsequent Collection	584,048	-
Honfujin Precision Electronics (Chongqing) Co., Ltd.	Competition Team Ireland Limited	Subsidiary	1,972,090	3	-	-	-	-
Honfujin Precision Electronics (Chongqing) Co., Ltd.	Simply Smart Limited	Subsidiary	103,010	1	-	-	-	-
Honfujin Precision Electronics (Chongqing) Co., Ltd.	Innocom Technology (Chongqing) Co., Ltd.	Subsidiary	101,939	-	101,939	Subsequent Collection	-	-
Honfujin Precision Electronics (Chongqing) Co., Ltd.	Foxconn Japan Co., Limited	Subsidiary	110,488	1	-	-	-	-
Foxconn Precision Electronics (YanTai) Co., Ltd.	Futaijing Precision Electrons (Yantai) Co., Ltd.	Subsidiary	664,140	1	-	-	-	-
Foxconn Precision Electronics (YanTai) Co., Ltd.	Hongfujin Precision Electronics (Yantai) Co., Ltd.	Subsidiary	177,485	1	101	Subsequent Collection	137,256	-
Hongfujin Precision Electronics (Tianjin) Co., Ltd.	Ingrasys Technology Co., Ltd.	Subsidiary	140,597	6	4,701	Subsequent Collection	-	-
Hongfujin Precision Electronics (Tianjin) Co., Ltd.	Ingrasys Technology USA Inc.	Subsidiary	425,001	3	65,135	Subsequent Collection	-	-
Hongfujin Precision Electronics (Tianjin) Co., Ltd.	Profit New Limited	Subsidiary	27,172,088	3	567,329	Subsequent Collection	-	-

Table 6, Page 8 322

	Overdue receivables		Amount collected					
Creditor	Counterparty	Relationship with the counterparty	Balance as at December 31, 2020	Turnover	A	A -4' 4-1	subsequent to the balance sheet date	Allowance for
Hongfujin Precision Electronics (Tianjin) Co., Ltd.	Ingrasys (Singapore) Pte. Ltd.	Subsidiary	\$ 5,580,075	rate 4 \$	Amount 3,746	Action taken Subsequent Collection	\$ -	\$ -
Hongfujin Precision Electronics (Tianjin) Co., Ltd.	Cloud Network Technology Singapore Pte. Ltd.	Subsidiary	134,916	3	3,896	Subsequent Collection	-	-
Hongfujin Precision Electronics (Chengdu) Co., Ltd.	Futaihua Industrial (Shenzhen) Co., Ltd.	Subsidiary	266,726	1	1,338	Subsequent Collection	201,679	-
Hongfujin Precision Electronics (Chengdu) Co., Ltd.	Falcon Precision Trading Pte. Ltd.	Subsidiary	220,682,488	1	104,065,498	Subsequent Collection	195,912,096	-
Futaihua Precision Electronics (Chengdu) Co., Ltd.	Hongfujin Precision Electronics (Chengdu) Co., Ltd.	Subsidiary	157,769	1	19,118	Subsequent Collection	20,256	-
Futaihua Precision Electronics (Chengdu) Co., Ltd.	Shenzhenshi Yuzhan Precision Technology Co., Ltd.	Subsidiary	113,992	-	39,806	Subsequent Collection	8,085	-
Fuding (Zhengzhou) Precision Industry Co., Ltd.	Foxconn Interconnect Technology Limited	Subsidiary	294,708	5	-	-	-	-
Fuding (Zhengzhou) Precision Industry Co., Ltd.	Henan Yuzhan Precision Technology Co., Ltd.	Subsidiary	209,482	4	31,831	Subsequent Collection	100,078	-
Yantai Fuhuada Precision Electronics Co., Ltd.	Chongqing Fuyusheng Electronics Technology Co., Ltd.	Subsidiary	267,861	-	267,861	Subsequent Collection	-	-
Yantai Fuhuada Precision Electronics Co., Ltd.	Sharp Universal Technology (Shenzhen) Co., Ltd.	Affiliate	117,862	1	-	-	-	44
AnPinDa Precision Industry (Huizhou) Co., Ltd.	Hongfujin Precision Electronics (Chengdu) Co., Ltd.	Subsidiary	278,193	1	-	-	-	-
Jusda Supply Chain Management International Co., Ltd.	Jusda Energy Technology (Shanghai) Co., Ltd.	Subsidiary	152,304	-	152,304	Subsequent Collection	-	-
System Integration Electronics (Hangzhou) Co., Ltd.	System Integration (Haining) Electronics Co., Ltd.	Subsidiary	786,546	10	-	-	-	-
Nanning Fugui Precision Industrial Co., Ltd.	Mega Well Limited	Subsidiary	27,510,904	2	10,777,769	Subsequent Collection	15,649,897	-
Futaihua Precision Electronics (Zhenzhou) Co., Ltd.	Cloud Network Technology (Samoa) Limited	Subsidiary	1,481,952	2	1,481,952	Subsequent Collection	-	-
Futaihua Precision Electronics (Zhenzhou) Co., Ltd.	IPL International Limited	Subsidiary	14,280,151	4	11,269,567	Subsequent Collection	2,251,259	-
Hongfujin Precision Electronics (Zhenzhou) Co., Ltd.	Foxconn Precision Electronics (Taiyuan) Co., Ltd.	Subsidiary	6,551,636	1	945,599	Subsequent Collection	52,311	-
Hongfujin Precision Electronics (Zhenzhou) Co., Ltd.	Henan Yuzhan Precision Technology Co., Ltd.	Subsidiary	258,651	-	9	Subsequent Collection	9	-
Hongfujin Precision Electronics (Zhenzhou) Co., Ltd.	Foxconn Singapore Pte. Ltd.	Subsidiary	519,791,184	1	-	-	-	-
Hongfujin Precision Electronics (Zhenzhou) Co., Ltd.	Foxconn Brasil Industria e Comercio Ltda.	Subsidiary	2,725,525	1	939,713	Subsequent Collection	-	-

Table 6, Page 9 323

					Overdu	ıe receivables	Amount collected	
Creditor	Counterparty	Relationship with the counterparty	Balance as at December 31, 2020	Turnover rate	A 4	Action taken	subsequent to the balance sheet date	Allowance for
Hongfujin Precision Electronics (Zhenzhou) Co., Ltd.	Foxconn Hon Hai Technology India Mega Development	Subsidiary	\$ 391,530	- \$	Amount 64,416	Subsequent Collection	\$ 30,039.00	. ———
Profit New Limited	Ingrasys Technology Co., Ltd.	Subsidiary	22,591,004	2	-	-	-	-
Profit New Limited	Hongfujin Precision Electronics (Tianjin) Co., Ltd.	Subsidiary	6,367,459	2	-	-	-	-
Profit New Limited	Shenzhen Fugui Precision Industrial Co., Ltd.	Subsidiary	614,488	-	-	-	-	-
Profit New Limited	Cloud Network Technology Singapore Pte. Ltd.	Subsidiary	13,498,983	4	-	-	-	-
Mega Well Limited	Cloud Network Technology Singapore Pte. Ltd.	Subsidiary	73,605,543	2	-	-	-	-
Fast Victor Limited	Foxconn Precision Electronics (Taiyuan) Co., Ltd.	Subsidiary	381,171	2	-	-	-	-
Fast Victor Limited	Hon Fujin Precision Industry (Taiyuan) Co., Ltd.	Affiliate	4,250,224	1	-	-	-	1,594
Competition Team Ireland Limited	Foxconn European Manufacturing Services S.R.O.	Subsidiary	480,559	1	273,846	Subsequent Collection	462,689	-
Competition Team Ireland Limited	Honfujin Precision Electronics (Chongqing) Co., Ltd.	Subsidiary	549,645	4	166,621	Subsequent Collection	549,645	-
Competition Team Ireland Limited	Chongqing Jingmei Precision Electronic Co., Ltd.	Subsidiary	132,868	1	-	-	-	-
Foxconn Precision Electronics (Taiyuan) Co., Ltd.	Fast Victor Limited	Subsidiary	139,233,430	1	-	-	-	-
Foxconn Precision Electronics (Taiyuan) Co., Ltd.	Foxconn Brasil Industria e Comercio Ltda.	Subsidiary	1,696,219	1	178,799	Subsequent Collection	178,799	-
Simply Smart Limited	FIH (Hong Kong) Limited	Subsidiary	115,267	2	-	-	-	-
Simply Smart Limited	Foxconn (Far East) Limited	Subsidiary	415,071	1	391,314	Subsequent Collection	-	-
Simply Smart Limited	Futaihua Industrial (Shenzhen) Co., Ltd.	Subsidiary	10,117,620	1	-	-	-	-
Scientific-Atlanta de Mexico S. de R. L. de C. V.	Cloud Network Technology Singapore Pte. Ltd.	Subsidiary	209,900	8	-	-	-	-
Futaihua Precision Electronics (Jiyuan) Co., Ltd.	Jincheng Futaihua Precision Electronic Co., Ltd.	Subsidiary	106,765	1	-	-	-	-
Futaihua Precision Electronics (Jiyuan) Co., Ltd.	Shenzhenshi Yuzhan Precision Technology Co., Ltd.	Subsidiary	129,167	3	24,064	Subsequent Collection	-	-
Futaihua Precision Electronics (Jiyuan) Co., Ltd.	Cloud Network Technology (Samoa) Limited	Subsidiary	1,974,364	2	1,030,403	Subsequent Collection	-	-
Futaihua Precision Electronics (Jiyuan) Co., Ltd.	IPL International Limited	Subsidiary	20,456,185	2	-	-	-	-

Table 6, Page 10 324

				-	Overdu	ue receivables	Amount collected	
Creditor	Countomoute	Relationship	Balance as at December 31, 2020	Turnover		A 1	subsequent to the balance sheet date	Allowance for doubtful accounts
Futaihua Precision Electronics (Jiyuan) Co., Ltd.	Counterparty  Wuhan Yuzhan Precision Technology Co., Ltd.	Subsidiary	\$ 538,343	rate 1	\$ -	Action taken	\$ -	\$ -
Gold Charm Limited	Simply Smart Limited	Subsidiary	213,473	1	-	-	-	-
Hongfujin Precision Electrons (Hengyang) Co., Ltd.	FIH (Hong Kong) Limited	Subsidiary	375,830	-	188,349	Subsequent Collection	108,139	-
Hongfujin Precision Electrons (Hengyang) Co., Ltd.	Henan Yuzhan Precision Technology Co., Ltd.	Subsidiary	102,127	1	-	-	-	-
Hongfujin Precision Electrons (Hengyang) Co., Ltd.	Shenzhenshi Yuzhan Precision Technology Co., Ltd.	Subsidiary	409,511	1	49,650	Subsequent Collection	247,769	-
Foxconn Interconnect Technology Limited	Hongfujin Precision Industry (Shenzhen) Co., Ltd.	Subsidiary	103,116	1	26,632	Subsequent Collection	149	-
Foxconn Interconnect Technology Limited	Fu Ding Precision Component (Shenzhen) Co., Ltd.	Subsidiary	635,568	7	229,704	Subsequent Collection	-	-
Foxconn Interconnect Technology Limited	Foxconn (KunShan) Computer Connector Co., Ltd.	Subsidiary	730,866	3	-	-	-	-
Foxconn Interconnect Technology Limited	Hongfujin Precision Industry (Wuhan) Co., Ltd.	Subsidiary	272,898	4	-	-	-	-
Foxconn Interconnect Technology Limited	Hongfujin Precision Electronics (Yantai) Co., Ltd.	Subsidiary	130,073	3	485	Subsequent Collection	-	-
Foxconn Interconnect Technology Limited	Huaian Fulitong Trading Co., Ltd.	Subsidiary	206,558	6	58,547	Subsequent Collection	122,961	-
Foxconn Interconnect Technology Limited	Futaihua Industrial (Shenzhen) Co., Ltd.	Subsidiary	134,303	2	4,139	Subsequent Collection	28,662	-
Foxconn Interconnect Technology Limited	Hongfujin Precision Electronics (Tianjin) Co., Ltd.	Subsidiary	276,931	5	764	Subsequent Collection	84,545	-
Foxconn Interconnect Technology Limited	Foxconn Interconnect Technology Singapore Pte. Ltd.	Subsidiary	299,185	4	4,765	Subsequent Collection	-	-
Foxconn Interconnect Technology Limited	New Beyond Maximum Industrial Limited	Subsidiary	8,197,456	2	-	-	-	-
Foxconn Interconnect Technology Limited	FIT Electronics, Inc.	Subsidiary	1,710,879	3	730,997	Subsequent Collection	546,784	-
Foxconn Interconnect Technology Limited	New Wing Interconnect Technology (Bac Giang) Limited	Subsidiary	2,029,156	4	173,046	Subsequent Collection	581,621	-
Foxconn Interconnect Technology Limited	Shenzhen Fugui Precision Industrial Co., Ltd.	Subsidiary	141,638	5	920	Subsequent Collection	76,321	-
Foxconn Interconnect Technology Limited	Belkin International, Inc.	Subsidiary	2,062,051	2	541,921	Subsequent Collection	158,769	-
Foxconn Interconnect Technology Limited	Pan-International Industrial Corp.	Affiliate	486,629	3	-	-	-	182
Foxconn Interconnect Technology Limited	Tekcon Electronics Corp.	Affiliate	218,532	1	74,577	Subsequent Collection	25,315	82

Table 6, Page 11 325

					Overdu	ue receivables	_ Amount collected	
Creditor	Counterparty	Relationship with the counterparty	Balance as at December 31, 2020	Turnover rate	Amount	Action taken	subsequent to the balance sheet date	Allowance for
Foxconn Interconnect Technology Limited	Avary Holding (Shenzhen) Co., Ltd.	Affiliate	\$ 380,507	3 \$	1,478	Subsequent Collection	\$ 135,733	
Foxconn Interconnect Technology Limited	Cheng Uei Precision Industry Co., Ltd.	Affiliate	544,617	7	-	-	-	204
New Beyond Maximum Industrial Limited	Fu Ding Precision Component (Shenzhen) Co., Ltd.	Subsidiary	873,922	2	-	-	-	-
New Beyond Maximum Industrial Limited	Foxconn (KunShan) Computer Connector Co., Ltd.	Subsidiary	4,817,614	2	-	-	-	-
Jusda International Limited	Ingrasys Technology Co., Ltd.	Subsidiary	274,872	1	-	-	-	-
Jusda International Limited	Jusda Supply Chain Management International Co., Ltd.	Subsidiary	183,778	1	-	-	-	-
Jusda International Limited	Sharp Jusda Logistics Corp.	Subsidiary	600,617	1	-	-	-	-
Jusda International Limited	Cloud Network Technology Singapore Pte. Ltd.	Subsidiary	273,493	1	-	-	-	-
Jusda International Limited	Jusda Supply Chain Management Corporation	Subsidiary	167,359	-	-	-	-	-
Jusda International Limited	Innolux Corporation	Other related party	121,422	2	-	-	-	46
Big Innovation Holdings Limited	Falcon Precision Trading Limited	Subsidiary	188,055	1	-	-	-	-
Kunshan Fuchengke Precision Electronical Co., Ltd.	Hongfujin Precision Electronics (Yantai) Co., Ltd.	Subsidiary	543,116	1	-	-	-	-
Fushirui Zhengzhou Precision Industry Co., Ltd.	Henan Yuzhan Precision Technology Co., Ltd.	Subsidiary	173,432	-	-	-	-	-
Fushirui Zhengzhou Precision Industry Co., Ltd.	Shenzhenshi Yuzhan Precision Technology Co., Ltd.	Subsidiary	169,688	1	-	-	-	-
Fushirui Zhengzhou Precision Industry Co., Ltd.	IPL International Limited	Subsidiary	128,593	-	-	-	-	-
Hongfuzhun Precision Shenzhen Co., Ltd.	Shenzhenshi Yuzhan Precision Technology Co., Ltd.	Subsidiary	449,833	-	16,349	Subsequent Collection	153,477	-
Hongfuzhun Precision Shenzhen Co., Ltd.	IPL International Limited	Subsidiary	415,640	-	95,953	Subsequent Collection	175,333	-
eCMMS Precision Singapore Pte. Ltd.	Competition Team Technologies USA Inc.	Subsidiary	9,899,413	1	-	-	-	-
eCMMS Precision Singapore Pte. Ltd.	Competition Team Technologies Mexico S.A. De C.V.	Subsidiary	209,858	-	125,379	Subsequent Collection	103,409	-
eCMMS Precision Singapore Pte. Ltd.	Cloud Network Technology Singapore Pte. Ltd.	Subsidiary	2,645,590	-	-	-	-	-
eCMMS Precision Singapore Pte. Ltd.	Sharp Corporation Mexico, S.A. de C.V.	Affiliate	280,856	1	109,833	Subsequent Collection	208,230	105

Table 6, Page 12 326

					Overdu	ue receivables	Amount collected	
Creditor	Commission	Relationship	Balance as at	Turnover			subsequent to the	Allowance for
Creator  Chengdu Zhunren Technology Co., Ltd.	Counterparty  Hongfujin Precision Electronics (Chengdu) Co., Ltd.	with the counterparty Subsidiary	December 31, 2020 \$ 141,006	7 rate 3 \$	Amount 38,740	Action taken Subsequent Collection	\$ -	doubtful accounts  \$ -
Jinchen Hongren Technology Co., Ltd.	Shenzhen Jingjiang Yunchuang Technology Co., Ltd.	Subsidiary	217,763	2	-	-	-	-
HongQing Precision machine Co., Ltd	Hong-Qi Mechatronics (Anhui) Co., Ltd.	Subsidiary	155,840	-	155,391	Subsequent Collection	-	-
New Wing Interconnect Technology (Bac Giang) Limited	Foxconn Interconnect Technology Limited	Subsidiary	6,081,271	6	-	-	-	-
First Special Material (Shenzhen) Limited	LanKao Yude Environment Material Technology Inc.	Subsidiary	117,518	-	-	-	-	-
Ingrasys (Singapore) Pte. Ltd.	Ingrasys Technology Co., Ltd.	Subsidiary	1,485,383	4	-	-	-	-
Ingrasys (Singapore) Pte. Ltd.	Ingrasys Technology USA Inc.	Subsidiary	17,109,444	5	-	-	-	-
Ingrasys (Singapore) Pte. Ltd.	Foxconn Technology CZ S.R.O.	Subsidiary	731,547	3	-	-	-	-
Ingrasys (Singapore) Pte. Ltd.	Ingrasys Technology Korea, Inc.	Subsidiary	737,676	3	-	-	-	-
Ingrasys (Singapore) Pte. Ltd.	Cloud Network Technology Singapore Pte. Ltd.	Subsidiary	115,801	10	-	-	-	-
Ingrasys (Singapore) Pte. Ltd.	Yuzhang Precision Technology Japan Co., Ltd.	Subsidiary	1,158,614	7	-	-	-	-
Ingrasys (Singapore) Pte. Ltd.	Cloud Network Technology Kft.	Subsidiary	367,363	6	-	-	-	-
Ingrasys (Singapore) Pte. Ltd.	Foxconn Brasil Industria e Comercio Ltda.	Subsidiary	492,608	3	-	-	-	-
Foxconn Industrial Internet Co., Ltd.	Shenzhenshi Yuzhan Precision Technology Co., Ltd.	Subsidiary	112,443	2	-	-	-	-
Foxconn OE Technologies Singapore Pte. Ltd.	Foxconn OE Technologies Inc.	Subsidiary	397,702	3	95,982	Subsequent Collection	76,624	-
Hongfujin Precision Electronics (Guiyang) Co., Ltd.	Cloud Network Technology Singapore Pte. Ltd.	Subsidiary	494,758	5	-	-	-	-
Henan Yuzhan Precision Technology Co., Ltd.	Futaihua Precision Electronics (Zhenzhou) Co., Ltd.	Subsidiary	349,070	5	-	-	-	-
Henan Yuzhan Precision Technology Co., Ltd.	Shenzhenshi Yuzhan Precision Technology Co., Ltd.	Subsidiary	2,904,640	2	10	Subsequent Collection	517,525	-
Henan Yuzhan Precision Technology Co., Ltd.	IPL International Limited	Subsidiary	45,515,377	2	3,374,377	Subsequent Collection	8,779,719	-
Jincheng Futaihua Precision Electronic Co., Ltd.	Futaihua Precision Electronics (Zhenzhou) Co., Ltd.	Subsidiary	226,711	2	63,948	Subsequent Collection	12,723	-
Jincheng Futaihua Precision Electronic Co., Ltd.	Cloud Network Technology (Samoa) Limited	Subsidiary	1,862,634	5	-	-	-	-
Jincheng Futaihua Precision Electronic Co., Ltd.	IPL International Limited	Subsidiary	10,690,632	2	931,994	Subsequent Collection	472,228	-

					Overdu	ue receivables	Amount collected	
Creditor	Counterparty	Relationship with the counterparty	Balance as at December 31, 2020	Turnover rate	Amount	Action taken	subsequent to the balance sheet date	Allowance for
Lankao Yufu Precision Technology Co., Ltd.	Futaihua Precision Electronics (Jiyuan) Co., Ltd.	Subsidiary	\$ 147,863	- \$	Amount -	-	\$ -	\$ -
Lankao Yufu Precision Technology Co., Ltd.	Foxconn Singapore Pte. Ltd.	Subsidiary	1,088,832	1	-	-	-	-
LanKao Yude Environment Material Technology Inc.	Shenzhenshi Yuzhan Precision Technology Co., Ltd.	Subsidiary	105,584	1	-	-	-	-
Shenzhenshi Yuzhan Precision Technology Co., Ltd.	Shenzhen Fu Tai Hong Precision Industry Co., Ltd.	Subsidiary	136,285	9	115,070	Subsequent Collection	115,070	-
Shenzhenshi Yuzhan Precision Technology Co., Ltd.	Fujin Precision Industrial (Jincheng) Co., Ltd.	Subsidiary	363,142	2	-	-	-	-
Shenzhenshi Yuzhan Precision Technology Co., Ltd.	Shenzhen Fertile Plan International Logistics Co., Ltd.	Subsidiary	100,885	7	25,875	Subsequent Collection	25,875	-
Shenzhenshi Yuzhan Precision Technology Co., Ltd.	Futaihua Precision Electronics (Zhenzhou) Co., Ltd.	Subsidiary	967,636	2	463,821	Subsequent Collection	320,255	-
Shenzhenshi Yuzhan Precision Technology Co., Ltd.	Futaihua Precision Electronics (Jiyuan) Co., Ltd.	Subsidiary	1,636,082	1	1,551,513	Subsequent Collection	1,486,728	-
Shenzhenshi Yuzhan Precision Technology Co., Ltd.	Henan Yuzhan Precision Technology Co., Ltd.	Subsidiary	1,931,985	2	151,703	Subsequent Collection	151,610	-
Shenzhenshi Yuzhan Precision Technology Co., Ltd.	Jincheng Futaihua Precision Electronic Co., Ltd.	Subsidiary	1,970,100	1	1,018,135	Subsequent Collection	156,324	-
Shenzhenshi Yuzhan Precision Technology Co., Ltd.	Cloud Network Technology (Samoa) Limited	Subsidiary	31,829,797	1	24,578,019	Subsequent Collection	426,927	-
Shenzhenshi Yuzhan Precision Technology Co., Ltd.	Shanxi Yuding Precision Technology Co., Ltd.	Subsidiary	3,760,637	2	3,669,900	Subsequent Collection	1,798,521	-
Shenzhenshi Yuzhan Precision Technology Co., Ltd.	IPL International Limited	Subsidiary	118,138,817	2	38,218,935	Subsequent Collection	11,666,728	-
Shenzhenshi Yuzhan Precision Technology Co., Ltd.	Wuhan Yuzhan Precision Technology Co., Ltd.	Subsidiary	827,149	1	5	Subsequent Collection	5	-
Shenzhenshi Yuzhan Precision Technology Co., Ltd.	Hebi Yuzhan Precision Technology Co., Ltd.	Subsidiary	406,891	1	55	Subsequent Collection	55	-
Shenzhenshi Yuzhan Precision Technology Co., Ltd.	Hengyang Yuzhan Precision Technology Co.,Ltd	Subsidiary	166,252	2	162,156	Subsequent Collection	892	-
Shenzhenshi Yuzhan Precision Technology Co., Ltd.	Hon Fujin Precision Industry (Taiyuan) Co., Ltd.	Affiliate	1,114,914	1	261	Subsequent Collection	261	418
Fuzhun Precision Tooling (Jiashan) Co., Ltd.	Fuding Electronic Technology (Jiashan) Co., Ltd.	Subsidiary	886,749	1	913,279	Subsequent Collection	630,878	-
Nanjing Hongfusharp Precision Electronics Co., Ltd.	Nanjing Sharp Electronics Co., Ltd.	Affiliate	211,918	-	-	-	-	79
Sharp Jusda Logistics Corp.	Sharp Corporation	Affiliate	811,274	2	1,073	Subsequent Collection	1,056	304
Sharp Jusda Logistics Corp.	Sharp Marketing Japan Corporation	Affiliate	329,563	3	454	Subsequent Collection	454	124

Table 6, Page 14 328

				_	Overdu	ue receivables	_ Amount collected	
Creditor	Counterparty	Relationship with the counterparty	Balance as at December 31, 2020	Turnover rate	Amount	Action taken	subsequent to the balance sheet date	Allowance for
Chongqing Fugui Electronics Co., Ltd.	Mega Well Limited	Subsidiary	\$ 1,088,799	8 \$	-	-	\$ -	\$ -
Shenzhen Fugui Precision Industrial Co., Ltd.	Hongfujin Precision Electronics (Tianjin) Co., Ltd.	Subsidiary	251,207	2	44,550	Subsequent Collection	44,550	-
Shenzhen Fugui Precision Industrial Co., Ltd.	Nanning Fugui Precision Industrial Co., Ltd.	Subsidiary	609,667	2	-	-	-	-
Shenzhen Fugui Precision Industrial Co., Ltd.	Hongfujin Precision Electronics (Zhengzhou) Co., Ltd.	Subsidiary	101,710	2	-	-	-	-
Shenzhen Fugui Precision Industrial Co., Ltd.	Profit New Limited	Subsidiary	9,454,498	2	654,649	Subsequent Collection	-	-
Shenzhen Fugui Precision Industrial Co., Ltd.	Mega Well Limited	Subsidiary	45,579,915	2	7,447,240	Subsequent Collection	7,221,362	-
Cloud Network Technology Singapore Pte. Ltd.	Ingrasys Technology USA Inc.	Subsidiary	1,121,402	2	699,271	Subsequent Collection	-	-
Cloud Network Technology Singapore Pte. Ltd.	Foxconn CZ S.R.O.	Subsidiary	9,284,326	2	889,086	Subsequent Collection	-	-
Cloud Network Technology Singapore Pte. Ltd.	Funing Precision Component Co., Ltd.	Subsidiary	6,319,921	5	463,510	Subsequent Collection	-	-
Cloud Network Technology Singapore Pte. Ltd.	Hongfujin Precision Electronics (Yantai) Co., Ltd.	Subsidiary	288,234	5	-	-	-	-
Cloud Network Technology Singapore Pte. Ltd.	Hongfujin Precision Electronics (Tianjin) Co., Ltd.	Subsidiary	17,495,842	3	9,246,636	Subsequent Collection	-	-
Cloud Network Technology Singapore Pte. Ltd.	Nanning Fugui Precision Industrial Co., Ltd.	Subsidiary	1,142,396	7	160,580	Subsequent Collection	-	-
Cloud Network Technology Singapore Pte. Ltd.	Mega Well Limited	Subsidiary	182,472	8	35,138	Subsequent Collection	-	-
Cloud Network Technology Singapore Pte. Ltd.	Ingrasys (Singapore) Pte. Ltd.	Subsidiary	9,469,308	3	8,975,781	Subsequent Collection	-	-
Cloud Network Technology Singapore Pte. Ltd.	Hongfujin Precision Electronics (Guiyang) Co., Ltd.	Subsidiary	234,540	4	234,540	Subsequent Collection	-	-
Cloud Network Technology Singapore Pte. Ltd.	Shenzhen Fugui Precision Industrial Co., Ltd.	Subsidiary	840,772	6	-	-	-	-
Cloud Network Technology Singapore Pte. Ltd.	Cloud Network Technology USA Inc.	Subsidiary	15,518,226	2	56,658	Subsequent Collection	-	-
Cloud Network Technology Singapore Pte. Ltd.	IPL International Limited	Subsidiary	180,723	2	-	-	-	-
Cloud Network Technology Singapore Pte. Ltd.	Fuyu Precision Component Co., Ltd.	Subsidiary	513,167	2	-	-	-	-
Cloud Network Technology Singapore Pte. Ltd.	Fuhong Precision Component (Bac Giang) Limited	Subsidiary	4,936,697	8	1,939,884	Subsequent Collection	-	-

Table 6, Page 15 329

				_	Overdu	ie receivables	_ Amount collected	
		Relationship	Balance as at	Turnover			subsequent to the	Allowance for
Creditor	Counterparty	with the counterparty	December 31, 2020	rate	Amount	Action taken	balance sheet date	
Cloud Network Technology Singapore Pte. Ltd.	Sharp Corporation	Affiliate	\$ 154,134	10 5	-	-	\$ -	\$ 58
Cloud Network Technology Kft.	Ingrasys (Singapore) Pte. Ltd.	Subsidiary	285,877	8	-	-	-	-
Cloud Network Technology (Samoa) Limited	Foxconn Precision International Limited	Subsidiary	36,937,393	2	-	-	-	-
Shanxi Yuding Precision Technology Co., Ltd.	Jincheng Futaihua Precision Electronic Co., Ltd.	Subsidiary	4,746,462	2	-	-	-	-
Shanxi Yuding Precision Technology Co., Ltd.	Shenzhenshi Yuzhan Precision Technology Co., Ltd.	Subsidiary	317,845	2	-	-	-	-
Shanxi Yuding Precision Technology Co., Ltd.	IPL International Limited	Subsidiary	9,880,211	3	-	-	-	-
Shanxi Yuding Precision Technology Co., Ltd.	Hon Fujin Precision Industry (Taiyuan) Co., Ltd.	Affiliate	121,636	4	-	-	-	46
Cloud Network Technology USA Inc.	Cloud Network Technology Singapore Pte. Ltd.	Subsidiary	2,144,813	4	958,673	Subsequent Collection	-	-
IPL International Limited	Futaihua Precision Electronics (Jiyuan) Co., Ltd.	Subsidiary	369,154	2	-	-	-	-
IPL International Limited	Henan Yuzhan Precision Technology Co., Ltd.	Subsidiary	143,124	10	-	-	-	-
IPL International Limited	Jincheng Futaihua Precision Electronic Co., Ltd.	Subsidiary	205,568	3	-	-	-	-
IPL International Limited	Foxconn Precision International Limited	Subsidiary	168,862,290	3	-	-	-	-
IPL International Limited	Shenzhenshi Yuzhan Precision Technology Co., Ltd.	Subsidiary	189,749	1	-	-	-	-
IPL International Limited	Shanxi Yuding Precision Technology Co., Ltd.	Subsidiary	304,122	2	-	-	-	-
Jusda Supply Chain Management Corporation	Jusda International Limited	Subsidiary	127,242	-	-	-	-	-
Fu Sheng Optoelectronics Technology (Kunshan) Co., Ltd	Foxconn Interconnect Technology Limited	Subsidiary	128,758	7	-	-	-	-
Hon Fu Cheng Precision Electronics (Chengdu) Co., Ltd.	Falcon Precision Trading Pte. Ltd.	Subsidiary	42,390,872	1	-	-	-	-
Fortunebay Technology Pte Ltd.	FIH (Hong Kong) Limited	Subsidiary	363,141	1	-	-	-	-
Fortunebay Technology Pte Ltd.	Futaihua Industrial (Shenzhen) Co., Ltd.	Subsidiary	381,554	2	-	-	-	-
Fortunebay Technology Pte Ltd.	Hongfujin Precision Electronics (Chengdu) Co., Ltd.	Subsidiary	629,555	3	-	-	-	-
Fortunebay Technology Pte Ltd.	Nanning Fugui Precision Industrial Co., Ltd.	Subsidiary	110,580	1	-	-	-	-

Table 6, Page 16 330

				_	Overdu	ne receivables		
Creditor	Counterparty	Relationship with the counterparty	Balance as at December 31, 2020	Turnover		A 22 - 2 1	subsequent to the balance sheet date	Allowance for doubtful accounts
Fortunebay Technology Pte Ltd.	Hongfujin Precision Electronics (Zhengzhou) Co., Ltd.	Subsidiary	\$ 1,675,658	rate 1	Amount \$ -	Action taken -	\$ -	\$ -
Fortunebay Technology Pte Ltd.	Foxconn Precision Electronics (Taiyuan) Co., Ltd.	Subsidiary	202,460	3	-	-	-	-
Fortunebay Technology Pte Ltd.	Shenzhen Fugui Precision Industrial Co., Ltd.	Subsidiary	101,013	1	-	-	-	-
Fortunebay Technology Pte Ltd.	Cloud Network Technology Singapore Pte. Ltd.	Subsidiary	249,350	1	-	-	-	-
Wuhan Yuzhan Precision Technology Co., Ltd.	Futaihua Precision Electronics (Jiyuan) Co., Ltd.	Subsidiary	2,165,329	3	993,138	Subsequent Collection	-	-
Wuhan Yuzhan Precision Technology Co., Ltd.	IPL International Limited	Subsidiary	128,021	2	-	-	-	-
Hebi Yuzhan Precision Technology Co., Ltd.	Futaihua Precision Electronics (Zhenzhou) Co., Ltd.	Subsidiary	190,681	4	-	-	-	-
Hebi Yuzhan Precision Technology Co., Ltd.	Futaihua Precision Electronics (Jiyuan) Co., Ltd.	Subsidiary	203,664	3	93,883	Subsequent Collection	93,686	-
Hebi Yuzhan Precision Technology Co., Ltd.	Henan Yuzhan Precision Technology Co., Ltd.	Subsidiary	1,010,625	2	9,209	Subsequent Collection	9,209	-
Hebi Yuzhan Precision Technology Co., Ltd.	Jincheng Futaihua Precision Electronic Co., Ltd.	Subsidiary	213,161	2	156,411	Subsequent Collection	61,406	-
Hebi Yuzhan Precision Technology Co., Ltd.	Shenzhenshi Yuzhan Precision Technology Co., Ltd.	Subsidiary	140,397	2	19,967	Subsequent Collection	19,967	-
Hebi Yuzhan Precision Technology Co., Ltd.	Hon Fujin Precision Industry (Taiyuan) Co., Ltd.	Affiliate	122,028	4	-	-	-	46
Shenzhen Jingjiang Yunchuang Technology Co., Ltd.	Shenzhen Fu Tai Hong Precision Industry Co., Ltd.	Subsidiary	117,742	3	-	-	-	-
Shenzhen Jingjiang Yunchuang Technology Co., Ltd.	Jinchen Hongren Technology Co., Ltd.	Subsidiary	183,370	3	-	-	-	-
Triple Win Technology (JinCheng) Co., Ltd.	Triple Win Technology (Shenzhen) Co., Ltd.	Subsidiary	132,243	3	-	-	-	-
Triple Win Technology (JinCheng) Co., Ltd.	Best Ever Industries Limited	Subsidiary	237,751	2	-	-	-	-
Bang Tai International Logistics Co., Ltd.	Jusda International Limited	Subsidiary	188,572	-	77	Subsequent Collection	744	-
FII USA Inc.	Ingrasys Technology USA Inc.	Subsidiary	264,973	2	264,973	Subsequent Collection	-	-
Hengyang Yuzhan Precision Technology Co.,Ltd	Henan Yuzhan Precision Technology Co., Ltd.	Subsidiary	250,246	2	-	-	-	-
Hengyang Yuzhan Precision Technology Co.,Ltd	Shenzhenshi Yuzhan Precision Technology Co., Ltd.	Subsidiary	325,982	2	574	Subsequent Collection	574	-
NSG Technology Inc.	Cloud Network Technology USA Inc.	Subsidiary	348,505	4	-	-	-	-

Table 6, Page 17 331

					Overdue receivables		Amount collected				
		Relationship	Ba	alance as at	Turnover			subs	equent to the	Allowance for	
Creditor	Counterparty	with the counterparty	December 31, 2020		rate	Amount	Action taken	balance sheet date		doubtful accounts	
Fuhong Precision Component (Bac Giang) Limited	Foxconn Interconnect Technology Limited	Subsidiary	\$	406,630	3 \$	298,412	Subsequent Collection	\$	59,544	\$ -	
Fuhong Precision Component (Bac Giang) Limited	Cloud Network Technology Singapore Pte. Ltd.	Subsidiary		9,903,744	6	1,750,128	Subsequent Collection		1,309,295	-	
Jusda International Supply Chain Management (Vietnam) Company Limited	Funing Precision Component Co., Ltd.	Subsidiary		130,391	1	-	-		-	-	

Note: Receivables from purchases of materials on behalf of the counterparty.

## Hon Hai Precision Industry Co., Ltd. and Subsidiaries Significant inter-company transactions during the reporting period For the year ended December 31, 2020

Table 7

Expressed in thousands of TWD (Except as otherwise indicated)

						Transaction	
Number			Relationship				Percentage of consolidated total operating
(Note 1)	Company name	Counterparty	(Note 2)	General ledger account	Amount	Transaction terms	revenues or total assets (Note 4)
0	Hon Hai Precision Industry Co., Ltd.	Foxconn (Far East) Limited and subsidiaries	Subsidiary	Accounts receivable	\$ 212,609,094	Note 3	6
0	Hon Hai Precision Industry Co., Ltd.	Foxconn (Far East) Limited and subsidiaries	Subsidiary	Other receivables	80,371,002	Note 3	2
0	Hon Hai Precision Industry Co., Ltd.	Hongfujin Precision Electronics (Zhenzhou) Co., Ltd.	Subsidiary	Other receivables	315,062,012	Note 3	9
0	Hon Hai Precision Industry Co., Ltd.	Futaihua Industrial (Shenzhen) Co., Ltd.	Subsidiary	Other receivables	123,416,745	Note 3	3
0	Hon Hai Precision Industry Co., Ltd.	Hongfujin Precision Electronics (Chengdu) Co., Ltd.	Subsidiary	Other receivables	164,757,798	Note 3	4
0	Hon Hai Precision Industry Co., Ltd.	Foxconn Precision Electronics (Taiyuan) Co., Ltd.	Subsidiary	Other receivables	121,703,410	Note 3	3
0	Hon Hai Precision Industry Co., Ltd.	Hongfujin Precision Electronics (Zhenzhou) Co., Ltd.	Subsidiary	Accounts receivable	182,896,630	Note 3	5
0	Hon Hai Precision Industry Co., Ltd.	Foxconn (Far East) Limited and subsidiaries	Subsidiary	Purchases	1,341,301,281	Note 3	25
0	Hon Hai Precision Industry Co., Ltd.	Foxconn (Far East) Limited and subsidiaries	Subsidiary	Accounts payable	485,919,793	Note 3	13
0	Hon Hai Precision Industry Co., Ltd.	Fast Victor Limited	Subsidiary	Purchases	244,876,314	Note 3	5
0	Hon Hai Precision Industry Co., Ltd.	Fast Victor Limited	Subsidiary	Accounts payable	142,103,340	Note 3	4
0	Hon Hai Precision Industry Co., Ltd.	Falcon Precision Trading Limited	Subsidiary	Purchases	163,042,265	Note 3	3
0	Hon Hai Precision Industry Co., Ltd.	Competition Team Technologies Limited	Subsidiary	Purchases	108,917,755	Note 3	2
0	Hon Hai Precision Industry Co., Ltd.	Best Leap Enterprises Limited	Subsidiary	Purchases	59,199,249	Note 3	1
0	Hon Hai Precision Industry Co., Ltd.	Foxconn European Manufacturing Services S.R.O.	Subsidiary	Purchases	56,538,012	Note 3	1
1	Funing Precision Component Co., Ltd.	Cloud Network Technology Singapore Pte. Ltd.	Subsidiary	Sales	64,705,866	Note 3	1
2	Futaihua Industrial (Shenzhen) Co., Ltd.	Foxconn Image & Printing Product Pte. Ltd.	Subsidiary	Accounts receivable	141,345,213	Note 3	4
2	Futaihua Industrial (Shenzhen) Co., Ltd.	Best Leap Enterprises Limited	Subsidiary	Sales	74,351,380	Note 3	1
2	Futaihua Industrial (Shenzhen) Co., Ltd.	Foxconn Image & Printing Product Pte. Ltd.	Subsidiary	Sales	317,067,631	Note 3	6
3	Hongfujin Precision Electronics (Tianjin) Co., Ltd.	Profit New Limited	Subsidiary	Sales	109,414,661	Note 3	2

						Transaction	
Number			Relationship				Percentage of consolidated total operating
(Note 1)	Company name	Counterparty	(Note 2)	General ledger account	 Amount	Transaction terms	revenues or total assets (Note 4)
4	Hongfujin Precision Electronics (Chengdu) Co., Ltd.	Falcon Precision Trading Pte. Ltd.	Subsidiary	Accounts receivable	\$ 220,682,488	Note 3	6
4	Hongfujin Precision Electronics (Chengdu) Co., Ltd.	Falcon Precision Trading Limited	Subsidiary	Sales	167,333,752	Note 3	3
4	Hongfujin Precision Electronics (Chengdu) Co., Ltd.	Falcon Precision Trading Pte. Ltd.	Subsidiary	Sales	523,291,141	Note 3	10
5	Nanning Fugui Precision Industrial Co., Ltd.	Mega Well Limited	Subsidiary	Sales	65,936,963	Note 3	1
6	Hongfujin Precision Electronics (Zhenzhou) Co., Ltd.	Foxconn Singapore Pte. Ltd.	Subsidiary	Accounts receivable	519,791,184	Note 3	14
6	Hongfujin Precision Electronics (Zhenzhou) Co., Ltd.	Competition Team Technologies Limited	Subsidiary	Sales	184,482,545	Note 3	3
6	Hongfujin Precision Electronics (Zhenzhou) Co., Ltd.	Foxconn Singapore Pte. Ltd.	Subsidiary	Sales	1,098,043,400	Note 3	20
7	Profit New Limited	Cloud Network Technology Singapore Pte. Ltd.	Subsidiary	Sales	54,247,417	Note 3	1
8	Mega Well Limited	Cloud Network Technology Singapore Pte. Ltd.	Subsidiary	Accounts receivable	73,605,543	Note 3	2
8	Mega Well Limited	Cloud Network Technology Singapore Pte. Ltd.	Subsidiary	Sales	181,156,056	Note 3	3
9	Foxconn Precision Electronics (Taiyuan) Co., Ltd.	Fast Victor Limited	Subsidiary	Accounts receivable	139,233,430	Note 3	4
9	Foxconn Precision Electronics (Taiyuan) Co., Ltd.	Fast Victor Limited	Subsidiary	Sales	315,839,440	Note 3	6
10	Ingrasys (Singapore) Pte. Ltd.	Ingrasys Technology USA Inc.	Subsidiary	Sales	71,618,500	Note 3	1
11	Henan Yuzhan Precision Technology Co., Ltd.	IPL International Limited	Subsidiary	Accounts receivable	45,515,377	Note 3	1
11	Henan Yuzhan Precision Technology Co., Ltd.	IPL International Limited	Subsidiary	Sales	94,534,161	Note 3	2
12	Shenzhenshi Yuzhan Precision Technology Co., Ltd.	IPL International Limited	Subsidiary	Accounts receivable	118,138,817	Note 3	3
12	Shenzhenshi Yuzhan Precision Technology Co., Ltd.	IPL International Limited	Subsidiary	Sales	178,305,468	Note 3	3
13	Shenzhen Fugui Precision Industrial Co., Ltd.	Mega Well Limited	Subsidiary	Accounts receivable	45,579,915	Note 3	1
13	Shenzhen Fugui Precision Industrial Co., Ltd.	Mega Well Limited	Subsidiary	Sales	103,840,345	Note 3	2
14	Cloud Network Technology Singapore Pte. Ltd.	Hongfujin Precision Electronics (Tianjin) Co., Ltd.	Subsidiary	Sales	56,695,905	Note 3	1
15	Cloud Network Technology (Samoa) Limited	Foxconn Precision International Limited	Subsidiary	Accounts receivable	36,937,393	Note 3	1
15	Cloud Network Technology (Samoa) Limited	Foxconn Precision International Limited	Subsidiary	Sales	65,256,338	Note 3	1
16	IPL International Limited	Foxconn Precision International Limited	Subsidiary	Accounts receivable	168,862,290	Note 3	5

Table 7, Page 2 334

Transaction

						Transaction	
Number			Relationship				Percentage of consolidated total operating
(Note 1)	Company name	Counterparty	(Note 2)	General ledger account	 Amount	Transaction terms	revenues or total assets (Note 4)
16	IPL International Limited	Foxconn Precision International Limited	Subsidiary	Sales	\$ 404,505,181	Note 3	8
17	Hon Fu Cheng Precision Electronics (Chengdu) Co., Ltd.	Falcon Precision Trading Pte. Ltd.	Subsidiary	Accounts receivable	42,390,872	Note 3	1
17	Hon Fu Cheng Precision Electronics (Chengdu) Co., Ltd.	Falcon Precision Trading Pte. Ltd.	Subsidiary	Sales	61,709,371	Note 3	1

- Note 1: The information of transactions between the Company and the consolidated subsidiaries should be noted in "Number" column.
  - (1) Number 0 represents the Company.
  - (2) The consolidated subsidiaries are numbered in order from number 1.
- Note 2: The transaction relationships with the counterparties are as follows:
  - (1) The Company to the consolidated subsidiary.
  - (2) The consolidated subsidiary to the Company.
  - (3) The consolidated subsidiary to another consolidated subsidiary.
- Note 3: The prices and terms to related parties were not significantly different from transactions with third parties, except for particular transactions with no similar transactions to compare with. For these transactions, the prices and terms were determined in accordance with mutual agreements.
- Note 4: In calculating the ratio, the transaction amount is divided by consolidated total assets for balance sheet accounts and is divided by consolidated total revenues for income statement accounts.
- Note 5: For balance sheet accounts, transactions exceeding 1% of the consolidated total assets should be disclosed; for income statement accounts, transactions exceeding 1% of the consolidated total revenue should be disclosed.

  All the transactions had been eliminated when preparing consolidated financial statements.
- Note 6: Part of above transactions with related parties were based on the financial statements of the company for the same period which were not audited by independent accountants.

Expressed in thousands of TWD (Except as otherwise indicated)

Initial investment amount	Shares held as at December 31, 2020
-	

											Investment income	
				Balance		Balance				Net profit (loss) of the investee for	(loss) recognised by the Company	
					31. as	s at December 31,		Ownership		the year ended	for the year ended	
Investor	Investee	Location	Main business activities	2020		2019	Number of shares	(%)	Book value	December 31, 2020	•	Footnote
Hon Hai Precision Industry Co., Ltd.	Foxconn (Far East) Limited	Cayman Islands	s Investment holding	\$ 230,694,8	43 \$	230,694,843	8,061,628,748	100 \$	1,242,109,242	\$ 55,175,150	\$ 55,379,703	Note 1
Hon Hai Precision Industry Co., Ltd.	Sharp Corporation	Japan	Manufacture and sale of digital intelligence appliances, communication systems, electronic equipment and display equipment and related parts	34,432,4	79	34,432,479	130,000,000	24	49,739,004	2,500,510	1,517,694	Note 6 \( 9
Hon Hai Precision Industry Co., Ltd.	eCMMS Precision Singapore Pte. Ltd.	Singapore	Manufacture and sale of computer and data processing equipment	12,799,0	149	18,520,849	343,010,000	100	13,921,576	70,678	70,678	
Hon Hai Precision Industry Co., Ltd.	Hyield Venture Capital Co., Ltd.	Taiwan	Investment holding	7,399,9	03	7,399,903	1,174,960,419	98	24,369,250	207,070	195,473	Note 1
Hon Hai Precision Industry Co., Ltd.	Bao Shin International Investment Co., Ltd.	Taiwan	Investment holding	2,998,5	000	2,998,500	1,128,730,000	100	18,687,591	809,993	809,993	
Hon Hai Precision Industry Co., Ltd.	Margini Holdings Limited	British Virgin Islands	Investment holding	8,907,8	95	8,907,895	275,980,200	100	17,654,483	80,303	80,303	Note 1
Hon Hai Precision Industry Co., Ltd.	Ambit International Ltd.	British Virgin Islands	Investment holding	2,393,9	65	1,788,146	74,572,281	100	47,110,538	7,796,973	7,796,973	
Hon Hai Precision Industry Co., Ltd.	Foxconn Holdings B.VNetherland	Netherlands	Investment holding	6,486,9	34	6,486,934	108,355,209	100	10,392,297	( 207,452)	( 207,443)	Note 1
Hon Hai Precision Industry Co., Ltd.	Fenix Industria De Eletronicos Ltda.	Brazil	Manufacture of computer wifi card and wifi module	539,4	-50	539,450	53,333,780	99	733,475	85,695	85,240	
Hon Hai Precision Industry Co., Ltd.	Foxconn Moebgindustria De Eletronicos Ltda-Brazil	Brazil	Products including FTV/DVR/Bluetooth module/set-top box and optical network terminals	348,9	77	348,977	24,315,201	100	239,291	( 2,892)	( 2,892)	
Hon Hai Precision Industry Co., Ltd.	Foxconn Technology Co., Ltd.	Taiwan	Design sales, and manufacturing of Mag/AI casing and mechanic parts	481,7	782	481,782	139,725,803	10	10,734,572	4,686,123	466,108	Note 1 · 2

					Balance	Balance		0 1:		Net profit (loss) of the investee for	(loss) recognised by the Company	
Investor	Investee	Location	Main business activities	as at	December 31, as 2020	2019	Number of shares	Ownership (%)	Book value	December 31, 2020 I	for the year ended December 31, 2020	Footnote
Hon Hai Precision Industry Co., Ltd.	Foxconn Holding Ltd.	British Virgin Islands	Investment holding	\$	46,728,413 \$		1,521,951,926	100 \$	57,113,648	\$ 7,127,091	\$ 7,127,091	Note 1
Hon Hai Precision Industry Co., Ltd.	Hon Yuan International Investment Co., Ltd.	Taiwan	Investment holding		1,611,500	1,611,500	341,678,900	100	4,383,636	186,890	186,787	Note 1
Hon Hai Precision Industry Co., Ltd.	Hon Chi International Investment Co., Ltd.	Taiwan	Investment holding		1,500,500	1,500,500	300,280,000	100	3,951,508	167,408	167,394	Note 1
Hon Hai Precision Industry Co., Ltd.	Foxconn Singapore Pte. Ltd.	Singapore	Investment holding		12,416,394	9,259,474	403,837,543	100	12,820,196	104,907	104,907	Note 1
Hon Hai Precision Industry Co., Ltd.	Foxconn Sa B.V.	Netherlands	Investment holding		3,247,330	3,247,330	72,163,188	100	1,491,237	( 34,533) (	34,533)	
Hon Hai Precision Industry Co., Ltd.	Pan-International Industrial Corporation	Taiwan	Manufacture and marketing of cables		2,042,398	2,042,398	107,776,254	21	2,629,393	790,495	137,719	Note 1 \cdot 3
Hon Hai Precision Industry Co., Ltd.	Lin Yih International Investment Co., Ltd.	Taiwan	Investment holding		904,411	904,411	96,900,000	100	828,923	43,560	43,293	
Hon Hai Precision Industry Co., Ltd.	Syntrend Creative Park Co., Ltd.	Taiwan	Retail of office machinery and equipment and electronic appliances, and information software services		1,836,463	1,836,463	183,646,250	75	944,362	( 25,224) (	18,868)	
Hon Hai Precision Industry Co., Ltd.	Premier Image Technology (H.K) Ltd.	Hong Kong	Purchase and the sales of cameras and related parts		22,311	22,311	1,404,936	2	100,547	196,529	3,903	Note 4
Hon Hai Precision Industry Co., Ltd.	Altus Technology Inc.	Taiwan	Rental and leasing		1,444,555	1,444,555	65,810,751	65	461,965	( 29,460) (	19,028)	Note 5
Hon Hai Precision Industry Co., Ltd.	Asia Pacific Telecom Co., Ltd.	Taiwan	Special approval enterprise of type I telecommunications, manufacturing of wired (wireless) communication equipment and apparatus		16,821,609	16,821,609	1,253,026,812	33	11,304,979	( 5,819,980) (	1,885,421)	Note 7
Hon Hai Precision Industry Co., Ltd.	Ennoconn Corporation	Taiwan	Design and manufacture of single board computer, embedded board, industrial motherboard		166,927	166,927	484,860	1	177,991	3,155,383	3,383	Note 8 · 11

Investment income

				Balance	Balance				Net profit (loss) of the investee for	(loss) recognised by the Company	
				as at December 31,			Ownership			for the year ended	
Investor	Investee	Location	Main business activities	2020	2019	Number of shares	(%)	Book value	December 31, 2020 1	•	Footnote
Hon Hai Precision Industry Co., Ltd.	Foxtron Vehicle Technologies Co., Ltd.	Taiwan	Complete electric vehicles design and development, including technical authorisation and transfer. Also offering complete solutions for autonomous driving systems, new energy power and IoV systems	\$ 7,850,321	\$ -	785,032,075	51 \$	7,731,843	(\$ 223,010)	\$ 113,738)	
Hon Hai Precision Industry Co., Ltd.	Socle Technology Corp	Taiwan	Design, manufacture and sale of electronic components and software	211,386	-	21,138,600	40	134,847	3,938	101	
Hon Hai Precision Industry Co., Ltd.	Others	Others		163,843	163,843	-	-	96,985	( 10,735) (	10,737)	Note 10
Foxconn (Far East) Limited and subsidiaries	Sharp Corporation	Japan	Manufacture and sale of digital intelligence appliances, communication systems, electronic equipment and display equipment and related parts	24,973,175	24,973,175	91,780,370	18	35,126,517	2,500,510	1,094,814	Note 6 · 9
Hyield, Hon Yuan, Bao Shin and Hon Chi	Foxconn Technology Co., Ltd.	Taiwan	Design sales, and manufacturing of Mag/AI casing and mechanic parts	1,992,567	1,992,567	277,194,573	20	21,512,964	4,686,123	924,872	Note 2 \ 11
Hon Yuan, Bao Shin, Hon Chi and Hon Yiing	, Pan-International Industrial Corporation	Taiwan	Manufacture and marketing of cables	560,639	560,639	29,620,041	6	754,136	790,495	37,897	Note 3 \ 11
Hyield, Hon Yuan, Bao Shin, Lin Yih and Hon Chi	CyberTAN Technology, Inc.	Taiwan	Manufacture, design and marketing of wireless network equipment	357,397	357,397	35,122,013	11	576,928	23,575	4,047	Note 11
Hyield, Hon Yuan, Bao Shin and Hon Chi	G-TECH Optoelectronics Corporation	Taiwan	Manufacture of glass, glass products and electronics components	1,669,704	1,669,704	46,270,023	22	271,709	( 293,123) (	68,426)	Note 11
Hyield, Hon Yuan, Bao Shin and Hon Chi	Foxsemicon Integrated Technology Inc.	Taiwan	Manufacture of semiconductor machinery and sales of computer components	915,164	592,583	14,557,088	18	962,459	1,242,002	197,878	Note 11
Hyield, Hon Yuan, Bao Shin and Hon Chi	Ennoconn Corporation	Taiwan	Design and manufacture of single board computer, embedded board, industrial motherboard	1,017,326	1,017,326	34,889,116	38	3,638,871	3,155,383	248,812	Note 8 · 11

Investment income

				Balance as at Decemb		Balance at December 31,		Ownership		of the investee for by	ss) recognised the Company the year ended	
Investor	Investee	Location	Main business activities	2020		2019	Number of shares	(%)	Book value	December 31, 2020 Dece	ember 31, 2020	Footnote
Hon Chi, Hon Yuan, Bao Shin, and Hyield	Foxnum Technology Co., Ltd.	Taiwan	Manufacture and sales of machinery, computer and peripheral devices	\$ 819	9,762 \$	614,762	40,528,316	100 \$	23,404	(\$ 43,847) (\$	40,088)	Note 11
Hyield	Antec Electronic System Co., Ltd.	Taiwan	Manufacture of cable, electronic equipment and electron component of motor vehicles	97	0,000	970,000	60,010,000	100	182,459	69,254	105,821	Note 11
Hyield	Burrage Capital Healthcare Offshore Fund II, Ltd.	Cayman Islands	s Investment holding	44	1,300	441,300	15,000,000	100	388,793	( 358,820) (	358,820)	Note 11
Bao Shin, Hyield, Hon Yuan and Hon Chi	Fitipower Integrated Technology Inc.	Taiwan	Manufacture of integrated circuit/semi-conductor machinery and sales of computer components	58.	5,000	585,000	45,450,167	27	1,286,020	731,828	179,322	Note 11
Hyield and Lin Yih	Taiwan Intelligent Fiber Optic Network Co., Ltd.	Taiwan	Leasing of FTTH wideband loop, FTTH wideband internet service, and ethernet leased circuit	80	8,158	808,158	56,601,286	21	576,445	( 135,626) (	27,928)	Note 11
Bao Shin and FIH Mobile Limited	Advanced Optoelectronic Technology Inc.	Taiwan	Development, test, manufacture, sales of SMD LEDs, imports, exports and sales of these material and semi-manufactured goods	35.	3,120	353,120	17,559,000	12	321,076	( 110,627) (	13,031)	Note 11
Bao Shin, Hyield, and Lin Yih	Healthconn Corporation	Taiwan	Consultancy of health checkup software, machine, and health care	27	6,170	276,170	24,637,025	55	585,904	118,033	56,420	Note 11
Bao Shin, Hon Chi and Hyield	Asia Pacific Telecom Co., Ltd.	Taiwan	Special approval enterprise of type I telecommunications, manufacturing of wired (wireless) communication equipment and apparatus	3,04.	5,178	3,045,178	302,022,004	8	2,525,458	( 5,819,980) (	453,577)	Note 7 × 11
Bao Shin	Aurora Telecom Corporation	Taiwan	Sales of mobile phones and its accessories and activate mobile number	27	3,444	273,444	12,777,765	30	241,006	( 74,310) (	21,929)	Note 11
Bao Shin, Hyield, Hon Yuan and Hon Chi	Zhong Yang Technology Co., Ltd.	Taiwan	Research and development, manufacturing and sales of mold, digital lens assembly and lens coating	90	6,334	906,334	18,486,687	27	526,731	123,054	29,331	Note 11

Investment income

Initial investment amount Shares h	held as at December 31, 2020
------------------------------------	------------------------------

															Investment income	
													Net p	rofit (loss)	(loss) recognised	
					Е	Balance		Balance					of the	investee for	by the Company	
					as at D	December 31,	as at	December 31,		(	Ownership		the y	ear ended	for the year ended	
Investor		Investee	Location	Main business activities		2020		2019	Number of share	es	(%)	 Book value	Decemb	per 31, 2020	December 31, 2020	Footnote
Hyield, Hon Yuan,	Others		Others		\$	2,425,981	\$	1,953,798		-		\$ 2,153,476	\$	621,263	\$ 186,944	Note 10
D Cl. ! I ! 37!1-																

Bao Shin, Lin Yih and Hon Chi

- Note 1: The investment income recognised for this year had eliminated unrealised gain or loss on the transactions between the Company and its investees.
- Note 2: The Company and the direct and indirect investee companies own 29.48% of Foxconn Technology Co., Ltd.'s outstanding shares.
- Note 3: The Company and its subsidiaries, directly and indirectly, own 26.51% of Pan International Industrial Corporation's outstanding shares.
- Note 4: The Company and the direct and indirect investee companies own 99.96% of Premier Image Technology (H.K) Ltd.'s outstanding shares.
- Note 5: The Company and the direct and indirect investee companies own 100% of Altus Technology Inc.'s outstanding shares.
- Note 6: The Company and the direct and indirect investee companies own 41.74% of Sharp Corporation's outstanding shares.
- Note 7: The Company and the direct and indirect investee companies own 40.74% of Asia Pacific Telecom Co., Ltd.'s outstanding shares. The number of shares disclosed above is the number of shares after the conversion of Asia Pacific Telecom Co., Ltd.
- Note 8: The Company and the direct and indirect investee companies own 38.19% of Ennoconn Corporation's outstanding shares.
- Note 9: In August 2016, the Group purchased ordinary shares newly issued by Sharp Corporation with a total price of \$59,166,997 (¥194,968,461 thousand), amounting to approximately 44.55% of equity. The Group's gain or loss on investment recognised in current period includes estimated patent amortisation of \$696,100 arising from acquisition cost allocation and accounting principle exchange adjustment \$4,446,715.
- Note 10: Due to the amount is insignificant, combined disclosure is adopted.
- Note 11: Hyield Venture Capital Co., Ltd. is referred to as Hyield, Hon Chi International Investment Co., Ltd. is referred to as Hon Yuan, Bao Shin International Investment Co., Ltd. is referred to as Bao Shin, Lin Yih International Investment Co., Ltd. is referred to as Hon Yiing.
- Note 12: Because the foreign holding investee companies prepare consolidated financial statements only, the disclosure of the company's investments over which the Company has significant influence or control, directly or indirectly, is only disclosed to the level of the holding company.

## Hon Hai Precision Industry Co., Ltd. and Subsidiaries Information on investments in Mainland China For the year ended December 31, 2020

## Table 9

Ltd.

Expressed in thousands of TWD (Except as otherwise indicated)

Investee in  Mainland China  FIH Precision  Component  (Beijing) Co.,  Ltd.	Main business activities  Manufacturing of telecommunication cases	Paid-in capital \$ 1,959,424	Investment method Note 1	as of January 1,	Amount remitted Mainland Amount rer to Taiwan for t December Remitted to Mainland China \$ -	d China/ nitted back he year ended 31, 2020 Remitted back to Taiwan	amount of remittance from Taiwan to Mainland China as of December 31, 2020	Net income of	(direct or indirect)	Investment income (loss) recognised by the Company for the year ended December 31, 2020 (\$ 68,424)	Book value of investments in Mainland China as of December 31, 2020 \$ 7,548,509	Accumulated amount of investment income remitted back to Taiwan as of December 31, 2020	Footnote Note 2
Fujin Precision Industry (Shenzhen) Co., Ltd.	Manufacturing and processing of computer cases, computer peripherals, etc.	1,493,776	5 2	142,400	-	-	142,400	( 431,411)	100	( 431,411)	( 305,915)	124,173	Note 2
Shenzhen Fu Tai Hong Precision Industry Co., Ltd.	Manufacturing and marketing of computer cases, micro ribbon connectors for terminals, etc.	5,084,250	2	-	-	-	-	( 1,930,827)	62.38	( 1,197,370)	11,438,837	-	Note 2
Foxconn Precision Component (Shenzhen) Co., Ltd.	Manufacturing of connectors, micro ribbon connectors for terminals, micro-computers, mouse cables, monitor cables, etc.	1,732,723	3 2	85,440	-	-	85,440	24,974	100	24,974	2,159,305	-	Note 2
Honxun Electrical Industry (Hangzhou) Co., Ltd.	Manufacturing and marketing of computer cases, micro ribbon connectors for terminals, etc.	3,611,264	2	-	-	-	-	321,546	62.38	199,401	6,115,115	-	Note 2
Hongzhun Precision Tooling (Shenzhen) Co.,	Manufacturing and marketing of computer cases and computer peripherals, etc.	427,200	2	-	-	-	-	44,624	100	44,624	700,159	-	Note 2

Investee in			Investment method	Accumulated amount of remittance from Taiwan to Mainland China as of January 1,	Amount remitted Mainland Amount remitted to Taiwan for to December Remitted to	d China/ nitted back the year ended 31, 2020  Remitted back	as of December	Net income of investee for the year ended December	Ownership held by the Company (direct or	for the year ended	Book value of investments in Mainland China as of December	Accumulated amount of investment income remitted back to Taiwan as of December 31,	
Mainland China	Main business activities		Note 1	2020	Mainland China	to Taiwan	31, 2020	31, 2020	indirect)	December 31, 2020	31, 2020	2020	Footnote
Foxconn Computer Connectors (Kunshan) Co., Ltd.	Manufacturing of connectors, micro ribbon connectors for terminals, micro-computers, mouse cables, monitor cables, etc.	\$ 1,270,208	2	\$ 142,400	\$ -	\$ -	\$ 142,400	(\$ 1,111,750)	75.15	(\$ 849,877)	\$ 7,475,694	\$ 203,347	Note 2
Fu Ding Precision Component (Shenzhen) Co., Ltd.	Manufacturing and marketing of connectors, micro ribbon connectors for terminals, etc.	1,367,040	2	-	-	-	-	760,124	75.15	581,077	7,367,366	-	Note 2
Hong Fujin Precision Industrial (Shenzhen) Co., Ltd.	Manufacturing and marketing of computer case and computer peripherals, etc.	4,813,120	2	-	-	-	-	9,974,636	100	9,974,636	125,556,134	997,370	Note 2
Foxconn Electronic Industrial Development (Kunshan) Co., Ltd.	Manufacturing and marketing of computer cases, micro ribbon connectors for terminals, etc.	3,531,520	2	1,594,880	-	-	1,594,880	42,885	75.15	32,783	3,616,715	-	Note 2
Futaijie Science & Technology Development (Shenzhen) Co., Ltd.	Manufacturing and design of computer components keyboards, etc.	341,760	2	-	-	-	-	34,385	100	34,385	784,031	-	Note 2
Fuhong Precision Component (Shenzhen) Co., Ltd.	Manufacturing and marketing of connectors, micro ribbon connectors for terminals, etc.	327,520	2	-	-	-	-	83,633	100	83,633	1,064,407	61,802	Note 2
Hongzhun Precision Tooling (Kunshan) Co., Ltd.	Manufacturing and marketing of computer cases and computer peripherals, etc.	2,449,280	2	-	-	-	-	( 99,585)	100	( 99,585)	8,309,667	77,466	Note 2
Kangzhun Electronic Technology (Kunshan) Co., Ltd.	Manufacturing and marketing of computer components, computer peripherals, etc.	4,158,080	2	825,920	-	-	825,920	257,801	100	257,801	6,510,945	-	Note 2 Note 14

Investee in Mainland China Futaikang Precision Component	Main business activities  Manufacturing and marketing of computer cases, micro ribbon	Paid-in capital \$ 163,760	method Note 1	Accumulated amount of remittance from Taiwan to Mainland China as of January 1, 2020	Amount remitted Mainlan Amount rer to Taiwan for December Remitted to Mainland China \$ -	d China/ mitted back the year ended r 31, 2020 Remitted back to Taiwan	as of December 31, 2020	Net income of investee for the year ended December 31, 2020 \$ 34,952	Ownership held by the Company (direct or indirect)	Investment income (loss) recognised by the Company for the year ended December 31, 2020 \$ 34,952	Book value of investments in Mainland China as of December 31, 2020 \$ 345,452	Accumulated amount of investment income remitted back to Taiwan as of December 31, 2020	Footnote Note 2
(Shenzhen) Co., Ltd.	etc.												
Fujin Precision Industrial (Jincheng) Co., Ltd.	Manufacturing and marketing of computer cases	18,996,160	2	9,996,480	-	-	9,996,480	( 34,168)	100	( 34,168)	34,529,889	-	Note 2
Honyeh Precision Component (Kunshan) Co., Ltd.	Manufacturing and marketing of computer components	165,184	2	-	-	-	-	13,548	100	13,548	434,684	41,296	Note 2
Triple Win Technology (Shenzhen) Co., Ltd.	Sales of plugs and micro ribbon connectors for terminals, computer casing and peripheral metal compressor modules, metal or metallic carbonised ejection module or compressor modules and rubber or plastic ejection modules or compressor modules	1,224,640	2	1,224,640	-	-	1,224,640	3,470,963	100	3,470,963	7,690,065	-	Note 2
Foxway Precision Industry (Hangzhou) Co., Ltd.	Manufacturing and marketing of router components	356,000	2	-	-	-	-	23,498	100	23,498	1,112,720	-	Note 2
Hongfutai Precision Electronics (Yantai) Co., Ltd.	Manufacturing and marketing of auto digital signal process device and components	6,506,256		-	-	-	-	2,878,492	100	2,878,492	12,820,300	-	Note 2
Shunsin Technology (Zhong Shan) Limited	Manufacturing and marketing of high frequency wireless communication module and integrated circuit (IC).	3,030,692	2	697,760	-	-	697,760	915,873	59.64	546,227	5,625,371	-	Note 2

Tour de la				Accumulated amount of remittance from Taiwan to Mainland China	Amount remitted Mainlan Amount ret to Taiwan for	d China/ mitted back the year ended	amount of remittance from Taiwan to Mainland China	Net income of investee for the year ended December		(loss) recogni	sed any	investments in Mainland China	Accumulated amount of investment income remitted back to Taiwan as of December 31,	
Investee in Mainland China	Main business activities	Paid-in capital	method Note 1	as of January 1, 2020	Remitted to Mainland China	Remitted back to Taiwan	31, 2020	31, 2020	(direct or indirect)	for the year en December 31,		as of December 31, 2020	2020	Footnote
Fuxiang Precision Industry (Kunshan) Co., Ltd.	Manufacturing and marketing of computer cases	\$ 4,699,200	2	\$ 712,000			\$ 712,000	·	100		,359			
Dong Guan Hong Song Precision Component Co., Ltd.	Manufacturing and marketing of keypad and computer components	284,800	2	-	-	-	-	8,511	100	8	,511	442,068	-	Note 2
FIH (Tian Jin) Precision Industry Co., Ltd.	Manufacturing and marketing of wireless phone and components	1,503,744	2	-	-	-	-	( 229,749)	62.38	( 142	,475) (	1,941,086)	-	Note 2
Fugion Material Technology (Shenzhen) Co., Ltd.	Manufacturing and marketing of potassium aurous cyanide	378,851	2	-		-	-	66,131	70	46	,292	364,962	-	Note 2
Antec Automotive Electric System (Kunshan) Co., Ltd.	Manufacturing and marketing of automobiles	270,702	2	142,400	-	-	142,400	( 90,629)	100	( 90.	,629)	11,245	-	Note 2
Foxconn Precision Electronics (Yantai) Co., Ltd.	Manufacturing and marketing of telecommunication peripherals	4,670,720	2	933,796	-	-	933,796	129,474	100	129	,474	2,704,563	-	Note 2
Premier Image Technology (China) Co., Ltd.	Manufacturing and sale of cameras	4,322,240	2	18,512	-	-	18,512	117,700	100	117.	,700	5,753,405	-	Note 2
Fu Zhun Precision Tooling (Huaian) Co., Ltd.	Designing, manufacturing and marketing of computer components	2,825,216	2	-	-	-	-	219,049	100	219	,049	4,856,556	-	Note 2
Fu Yu Electronical Technology (Huaian) Co., Ltd.	Designing and marketing of connectors and cables	7,581,376	2	4,841,600	-	-	4,841,600	676,013	75.15	516	,778	8,505,869	-	Note 2

			Investment	Accumulated amount of remittance from Taiwan to Mainland China	Amount res to Taiwan for	d China/ mitted back	Accumulated amount of remittance from Taiwan to Mainland China	Net income of investee for the year	Ownership held by the Company	(loss) recognised	Book value of investments in Mainland China	Accumulated amount of investment income remitted back to Taiwan as of	
Investee in			method	as of January 1,	Remitted to	Remitted back	as of December	ended December	(direct or	for the year ended	as of December	December 31,	
Mainland China			Note 1	2020	Mainland China		31, 2020	31, 2020	indirect)	December 31, 2020	31, 2020	2020	Footnote
CJ Electric System Co., Ltd.	U	\$ 78,383	2	\$ -	\$ -	\$ -	\$ -	(\$ 2,932)	50	(\$ 1,466)	\$ 101,513	\$ -	Note 2
Foxconn Precision Electronics (Taiyuan) Co., Ltd.	Manufacturing and marketing of micro ribbon connectors for terminals, etc.	13,485,280	2	2,047,557	-	-	2,047,557	570,519	100	570,519	44,160,422	-	Note 2
	Manufacturing and marketing of rigid single (double) sided PCB, rigid multilayer PCB, flexible multilayer PCB and other PCB	10,117,146	2	-	-	-	-	12,583,711	27.71	3,487,047	26,051,482	-	Note 2
Futaijing Precision Electronics (Beijing) Co., Ltd.	Manufacturing and marketing of micro ribbon connectors for terminals, etc.	2,136,000	2	-	-	-	-	( 73,165)	62.38	( 45,372)	1,926,294	-	Note 2
FIH Precision Electronics (Lang Fang) Co., Ltd.	Manufacturing and marketing of cell phone and components	13,542,240	2	-	-	-	-	( 5,607,367)	62.38	( 3,477,315)	10,826,761	-	Note 2
	Manufacturing and marketing of electronics calculator and components	76,727	2	-	-	-	-	4,877	40	1,951	6,621	-	Note 2
Fuyu Energy Technology (Kunshan) Co., Ltd.	Manufacturing and marketing of micro ribbon connectors for terminals	569,600	2	-	-	-	-	23,906	100	23,906	616,621	-	Note 2
Hongfujin Precision Industry (Wuhan) Co., Ltd.	Manufacturing and marketing of computer and digital camera components	8,338,944	2	5,493,792	-	-	5,493,792	934,968	100	934,968	20,043,318	-	Note 2
Hongfujin Precision Electronics (Yantai) Co., Ltd.	Manufacturing and marketing of computer components	2,016,384	2	-	-	-	-	2,609,178	100	2,609,178	42,975,427	-	Note 2

Investee in  Mainland China  FIH (Nanjing)	Main business activities  Manufacturing and	Paid-in capital \$ 498,400	method Note 1	Accumulated amount of remittance from Taiwan to Mainland China as of January 1, 2020	Remitted to Mainland China	d China/ nitted back the year ended 31, 2020  Remitted back to Taiwan	amount of remittance from Taiwan to Mainland China as of December 31, 2020	Net income of investee for the year ended December 31, 2020 \$ 62,509	Ownership held by the Company (direct or indirect) 62.38	Investment income (loss) recognised by the Company for the year ended December 31, 2020 \$ 38,764	Book value of investments in Mainland China as of December 31, 2020	Accumulated amount of investment income remitted back to Taiwan as of December 31, 2020	Footnote Note 2
Communications Co., Ltd.	marketing of handset and components												
Foxconn (Nanjing) Software Co., Ltd.	Computer software, hardware and other digital product	911,360	2	-	-	-	-	136,529	100	136,529	1,637,345	-	Note 2
Fu Tai Kang Electronics Development (Yantai) Ltd.	Marketing of computer chassis and metal stamping parts	1,708,800	2	1,708,800	-	-	1,708,800	( 1,140)	100	( 1,140)	782,731	-	Note 2
Foxconn (Shenyang) Precision Industry Co., Ltd.	Numeric control machine tool manufacturing	1,632,251	2	-	-	-	-	12,442	69.23	8,614	1,146,780	-	Note 2
Fu Ding Electronic Technology (Jiashan) Co., Ltd.	Manufacturing and marketing of computer components and molds	8,401,600	2	7,547,200	-	-	7,547,200	2,523,710	100	2,523,710	31,198,114	-	Note 2
Fuhuajie Industrial (Shenzhen) Co., Ltd.	Manufacturing and marketing of microcomputer and liquid crystal display	3,275,200	2	3,275,200	-	-	3,275,200	70,639	100	70,639	2,561,463		Note 2
GDS Software (Shenzhen) Co., Ltd.	Computer software, hardware and other digital product	327,520	2	284,800	-	-	284,800	11,747	100	11,747	348,929	-	Note 2
Futaihua Industrial (Shenzhen) Co., Ltd.	Manufacturing and marketing of microcomputer, cell phone and components	10,537,600	2	10,537,600	-	-	10,537,600	22,192,864	100	22,192,864	250,616,375	-	Note 2
Dongguan Yihong Precision Tooling Co., Ltd.	Design and manufacture n of precision molds	262,742	2	-	-	-	-	138	25.71	35	95,087	-	Note 2

Investee in Mainland China	Main business activities	Paid-in capital	Investment method Note 1	Accumulated amount of remittance from Taiwan to Mainland China as of January 1, 2020	Amount remitted Mainland Amount rem to Taiwan for t December Remitted to Mainland China	d China/ mitted back the year ended	amount of remittance from Taiwan to Mainland China	Net income of investee for the year ended December 31, 2020	Ownership held by the Company (direct or indirect)	Investment income (loss) recognised by the Company for the year ended December 31, 2020	investments in Mainland China as of December	Accumulated amount of investment income remitted back to Taiwan as of December 31, 2020	Footnote
Kunshan Eson Precision	Design and manufacture of precision molds and mechanical parts for consumer electrical products				\$ -			\$ 30,628	25.71	\$ 7,874			
	Design and manufacture of precision molds and mechanical parts for consumer electrical products	667,079	2	-	-	-	-	( 29,307)	25.71	( 7,535)	79,613	-	Note 2
Yantai Eson Precision Electronics Co., Ltd.	Manufacturing and marketing of monitoring device	306,602	2	-	-	-	-	( 8,221)	25.71	( 2,114)	94,662	-	Note 2
Guangzhou OED Technologies Co., Ltd.	Manufacturing and marketing of molding and tooling	353,556	2	56,960	-	-	56,960	160,516	5.76	-	56,960	-	Note 2
Hongfujin Precision Electronics (Chongqing) Co., Ltd.	Manufacturing and marketing of computer chassis and metal stamping parts	5,429,712	2	5,429,712		-	5,429,712	1,191,826	100	1,191,826	8,922,130	-	Note 2
Innovation (Beijing) Software Development Co., Ltd.	Design and publish of computer software	434,127	2	74,048	-	-	74,048	( 21,434)	8.88	-	74,048	-	Note 2
Hongfujin Precision Electronics (Zhengzhou) Co., Ltd.	Manufacturing and marketing of cell phone and components	56,960,000	2	48,416,000	-	-	48,416,000	6,072,886	100	6,072,886	122,308,889	-	Note 2
Hongfujin Precision Electronics (Chengdu) Co.,	Manufacturing and marketing of tablet PC	27,056,000	2	14,240,000	-	-	14,240,000	2,016,587	100	2,016,587	65,148,117	-	Note 2

Ltd.

	Main business activities		method Note 1	Accumulated amount of remittance from Taiwan to Mainland China as of January 1, 2020	Amount remitted Mainland Amount rer to Taiwan for t December Remitted to Mainland China	d China/ nitted back the year ended 31, 2020 Remitted back to Taiwan	amount of remittance from Taiwan to Mainland China as of December 31, 2020	Net income of investee for the year ended December 31, 2020	(direct or indirect)	for the year ended December 31, 2020	Book value of investments in Mainland China as of December 31, 2020	Accumulated amount of investment income remitted back to Taiwan as of December 31, 2020	Footnote
Fuding Precision Industry (Zhengzhou) Co., Ltd.	n Manufacturing and marketing of new electronic components	\$ 1,139,200	2	\$ 284,800	\$ -	\$ -	\$ 284,800	\$ 118,705	75.15	\$ 90,744	\$ 1,592,864	\$ -	Note 2
Precision	Manufacturing and marketing of new electronic components	484,160	2	484,160	-	-	484,160	149,754	100	149,754	( 2,778,629)	-	Note 2
Fujun Precision Electronics (Chongqing) Co., Ltd.	Manufacturing and marketing of switches and routers	427,200	2	427,200	-	-	427,200	8,348	100	8,348	371,247	-	Note 2
Futaihua Precision Electronics (Chengdu) Co., Ltd.	Manufacturing and marketing of compression molding plastic injection mold and metal	1,480,960	2	1,480,960	-	-	1,480,960	137,263	100	137,263	2,478,941	-	Note 2
Anpinda Precision Industry (Huizhou) Co., Ltd.	Manufacturing and marketing of computer components and microcomputers	1,424,000	2	1,139,200	-	-	1,139,200	207,976	100	207,976	1,361,616	-	Note 2
Nanning Futaihong Precision industry Co., Ltd.	Manufacturing and marketing of cell phone	1,424,000	2	-	-	-	-	163,084	62.38	101,134	883,935	-	Note 2
WWW (Jincheng) Co., Ltd.	Manufacturing and marketing of lens module	854,400	2	872,600	-	-	872,600	8,224	100	8,224	( 1,634,951)	-	Note 2
UER Technolog (Shenzhen) Corporation	y Manufacturing and marketing of lithium battery	164,804	2	-	-	-	-	42,952	43.79	18,809	10	-	Note 2
Tianjin Funayuanchuang Technology Co.,	Manufacturing and marketing of liquid crystal display	768,960	2	484,160	-	-	484,160	105,002	99.38	104,351	6,180	-	Note 2

Ltd.

components

			Investment	Accumulated amount of remittance from Taiwan to Mainland China	Amount remitted Mainland Amount rer to Taiwan for the December	d China/ nitted back the year ended	amount of remittance from Taiwan to	Net income of investee for the year	Ownership held by the Company	Investment income (loss) recognised by the Company	Book value of investments in Mainland China	Accumulated amount of investment income remitted back to Taiwan as of	
Investee in			method	as of January 1,	Remitted to	Remitted back		ended December	(direct or	for the year ended		December 31,	
Mainland China			Note 1	2020	Mainland China	to Taiwan	31, 2020	31, 2020	indirect)	December 31, 2020		2020	Footnote
Fuyu Energy Technology (Funing) Co., Ltd.	Engaged in the production and marketing of operating solar energy battery business	\$ 1,566,400	2	\$ 1,566,400	\$ -	\$ -	\$ 1,566,400	\$ 52,073	100	\$ 52,073	\$ 1,141,507	\$ -	Note 2
Futaijing Precision Electronics (Yantai) Co., Ltd.	Manufacturing and marketing of handset component product	569,600	2	-	-	-	-	91,138	62.38	56,518	1,005,111	-	Note 2
Hongfujin Precision Industry (Hengyang) Co., Ltd.	Manufacturing and marketing of holder, metal and plastic honing machines, hot melt machine, marking machine, laminating machine, laser	1,082,240	2	1,082,240	-	-	1,082,240	118,449	100	118,449	3,597,603	-	Note 2
Innocom Technology (Chongqing) Co., Ltd.	Manufacturing of LCD related products, modules, components and systems	85,440	2	113,178	-	-	113,178	( 109)	100	( 109	89,860	-	Note 2
Funeng New Energy Technology Service (Nanyang) Co., Ltd.	Electromechanical telecommunications and circuit equipment installation	170,880	2	-	-	-	-	( 592)	100	( 592	) 215,067	-	Note 2
Interface Technology (Chengdu) Co., Ltd.	Manufacturing and marketing of LCD modules and related materials	9,077,410	2	726,240	-	-	726,240	3,606,581	22.54	812,923	6,976,490	-	Note 2
Changchun Leiguan Environmental Plastic Products Co., Ltd.	Manufacturing and marketing of articles for the conveyance or packing of goods, of plastics	157,210	2	157,210	-	-	157,210	( 6,975)	100	( 6,975	) 91,170	-	Note 2
Changchun Chentai Technology Co.	Manufacturer of degradable plastic resin	456,250	2	387,812	-	-	387,812	( 9,936)	85	( 8,446	316,549	-	Note 2

Ltd.

				Accumulated amount of remittance from Taiwan to Mainland China	Amount remitted Mainland Amount rer to Taiwan for t December	d China/ nitted back the year ended to 31, 2020	amount of remittance from Taiwan to Mainland China	Net income of investee for the year		(loss) recognised by the Company	investments in Mainland China	Accumulated amount of investment income remitted back to Taiwan as of	
Investee in	Main harrianna activitia	D-14 in14-1	method	as of January 1,	Remitted to	Remitted back		ended December	(direct or	for the year ended	as of December	December 31, 2020	E44-
Mainland China Changchun	-	Paid-in capital \$ 45,568	Note 1	\$ 2020 \$ 45,568	Mainland China \$ -	to Taiwan	\$ 45,568	31, 2020 (\$ 947)	indirect) 85	December 31, 2020 (\$ 805)	-		Footnote Note 2
Yongtai Technology Co., Ltd.	degradable plastic resin			43,300	Ψ -	-	<b>Ф 4</b> 3,300			,		Ψ -	11010 2
Fu Hon Yuan (Shenzhen) Environmental Technology Ltd.	Environmental technology development and wholesale of pollution controlling equipments	5,696	2	-	-	-	-	6,237	87.98	5,487	232,358	-	Note 2
Scienbizip Consulting (Shenzhen) Co., Ltd.	Management and consulting services	125,312	2	-	-	-	-	( 61,903)	51	( 31,571)	432,646	-	Note 2
Guizhou Funayuan Chuang Technology Co., Ltd.	Manufacturing and marketing of liquid crystal display components	1,167,680	2	1,167,680	-	-	1,167,680	( 222,157)	99.38	( 220,780)	713,183	-	Note 2
Chongqing Hongteng Technology Co., Ltd.	Manufacturing and marketing of connectors for optical fibres, optical fibre bundles or cables	85,440	2	-	-	-	-	6,751	75.15	5,161	148,569	-	Note 2
Fujian 101 Education Technology Co., Ltd.	Online education and related application	-	2	-	-	-	-	( 483)	-	( 217)	-	-	Note 2
Fuguikang Precision Electronics (Guizhou) Co., Ltd.	Mobile phones, tablet computers and video game accessories for R&D	569,600	2	569,600	-	-	569,600	48,738	100	48,738	( 701,579)	-	Note 2
Ur Materials (Shenzhen) Co., Ltd.	Manufacturing and marketing of acrylonitrile-butadiene- styrene (ABS) copolymers in primary forms, waste, parings and scrap of polymers of styrene, other polystyrene in primary forms	341,760	2	341,760	-	-	341,760	83,415	100	83,415	1,096,235	-	Note 2

				Accumulated amount of remittance from Taiwan to Mainland China	Amount remitted Mainland Amount rer to Taiwan for t	d China/ mitted back the year ended	amount of remittance from Taiwan to Mainland China	Net income of investee for the year		(loss) recognised by the Company	investments in Mainland China	Accumulated amount of investment income remitted back to Taiwan as of	
Investee in			method	as of January 1,	Remitted to	Remitted back		ended December	(direct or	for the year ended	as of December	December 31,	_
	Main business activities	-	Note 1	2020	Mainland China	to Taiwan	31, 2020	31, 2020	indirect)	December 31, 2020	31, 2020	2020	Footnote
Foxconn Industrial Internet Co., Ltd.	Manufacture and sale of multifunctional industrial robot	\$ 86,459,851	2	\$ 24,505,037	\$ -	\$ -	\$ 24,505,037	\$ 74,980,558	84.05	\$ 63,277,288	\$ 383,020,033	\$ 11,947,749	Note 2
Shenzhen Hongzhi Yunchuang Technology Co., Ltd.	Manufacture and sale of injection or compression moulds for metal or metal carbides	427,200	2	427,200	-	-	427,200	( 40,953)	100	( 40,953)	367,158	-	Note 2
Synergy Technology (Chengdu) Co., Ltd.	Manufacture and sale of TFT-LCD related products, display modules, components and systems	1,495,200	2	-	-	-	-	( 25,901)	50.48	( 13,075)	-	-	Note 2
Fu Jin Ji Network Technology (Henan) Co., Ltd.	Wholesale, software design, machine leasing and maintenance services	435,460	2	78,222	-	-	78,222	( 88,872)	100	( 88,872)	648,726	-	Note 2
Jusda Supply Chain Management International Co., Ltd.	Truck freight transportation, cargo transportation, ocean freight transportation forwarding services, civil aviation transportation; warehousing and storage, computer and appliance and telecommunication facilities repair and maintenance	9,850,586	2	1,454,473		-	1,454,473	1,268,461	65.53	897,373	10,094,834	-	Note 2
Chongqing Yuanchuang Technology & Research Industrial Development Co., Ltd.	Design, development, and manufacturing of automotive molds, fixtures, and gauges.	452,007	2	-	-	-	-	( 23,839)	31.11	( 7,416)	169,761	-	Note 2

				Accumulated amount of remittance from Taiwan to Mainland China		d China/ nitted back the year ended	amount of remittance fro Taiwan to Mainland Chin	Net income of a investee for the year		(loss) recognised by the Company	investments in Mainland China	Accumulated amount of investment income remitted back to Taiwan as of	
Investee in Mainland China	Main business activities	Paid-in capital	method Note 1	as of January 1, 2020	Remitted to Mainland China	Remitted back to Taiwan	as of Decembe	r ended December 31, 2020	(direct or indirect)	for the year ended December 31, 2020	as of December 31, 2020	December 31, 2020	Footnote
Charming International Leasing Co., Ltd	Financial leasing	\$ 854,400	_	\$ 213,600			\$ 213,60			\$ 27,426			Note 2
Kunshan Nano New Material Technology Co., Ltd.	Other articles solely for industrial use, of plastics, sandpaper, cutting-oil, waxes, grease, lubricating	3,106	2	56,960	-	-	56,96	0 -	9.45	-	56,960	-	Note 2
Shenzhen Jing Huang Technology Co., Ltd.	Communication products technology development, import and export and wholesale of electronic equipment and components	10,404	2	18,651	-	-	18,65	1 1,340	40	536	8,289	-	Note 2 Note 3
Fushirui Precision Industry (Jiyuan) Co., Ltd.	Machining centres, other automatic data processing machines, presented in the form of systems	19,936	2	-	-	-			100	-	-	-	Note 2
Kunshan Fuchengke Precision Electronic Co., Ltd.	Design and manufacture of Surface Mount Technology	712,000	2	712,000	-	-	712,00	0 162,521	100	162,521	1,030,441	-	Note 2
Fu Cheng Ke Precision Electronics (Yantai) Co., Ltd.	Design and manufacture of Surface Mount Technology		2	213,600	-	-	213,60	0 -	-	-	-	-	Note 2
Fuhuake Precision Industry	Manufacture of audiovisual electric products, lighting equipment, wired communication equipment, electronic parts and components, computers and computing peripheral equipments, cars, optical instruments, bare printed circuit boards of recorded media	358,669	2	256,320	-	-	256,32	0 -	-		-		Note 2

Investee in Mainland China	Main business activities	Paid-in capital	Investment method Note 1	Accumulated amount of remittance from Taiwan to Mainland China as of January 1, 2020	Mainlan Amount res to Taiwan for	d from Taiwan to d China/ mitted back the year ended r 31, 2020 Remitted back to Taiwan	amount of remittance from Taiwan to Mainland China	Net income of investee for the year ended December 31, 2020	Ownership held by the Company (direct or indirect)	Investment income (loss) recognised by the Company for the year ended December 31, 2020	Book value of investments in Mainland China as of December 31, 2020	Accumulated amount of investment income remitted back to Taiwan as of December 31, 2020	Footnote
Fushirui Chengdu Precision Industry Co., Ltd.		\$ 199,360		\$ 199,360			\$ 199,360			(\$ 303)			Note 2
Hongfuzhun Precision Shenzhen Co., Ltd.	Manufacture and sale of automation equipment and other automatic data processing machines and customs	341,760	2	341,760	-	-	341,760	( 149,784)	100	( 149,784)	360,245	-	Note 2
Hongqing Precision Machine Co., Ltd.	Manufacture and sales of comprehensive processors (automation equipment)	394,016	2	394,016	-	-	394,016	( 144,013)	100	( 144,013)	422,289	-	Note 2
Fushirui Precision Industry (Jincheng) Co., Ltd.	Machining centres, other automatic data processing machines, presented in the form of systems	116,768	2	116,768	-	-	116,768	18,932	100	18,932	166,631	-	Note 2
Fushirui Precision Industry (Zhengzhou) Co., Ltd.	Manufacture and sale of automation equipment and other automatic data processing machines and customs	213,104	2	227,840	-	-	227,840	13,940	100	13,940	299,619	-	Note 2
Fumeng Electronical Technology (Heze) Co., Ltd.	Manufacturer of Electric conductors for a voltage not exceeding 1000V	142,400	2	-	-	-	-	( 70,853)	75.15	( 54,164)	( 24,757	-	Note 2
Hesheng Qin Electronic Technology (Shenzhen) Co.,	Design of computer, computer peripherals and molds	70,820	2	3,986	-	-	3,986	1,980	5	-	3,986	-	Note 2

Ltd.

				Accumulated amount of remittance from Taiwan to Mainland China		d China/ nitted back he year ended 31, 2020	amount of remittance from Taiwan to Mainland China	Net income of investee for the year			investments in Mainland China	Accumulated amount of investment income remitted back to Taiwan as of	
Investee in Mainland China	Main business activities	Paid-in capital	method Note 1	as of January 1, 2020	Remitted to Mainland China	Remitted back	as of December 31, 2020	ended December 31, 2020	(direct or indirect)	for the year ended December 31, 2020	as of December 31, 2020	December 31, 2020	Footnote
First Special	<del>-</del>	\$ 854,400		\$ 125,312		to Taiwan	\$ 125,312		·	(\$ 3,614)			Note 2
Material (Shenzhen) Limited	wholesale, wholesale of chemical materials and products, technology development and sales of computer software, machinery and equipment rental and repair business			, 125,012		Ť		( 3,37	75.55	,			
Beijing Jide Network Technology Limited	Electronic shopping and mail order, computer software design, computer system integration services and other information providers services	561,481	2	85,440		-	85,440	-	6.38	-	85,440	-	Note 2
Rich Dreams Network Technology (Shenzhen) Limited	Electronic shopping and mail-order, commodity brokerage, information management and professional education services	45,568	2	45,568	-	-	45,568	103	100	103	46,601	-	Note 2
Interface Optoelectronics (SZ) Co., Ltd.	Production and sale of the touch monitors	2,739,776	2	-	-	-	-	2,815,356	22.54	634,581	2,587,048	-	Note 2
Shenzhen Nano Photoelectric Co., Ltd.	Research and development of optoelectronic products, technical services	591,904	2	9,850	-	-	9,850	-	9.45	-	9,850	-	Note 2
First Special Material (Henan Limited	Chemical products, ) optical film, protection and development film, tape, glue, adhesives, inks, coatings, grinding fluid, cutting oil, plastic products, sandpaper, grinding wheel, design, manufacture, sale, leasing, warranty, service and abrasive of materials and its spare parts	299,040	2	299,040	-	-	299,040	3,031	96.23	2,917	298,871	-	Note 2

Investee in			Investment method	Accumulated amount of remittance from Taiwan to Mainland China as of January 1,	Amount remitted Mainlan Amount ret to Taiwan for December Remitted to	d China/ nitted back the year ended	amount of remittance from Taiwan to Mainland China	Net income of investee for the year ended December	Ownership held by the Company (direct or	Investment income (loss) recognised by the Company for the year ended	Book value of investments in Mainland China as of December	Accumulated amount of investment income remitted back to Taiwan as of December 31,	
Mainland China	Main business activities	Paid-in capital	Note 1	2020	Mainland China	to Taiwan	31, 2020	31, 2020	indirect)	December 31, 2020	31, 2020	2020	Footnote
Fuzhun Precisio Tooling (Jiashan) Co., Ltd.	n Metal cutting tools, industrial automatic control system device, CNC machine tools, automatic test equipment and vertical multi-joint robot, automated overhead dimensional storage equipment, portable microcomputers, digital player, and production and marketing business of mold standard parts	\$ 996,800	2	\$ 996,800	\$ -	\$ -	\$ 996,800	(\$ 130,354)	100	(\$ 130,354)	\$ 2,380,624	\$ -	Note 2
Jin Ji Full Precision Machinery (Wuhan) Co., Ltd.	Metal or metal carbides by injection molding, compression molding, rubber or plastic with mold	996,800	2	996,800	-	-	996,800	65,526	100	65,526	1,266,606	-	Note 2
Fuyu Properties (Shanghai) Co., Ltd.	Industrial design e- commerce business, other specialized design services, car rental, other general merchandise retail, computers and peripherals, software, retail communications equipment, audio-visual equipment retail, automobile spare parts and supplies retail	8,102,444	2	7,120,000	-	-	7,120,000	( 142,406)	83.13	( 118,382)	5,794,762	-	Note 2
Fuhuake Precision Industry (Guizhou) Co., Ltd.	Design, processing and manufacturing operations of surface- mount circuit board	854,400	2	854,400	-	-	854,400	14,379	100	14,379	920,283	-	Note 2
Lankao Yufu Precision	Development, manufacturing and marketing of optical lenses, glass product and metal fitting	10,701,203	3 2	10,537,600	-	-	10,537,600	( 477,745)	100	( 477,745)	8,549,343	-	Note 2

Investee in Mainland China	Main business activities	Paid-in capital	method	Accumulated amount of remittance from Taiwan to Mainland China as of January 1,	Mainlar Amount re to Taiwan for	d from Taiwan to nd China/ emitted back the year ended or 31, 2020 Remitted back to Taiwan	amount of remittance from Taiwan to Mainland China	Net income of	Ownership held by the Company (direct or indirect)	Investment income (loss) recognised by the Company for the year ended December 31, 2020	Book value of investments in Mainland China as of December 31, 2020	Accumulated amount of investment income remitted back to Taiwan as of December 31, 2020	Footnote
Lankao Yude Environment Material Technology Inc.	Manufacturing and marketing of carton, color boxes and packaging boxes	\$ 1,281,600		\$ 1,281,600			\$ 1,281,600	-	100	\$ 56,306			Note 2
Jin Ji Full Precision Machinery (Huaian) Co., Ltd.	Manufacturing of metal moulds, metal processing, metal surface treatment and manufacturing of industrial plastic products		- 2		-	-	,	-	-	-	-	-	Note 4
Interface Optoelectronics (Wuxi) Co., Ltd.	Production and sale of the touch monitor	370,240	2	-	-	-		125,712	22.54	28,335	182,315	-	Note 2
Hongfusheng Precision Electronics (Zhengzhou) Co., Ltd.	Manufacturing of 3G or higher mobile communication cell phones as well as design and manufacturing of metal and non-metal moulds	422,449	2	106,800	-	-	106,800	17,076	100	17,076	994,529	-	Note 2
Nxera Information Technology (Shenzhen) Co., Ltd.	Computer software and hardware; technological development of communication products; internet platform; technological development, service and consultation of surveillance system; consultation of business management' market planning and marking; domestic trade and business in imports and	25,964	4 2	-	-	-		( 14,131)	37.88	( 5,353)	( 13,610)		Note 2

exports

Investee in Mainland China	Main business activities	Paid-in capital	Investment method Note 1	Accumulated amount of remittance from Taiwan to Mainland China as of January 1, 2020	Mainlai Amount re to Taiwan for	d from Taiwan to nd China/ emitted back the year ended or 31, 2020 Remitted back to Taiwan	amount of remittance from Taiwan to Mainland China	Net income of investee for the year ended December 31, 2020	Ownership held by the Company (direct or indirect)	Investment income (loss) recognised by the Company for the year ended December 31, 2020	Book value of investments in Mainland China as of December 31, 2020	Accumulated amount of investment income remitted back to Taiwan as of December 31, 2020	Footnote
Qi Ding Technology Qinhuangdao Co., Ltd.	Development, manufacturing and sales of large and medium electronic calculators, portable calculators, new electronic parts and components, electronic equipment, fine blanking dies, mould standard parts, other parts and accessories; house leasing; wholesale of electronic products; import and export of goods	\$ 2,087,946	2	\$ -	\$ -	\$ -	\$ -	\$ 118,400	37.96	\$ 44,945	\$ 677,384	\$ -	Note 2
Fuyang Soleros Technology (Nanyang) Co., Ltd.	Investment, procurement, sales, management of new energy including PV, system integration and coordinative measures and equipment; application and consultation service of related technologies	3,915,351	2	-	-	-	-	( 51,362)	100	( 51,362)	3,775,902	-	Note 2
Efeihu (Yantai) Limited	Touring information service, ticket agent, warehousing, int'l trade and commission agent, retail of electronics, repair of electronic appliance and online retailing	87,092	2	58,054	-	-	58,054	23,505	70	16,454	110,540	-	Note 2
Kunshan Nano Environmental Protection Technology Co., Ltd.	Design and assembly of environment protection electronic devices and water processors; sale of self-produced products; wholesale of cosmetics	20,190	2	-	-	-		-	9.45	-	-	-	Note 2

G-TECH	Main business activities R&D, manufacturing of new panel displays, display materials; wholesale of displays, display materials, PV glasses, parts of mobile telecommunication products, production equipment of displays and PV glasses and wholesale of raw materials for production	*	method Note 1	Accumulated amount of remittance from Taiwan to Mainland China as of January 1, 2020	Amount remitted Mainlan Amount ret to Taiwan for December Remitted to Mainland China \$ -	d China/ mitted back the year ended : 31, 2020  Remitted back to Taiwan	as of December 31, 2020	Net income of investee for the year ended December 31, 2020 (\$ 15,530)	(direct or indirect)	Investment income (loss) recognised by the Company for the year ended December 31, 2020 (\$ 15,530)	investments in Mainland China as of December 31, 2020	Accumulated amount of investment income remitted back to Taiwan as of December 31, 2020	Footnote Note 2
Nanjing Hongfusharp Precision Electronics Co., Ltd.	R&D, manufacturing, sales, technology service, consultation and technology transfer of precise electronics, electro-optics technology and related equipment, medical equipment and devices and automated equipment; lease of selfowned buildings and equipment; int'l trade of own and distributed products and technologies	5,658,988	2	4,841,600		-	4,841,600	( 1,561,036)	100	( 1,561,036)	2,442,495		Note 2
Qukuailian Information and Technology (Shenzhen) Ltd.	Development of computers, IoT products and software; consultation service of computers and IoT technologies; strategy planning of business operation; business information service	201,948	2	113,892	-	-	113,892	( 22,750)	53.33	( 12,133)	36,168	-	Note 2
TNS Mobile (Beijing) Co., Ltd.	Wholesale of mobile telecommunication equipment and terminals, computer hardware and software, internet devices, commission agent and int'l trade	132,574	2	-	-	-	-	( 73,603)	62.38	( 45,644)	( 572,282)	-	Note 2

Investee in			Investment method	Accumulated amount of remittance from Taiwan to Mainland China as of January 1,	to Taiwan for December	d China/ mitted back the year ended	-	nt ace from n to China	Net income of investee for the year ended December	held by	Investment income (loss) recognised by the Company for the year ended	Book value of investments in Mainland China as of December	Accumulated amount of investment income remitted back to Taiwan as of December 31,	
Mainland China	Main business activities Pa	id-in capital	Note 1	2020	Mainland China	to Taiwan	31, 20	)20	31, 2020	indirect)	December 31, 2020	31, 2020	2020	Footnote
0 , 5 ,	Technology development of computer software, technology service, computer system integration, data processing, computer graphic design, wholesale of self-developed products, machinery and equipment, electronics, electric appliances, computers, software and auxiliary equipment	13,536,709	2	\$ 37,562	\$ -	\$ -	\$	37,562	(\$ 786,587)	3.3	\$ -	\$ 37,562	\$ -	Note 2
Xun Pin Electronic Technology (Zhongshan) Co., Ltd.	Manufacture, research, development, and aftersale service of new electronic components, electronic manufacturing equipment, equipment spare parts, raw materials for self-produced products, machine, electrical equipment, electronic products and software, communication products and software.	-	2					-		-			-	Note 5
Polight Technology (Shenzhen) Co., Ltd.	Manufacturing and marketing of optoelectronic devices, sensitive components and sensors, new electronic components, digital cameras and their key components	-	2	-	-	-		-	-	-	-	-	-	Note 6

Investee in Mainland China	Main business activities	Poid in conice	method	Accumulated amount of remittance from Taiwan to Mainland China as of January 1, 2020	Mainlar Amount re to Taiwan for Decembe	d from Taiwan to d China/ mitted back the year ended r 31, 2020 Remitted back to Taiwan	Accumulated amount of remittance from Taiwan to Mainland China as of December 31, 2020	Net income of	Ownership held by the Company (direct or indirect)	Investment income (loss) recognised by the Company for the year ended December 31, 2020	Book value of investments in Mainland China as of December 31, 2020	Accumulated amount of investment income remitted back to Taiwan as of December 31, 2020	Footnote
Fu Sheng	Optoelectronics	\$ 321,38						(\$ 38,986)	37.58	(\$ 14,901)			Note 2
Optoelectronics Technology (Kunshan) Co., Ltd.	technology development, technology transfer, technical consulting, technical services, development and manufacturing of optical communication modules, highspeed connectors and cables; development and testing of new energy vehicle charging systems, sales of self-produced products and photovoltaic products												
FIH Electronics Technology (Nanjing) Co., Ltd.	Production and processing of mobile communication equipment (mobile phones) and their components and related modules, fixtures and inspection tools	-	2		_	-	-	-	62.38	-	-	-	Note 7
FIH (Nanjing) Intelligent Technology Co., Ltd.	Mobile phone-related software and hardware development testing, system integration, application services and related technical services	142,40	0 2		-	-	-	( 7,979)	62.38	( 4,948)	91,056	-	Note 2

Investee in Mainland China	Main business activities	Paid-in c	capital	Investment method Note 1	remi T Maii	cumulated mount of ttance from aiwan to nland China f January 1, 2020	to	Mai Amou Taiwar	inland nt rem n for tl ember to	l Chinnitted he year 31, 20	back ar ended	of N	Accumulated amount remittance fr Taiwan to Mainland Chiras of Decemb	om na	Net income of investee for the yea ended December 31, 2020	-	iny r	Investment (loss) record by the Cofor the year December 2	ognised ompany ar ended	inve Mair as of	ok value of estments in nland China f December 81, 2020	Accumulated amount of investment income remitted back to Taiwan as of December 31, 2020	Footi	tnote
Jin Ji Full Precision Machinery (Qinhuangdao) Co., Ltd.	Development and production of precision molds, metal and nonmetal mold components, machine components, electronic products spare parts; automation equipment and its key components, hardware products, sheet metal products, injection molding, plastic products development, design, production , heat treatment processing, metal material shear processing	\$	42,720	2	\$	-	\$		-	\$	-	\$			\$ 2,651	100	:	\$	2,651	\$	38,753	\$ -	Note	e 2
Technology	Development, design, production and sales of display materials, precision glass components, photovoltaic glass, spare parts for mobile communication products, display screens and photovoltaic glass production equipment and raw materials		-	2		427,200			-		-		427,2	00	-	100			-		427,200	-	Note	:e 2
Guangxi Hongzhiyi Investment Management Co., Ltd.	Management and consulting services, trust asset management, equity investment, financial consulting, corporate management consulting, investment information consulting services		9,776	2		4,401			-		-		4,4	01	( 2,083	50	(		1,042)		1,318	-	Note	ie 2

Investee in Mainland China	Main business activities	Paid-in capital	Investment method Note 1	Accumulated amount of remittance from Taiwan to Mainland China as of January 1, 2020	Amount remitted Mainland Amount remitted to Taiwan for to December Remitted to Mainland China	d China/ nitted back the year ended 31, 2020 Remitted back	amount of remittance from Taiwan to Mainland China	Net income of investee for the year ended December 31, 2020	Ownership held by the Company (direct or indirect)	Investment income (loss) recognised by the Company for the year ended December 31, 2020	Book value of investments in Mainland China as of December 31, 2020	Accumulated amount of investment income remitted back to Taiwan as of December 31, 2020	Footnote
Huai An Jiawei Industrial Development Co., Ltd.	Manufacture and sales of construction and building materials, furniture and hardware tools; business information consultancy; dining management; dining service		-		\$ -		· — — — — — — — — — — — — — — — — — — —	(\$ 2,623)	38	(\$ 996)			Note 2
Yuan Kang Agricultural Technology (Shenzhen) Co., Ltd.	Engaged in the development of pollution-free cultivation techniques and products for vegetables and fruits; agricultural cultivation technology equipment, craft gifts, health food, wholesale technical consultation, retail, import and export, and other related business	24,400	2	-		-		( 48,978)	50	( 24,489)	31,850	-	Note 2
Hong-Qi Mechatronics (Anhui) Co., Ltd	Engaged in business development, production, sales and trading of automated equipment and its key components, automation peripherals, automation fixtures, precision spindles, servo drive systems, bus control systems, injection molding machines, smart appliances; engaged in goods and technology import and export business	132,240	2					( 125,495)	100	( 125,495)	455,329		Note 2

Investee in			Investment method	remit Ta Main as of	January 1,	to T	Mainlan Amount re Taiwan for Decembe nitted to	d from Taiwan to d China/ mitted back the year ended r 31, 2020 Remitted back	of re Ma	of December	Net inc investee for ended De	or the year ecember	Ownership held by the Company (direct or	(loss) r by the for the	recognised Company year ended	inv Mai as c	vestments in inland China of December	amo investme remitte Taiwa Decen	nulated unt of ent income d back to an as of aber 31,	
Mainland China					2020		and China		_	31, 2020	31, 2		indirect)		er 31, 2020		31, 2020		020	Footnote
Hongfei Precision Technology (Shenzhen) Co., Ltd.	Engaged in the development, production and sales of video cameras and their accessories, multimedia recording and player and accessories, digital audio and video systems; leasing of electronic equipment; domestic trade; operating export business	\$ 281,0	32 2	\$	-	\$	-	\$ -	- \$	-	\$	41,230	100	\$	41,230	\$	195,476	\$	-	Note 2
Bisheng Technology (Chengdu) Co., Ltd.	Engaged in the operation of biometrics technology and key components, touch systems (touch screens, touch components), flat panel display modules, display materials, electronic materials and new electronic components, backlight molds, precision molds, product sales; Product testing and maintenance business, after-sales service, similar products wholesale business, engineering and management consulting and service business engaged in the above products		2						-											Note 8
Chengdu NUWA Robotics Corp.	Manufacturing and marketing of smart robot and auto digital signal process device and components	-	2		-		-	-	-	-		-	-		-		-		-	Note 9

Investee in			method	Accumulated amount of remittance from Taiwan to Mainland China as of January 1,	Amount remitted Mainland Amount rer to Taiwan for to December Remitted to	d China/ nitted back the year ended	-	Net income of investee for the year ended December	Ownership held by the Company (direct or	Investment income (loss) recognised by the Company for the year ended	Book value of investments in Mainland China as of December	Accumulated amount of investment income remitted back to Taiwan as of December 31,	
Mainland China		Paid-in capital \$ 18,259		\$ 2020	Mainland China \$ -	to Taiwan	\$ 31, 2020	31, 2020 (\$ 2,071)	indirect)	December 31, 2020 (\$ 548)	\$ 4,545	2020	Footnote Note 2
Kunshan Kang Rui Packaging Materials Limited	Engaged in the production and processing of cartons, paper packaging supplies, hardware accessories, plastic products, sales of self-produced products and after-sales service	\$ 10,235	. 2	• -	• -	<b>.</b>	, -	(\$ 2,071)	20.47	(\$ 548)	\$ 4,043	\$ -	Note 2
Li Ding Semiconductor Technology (Shenzhen) Co., Ltd.	R&D of IC packaging, ICspecific materials, system-level packaging, sales of self-manufacture products and relevant technologies and after sales services	1,496,039	2	-	-	-	-	( 69,792)	33.86	( 23,632)	482,401	-	Note 2
Zettmage Solutions, Inc.	Design of Integrated circuit, development of software, wholesale and retail of electronic product and service of intellectual property	168,523	3 2	-	-	-	-	( 128,838)	26.07	( 33,591)	53,259	-	Note 2
Pollux Technologies, Inc.	Design of Integrated circuit, development of software, wholesale and retail of electronic product and service of intellectual property	101,114	2	-		-	-	313	26.07	82	52,535	-	Note 2
Langyage Semiconductor, Inc.	Design of Integrated circuit, development of software, wholesale, retail and repair of electronic product and service of intellectual property	67,409	2	-	-	-	-	( 31,381)	26.07	( 8,182)	34,224	-	Note 2

Investee in			Investment method	Accumulated amount of remittance from Taiwan to Mainland China as of January 1,	Amount remitted Mainland Amount rer to Taiwan for t  December  Remitted to	d China/ nitted back the year ended	amount of remittance from Taiwan to Mainland China	Net income of	Ownership held by the Company (direct or	(loss) recognised	Book value of investments in Mainland China as of December	Accumulated amount of investment income remitted back to Taiwan as of December 31,	
Mainland China	Main business activities	Paid-in capital	Note 1	2020	Mainland China	to Taiwan	31, 2020	31, 2020	indirect)	December 31, 2020	31, 2020	2020	Footnote
Foshan Pulida Technology Co., Ltd.	Design and sale of camera, electronic laser manufacturing machine, projector, monitor, digital video system, multi-dimension anaglyph spectacles, electronic and optoelectronic control unit, LCD display unit, precision lens and stamping die	\$ 349,407	2	\$ -	\$ -		\$ -	(\$ 22,687)	100	(\$ 22,687)	\$ 326,335	\$ -	Note 2
Kore Semiconductor, Inc.	Design of Integrated IC packaging and testing. Sale of IC, support plate, equipment and related technical service and consulting. Design packaging equipment, testing equipment, software and hardware. Wholesale, import and export of semiconductor materials. Other related supporting service business.	1,297,671	2			-		( 101)	20.13	( 20)	261,200		Note 2
Sharp FIT Automotive Technology (Wuxi) Co., Ltd.	Manufacture and sales of other cameras (automotive camera modules) and production of automotive parts and components (E-mirrors)		2	-	-	-	-	( 41,088)	-	( 31,410)	-	-	Note 2
Beijing Ainemo Network Technology Limited	Computer software design, computer system integration services, other information providers and services, management consulting, computer software and peripheral equipment wholesale, computer peripheral equipment and software retail business	-	2	-	-	-	-	( 55,888)	-	-	-	-	Note 2

	Accumulated amount of	Investment amount approved by	
	remittance from Taiwan to	the Investment Commission of	Ceiling on investments in
	Mainland China	the Ministry of Economic	Mainland China imposed by the
Company name	as of December 31, 2020	Affairs (MOEA)	Investment Commission of MOEA
Hon Hai Precision Industry Co., Ltd.	\$ 188,962,377	\$ 339,404,021	\$

Note 1: Investment methods are classified into the following three categories:

- (1) Directly invest in a company in Mainland China.
- (2) Through investing in Foxconn (Far East) Limited in the third area, which then invested in the investee in Mainland China.
- (3) Others.
- Note 2: The basis for investment income (loss) recognition is from the financial statements which were based on the audited and attested by R.O.C. parent company's CPA, except FIH Precision Component (Beijing) Co., Ltd., Shenzhen Fu Tai Hong Precision Industry Co., Ltd., Honxun Electrical Industry (Hangzhou) Co., Ltd., FIH (Tian Jin) Precision Industry Co., Ltd., Futaijing Precision Electronics (Beijing) Co., Ltd., FIH Precision Electronics (Lang Fang) Co., Ltd., FIH (Nanjing) Communications Co., Ltd., Nanning Futaihong Precision industry Co., Ltd., Futaijing Precision Electronics (Yantai) Co., Ltd., TNS Mobile (Beijing) Co., Ltd., FIH Electronics Technology (Nanjing) Co., Ltd., FIH (Nanjing) Intelligent Technology Co., Ltd., which the financial statements are audited and attested by international accounting firm which has cooperative relationship with firm in R.O.C.
- Note 3: The Company has remitted US\$654,890 from own funds in 2014 to Foxteq Holdings Inc. in the British Virgin Islands to acquire 40% of the shares from Chinadragon Telecom Holding Co., Ltd., allowing the Company to indirectly hold 40% of its reinvestment in Shenzhen Jing Huang Technology Co., Ltd.
- Note 4: The Company was approved by Investment Commission, MOEA of an investment of US\$10,000,000 in Jin Ji Full Precision Machinery (Huaian) Co., Ltd., which has not been remitted as of December 31, 2020.
- Note 5: The Company was approved by Investment Commission, MOEA of an investment of US\$5,762,700 in Xun Pin Electronic Technology (Zhongshan) Co., Ltd., which has not yet been established as of December 31, 2020.
- Note 6: The Company was approved by Investment Commission, MOEA of an investment of US\$50,000,000 in Polight Technology (Shenzhen) Co., Ltd., which has not been remitted as of December 31, 2020.
- Note 7: The Company was approved by Investment Commission, MOEA of an investment of US\$156,950,000 in FIH Electronics Technology (Nanjing) Co., Ltd., which has not yet been established as of December 31, 2020.
- Note 8: The Company was approved by Investment Commission, MOEA of an investment of US\$3,831,800 in Bisheng Technology (Chengdu) Co., Ltd., which has not yet been established as of December 31, 2020.
- Note 9: The Company was approved by Investment Commission, MOEA of an investment of US\$13,441 in Chengdu NUWA Robotics Corp., which has not yet been established as of December 31, 2020.
- I. The following is a list of investments in Mainland China that have been liquidated, divested, or annulled, but the registered investment amounts have not yet been filed to the Investment Commission, MOEA:
- 1. The Company was approved by Investment Commission, MOEA of an investment of US\$3,000,000 in Guangxuhui Technology (Shenzhen) Co., Ltd., which had been liquidated in 2005.
- 2. The Company was approved by Investment Commission, MOEA of an investment of US\$625,000 in Shanghai Premier Image Trade Co., Ltd., which had been liquidated in April 2009.
- 3. The Company was approved by Investment Commission, MOEA of an investment of US\$684,091 in Dongfeng Antec (Wuhan) Automobile Electric System Co., Ltd. All of the shares had been transferred in 2009.
- 4. The Company was approved by Investment Commission, MOEA of an investment of US\$814,000 in Liuzhou Antec Fangshen Electric Sys tem Co., Ltd. All of the shares have been sold out in 2012.
- 5. The Company was approved by Investment Commission, MOEA of a total investment of US\$391,085 in Alibaba (China) Technology Co., Ltd., Alibaba (China) Software Co., Ltd., Alibaba (Shanghai) Technology Co., Ltd., and Beijing Sinya Online Information Technology Co., Ltd., which have been sold out in 2012.
- 6. The Company was approved by Investment Commission, MOEA of an investment of US\$2,500,000 in Hongfuqiang Precision Electronics (Yingkou) Co., Ltd., which had been liquidated in 2012.
- 7. The Company was approved by Investment Commission, MOEA of an investment of US\$12,000,000 in Hong Fujin Precision Industrial (Qinhuangdao) Co., Ltd., which had been liquidated in 2011.
- 8. The Company was approved by Investment Commission, MOEA of an investment of US\$8,000,000 in Foxconn Technology (Qinhuangdao) Co., Ltd., which had been liquidated in 2011.
- 9. Qunkang Precision Component (Kunshan) Co, Ltd. has been permitted by the Investment Commission, Ministry of Economic Affairs for the investment of US\$6,000,000 and completed the registration of business combination with Kangzhun Electronic Technology (Kunshan) Co., Ltd. at the competent authority. The surviving company is Kangzhun Electronic Technology (Kunshan) Co., Ltd.
- 10. The Company was approved by Investment Commission, MOEA of an investment of US\$18,000,000 in Foshan Fu Hua Ke Precision Electronics Co., Ltd., which had been liquidated in December 2017. On October 22, 2018, MOEA approved the withdrawal of the investment of US\$13,500,000.
- 11. The Company was approved by Investment Commission, MOEA of an investment of US\$690,139 in Yantai Jiray Electronic Technology Co., Ltd., which had been liquidated by the competent authority on January 18, 2018.
- 12. The Company was approved by Investment Commission, MOEA of an investment of US\$53,490,425 in Champ Tech Optical (Foshan) Corporation, which had been sold out in 2018. On April 26, 2019, MOEA approved the withdrawal of the investment of US\$53,490,425.
- 13. The Company was approved by Investment Commission, MOEA of an investment of US\$20,000 in Jin Ji Trading (Linyi) Co., Ltd., which had been liquidated in 2019.
- 14. Kangzhun Electronic Technology (Kunshan) Co., Ltd. has been permitted by the Investment Commission, Ministry of Economic Affairs for the investment of US\$112,689,109 and completed the registration of business combination with Fuyang Electronical Technology (Changshu) Co., Ltd. at the competent authority. The surviving company is Kangzhun Electronic Technology (Kunshan) Co., Ltd.
- 15. The Company was approved by Investment Commission, MOEA of an investment of US\$2,126,394 in Jiaxing Radioshack Trading Limited, which had been liquidated in 2019.
- 16. The Company was approved by Investment Commission, MOEA of an investment of US\$7,183,572 in FIH (Chengdu) Communication Technology Co., Ltd., which had been liquidated in 2019.
- 17. The Company was approved by Investment Commission, MOEA of an investment of US\$3,000,000 in Amlink (Shanghai) Ltd., which had been liquidated in 2019.
- 18. The Company was approved by Investment Commission, MOEA of an investment of US\$6,000,000 in Beijing Ainemo Network Technology Limited. All of the shares have been sold out in 2020.
- 19. The Company was approved by Investment Commission, MOEA of an investment of US\$20,000,000 in Fargan Technology Co., Ltd., which had been liquidated in 2020.
- 20. The Company was approved by Investment Commission, MOEA of an investment of US\$6,106,870 in SHARP FIT Automotive Technology (Wuxi) Co. Ltd., All of the shares had been transferred in 2020.
- 21. The Company was approved by Investment Commission, MOEA of an investment of US\$47,158 in Fujian 101 Education Technology Co., Ltd. All of the shares have been sold out in 2020.

- II. The following is a list of investments in Mainland China that have been reinvested by Chinese companies due to restructuring of investment structure, and whose investment amounts have been approved to be included in investments in Mainland China:
- 1. To the investees including Hongqunsheng Precision Electronics (Yingkou) Co., Ltd., Hongqisheng Precision Electronics (Qinhuangdao) Co., Ltd., Hong Heng Sheng Electronical Technology (Huaian) Co., Ltd., Fubo Industrial (Shenzhen) Co., Ltd., Qingding Precision Electronics (Huaian) Co., Ltd., the total investment of US\$216,509,695 has been approved by Investment Commission, MOEA.

  However, Avary Holding (Shenzhen) Co., Limited acquired the above mentioned investees in response to the adjustment in the investment structure. The Company was approved by Investment Commission, MOEA on September 20, 2017.
- 2. An investment proposal totaling US\$922,949,697 in the investees in Mainland China has been approved by Investment Commission of MOEA. The investees included Ambit Microsystem (Shanghai) Co., Ltd., Amworld Microsystems (Shanghai) Ltd., Jizhun Precision Industry (Huizhou) Co., Ltd., HongFuJing Precision Electronics (Tianjin) Co., Ltd., System Integration electronics(Hangzhou) Co., Ltd., Nanning Fugui Precision Industrial Co., Ltd., Futaihua Precision Electronics (Zhengzhou) Co., Ltd., Futaihua Precision Electronics (Jiyuan) Co., Ltd. and Henan Yuzhan Technology Limited. However, Foxconn Industrial Internet Co., Ltd. will acquire the aforementioned investees in Mainland China in response to changes in the Company's investment framework. The Company has reported to Investment Commission of MOEA about the investment adjustment on May 26, 2017.
- III. Pursuant to the newly amended "Review Principles of Investment and Engagement of Technological Cooperation in Mainland China" dated August 29, 2008, since the Company has obtained the certificate of being qualified for operating headquarters, which was issued by the Industrial Development Bureau, MOEA, the ceiling amount of the investment in Mainland China is not applicable to the Company.
- IV. The Company invests in the company via investee companies in Mainland China including Yantaishi Fulitong International Trading Co., Ltd., Yantai Hongfu Occupation Training School, Guizhou Yuguiqian Real Estate Co., Ltd., Hengyang Futaihong Precision Industry Co., Ltd., Guizhou Fuzhikang Precision Electronics Co., Ltd., Shenzhen Fuhongxun Technology Co., Ltd., Infocus Precision Industry (Shenzhen) Co., Ltd., Langfang Hui Ju Yin Qing Zhong Chuang Kong Jian Co., Ltd., Zhengzhou Jusda Logistics Co., Ltd., Wuhan Jusda Supply Chain Management Limited, Hangzhou Jusda Supply Chain Management Limited, Shandong Jusda Supply Chain Management Limited, Hangzhou Jusda Supply Chain Management Limited, Shandong Supply Chain Management L Shenzhen Qianhai Jusda Supply Chain Management Limited, Shenzhen Fertile Plan International Logistics Co., Ltd., Guangxi Jusda SCM Limited, Chongqingshi Futaitong Logistics Limited Co., Ltd., Yantai Futaitong International Logistics Co., Ltd., Shanghai Futaitong International Logistics Co., Ltd., Yantian Jusda Supply Chain Management Co., Ltd., Jiaxing Jusda Supply Chain Management Co., Ltd., Taibangjie Supply Chain Managemen Co., Ltd., Lang Fang Fertile Plan Logistics Co., Ltd., Jusda Supply Chain Management (Shanghai) Co., Ltd., Jusda SCM (Huaian) Co., Ltd., Taiyuan Jusda Supply Chain Management Co., Ltd., Hunan Jusda Supply Chain Management Co., Ltd., Vanjing Jusda Supply Chain Management Co., Ltd., Zhengzhou Jusda Industrial Park Development Co., Ltd., Zhengzhou Zhunxuntong technology Co., Ltd., Wuhan Peda International Logistics Co., Ltd., Shenzhen Zhuxuntong Technology Co., Ltd., Wuhan Zhuxuntong Enterprise Service Co., Ltd., Chongqing Zhuxuntong Customs Service Co., Ltd., Shanghai Zhuxuntong Import & Export Co., Ltd., Chengdu Zhuxuntong Import & Export Co., Ltd., Guangzhou Jusda Supply Chain Management Co., Ltd., Beijing Jusda Supply Chain Management Co., Ltd., Jusda Energy Technology (Shanghai) Co., Ltd., Shanghai Ganxing Logistics Co., Ltd., China ASEAN Supply Chain Management Co., Ltd., Zhenzhou GDS Information & Technology Co., Ltd., Shenzhen Fortune Fintech Co., Ltd., Talentek Microelectronics (Hefei) Limited, Shenzhen Dengmao Science & Technology Co., Ltd., Shenzhen Jingji Precision Machinery Trade Co., Ltd., Jin Ji Full Precision Machinery (Hengyang) Co., Ltd., Ur Industry Materials (Langfang) Co., Ltd., Ur Uy Material (Kunshan) Co., Ltd., Ur Hongxin Detection Technology (Shenzhen) Co., Ltd., Ur Material Technology (Guangzhou) Co., Ltd., Ur Material (Chongqing) Co., Ltd., Ur New Materials Technology (Wuhan) Co., Ltd., Jin Ji Precision Pneumatic (Shenzhen) Co., Ltd., Hong-Qi Mechatronics (Anhui) Co., Ltd., Mingyang Real Estate Development (Kunshan) Co., Ltd., Huaian Mingyang Real Estate Development Co., Ltd., Jinan Development Property Development Co., Ltd., Triple Win Technology (Jincheng) Co., Ltd., Huaian Fulitong Trading Co., Ltd., Teng Yi New Energy Technology (Kunshan) Co., Ltd., Huaian Hongyu Electronic Technology Co., Ltd., Huaian Tengyue Information Science & Technology Co., Ltd., Shenzhen Anya Trading Co., Ltd., Hongzhaoda Integrated Innovative Service (Kunshan) Co., Ltd., Yuanfu (Shenzhen) Technology Co., Ltd., Oyeze Internet Technology (Shenzhen) Co., Ltd., Candledino Network Security Technology (Shenzhen) Co., Ltd., Chongqing Hongfuzhun Trading Co., Ltd., Chongqing Guanzhuo Technology Co., Ltd., Hongqingxin Precision Electronics (Chongqing) Co., Ltd., Chongqing Jingmei Precision electronic Co., Ltd., Shenzhen Hochichuang Technology Co., Ltd., HCC Teletron (HK) Technology Co., Ltd., Fuyou Wande Trading Co., Ltd., Shenzhen Hochichuang Technology Co., Ltd., Shenzhen Foxtricity Co., Ltd., Fuyou Wande Trading Co., Ltd., Shenzhen Hochichuang Technology Co., Ltd., Shenzhen Foxtricity Co., Ltd., Fuyou Wande Trading Co., Ltd., Shenzhen Hochichuang Technology Co., Ltd., Shenzhen Foxtricity Co., Ltd., Fuyou Wande Trading Co., Ltd., Shenzhen Hochichuang Technology Co., Ltd., Shenzhen Foxtricity Co., Ltd., Fuyou Wande Trading Co., Ltd., Shenzhen Hochichuang Technology Co., Ltd., Shenzhen Foxtricity Co., Ltd., Fuyou Wande Trading Co., Ltd., Shenzhen Hochichuang Technology Co., Ltd., Shenzhen Foxtricity Co., Ltd., Fuyou Wande Trading Co., Ltd., Shenzhen Foxtricity Co., Ltd., Shenzhen Hong Jie Yu Technology Co., Ltd., Shanghai Fusharp Sales Co., Ltd., Foxon Technical (Dezhou) Co., Ltd., Eerduosi Honghan Precision Electronics Co., Ltd., Shenzhen Fu Neng New Energy Technology Co., Ltd., Ambit Microsystems (Jiashan) Co., Ltd., Hongfu Innovation (Hangzhou) Co., Ltd., Simaite Technology (Shenzhen) Co., Ltd., Innovative & Intelligent Factory Accelerator (Shenzhen) Co., Ltd., Hangzhou Jiangyu Innovation Medical Technology Co., Ltd., Jiangyu Innovation Medical Technology Chengdu Co., Ltd., Shenzhen Futaile Trade Co., Ltd., Guizhou Qianyu Electric Vehicle Service Co., Ltd., Lanzhou Futaihua Industrial Limited, Shenzhen Jinchangzhi Technology Co., Ltd., Shenzhen Galane Robotics Co., Ltd., Shenzhen Hong Jie Fei Technology Service Co., Ltd., Haina Cognitive Connections Co., Ltd., Fu Ming Tuo Property Management (Shenzhen) Co., Ltd., Shenzhen Fuhongcai Technology Service Co., Ltd., Hon Fu Cheng Precision Electronics (Chengdu) Co., Ltd., Chengdu Chengfu Future Technology Co., Ltd., Fuxiang Private Equity Investment Fund Joint Ventur, Hong Fu Cheng Technology (Tianjin) Co., Ltd., Tanghe Fuyang Soleros Technology Co., Ltd., Dongying PV Technology Co., Ltd., Langfang City Fuyang New Energy Technology Co., Ltd., Jiashan PV Technology Co., Ltd., Huaian Fuyang New Energy Technology Co., Ltd., Tanghe Fuyang Ne Soleros Technology Co., Ltd., Danjiangkou Fusheng Soleros Technology Co., Ltd., Inner Mongolia Xin Jing Photovoltaic Power Generation Co., Ltd., Beijing Fuyang New Energy Technology Co., Ltd., Shanghai Fusheng New Energy Technology Co., Ltd., Henan Fuchi Technology Co., Ltd., Zhengzhou Yu Teng Precision Technology Co., Ltd., Henan Zhongyuan Financial Leasing Co., Ltd., Zhengzhou Fuyucheng Agricultural Biotechnology Co., Ltd., Henan Zhongyuan Finance & Fund Management Co., Ltd., Zhengzhou Fuyusheng Energy Technology Co., Ltd., Zhengzhou Fulianwang Electronic Technology Co., Ltd., Wefix Electronics Technology (Shenzhen) Co., Ltd., Guangxi Fulianwang Electronic Technology Co., Ltd., Beijing Fusharp Electronic Commerce Limited, Chengdu Fulianwang Trading Co., Ltd., Shanxi Fulianwang Electronic Technology Co., Ltd., Hunan Fulianwang Trading Co., Ltd., Guizhou Fuxuntong Trading Co., Ltd., Langfang Fulianwang Trading Co., Ltd., Xian Wanmayun Electronic Technology Co., Ltd., Huaian Flnet Electronics and Technology Co., Ltd., Henyang Fulianwang Commerce & Trade Co., Ltd., Rich Dreams Network Technology (Hangzhou) Limited, Henan Zhongyuan Financial Guarantee Co., Ltd., Jiyuan Jizhun Precision Electronics Limited, Henan Yupin Real Estate Co., Ltd., Henan Jiagang Industrial Limited, Shenzhen Fulianwang Internet Of Things Intelligent Home Furnishing Co., Ltd., Shanghai Fuhong Electronic Technology Co., Ltd., Shenzhen Fulianwang Technology Co., Ltd., Flnet Smartech (Shenzhen) Co., Ltd., Fu Shi Jie Shenzhen, Shenzhen Love Pocket Technology Co., Ltd., Zhengzhou Wanmayun Electronic Technology Co., Ltd., Nanning Fugui Precision Industry Co., Ltd., Chongqing Fugui Electronics Co., Ltd., Guangxi Fumeng Innovation Technology Co., Ltd., Futaihua Precision Electronics (Zhenzhou) Co., Ltd., Shanxi Yuding Precision Technology Co., Ltd., Henan Fujiang Precision Technology Co., Ltd., Wuhan Yuzhan Precision Technology Co., Ltd., Hebi Yuzhan Precision Technology Co., Ltd., Amworld Microsystems (Shanghai) Limited, Ingrasys Info-Tech Corporation, System Integration Electronics (Hangzhou) Co., Ltd., Ambit Microsystems (Shanghai) Co., Ltd., Jizhun Precision Industry (Huizhou) Co., Ltd., Shenzhen Jingjiang Yunchuang Technology Co., Ltd., Chengdu Zhunren Technology Co., Ltd., Zhengzhou Hongren Cutting Tool Limited, Jinchen Hongren Technology Co., Ltd., Futaihua Precision Electronics (Jiyuan) Co., Ltd., Hongfujing Precision Electronics (Guiyang) Co., Ltd., Baichang Technology Service (Tianjin) Co., Ltd., Jincheng Futaihua Precision Electronics (Guiyang) Co., Ltd., Baichang Technology Service (Tianjin) Co., Ltd., Jincheng Futaihua Precision Electronics (Guiyang) Co., Ltd., Baichang Technology Service (Tianjin) Co., Ltd., Jincheng Futaihua Precision Electronics (Guiyang) Co., Ltd., Baichang Technology Service (Tianjin) Co., Ltd., Jincheng Futaihua Precision Electronics (Guiyang) Co., Ltd., Baichang Technology Service (Tianjin) Co., Ltd., Jincheng Futaihua Precision Electronics (Guiyang) Co., Ltd., Baichang Technology Service (Tianjin) Co., Ltd., Jincheng Futaihua Precision Electronics (Guiyang) Co., Ltd., Baichang Technology Service (Tianjin) Co., Ltd., Jincheng Futaihua Precision Electronics (Guiyang) Co., Ltd., Baichang Technology Service (Tianjin) Co., Ltd., Baichang Techn Co., Ltd., Henan Yuzhan Technology Limited, Langfang Yuzhan Technology Limited, Qianhai Yuzhan (Shenzhen) Consulting Management Co., Ltd., Shenzhenshi Yuzhan Precision Technology Co., Ltd., Fulian Intelligent Workshop (Shenzhen) Co., Ltd., Zhengzhou Fulian Intelligent Workshop Co., Ltd., Lankao Yuzhan Intelligent Creation Technology Co., Ltd., Shenzhen Fugui Precision Industry Co., Ltd., Flow Vision Technology Co., Ltd., Dong Guan Fu Yi

one 9, Page 27

Precision Industry Co., Ltd., Shenzhen Fu Lian Intelligent Manufacturing Industry Innovation Center Co., Ltd., Fu Jia Zhichuang (Shenzhen) Technology Co., Ltd., Fu Jia Zhichuang (Shenzhen) Technology Co., Ltd., System Integration (Hai Ning) Electronics Co., Ltd., Chongqing Fuyusheng Electronics Technology Co., Ltd., Hong Ding Management Consultants (Shenzhen) Co., Ltd., Hongfu (Shenzhen) Equity Investment Fund Management Co., Ltd., Hong Chi Consultant (Shenzhen) Co., Ltd., Hongfei Precision Technology (Shenzhen) Co., Ltd., Jiaxing Zhixie Trading Co., Ltd., Wang Hui Trading (Shanghai) Co., Ltd., Jiaxing Aifengpai Trading Co., Ltd., Suzhou Fumingxing Trading Co., Ltd., Shanghai Fujingtong Business Factoring Limited, Shanghai Pengzhan Investment Co., Ltd., Foshan Shunde Jishun Precision Industry Co., Ltd., Fuxuntong Trading (Shenzhen) Co., Ltd., Efeihu (Chengdu) E-commerce Limited, Henyang Fuxiangyun Culture Co., Ltd., Shanghai Foxconn Co., Ltd., Zhongyuan Micro-credit Co., Ltd., Shenzhen Foxconn Advanced Manufacturing Capacity Training University, Fujintong Financial Information Services (Shanghai) Co., Ltd., Shenzhen Fuhongjie Technology Service Co., Ltd., Shenzhen Hongzhaoda Technology services Co., Ltd., Shenzhen Fu Rong Inclusive Finance Co., Ltd., Shenzhen eLux Display Co., Ltd., Jin Ji Tiger Investment Holding Co., Ltd., Shenzhen Jinjihu Information Consulting Co., Ltd., Fu Meng (Shenzhen) Consulting Service Co., Ltd., Shenzhen Zhanggongzhi Technology Service Co., Ltd., Shenzhen Hyper Power Information Technology Co., Ltd., Ur Hongxin Testing Technology (Dongguan) Co., Ltd., Guizhou Fuhuada Precision Electronics Co., Ltd., Panzhou Fu Gui Kang Precision Electronic Co., Ltd., Nanyang Hongfujing Precision electronic Co., Ltd., Kunming Fulitong International Trading Co., Ltd., Gansu Fuguangyuan Electronic Technology Co., Ltd., Hongfujing Precision Electronic (Kaili) Co., Ltd., Hongfujing Precision Electronic (Wenshan) Co., Ltd., Kaili Fulitong International Trading Co., Ltd., Hengyang Hengzhifu Finance & Accounting Services Co., Ltd., Zhengzhou Yongyang Detection Service Co., Ltd., Bisheng Technology (Chengdu) Co., Ltd., Chengdu NUWA Robotics Corp., Kunshan Kang Rui Packaging Materials Limited, Li Ding Semiconductor Technology (Shenzhen) Co., Ltd., Zettmage Solutions, Inc., Pollux Technologies, Inc., Langyage Semiconductor, Inc., Foshan Pulida Technology Co., Ltd., Kore Semiconductor, Inc., Except for the investment via the holding companies in Mainland China, other investments shall be approved by Investment Commission of the Ministry of Economic Affairs.

368

# Hon Hai Precision Industry Co., Ltd. and Subsidiaries Bonds Payable December 31, 2020

Table 10

Expressed in thousands of TWD (Except as otherwise indicated)

								Amount			=	
				Date of interest	Interest			Balance as at	Amortisation		Status of	
Name of Security	Trustee	Issued on	Maturity	payment	rate (%)	Issued Amount	Issued Amount	December 31, 2020	for the period	Book value	guarantee	Footnote
Second debenture issue of 2011	Bank SinoPac											
Bond C		2011/06/14	10 years	Note 1	1.82	\$ 1,400,000	\$ -	\$ 1,400,000	\$ - \$	1,400,000	None	
Third debenture issue of 2013	"											
Bond C		2013/12/17	7 years	"	1.85	2,200,000	( 2,200,000)	-	-	-	"	
First debenture issue of 2014	"											
Bond C		2014/03/18	7 years	"	1.75	350,000	-	350,000	-	350,000	"	
Bond D		"	10 years	"	2.00	2,500,000	-	2,500,000	-	2,500,000	"	
Second debenture issue of 2014	"											
Bond C		2014/05/21	7 years	"	1.70	3,350,000	-	3,350,000	-	3,350,000	"	
Bond D		"	10 years	"	1.95	4,200,000	-	4,200,000	-	4,200,000	"	
Third debenture issue of 2014	"											
Bond A		2014/07/08	7 years	"	1.70	6,000,000	-	6,000,000	-	6,000,000	"	
Bond B		"	10 years	"	1.95	6,000,000	-	6,000,000	-	6,000,000	"	
Fourth debenture issue of 2014	"											
Bond C		2014/10/08	7 years	"	1.80	3,200,000	-	3,200,000	-	3,200,000	"	
Bond D		"	10 years	"	2.02	2,200,000	-	2,200,000	-	2,200,000	"	
Bond E		"	12 years	"	2.15	200,000	-	200,000	-	200,000	"	
Fifth debenture issue of 2014	"											
Bond C		2015/01/14	7 years	"	1.80	2,800,000	-	2,800,000	-	2,800,000	"	
First debenture issue of 2015	"											
Bond E		2015/04/14	7 years	"	1.75	1,000,000	-	1,000,000	-	1,000,000	"	
Second debenture issue of 2015	"											
Bond E		2015/06/24	6 years	"	1.55	400,000	-	400,000	-	400,000	"	
Bond F		"	7 years	"	1.70	2,300,000	-	2,300,000	-	2,300,000	"	
Bond G		"	10 years	"	1.90	500,000	-	500,000	-	500,000	"	

Table 10, Page 1 369

				Date of								
				interest	Interest			Balance as at	Amortisation		Status of	
Name of Security	Trustee	Issued on	Maturity	payment	rate (%)	Issued Amount	Issued Amount	December 31, 2020	for the period	Book value	guarantee	Footnote
Third debenture issue of 2015	Bank SinoPac											
Bond E		2015/09/29	5.5 years	Note 1	1.27	\$ 200,000	\$ -	\$ 200,000	\$ - \$	200,000	None	
Bond F		"	6 years	"	1.33	400,000	-	400,000	-	400,000	"	
Bond G		"	7 years	"	1.45	1,000,000	-	1,000,000	-	1,000,000	"	
Bond H		"	12 years	"	2.00	300,000	-	300,000	-	300,000	"	
Fourth debenture issue of 2015	"											
Bond D		2015/11/30	5 years	"	1.20	3,900,000	( 3,900,000)	-	-	-	"	
Bond E		"	6 years	"	1.28	100,000	-	100,000	-	100,000	"	
Bond F		"	7 years	"	1.40	1,400,000	-	1,400,000	-	1,400,000	"	
Bond G		"	10 years	"	1.75	100,000	-	100,000	-	100,000	"	
Bond H		"	12 years	"	1.95	200,000	-	200,000	-	200,000	"	
First debenture issue of 2016	"											
Bond C		2016/06/07	4.5 years	"	0.75	300,000	( 300,000)	-	-	-	"	
Bond D		"	5 years	"	0.80	2,100,000	-	2,100,000	-	2,100,000	"	
Bond E		"	6 years	"	0.88	1,300,000	-	1,300,000	-	1,300,000	"	
Bond F		"	7 years	"	0.95	1,800,000	-	1,800,000	-	1,800,000	"	
Bond G		"	10 years	"	1.20	1,800,000	-	1,800,000	-	1,800,000	"	
Second debenture issue of 2016	"											
Bond C		2016/08/08	4.75 years	"	0.70	500,000	-	500,000	-	500,000	"	
Bond D		"	5 years	"	0.73	2,300,000	-	2,300,000	-	2,300,000	"	
Bond E		"	6 years	"	0.83	1,700,000	-	1,700,000	-	1,700,000	"	
Bond F		"	7 years	"	0.90	2,900,000	-	2,900,000	-	2,900,000	"	
Third debenture issue of 2016	"											
Bond C		2016/11/07	5 years	"	0.83	900,000	-	900,000	-	900,000	"	
First debenture issue of 2017	"											
Bond C		2017/05/17	5 years	"	1.12	4,000,000	-	4,000,000	-	4,000,000	"	
Bond D		"	7 years	"	1.36	900,000	-	900,000	-	900,000	"	
Bond E		"	10 years	"	1.53	400,000	-	400,000	-	400,000	"	

Table 10, Page 2 370

	Amount										_	
Name of Security	Trustee	Issued on	Maturity	Date of interest payment	Interest rate (%)	Issued Amount	Issued Amount	Balance as at December 31, 2020	Amortisation for the period	Book value	Status of guarantee	Footnote
	Bank	Issued on	Maturity	payment	rate (%)	Issued Amount	Issued Amount	December 31, 2020	for the period	DOOK value	guarantee	roomote
Second debenture issue of 2017	SinoPac											
Bond C		2017/08/08	4 years	Note 1	0.98	\$ 800,000	\$ -	\$ 800,000	\$ - \$	800,000	None	
Bond D		"	5 years	"	1.04	3,100,000	-	3,100,000	-	3,100,000	"	
Bond E		"	6 years	"	1.18	200,000	-	200,000	-	200,000	"	
Bond F		"	7 years	"	1.30	2,000,000	-	2,000,000	-	2,000,000	"	
Bond G		"	10 years	"	1.52	700,000	-	700,000	-	700,000	"	
Third debenture issue of 2017	"											
Bond A		2017/11/16	3 years	"	0.84	3,100,000	- 3,100,000	-	-	-	"	
Bond B		"	5 years	"	1.00	2,950,000	-	2,950,000	-	2,950,000	"	
Bond C		"	7 years	"	1.18	1,950,000	-	1,950,000	-	1,950,000	"	
Bond D		"	10 years	"	1.40	1,000,000	-	1,000,000	-	1,000,000	"	
First debenture issue of 2018	"											
Bond A		2018/05/09	3 years	"	0.76	1,000,000	-	1,000,000	-	1,000,000	"	
Bond B		"	5 years	"	0.89	3,100,000	-	3,100,000	-	3,100,000	"	
Bond C		"	6 years	"	0.96	200,000	_	200,000	-	200,000	"	
Bond D		"	7 years	"	1.05	3,200,000	_	3,200,000	-	3,200,000	"	
Bond E		"	10 years	"	1.35	1,500,000	_	1,500,000	-	1,500,000	"	
Second debenture issue of 2018	"											
Bond A		2018/07/27	3 years	"	0.73	700,000	-	700,000	-	700,000	"	
Bond B		"	4 years	"	0.80	200,000	-	200,000	-	200,000	"	
Bond C		"	5 years	"	0.87	3,900,000	-	3,900,000	-	3,900,000	"	
Bond D		"	6 years	"	0.92	500,000	-	500,000	-	500,000	"	
Bond E		"	7 years	"	1.00	2,300,000	-	2,300,000	-	2,300,000	"	
Bond F		"	10 years	"	1.30	1,400,000	-	1,400,000	-	1,400,000	"	
First debenture issue of 2019	"											
Bond A		2019/10/22	3 years	"	0.68	100,000	-	100,000	-	100,000	"	
Bond B		"	5 years	"	0.80	1,900,000	-	1,900,000	-	1,900,000	"	
Bond C		"	6 years	"	0.86	500,000	-	500,000	-	500,000	"	
Bond D		"	7 years	"	0.90	2,500,000	_	2,500,000	-	2,500,000	"	
			10 years	"	1.10	950,000		950,000		950,000	"	

371 Table 10, Page 3

				Date of	=									
				interest	Interest				Balance as at	Amortisation			Status of	
Name of Security	Trustee	Issued on	Maturity	payment	rate (%)	I	Issued Amount	Issued Amount	December 31, 2020	for the period	Book value		uarantee	Footnote
Second debenture issue of 2019	Bank SinoPac													
Bond A		2020/01/09	5 years	Note 1	0.81	\$	1,700,000	\$ -	\$ 1,700,000	\$ -	\$ 1,700,0	00	None	
Bond B		"	6 years	"	0.85		500,000	-	500,000	-	500,0	00	"	
Bond C		"	7 years	"	0.92		2,350,000	-	2,350,000	-	2,350,0	00	"	
Bond D		"	10 years	"	1.12		1,650,000	-	1,650,000	-	1,650,0	00	"	
First debenture issue of 2020	"													
Bond A		2020/05/14	5 years	"	0.80		1,900,000	-	1,900,000	-	1,900,0	00	"	
Bond B		"	7 years	"	0.90		4,100,000	-	4,100,000	-	4,100,0	00	"	
Bond C		"	10 years	"	1.00		600,000	-	600,000	-	600,0	00	"	
Second debenture issue of 2020	"													
Bond A		2020/9/9	5 years	"	0.69		2,850,000	-	2,850,000	-	2,850,0	00	"	
Bond B		"	7 years	"	0.79		3,700,000	-	3,700,000	-	3,700,0	00	"	
Bond C		"	10 years	"	0.90		1,400,000	-	1,400,000	-	1,400,0	00	"	
Bond D		"	12 years	"	1.00		300,000	-	300,000	-	300,0	00	"	
Third debenture issue of 2020														
Bond A		2020/12/28	5 years	"	0.53		1,800,000	-	1,800,000	-	1,800,0	00	"	
Bond B		"	7 years	"	0.63		6,600,000	-	6,600,000	-	6,600,0	00	"	
Bond C		"	10 years	"	0.68		3,400,000	-	3,400,000	-	3,400,0	00	"	
Bond D		"	15 years	"	0.90		200,000	-	200,000	-	200,0	00	"	
Issued Foreign unsecured corporate bonds in the amount of USD	-	2016/09/23	5 years	Note 2	2.25		USD 600,000 thousand	-	USD 600,000 thousand	-	USD 600, thous		"	
Issued Foreign unsecured corporate bonds in the amount of USD	-	2016/09/23	10 years	"	3.00		USD 400,000 thousand	-	USD 400,000 thousand	-	USD 400, thous		"	
Issued Foreign unsecured corporate bonds in the amount of JPY	-	2017/09/20	5 years	"	0.52		JPY 6,000,000 thousand	-	JPY 6,000,000 thousand	-	JPY 6,000, thous		"	
Issued Foreign unsecured corporate bonds in the amount of JPY	-	2017/09/20	7 years	"	0.70		JPY 2,500,000 thousand	-	JPY 2,500,000 thousand	-	JPY 2,500, thous		"	

Table 10, Page 4 372

Amount

								Amount				
				Date of interest	Interest			Balance as at	Amortisation		Status of	
Name of Security	Trustee	Issued on	Maturity	payment	rate (%)	Issued Amount	Issued Amount	December 31, 2020	for the period	Book value	guarantee	Footnote
Issued Foreign unsecured corporate bonds in the amount of USD	-	2019/03/12	5 years	Note 2	3.75	USD 700,000 thousand	\$ -	USD 700,000 thousand	\$ -	USD 700,000 thousand	None	
Issued Foreign unsecured corporate bonds in the amount of USD	-	2019/03/12	10 years	"	4.25	USD 300,000 thousand	-	USD 300,000 thousand	-	USD 300,000 thousand	"	
Issued Foreign unsecured corporate bonds in the amount of USD	-	2020/10/28	5 years	"	1.63	USD 800,000 thousand	-	USD 800,000 thousand	-	USD 800,000 thousand	"	
Issued Foreign unsecured corporate bonds in the amount of USD	-	2020/10/28	10 years	"	2.50	USD 600,000 thousand	-	USD 600,000 thousand	-	USD 600,000 thousand	"	
First overseas convertible debenture issue of 2017	-	2017/11/06	5 years	Note 1	0.00	\$ 15,096,000	( 1,817,558)	\$ 13,278,442	( 379,055) \$	12,899,387	"	
First convertible debenture issue of 2018	-	2018/02/12	5 years	"	0.00	1,500,000	-	1,500,000	( 56,044)	1,443,956	"	

Note 1:Principal is due at maturity. Interest is paid semi-annually at simple interest rate.

Note 2:Principal is due at maturity. Interest is paid annually at simple interest rate.

Table 10, Page 5 373

## Hon Hai Precision Industry Co., Ltd. and Subsidiaries

### Major Shareholders Information

December 31, 2020

Table 11

		SI	nareholding
	Major Shareholders	Number of Shares Held	Shareholding Ratio
Terry Gou		1,342,198,	518 9.68%

# E. 2020 Stand-alone Financial Statements Audited by CPA

HON HAI PRECISION INDUSTRY CO., LTD.

PARENT COMPANY ONLY FINANCIAL STATEMENTS AND AUDIT REPORT OF INDEPENDENT ACCOUNTANTS

FOR THE YEARS ENDED DECEMBER 31, 2020 AND 2019

(STOCK CODE: 2317)

Company Address: No. 2, Ziyou St., Tucheng Industrial District, Tucheng Dist., New Taipei City 236, Taiwan (R.O.C.)

Tel: (02)2268-3466

### Audit Reports of Independent Accountants

Financial Review No. 20004152 (2021)

To Hon Hai Precision Industry Co., Ltd.

## **Opinion**

We have audited the accompanying parent company only balance sheets of Hon Hai Precision Industry Co., Ltd. (hereinafter referred to as 'Hon Hai') as of December 31, 2020 and 2019, and the related parent company only statements of comprehensive income, parent company only statements of changes in equity, parent company only statements of cash flows as of January 1 to December 31, 2020 and 2019, and notes to the parent company only financial statements (including a summary of significant accounting policies).

In our opinion, based on our audit results and the audit reports of other public accountants, the above-mentioned parent company only financial statements present fairly, in all material aspects, the parent company only financial position of Hon Hai as of December 31, 2020 and 2019, and its parent company only financial performance and parent company only cash flows as of January 1 to December 31, 2020 and 2019 in accordance with "Regulations Governing the Preparation of Financial Reports by Securities Issuers."

### **Basis for Opinion**

In 2020, we conducted our audits in accordance with the "Regulations Governing Auditing and Attestation of Financial Statements by Certified Public Accountants," and the generally accepted auditing standards in the Republic of China ("ROC GAAS"). In 2019, we conducted our audits in accordance with the "Regulations Governing Auditing and Attestation of Financial Statements by Certified Public Accountants," "Jin-Guan-Zheng-Shen-Zi Order No. 1090360805 issued by the Financial Supervisory Commission on February 25, 2020" and the generally accepted auditing standards in the Republic of China ("ROC GAAS"). Our responsibility under such standards will be further explained in the section titled "Independent accountant's responsibilities for the audit of the parent company only financial statements." Our staffs subject to the independence requirements are complied with the Codes of Professional Ethics for Certified Public Accountants in the Republic of China (the "Codes"), independent of Hon Hai, and have fulfilled other ethical responsibilities in accordance with the Codes. Based on our audits and the audit reports of other independent accountants, we believe that the audit evidence we have obtained is sufficient and appropriate to provide a basis for our opinion.

#### **Key Audit Matters**

Key audit matters refer to those matters that, in our professional judgment, were of most significance in the audit of Hon Hai's 2020 parent company only financial statements. These matters were addressed in the context of our audit of the parent company only financial statements as a whole and, in forming our opinion thereon, we do not provide a separate opinion on these matters.

Key audit matters of Hon Hai's 2020 parent company only financial statements are as follows:

#### Cut-off of hub sales revenue

### Description

For accounting policies on revenue recognition, please refer to Note 4 (31) in the Parent Company Only Financial Statements.

Hon Hai's revenue from hub sales, among other sales patterns, is recognized when customers pick up goods from the hub (i.e. when control over goods is transferred). For pick-ups from the hub, Hon Hai recognizes sales revenue based on movements of inventories contained in the statements or other information provided by the hub custodians. As the hubs are located around the world with numerous custodians, the frequency and contents of statements provided by custodians vary, and the process of revenue recognition involves numerous manual procedures, these factors may potentially result in inaccurate timing of sales revenue recognition and a discrepancy between physical inventory quantities in the hubs and quantities as reflected in accounting records.

As there are numerous daily sales revenue transactions from hubs and the transaction amounts prior to and after the balance sheet date are significant to the financial statements, the cut-off of hub sales revenue was identified as one of the key audit matter.

#### How our audit addressed the matter

We performed the following audit procedures:

- Assessed and tested the appropriateness of internal controls over cut-off of hub sales revenue for
  a specific time prior to and after the balance sheet date, including agreeing to respective
  supporting documents provided by hub custodians, and validated the proper timing of recognizing
  movements of inventories and respective transfer of the cost of goods sold.
- 2. Confirmed by letter or conducted on-site count of inventory quantities held at hubs and agreed to accounting records.

### Allowance for inventory valuation losses

## **Description**

Refer to Note 4(13) for accounting policies on inventory valuation, Note 5(2) for uncertainty of accounting estimates and assumptions in relation to inventory valuation, and Note 6(6) for details of inventories. As of December 31, 2020, Hon Hai's inventories and allowance for inventory valuation losses amounted to NT\$84,040,761 thousand and NT\$1,715,176 thousand, respectively.

Hon Hai and its subsidiaries are primarily engaged in the manufacture and sales of electronic products. Due to rapid technological innovations, short lifespan of electronic products and fluctuations in market prices, there is a higher risk of inventory losses arising from market value decline or obsolescence. Hon Hai and its subsidiaries measure inventories sold in the ordinary course of business at the lower of cost and net realizable value; the net realizable value for goods aged over a certain period of time or identified individually as obsolete is derived based on the historical experience of dealing with obsolete inventories. The aforementioned allowance for inventory valuation loss mainly comes from goods aged over a certain period of time or identified individually as obsolete or damaged.

As the amounts of inventories are material, the types of inventories vary, and the estimation of net realizable value for individually obsolete or damaged inventories is subject to management's judgment, we consider allowance for inventory valuation losses a key audit matter.

#### How our audit addressed the matter

We performed the following procedures in relation to the provision for inventory valuation losses for individually obsolete or damaged inventories:

- 1. Ensured consistent application of accounting policies in relation to allowance for inventory valuation losses and assessed the reasonableness of these policies.
- 2. Validated the appropriateness of system logic of inventory aging report utilized by management to ensure proper classification of inventories aged over a certain period of time.
- 3. Evaluated the reasonableness of inventories individually identified as obsolete or damaged with supporting documents and agreed to information obtained from physical inventory.
- 4. Discussed with management the net realizable value of inventories aged over a certain period of time and individually identified as obsolete or damaged, validated respective supporting documents and re-performed the calculation.

#### Other matters – Reference to audits of other independent accountants

Investment accounted for under the equity method included in the Parent Company Only Financial Statements of Hon Hai Precision Industry Co., Ltd. was not audited by us, but by other independent accountants. Therefore, among our opinion on the aforementioned Parent Company Only Financial Statements, the stated amounts and other related information disclosed in Note 13 were based on the audit reports of other independent accountants. As of December 31, 2020 and 2019, the investment accounted for under the equity method amounted to NT\$36,873,056 thousand and NT\$38,854,657 thousand, respectively. Based on the financial statements for 2020 and 2019 audited by other independent accountants, the recognized comprehensive income (comprising share of profit or loss in subsidiaries, associates and joint ventures accounted for under the equity method, and share of other comprehensive income in subsidiaries, associates and joint ventures accounted for under the equity method) amounted to a loss of NT\$224,548 thousand and a loss of NT\$911,941 thousand, respectively.

# Responsibilities of management and those charged with governance for the parent company only financial statements

Management is responsible for the preparation and fair presentation of the parent company only financial statements in accordance with the "Regulations Governing the Preparation of Financial Reports by Securities Issuers", and for such internal control as management determines is necessary to enable the preparation of the parent company only financial statements that are free from material misstatement, whether due to fraud or error.

In preparing the parent company only financial statements, management is responsible for assessing Hon Hai's ability to continue as a going concern, disclosing, as applicable, matters related to going concern and using the going concern basis of accounting unless management either intends to liquidate Hon Hai or to cease operation, or has no realistic alternative but to do so.

Those charged with governance, including the Audit Committee, are responsible for overseeing Hon Hai's financial reporting process.

# Independent accountant's responsibilities for the audit of the parent company only financial statements

Our objectives are to obtain reasonable assurance about whether the parent company only financial statements as a whole are free from material misstatement, whether due to fraud or error, and to issue a report that includes our opinion. Reasonable assurance is a high level of assurance, but is not a guarantee that an audit conducted in accordance with ROC GAAS will always detect a material misstatement when it exists. Misstatements can arise from fraud or error. Such misstatements

are considered material if, individually or in the aggregate, they could reasonably be expected to influence the economic decisions of users taken on the basis of these parent company only financial statements.

As part of an audit in accordance with ROC GAAS, we exercise professional judgment and maintain professional skepticism throughout the audit. We also:

- 1. Identify and assess the risks of material misstatement of the parent company only financial statements, whether due to fraud or error, design and perform audit procedures responsive to those risks, and obtain audit evidence that is sufficient and appropriate to provide a basis for our opinion. The risk of not detecting a material misstatement resulting from fraud is higher than for one resulting from error, as fraud may involve collusion, forgery, intentional omissions, misrepresentations, or the override of internal controls.
- 2. Obtain an understanding of internal control relevant to the audit in order to design audit procedures that are appropriate in the circumstances, but not for the purpose of expressing an opinion on the effectiveness of Hon Hai's internal controls.
- 3. Evaluate the appropriateness of accounting policies used and the reasonableness of accounting estimates and related disclosures made by management.
- 4. Conclude on the appropriateness of management's use of the going concern basis of accounting and, based on the audit evidence obtained, whether a material uncertainty exists related to events or conditions that may cast significant doubt on Hon Hai's ability to continue as a going concern. If we conclude that a material uncertainty exists, we are required to draw attention in our report to the related disclosures in the parent company only financial statements or, if such disclosures are inadequate, to modify our opinion. Our conclusions are based on the audit evidence obtained up to the date of our report. However, future events or conditions may cause Hon Hai to cease to continue as a going concern.
- 5. Evaluate the overall presentation, structure and content of the parent company only financial statements, including the notes, and whether the parent company only financial statements represent the underlying transactions and events in a manner that achieves fair presentation.
- 6. Obtain sufficient appropriate audit evidence regarding the financial information of the entities or business activities within Hon Hai to express an opinion on the parent company only financial statements. We are responsible for the direction, supervision and performance of the audit, and for forming an audit opinion on the parent company only financial statements.

We communicate with those charged with governance regarding, among other matters, the

planned scope and timing of the audit and significant audit findings, including any significant

deficiencies in internal control that we identify during our audit.

We also provide those charged with governance with a statement that we have complied with

relevant ethical requirements regarding independence, and to communicate with them all

relationships and other matters that may reasonably be thought to bear on our independence, and

where applicable, related safeguards.

From the matters communicated with those charged with governance, we determine the key audit

matters for Hon Hai's 2020 parent company only financial statements. We describe these matters in

our report unless law or regulation precludes public disclosure about the matter or when, in extremely

rare circumstances, we determine that a matter should not be communicated in our report because the

adverse consequences of doing so would reasonably be expected to outweigh the public interest

benefits of such communication.

PricewaterhouseCoopers, Taiwan

Hsu, Yung-Chien

**CPA** 

Hsu, Sheng-Chung

Former Securities Commission of the Ministry of Finance

Approval No.: (84) Taiwan-Finance-Securities (6) 13377

**Financial Supervisory Commission** 

Approval No.: Jin-Guan-Zheng-Shen-Zi No. 1010034097

March 30, 2021

381

# Parent Company Only Balance Sheets December 31, 2020 and 2019

Unit: Expressed in thousands of New Taiwan Dollars

			December 31, 2020		December 31, 20	19
Assets	Notes		Amount	%	Amount	%
Current assets						
1100 Cash and cash	6(1)					
equivalents		\$	283,147,770	9	\$ 29,946,068	1
1100 Financial assets at fair	6 (2)					
value through profit or						
loss - current	- (A)		967,325	-	980,454	-
1136 Financial assets at	6 (4)					
amortized cost - current	- / <del>-</del> \		3,000,000	=	-	-
1170 Accounts receivable,	6(5)		252 500 400		421 021 100	
net	7		353,798,480	11	421,831,190	14
1180 Net accounts	7					
receivable - related			227.060.074	7	1.62.005.022	_
parties			237,960,074	7	163,985,832	5
1200 Other receivables	7		930,046	-	1,251,995	-
1210 Other receivables -	7		910 520 026	2.4	925 260 020	20
related parties	((()		810,529,936	24	835,369,029	28
130X Inventory 1410 Prepayments	6(6) 7		82,325,585	2	97,924,242	3
1410 Prepayments 11XX <b>Total current asset</b>	•		771,066		756,593	
11AA 10tai current asset	S		1,773,430,282	53	1,552,045,403	51
Non-current assets			1,//3,430,262		1,332,043,403	31
1517 Financial assets at fair	6 (3)					
value through other	0(3)					
comprehensive income -						
non-current			2,508,831	_	1,505,069	_
1535 Financial assets at	6 (4)		2,500,051		1,505,007	
amortized cost - non-	and 8					
current	una o		22,500	_	329,712	_
1550 Investments accounted	6(7)		22,300		32),712	
for under the equity	0(7)					
method			1,539,863,379	47	1,467,515,183	49
1600 Property, plant and	6(8)		-,,,		-, , ,	
equipment	- (-)		4,137,352	_	4,210,766	_
1755 Right-of-use assets	6(9)		, ,		, ,	
C	and 7		138,408	_	233,644	_
1840 Deferred income tax	6 (26)		,		,	
assets	. ,		2,306,974	-	2,037,418	-
1900 Other non-current						
assets			968,273		783,646	
15XX Total non-current						
assets		-	1,549,945,717	47	1,476,615,438	49
1XXX Total assets		\$	3,323,375,999	100	3,028,660,841	100

(Continued)

# Parent Company Only Balance Sheets December 31, 2020 and 2019

Unit: Expressed in thousands of New Taiwan Dollars

				December 31, 20	20	December 31, 2	2019
	Liabilities and equity	Notes		Amount	%	Amount	%
	Current liabilities	. ,					
2100	Short-term loans	6 (10)	\$	113,123,855	4	\$ 112,180,200	4
2110	Short-term notes and bills payable	6 (11)		37,562,534	1	28,837,201	1
2120	Financial liabilities at fair value through			/ /		-,,	
1	profit or loss - current	( )		2,261,752	_	1,868,454	_
2170	Accounts payable			104,475,755	3	59,560,268	2
2180	Accounts payable - related parties	7		1,176,021,972	35	1,036,020,630	34
2200	Other payables	7		399,162,636	12	367,305,027	12
2230	Current income tax liabilities	6 (26)		5,786,690	_	1,604,512	-
2250	Provisions for liabilities - current	6 (15)		81,915	_	372,980	_
2280	Leasing liabilities - current	7		42,651	_	70,872	_
2300	Other current liabilities	6 (12),		12,031		70,072	
2500	o mer current macmines	(13) and					
		(20)		60,116, 313	2	48,963,961	2
21XX	Total current liabilities	(20)		1,898,636,073	57	1,656,784,105	55
	Non-current liabilities			1,070,030,073		1,030,704,103	
2530	Bonds payable	6 (12)		119,599,388	4	111,787,181	4
2540	Long-term loans	6 (13)		1,000,000	-	14,477,901	4
2570	Deferred income tax liabilities	6 (26)		5,361,244	_	4,074,448	-
2580	Leasing liabilities – non-current	0 (20) 7		100,372	-	165,021	-
2600	Other non-current liabilities	6 (14)					-
25XX		0 (14)		1,401,546		1,387,839	4
	Total non-current liabilities			127,462,550	4	131,892,390	
2XXX	Total liabilities			2,026,098,623	61	1,788,676,495	59
	Equity	6 (1.6)					
	Share capital	6 (16)		400 (000 000		400 (00 00 0	_
3110	Share capital - common stock	- /4 <b>-</b> 5		138,629,906	4	138,629,906	5
	Capital surplus	6 (17)			_		
3200	Capital surplus			202,645,942	6	199,383,371	6
	Retained earnings	6 (18)			_		_
3310	Legal reserve			161,043,748	5	149,512,874	5
3320	Special reserve			102,451,720	3	60,309,927	2
3350	Unappropriated retained earnings			779,836,380	24	794,615,182	26
	Other equity interest	6 (19)					
3400	Other equity interest		(	87,315,126)	(3)	( 102,451,720)	(3)
3500 T	Freasury stocks	6 (16)	(	15,194)		( 15,194)	
3XXX	Total equity			1,297,277,376	39	1,239,984,346	41
	Significant contingent liabilities and	9					
ı	unrecognized contract commitments						
	Significant events after the balance	11					
	sheet date						
3X2X	Total liabilities and equity						
			\$	3,323,375.999	100	\$ 3,028,660,841	100

The accompanying notes are an integral part of these parent company only financial statements. Please refer to it as well.

## <u>Parent Company Only Statements of Comprehensive Income</u> <u>December 31, 2020 and 2019</u>

Unit: Expressed in thousands of New Taiwan Dollars (Except for earnings per share expressed in New Taiwan Dollar)

		2020		2019	
Item	Notes	Amount	%	Amount	%
4000 Operating revenue	6 (20) and 7	\$ 3,060,945,666	100	\$ 2,849,729,987	100
5000 Operating costs	6 (6) (23)				
	(24) and $7$	(3,000,519,878)	<u>98</u> )	( 2,820,591,664 ) (	<u>99</u> )
5900 <b>Operating profit - gross</b>		60,425,788	2	29,138,323	1
Operating expenses	6 (23) (24)				
	and 12 (2)				
6100 Selling expenses		(2,197,101)	-	( 2,299,976)	-
6200 General and administrative					-
expenses		( 6,774,341 )	-	( 7,641,375)	
Research and development					
expenses		( 7,617,439)		( 8,520,297) (	<u> </u>
6000 Total operational expenses		( 16,588,881)		( 18,461,648) (	<u> </u>
6900 Operating profit		43,836,907	2	10,676,675	
Non-operating income and					
expenses					
7100 Interest income	6 (21)	847,867	-	2,602,949	-
7010 Other income		410,204	-	1,040,042	-
7020 Other gains and losses	6 (22)	89,308	-	5,108,008	-
7050 Finance cost	6 (25)	( 3,043,118)	-	( 3,327,491)	-
7070 Shares of profit (loss) of	6 (7)				
subsidiaries, associates and joint					
ventures accounted for under the					
equity method		71,884,083	2	104,561,091	4
7000 Total non-operating income					
and expenses		70,188,344	2	109,984,599	<u>4</u>
7900 Profit before income tax		114,025,251	4	120,661,274	4
7950 Income tax expense	6 (26)	( 12,230,444)	<u> </u>	( 5,352,538)	
8200 Net income for the period		\$ 101,794,807	3	\$ 115,308,736	4

(Continued)

## <u>Parent Company Only Statements of Comprehensive Income</u> <u>December 31, 2020 and 2019</u>

Unit: Expressed in thousands of New Taiwan Dollars (Except for earnings per share expressed in New Taiwan Dollar)

			2020		2019	
Item	Notes		Amount	%	Amount	%
Other comprehensive income -					_	
net						
Components not to be reclassified						
to profit or loss						
8311 Remeasurement of defined	6 (14)					
benefit plan		(\$	47,626)	- (	\$ 7,404)	-
8316 Unrealized gains and losses on	6 (19)					
valuation of investment in equity						
instruments measured at fair value						
through other comprehensive			1.010.770	,	250 500 )	
income	6 (10)		1,018,558	- (	270,789)	-
8330 Shares of other comprehensive	6 (19)					
income of subsidiaries, associates						
and joint ventures accounted for						
under the equity method -						
components not to be reclassified to			20 124 049	1	0.164.400	
profit or loss 8349 Income tax related to	6 (26)		20,124,048	1	8,164,400	-
components that are not reclassified	0 (20)					
1			9,525		1,481	
subsequently to profit or loss 8310 Components not to be			9,323	<u> </u>	1,401	<u> </u>
reclassified to profit or loss - total			21,104,505	1	7,887,688	
Components that may be			21,104,303		7,007,000	
reclassified to profit or loss						
8361 Exchange difference arising from	6 (19)					
translation of foreign operation	0 (17)					
financial statements		(	12,757,150))	- (	47,393,440)(	1
8380 Shares of other comprehensive	6 (19)	(	12,707,100))	(	.,,,,,,,,,,,,,,,,,,,,,,,,,,,,,,,,,,,,,,	- ,
income of subsidiaries, associates	0 (17)					
and joint ventures accounted for						
under the equity method -						
components that may be						
reclassified to profit or loss			2,094,637	- (	1,096,843)	-
8360 Components that may be						
reclassified to profit or loss - total		(	10,662,513)(	-)(	48,490,283 ) (	1)
8300 Other comprehensive income –		`		`		
net		\$	10,441,992	1 (	\$ 40,602,595)(	1)
8500 Total comprehensive income		\$	112,236,799		\$ 74,706,141	3
Earnings per share	6 (27)		, -,		, , , , , , , , , , , , , , , , , , ,	
9750 Basic earnings per share	0 (27)	\$		7.34	\$	8.32
9850 Diluted earnings per share		\$		7.28	\$	8.24
2020 Diluted carnings per snare		Φ		1.40	ψ	0.24

The accompanying notes are an integral part of these parent company only financial statements. Please refer to it as well.

# Parent Company Only Statements of Changes in Equity December 31, 2020 and 2019

# Unit: Expressed in thousands of New Taiwan Dollars

				Retained earnings			Other equi			
<u>2019</u>	Notes	Share capital - common stock	Capital surplus	Legal reserve	Special reserve	Unappropriated retained earnings	Exchange difference arising from translation of foreign operation financial statements	Unrealized gains or losses on financial assets at fair value through other comprehensive income	Treasury stocks	Total
Balance - January 1		\$ 138,629,906	\$ 190,018,456	\$ 136,606,364	\$ 27,539,310	\$ 779,409,554	(\$ 65,399,183)	\$ 5,089,256	(\$ 15,194 )	\$ 1,211,878,469
Net income		-	-	-	-	115,308,736	-	-	-	115,308,736
Other comprehensive income Total comprehensive	6 (19)					(5,923)	(48,490,283_)	7,893,611	(	40,602,595 )
income Earnings allocation and distribution in 2018:	6 (18)	<del>-</del>				115,302,813	(48,490,283_)	7,893,611	<del>-</del>	74,706,141
Legal reserve		-	-	12,906,510	(	12,906,510 )	-	-	-	-
Special reserve		-	-	-	32,770,617 (	32,770,617 )	-	-	-	-
Cash dividends		-	-	-	- (	55,451,962 )	-	-	- (	55,451,962 )
Changes in equity of associates and joint ventures accounted for under the equity method Recognition of adjustments	6 (17)	-	( 950,756 )	-	- (	513,217 )	-	-	- (	1,463,973 )
arising from changes in percentage of ownership in subsidiaries Subsidiaries' disposal of equity instruments measured	6 (17)	-	10,315,671	-	-	-	-	-	-	10,315,671
at fair value through other comprehensive income		<del>_</del>	<u> </u>	<u>-</u>	<u> </u>	1,545,121		(1,545,121_)	<u> </u>	<u>-</u> _
Balance - December 31		\$ 138,629,906	\$ 199,383,371	\$ <u>149,512,874</u>	\$ 60,309,927	\$794,615,182	(\$ 113,889,466 )	\$11,437,746	(\$ _15,194 )	\$ 1,239,984,346

(continued)

# HON HAI PRECISION INDUSTRY CO., LTD. Parent Company Only Statements of Changes in Equity December 31, 2020 and 2019

Unit: Expressed in thousands of New Taiwan Dollars

				Retained earnings			Other eq			
<u>2020</u>	Notes	Share capital - common stock	Capital surplus	Legal reserve	Special reserve	Unappropriated retained earnings	Exchange difference arising from translation of foreign operation financial statements	Unrealized gains or losses on financial assets at fair value through other comprehensive income	Treasury stocks	Total
Balance - January 1		\$ 138,629,906	\$ 199,383,371	\$ 149,512,874	\$ 60,309,927	\$ 794,615,182	(\$ 113,889,466)	\$ 11,437,746	(\$ 15,194 )	\$ 1,239,984,346
Net income		-	-	-	-	101,794,807	-	-	-	101,794,807
Other comprehensive income Total comprehensive	6 (19)					(38,101)	(10,662,513_)	21,142,606		10,441,992
income			<u>-</u> _			101,756,706	(10,662,513_)	21,142,606	<u>-</u> _	112,236,799
Earnings allocation and distribution in 2019:	6 (18)									
Legal reserve		-	-	11,530,874		( 11,530,874 )	-	-	-	-
Special reserve		-	-	-	42,141,793	( 42,141,793 )	-	-	-	-
Cash dividends		-	-	-	-	( 58,224,561 )	-	-	-	( 58,224,561 )
Changes in equity of associates and joint ventures accounted for under the equity method Recognition of adjustments	6 (17)	-	10,032	-	-	18,221	-	-	-	28,253
arising from changes in percentage of ownership in subsidiaries Subsidiaries' disposal of equity instruments measured	6 (17)	-	3,252,539	-	-	-	-	-	-	3,252,539
at fair value through other comprehensive income						(4,656,501)	<u> </u>	4,656,501		
Balance - December 31		\$ 138,629,906	\$ 202,645,942	\$ <u>161,043,748</u>	\$ <u>102,451,720</u>	\$ 779,836,380	(\$ 124,551,979 )	\$ 37,236,853	(\$ 15,194 )	\$ <u>1,297,277,376</u>

The accompanying notes are an integral part of these parent company only financial statements. Please refer to it as well.

# Parent Company Only Statements of Cash Flows December 31, 2020 and 2019

Unit: Expressed in thousands of New Taiwan Dollars

	Notes 2020		2020	2019		
CASH FLOWS FROM OPERATING ACTIVITIES			_		_	
Profit before tax		\$	114,025,251	\$	120,661,274	
Adjustments						
Adjustments to reconcile profit(loss)						
Effect of foreign exchange on foreign			4 (= 404 )	,		
currency cash	<i>(</i> (2.2)	(	167,481 )	(	474,327 )	
Depreciation expense	6 (23)		458,899		536,673	
Amortization expense	6 (23)		347,786		360,589	
Loss on expected credit impairment	12 (2)		1,017,112		1,322,661	
Gain on disposal or retirement of property,	6 (22)	,	20.505	,	0.204)	
plant and equipment	<i>(</i> (2.2)	(	30,505)	(	8,204)	
Gain on disposal of investment	6 (22)		-	(	1,692,822)	
Net (Gain) loss on financial assets or	6 (22)					
liabilities measured at fair value through profit or			4.0.50.000	,	2.250.264)	
loss	<i>(</i> ( <b>5</b> )		4,950,322	(	3,258,264)	
Share of profit or loss of associates and joint	6 (7)	,	<b>51</b> 004 002 \	,	104 5(1 001)	
ventures accounted for under the equity method		(	71,884,083 )	(	104,561,091 )	
Valuation of long-term loans in foreign			22.472	,		
currency	- (a =)		32,472	(	5,326)	
Interest expense	6 (25)		2,955,602		3,200,827	
Interest income	6 (21)	(	847,867)	(	2,602,949)	
Dividend income			-	(	8,878)	
Changes in operating assets and liabilities						
Changes in operating assets, net						
Financial assets mandatorily measured at						
fair value through profit or loss		(	4,543,895)		5,508,415	
Notes receivable			10,252		5,008	
Accounts receivable			67,534,666	(	9,498,486)	
Accounts receivable - related parties		(	73,765,660)	(	33,015,712)	
Other receivables			290,462		5,554,659	
Inventory			15,598,657	(	18,521,466)	
Prepayments		(	14,473 )	(	308,756)	
Changes in operating liabilities, net						
Accounts payable			44,915,487	(	1,263,882)	
Accounts payable - related parties			140,001,342		7,773,850	
Other payables		(	77,861,715 )	(	36,963,867)	
Other current liabilities			7,605,040	(	3,410,710)	
Provisions for liabilities - current		(	291,065)	(	225,189)	
Accrued pension liabilities		(	33,919)	(	53,410)	
Cash inflow (outflow) generated from operating						
activities			170,302,687	(	70,949,383)	
Income taxes paid		(	7,021,501)	(	19,459,665)	
Cash inflow (outflow) generated from						
operating activities, net			163,281,186	(	90,409,048)	
			(Continued)			

# HON HAI PRECISION INDUSTRY CO., LTD.

# Parent Company Only Statements of Cash Flows December 31, 2020 and 2019

Unit: Expressed in thousands of New Taiwan Dollars

	Notes		2020		2019
CASH FLOWS FROM INVESTING ACTIVITIES		_		-	
Acquisition of investments accounted for under	6(7)				
the equity method	. ,	(\$	13,277.607)	(\$	20,716,326)
Acquisition of property, plant and equipment	6 (28)	Ì	470,260)	Ì	1,568,320)
Decrease (increase) in other assets		(	169,143)	(	101,794)
Other receivables - related parties			22,182,739		27,172,007
Decrease (increase) in financial assets at amortized					
cost - current		(	3,000,000)		3,500,000
Disposal of property, plant and equipment	6 (28)		44,804		3,223,112
Decrease in receivables arising from purchase of					
raw materials on behalf of others			110,138,809		101,505,304
Interest received			844,961		1,625,462
Dividend received			21,586,132		16,522,368
Return of capital from investments accounted for	6 (7)				
using equity method			5,721,800		<u>-</u>
Cash inflow generated from investing		·	_		_
activities, net			143,602,235		131,161,813
CASH FLOWS FROM FINANCING ACTIVITIES			_	<u>-</u>	_
Increase (decrease) in short-term loans			943,655	(	41,582,000)
Increase in short-term notes and bills payables			8,700,000		10,400,000
Issuance of corporate bonds payable			33,050,000		5,950,000
Repayments of corporate bonds		(	27,100,000)	(	11,000,000)
Redemption of overseas corporate bonds		(	1,817,558)		-
Borrowing of long-term loans			-		1,000,000
Repayments of long-term loans		(	6,574,507)	(	138,975)
Cash dividends paid	6(18)	(	58,224,561)	(	55,451,962)
Interest Paid		(	2,724,823 )	(	3,248,896)
Repayment of leasing principal		(	101,406)	(	99,272)
Cash outflow generated from financing					
activities, net		(	53,849,200)	(	94,171,105)
Effects of foreign exchange rates			167,481		474,327
Increase (decrease) in cash and cash equivalents		·	253,201,702	(	52,944,013)
Cash and cash equivalents, beginning of period			29,946,068	· 	82,890,081
Cash and cash equivalents, end of period		\$	283,147,770	\$	29,946,068
	0.1				

The accompanying notes are an integral part of these parent company only financial statements. Please refer to it as well.

# HON HAI PRECISION INDUSTRY CO., LTD. NOTES TO THE PARENT COMPANY ONLY FINANCIAL STATEMENTS FOR THE YEARS ENDED DECEMBER 31, 2020 AND 2019

(EXPRESSED IN THOUSANDS OF NEW TAIWAN DOLLARS, EXCEPT AS OTHERWISE INDICATED)

#### 1. HISTORY AND ORGANIZATION

Hon Hai Precision Industry Co., Ltd. ("the Company") was incorporated as a company limited by shares under the provisions of the Company Act of the Republic of China (R.O.C.). The Company is primarily engaged in the manufacture, sales and service of connectors, case, thermal module, wired/wireless communication products, optical products, power supply modules, and assemblies for use in the IT, communications, automotive equipment, precision molding, automobile, and consumer electronics industries.

# 2. THE DATE OF AUTHORIZATION FOR ISSUANCE OF THE FINANCIAL STATEMENTS AND PROCEDURES FOR AUTHORIZATION

The Parent Company Only Financial Statements were authorized and issued by the Board of Directors on March 30, 2021.

#### 3. <u>APPLICATION OF NEW STANDARDS, AMENDMENTS AND INTERPRETATIONS</u>

(1) Effect of the adoption of new issuances of or amendments to International Financial Reporting Standards ("IFRS") as endorsed by the Financial Supervisory Commission ("FSC")

New, amended and revised International Financial Reporting Standards ("IFRS") that have been endorsed by the FSC and become effective from 2020 are stated as follows:

	Effective Date by
	International
	Accounting Standards
New Standards, Interpretations and Amendments	Board
Amendments to IAS 1 and IAS 8 Disclosure Initiative -	January 1, 2020
Definition of Material	January 1, 2020
Amendments to IFRS 3 Definition of a Business	January 1, 2020
Amendments to IFRS 9, IAS 39, and IFRS 7 Interest Rate	January 1, 2020
Benchmark Reform	
Amendments to IFRS 16 Covid-19-Related Rent	June 1, 2020 (Note)
Concessions	
Note: The FSC allows early application on January 1, 2020	

The aforementioned standards and interpretations have no significant impact on the Company's financial position and financial performance based on the Company's assessment.

Effective Date by

# (2) Effect of new issuances of or amendments to IFRSs as endorsed by the FSC but not yet adopted by the Company

New, amended and revised International Financial Reporting Standards ("IFRS") that have been endorsed by the FSC and become effective from 2021 are stated as follows:

	Effective Date by
	International Accounting
New Standards, Interpretations and Amendments	Standards Board
Amendments to IFRS 4 Temporary Exemption from	Ionuami 1 2021
Applying IFRS 9	January 1, 2021
Amendments to IFRS 9, IAS 39, IFRS 7, IFRS 4, and IFRS	January 1, 2021
16 Interest Rate Benchmark Reform - Phase II	

The aforementioned standards and interpretations have no significant impact on the Company's financial position and financial performance based on the Company's assessment.

#### (3) Effect of IFRSs issued by IASB but not yet endorsed by the FSC

New standards, interpretations and amendments issued by IASB but not yet included in the IFRSs as endorsed by the FSC are as follows:

New Standards, Interpretations and Amendments	Effective Date by International Accounting Standards Board
Amendments to IFRS 3 Reference to the Conceptual Framework	January 1, 2022
Amendments to IFRS 10 and IAS 28 Sale or Contribution of Assets between an Investor and Its Associate or Joint Venture	To be determine by International Accounting Standards Board
IFRS 17 Insurance Contracts	January 1, 2023
Amendments to IFRS 17 Insurance Contracts	January 1, 2023
Amendments to IAS 1 Classification of Liabilities as Current or Non-current	January 1, 2023
Amendments to IAS 1 Disclosure of Accounting Policies	January 1, 2023
Amendments to IAS 8 Definition of Accounting Estimates	January 1, 2023
Amendments to IAS 16 Property, Plant and Equipment - Proceeds before Intended Use	January 1, 2022
Amendments to IAS 37 Onerous Contracts - Cost of Fulfilling a Contract	January 1, 2022
Annual Improvements - 2018-2020 Cycle	January 1, 2022

The aforementioned standards and interpretations have no significant impact on the Company's financial position and financial performance based on the Company's assessment.

#### 4. SUMMARY OF SIGNIFICANT ACCOUNTING POLICIES

Significant accounting policies adopted during the preparation of the parent company only financial statements are described as follows: Unless otherwise stated, such policies are consistently applicable to all the periods presented.

#### (1) <u>Compliance statement</u>

The parent company only financial statements have been prepared in accordance with the Regulations Governing the Preparation of Financial Reports by Securities Issuers.

#### (2) <u>Basis of preparation</u>

- A. Except for the following items, these parent company only financial statements have been prepared under the historical cost convention:
  - (a) Financial assets and financial liabilities (including derivative instruments) at fair value through profit or loss.
  - (b) Financial assets at fair value through other comprehensive income.
  - (c) Defined benefit liabilities recognized based on the net amount of pension fund assets less present value of defined benefit obligation.
- B. The preparation of financial statements in conformity with International Financial Reporting Standards, International Accounting Standards, IFRIC Interpretations, and SIC Interpretations as endorsed by the FSC (collectively referred herein as the "IFRSs") requires the use of certain critical accounting estimates. It also requires management to exercise its judgment in the process of applying the Company's accounting policies. The areas involving a higher degree of judgment or complexity, or areas where assumptions and estimates are significant to the parent company only financial statements are disclosed in Note 5.

#### (3) Foreign currency translation

- A. The parent company only financial statements are presented in NTD, which is the Company's functional and presentation currency.
- B. Foreign currency transactions and balances
  - (a) Foreign currency transactions are translated into the functional currency using the exchange rates prevailing at the dates of the transactions or valuation where items are remeasured. Foreign exchange gains and losses resulting from the settlement of such transactions are recognized in profit or loss in the period in which they arise.
  - (b) Monetary assets and liabilities denominated in foreign currencies at the period end are retranslated at the exchange rates prevailing at the balance sheet date. Exchange differences arising upon re-translation at the balance sheet date are recognized in profit or loss in the period in which they arise.
  - (c) Non-monetary assets and liabilities denominated in foreign currencies held at fair value through profit or loss are re-translated at the exchange rates prevailing at the balance sheet date; their translation differences are recognized in profit or loss in the period in which they arise. Non-monetary

assets and liabilities denominated in foreign currencies held at fair value through other comprehensive income are re-translated at the exchange rates prevailing at the balance sheet date; their translation differences are recognized in other comprehensive income. However, non-monetary assets and liabilities denominated in foreign currencies that are not measured at fair value are translated using the historical exchange rates at the dates of the initial transactions.

(d) All foreign exchange gains and losses are presented in the statements of comprehensive income within "other gains and losses".

#### C. Translation of foreign operations

- (a) The operating results and financial position of all the group entities and associates that have a functional currency different from the presentation currency are translated into the presentation currency as follows:
  - i. Assets and liabilities for each balance sheet presented are translated at the closing exchange rate at the date of that balance sheet;
  - ii. Income and expenses for each statement of comprehensive income are translated at average exchange rates of the period; and
  - iii. All resulting exchange differences are recognized in other comprehensive income.
- (b) When the foreign operation of an associate is partially disposed of or sold, exchange differences that were recorded in other comprehensive income are proportionately reclassified to profit or loss as part of the gain or loss on sale. In addition, if the Company still retains partial interest in the former foreign associate after losing significant influence over the former foreign associate, such transactions should be accounted for as disposal of all interest in these foreign operations.
- (c) When the foreign operation partially disposed of or sold is a subsidiary, cumulative exchange differences that were recorded in other comprehensive income are proportionately transferred to the non-controlling interest in this foreign operation. In addition, even when the Company retains partial interest in the former foreign subsidiary after losing control of the former foreign subsidiary, such transactions should be accounted for as disposal of all interest in the foreign operation.
- (d) Goodwill and fair value adjustments arising from the acquisition of a foreign unit are deemed as assets and liabilities of the foreign unit, which are translated at the exchange rate at the end of the period.

#### (4) <u>Classification of current and non-current items</u>

- A. Assets that meet one of the following criteria are classified as current assets;
  - (a) Assets arising from operating activities that are expected to be realized, or are intended to be sold or consumed within the normal operating cycle;

- (b) Assets held mainly for trading purposes;
- (c) Assets that are expected to be realized within 12 months after the balance sheet date; or
- (d) Cash and cash equivalents, excluding restricted cash and cash equivalents and those that are to be exchanged or used to settle liabilities more than 12 months after the balance sheet date.

Assets that meet none of the above criteria are classified by the Company as noncurrent assets.

- B. Liabilities that meet one of the following criteria are classified as current liabilities.
  - (a) Liabilities that are expected to be settled within the normal operating cycle;
  - (b) Liabilities held mainly for trading purposes;
  - (c) Liabilities that are to be settled within 12 months after the balance sheet date;
  - (d) Liabilities for which the repayment date cannot be extended unconditionally to more than 12 months after the balance sheet date. Terms of a liability that could, at the option of the counterparty, result in its settlement by the issue of equity instruments do not affect its classification.

Liabilities that meet none of the above criteria are classified by the Company as non-current liabilities.

#### (5) Cash equivalents

Cash equivalents refer to short-term, highly liquid investments that are readily convertible to known amounts of cash and which are subject to an insignificant risk of changes in value. Time deposits that meet the above criteria and are held for the purpose of meeting short-term cash commitment in operations are classified as cash equivalents.

#### (6) Financial assets at fair value through profit or loss

- A. Financial assets at fair value through profit or loss are financial assets that are not measured at amortized cost or fair value through other comprehensive income.
- B. On a regular way purchase or sale basis, financial assets at fair value through profit or loss are recognized and derecognized using trade date accounting.
- C. At initial recognition, the Company measures the financial assets at fair value and recognizes the transaction costs in profit or loss. The Company subsequently measures the financial assets at fair value, and recognizes the gain or loss in profit or loss.
- D. The Company recognizes the dividend income in profit or loss when the right to receive payment is established, future economic benefits associated with the dividend flows to the Company, and the amount of the dividend can be measured reliably.

## (7) <u>Financial assets at fair value through other comprehensive income</u>

A. Financial assets at fair value through other comprehensive income comprise equity instruments which are not held for trading, and for which the Company has

made an irrevocable election at initial recognition to recognize changes in fair value in other comprehensive income and debt instruments which meet all of the following criteria:

- (a) The objective of the Company's business model is achieved both by collecting contractual cash flows and selling financial assets; and
- (b) The assets' contractual cash flows represent solely payments of principal and interest on the principal outstanding.
- B. On a regular way purchase or sale basis, financial assets at fair value through other comprehensive income are recognized and derecognized using trade date accounting.
- C. At initial recognition, the Company measures the financial assets at fair value plus transaction costs. The Company subsequently measures the financial assets at fair value:
  - (a) The changes in fair value of equity instruments that were recognized in other comprehensive income. Cumulative gain or loss previously recognized in comprehensive income are reclassified to retained earnings and are not reclassified to profit or loss following the derecognition of the instrument. The Company recognizes the dividend income in profit or loss when the right to receive payment is established, future economic benefits associated with the dividend flows to the Company, and the amount of the dividend can be measured reliably.
  - (b) The changes in fair value of debt instruments are recognized in other comprehensive income. Before derecognization, impairment loss, interest income and gain or loss on foreign exchange which are recognized in profit or loss. When the financial asset is derecognised, the cumulative gain or loss previously recognized in other comprehensive income is reclassified from equity to profit or loss.

#### (8) Financial assets at amortized cost

- A. Financial assets at amortized cost are those that meet all of the following criteria:
  - (a) The objective of the Company's business model is achieved by collecting contractual cash flows; and
  - (b) The assets' contractual cash flows represent solely payments of principal and interest on the principal amount outstanding.
- B. On a regular way purchase or sale basis, financial assets at amortized cost are recognized and derecognized using trade date accounting.
- C. At initial recognition, the Company measures the financial assets at fair value plus transaction costs. Subsequently, impairment loss on and interest income from these financial assets is recognized using the effective interest method in accordance with the amortization procedure. A gain or loss is recognized in profit or loss when the asset is derecognized

D. The Company's time deposits which do not fall under cash equivalents are those with a short maturity period and are measured at initial investment amount as the effect of discounting is immaterial.

#### (9) Accounts and notes receivable

- A. Accounts and notes receivable entitle an unconditional legal right to receive consideration in exchange for transferred goods or rendered services.
- B. The short-term accounts and notes receivable without bearing interest are subsequently measured at initial invoice amount as the effect of discounting is immaterial.
- C. The Company's operating pattern of accounts receivable that are expected to be factored is for the purpose of selling, and the accounts receivable are subsequently measured at fair value, with any changes in fair value recognized in profit or loss.

### (10) <u>Impairment of financial assets</u>

For debt instruments measured at fair value through other comprehensive income, financial assets at amortized cost, and accounts receivable containing a significant financing component, the Company measures, at each balance sheet date, the impairment provision at 12 months expected credit losses if there has no significant increase in credit risk since initial recognition or measures the impairment provision for the lifetime expected credit losses (ECLs) if such credit risk has increased since initial recognition after taking into consideration all reasonable and verifiable information that includes forecasts. On the other hand, for accounts receivable or contract assets that do not contain a significant financing component, the Company recognizes the impairment provision for lifetime ECLs.

#### (11) Derecognition of financial assets

The Company derecognizes a financial asset when one of the following conditions is met:

- A. The contractual rights to receive the cash flows from the financial asset expire.
- B. The contractual rights to receive cash flows of the financial asset have been transferred and the Company has transferred substantially all risks and rewards of ownership of the financial asset.
- C. The contractual rights to receive cash flows of the financial asset have been transferred; and the Company has not retained control of the financial asset.

# (12) <u>Lessor Leasing Transaction - Lease Receivable/Operating lease (lessor)</u>

Lease income from an operating lease (net of any incentives given to the lessee) is recognized in profit or loss on a straight-line basis over the lease term.

#### (13) <u>Inventories</u>

Inventories are measured at the lower of cost and net realizable value. Cost is determined using the weighted-average cost method. The cost of finished goods and goods in process comprises raw materials, direct labor, other direct costs and related

production overheads (allocated based on normal operating capacity). However, loan costs are excluded. The item-by-item approach is used in applying the lower of cost and net realizable value. Net realizable value is the estimated selling price in the ordinary course of business, less the estimated cost of completion and applicable variable selling expenses.

#### (14) <u>Investments accounted for under the equity method / subsidiaries and associates</u>

- A. Subsidiaries are entities controlled by the Company (including structured entities). The Company controls the entity when the Company is exposed, or has rights, to variable returns from its involvement with the entity and has the ability to affect those returns through its power over the entity.
- B. All unrealized profit or loss resulting from transactions between the Company and its subsidiaries have been eliminated in full. Accounting policies of subsidiaries have been adjusted when necessary in order to be consistent with those of the Company.
- C. The Company's share of profit or loss in subsidiaries after acquisition is recognized in profit or loss, whereas its share of other comprehensive income in subsidiaries after acquisition is recognized in other comprehensive income. If the Company's share of loss in a subsidiary exceeds its share of equity in such a subsidiary, the Company continues to recognize losses in its shareholding percentage.
- D. If a change in shareholding in a subsidiary does not result in a loss of control (i.e. transactions with non-controlling interests), such a change is accounted for as an equity transaction, that is, a transaction with owners in their capacity as owners. Any difference between the amount by which the non-controlling interests are adjusted and the fair value of the consideration paid or received is recognized directly in equity.
- E. Associates are all entities over which the Company has significant influence but no control. In general, it is presumed that an investor has significant influence if the investor holds directly or indirectly 20% or more of the voting power of the investee. Investments in associates are accounted for under the equity method and are recognized at cost after acquisition.
- F. The Company's share of profits or losses after the acquisition of associates is recognized in profit or loss, and its share of other comprehensive income after acquisition is recognized in other comprehensive income. When the Company's share of losses in an associate equals or exceeds its interest in the associate, including any other unsecured receivables, the Company does not recognize further losses, unless it has incurred legal or constructive obligations or made payments on behalf of the associate.
- G. When changes in an associate's equity do not arise from profit or loss or other comprehensive income of the associate and such changes do not affect the

- Company's shareholding percentage of the associate, the Company recognizes change in ownership interests in the associate in "capital surplus" in proportion to its shareholding.
- H. Unrealized gains or losses on transactions between the Company and its associates are eliminated to the extent of the Company's interest in the associates. Unrealized losses are also eliminated unless the transaction provides evidence of an impairment of the asset transferred. Accounting policies of associates have been adjusted where necessary to ensure consistency with the policies adopted by the Company.
- In case an associate issues new shares and the Company does not subscribe or acquire new shares proportionately, which results in a change in the Company's ownership percentage of the associate but maintains significant influence on the associate, then "capital surplus" and "investments accounted for under the equity method" shall be adjusted for the increase or decrease of its share of equity interest. If the above condition causes a decrease in the Company's ownership percentage of the associate, in addition to the above adjustment, the amounts previously recognized in other comprehensive income in relation to the associate are reclassified to profit or loss proportionately on the same basis as would be required if the relevant assets or liabilities were disposed of.
- J. Upon loss of significant influence over an associate, the Company remeasures any investment retained in the former associate at its fair value. Any difference between fair value and carrying amount is recognized in profit or loss.
- K. When the Company disposes of its investment in an associate and loses significant influence over this associate, the amounts previously recognized in other comprehensive income in relation to the associate are reclassified to profit or loss, on the same basis as would be required if the relevant assets or liabilities were disposed of. That is, if any gains or losses previously recognized in other comprehensive income are to be reclassified to profit or loss upon disposal of related assets or liabilities, such gains or losses, when the Company losses significant influence over the associates, are reclassified from equity to profit or loss. If it still retains significant influence over this associate, the amounts previously recognized in other comprehensive income in relation to the associate are reclassified to profit or loss proportionately in accordance with the aforementioned approach.
- L. According to Regulations Governing the Preparation of Financial Reports by Securities Issuers, the profit or loss of the period and other comprehensive income presented in parent company only financial statements shall be the same as the allocations of profit or loss of the period and of other comprehensive income attributable to owners of the parent presented in the financial statements prepared on a consolidated basis, and the owners' equity presented in the parent company

only financial statements shall be the same as the equity attributable to owners of the parent presented in the financial statements prepared on a consolidated basis.

#### (15) Property, plant and equipment

- A. Property, plant and equipment are initially recorded at cost. Borrowing costs incurred during the construction period are capitalized.
- B. Subsequent costs are included in the asset's carrying amount or recognized as a separate asset, as appropriate, only when it is probable that future economic benefits associated with the item will flow to the Company and the cost of the item can be measured reliably. The carrying amount of the replaced part is derecognized. All other repairs and maintenance are recognized as profit or loss during the financial period in which they are incurred.
- C. While land is not depreciated, other property, plant and equipment that apply cost model are depreciated using the straight-line method to allocate their cost over their estimated useful lives. If each component of property, plant and equipment is significant in relation to the total cost of the item, it must be depreciated separately.
- D. The assets residual values, useful lives and depreciation methods are reviewed, and adjusted if appropriate, at each financial year-end. If expectations for the assets residual values and useful lives differ from previous estimates or the patterns of consumption of the assets future economic benefits embodied in the assets have changed significantly, any change is accounted for as a change in estimate under IAS 8, "Accounting Policies, Changes in Accounting Estimates and Errors." from the date of the change. Useful lives of property, plant and equipment are as follows:

Buildings and structures $15 \sim 51$  years( Buildings and auxiliary facilities $6 \sim 11$  years)Machinery and equipment $3 \sim 9$  yearsOther assets $1 \sim 6$  years

#### (16) Lessee Leasing Transaction – Right-of-use Assets/Leasing liabilities

- A. Leased assets are recognized as right-of-use assets and leasing liabilities as of the date they become available to the Company. When a lease contract is a short-term lease or a lease of a low-value asset, the lease payment is recognized as an expense over the leasing period using the straight-line method.
- B. Leasing liabilities are recognized at the commencement date of the lease at the present value of unpaid lease payments discounted by the interest rate on the Company's incremental borrowings, which include:
  - (a) fixed payments, less any lease incentives that may be received;
  - (b) variable lease payments that depend on a certain index or rate;
  - (c) expected amount paid by the Company under the residual value guarantee;

- (d) the exercise price of purchasing the option if the lessee can be reasonably certain that such option will be exercised; and
- (e) penalties to be paid for lease termination if lessor intends to exercise the lease termination option during the leasing period.

The leasing liabilities are measured subsequently using the cost amortized by the interest bill, which provides for interest expense over the term of the lease. When a change in non-contractual results in a change in the leasing period or lease payment, the leasing liability is reassessed and the right-of-use asset is remeasured.

- C. Right-of-use assets are recognized at cost at the commencement date of the lease, which includes:
  - (a) the initial measurement amount of the leasing liability;
  - (b) any lease payments made on or before the commencement date;
  - (c) any initial direct costs incurred; and
  - (d) estimated costs for demolition, removal of the subject asset and location of the recovery period, or restoration of the subject asset to the condition required in the terms and conditions of the lease.

The leasing liabilities are measured subsequently using the cost model, depreciation expenses are provided at the earlier of the end of the useful life of the right-of-use period or the end of the leasing period. When the lease liabilities are remeasured, the right-of-use asset will adjust any amount of remeasurement of the leasing liabilities.

D. For lease modifications that reduce the scope of the lease, the lessee shall reduce the carrying amount of the right-of-use asset to reflect the partial or full termination of the lease and recognizes the difference between this amount and the re-measurement amount of the lease liability in profit or loss.

#### (17) Impairment of non-financial assets

The Company assesses at each balance sheet date the recoverable amounts of those assets where there is an indication that they are impaired. An impairment loss is recognized for the amount by which the asset's carrying amount exceeds its recoverable amount. The recoverable amount is the higher of an asset's fair value less disposal costs or value in use. Except for goodwill, when the circumstances or reasons for recognizing impairment loss for an asset in prior periods no longer exist or diminish, the impairment loss is reversed. The increased carrying amount due to reversal should not be more than what the depreciated or amortized historical cost would have been if the impairment had not been recognized.

#### (18) Loans

A. Loans comprise long-term and short-term bank loans. Loans are recognized initially at fair value, net of transaction costs incurred. Loans are subsequently stated at amortized cost; any difference between the proceeds (net of transaction

- costs) and the redemption value is recognized in profit or loss over the period of the loans using the effective interest method.
- B. Fees paid on the establishment of loan facilities are recognized as transaction costs of the loan to the extent that it is probable that some or all of the facility will be drawn down. In this case, the fee is deferred until the draw-down occurs. To the extent there is no evidence that it is probable that some or all of the facility will be drawn down, the fee is capitalized as a prepayment for liquidity services and amortized over the period of the facility to which it relates.

#### (19) Notes and accounts payable

- A. Accounts payable are liabilities for purchases of raw materials, goods or services and notes payable are those resulting from operating and non-operating activities.
- B. The short-term notes and accounts payable without bearing interest are subsequently measured at initial invoice amount as the effect of discounting is immaterial.

### (20) <u>Financial liabilities at fair value through profit or loss</u>

- A. Financial liabilities are classified in this category of held for trading if acquired principally for the purpose of repurchasing in the short-term. Derivatives are also categorized as financial liabilities held for trading unless they are designated as hedges. Financial liabilities that meet one of the following criteria are designated as measured at fair value through profit or loss at initial recognition:
  - (a) Hybrid (combined) contracts; or
  - (b) They eliminate or significantly reduce a measurement or recognition inconsistency; or
  - (c) They are managed and their performance is evaluated on a fair value basis, in accordance with a documented risk management policy.
- B. At initial recognition, the Company measures the financial liabilities at fair value and recognizes the transaction costs in profit or loss. The Company subsequently measures the financial liabilities at fair value, and recognizes the gain or loss in profit or loss.
- C. If the credit risk results in fair value changes in financial liabilities designated as measured at fair value through profit or loss, they are recognized in other comprehensive income in the circumstances other than avoiding accounting mismatch or recognizing in profit or loss for loan commitments or financial guarantee contracts.

#### (21) Ordinary corporate bonds payable

Ordinary corporate bonds issued by the Company are initially recognized at fair value less transaction costs. Any difference between the proceeds (net of transaction costs) and the redemption value is presented as an addition to or deduction from corporate bonds payable, which is amortized to profit or loss over the period of bond circulation using the effective interest method as an adjustment to "finance costs"

#### (22) <u>Convertible corporate bonds payable</u>

Convertible corporate bonds issued by the Company contain conversion options (that is, the bondholders have the right to convert the bonds into the Company's common shares by exchanging a fixed amount of cash for a fixed number of common shares), call options and put options. The Company classifies the bonds payable upon issuance as a financial asset, a financial liability or an equity instrument in accordance with the contract terms. They are accounted for as follows:

- A. The host contracts of corporate bonds are initially recognized at fair value. Any difference between the initial recognition and the redemption value is accounted for as the premium or discount on bonds payable and subsequently is amortized in profit or loss as an adjustment to "finance costs" over the period of circulation using the effective interest method.
- B. The embedded conversion options which meet the definition of an equity instrument are initially recognized in "capital surplus—share options" at the residual amount of total issue price less the amount of financial assets or financial liabilities at fair value through profit or loss and bonds payable as stated above. Conversion options are not subsequently remeasured.
- C. Any transaction costs directly attributable to the issuance are allocated to each liability and equity component in proportion to the initial carrying amount of each abovementioned item.
- D. When bondholders exercise conversion options, the liability component of the bonds shall be remeasured on the conversion date. The issuance cost of converted common shares is the total book value of the abovementioned liability component and "capital surplus—share options".

#### (23) <u>Derecognition of financial liabilities</u>

A financial liability is derecognized when the obligation specified in the contract is either discharged or cancelled or expires.

#### (24) Offsetting financial instruments

Financial assets and liabilities are offset and reported in the net amount in the balance sheet when there is a legally enforceable right to offset the recognized amounts and there is an intention to settle on a net basis or realize the asset and settle the liability simultaneously.

#### (25) Non-hedging and embedded derivatives

- A. Non-hedging derivatives are initially recognized at fair value on the date a derivative contract is entered into and recorded as financial assets or financial liabilities at fair value through profit or loss. They are subsequently remeasured at fair value and the gains or losses are recognized in profit or loss.
- B. Under the financial assets, the hybrid contracts embedded with derivatives are initially recognized as financial assets at fair value through profit or loss, financial

- assets at fair value through other comprehensive income and financial assets at amortized cost based on the contract terms.
- C. Under the non-financial assets, whether the hybrid contracts embedded with derivatives are accounted for separately at initial recognition is based on whether the economic characteristics and risks of an embedded derivative are closely related in the host contract. When they are closely related, the entire hybrid instrument is accounted for by its nature in accordance with the applicable standard. When they are not closely related, the derivative is accounted for differently from the host contract as derivative while the host contract is accounted for by its nature in accordance with the applicable standard. Alternatively, the entire hybrid instrument is designated as financial liabilities at fair value through profit or loss upon initial recognition.

#### (26) Provisions

Provisions include warranty, decommissioning liabilities and litigation compensation are recognized when the Company has a present legal or constructive obligation as a result of past events, and it is probable that an outflow of economic resources will be required to settle the obligation and the amount of the obligation can be reliably estimated. Provisions are measured at the present value of the expenditures expected to be required to settle the obligation on the balance sheet date, which is discounted using a pre-tax discount rate that reflects the current market assessments of the time value of money and the risks specific to the obligation. When discounting is used, the increase in the provision due to passage of time is recognized as interest expense. Provisions are not recognized for future operating losses.

#### (27) <u>Employee benefits</u>

#### A. Short-term employee benefits

Short-term employee benefits are measured at the undiscounted amount of the benefits expected to be paid in respect of service rendered by employees in a period and should be recognized as expense in that period when the employees render service.

#### B. Pensions

#### (a) Defined contribution plans

For defined contribution plans, the contributions are recognized as pension expense when they are due on an accrual basis. Prepaid contributions are recognized as an asset to the extent of a cash refund or a reduction in the future payments.

#### (b) Defined benefit plans

i. Net obligation under a defined benefit plan is defined as the present value of an amount of pension benefits that employees will receive on retirement for their services with the Company in current period or prior periods. The liability recognized in the balance sheet in respect

of defined benefit pension plans is the present value of the defined benefit obligation at the balance sheet date less the fair value of plan assets. The net defined benefit obligation is calculated annually by independent actuaries using the projected unit credit method. The rate used to discount is determined by using interest rates of high-quality corporate bonds that are denominated in the currency in which the benefits will be paid, and that have terms to maturity approximating to the terms of the related pension liability; when there is no deep market in high-quality corporate bonds, the Company uses interest rates of government bonds (at the balance sheet date) instead.

- ii. Remeasurements arising from defined benefit plans are recognized in other comprehensive income in the period in which they arise and are recorded as retained earnings.
- C. Employees' compensation and directors' and supervisors' remuneration Employees' compensation and directors' and supervisors' remuneration are recognized as expense and liability, provided that such recognition is required under legal or constructive obligation and those amounts can be reliably estimated. Any difference between the resolved amounts and the subsequently actual distributed amounts is accounted for as changes in accounting estimates. If employee compensation is paid by shares, the Company calculates the number of shares based on the closing price at the previous day of the board meeting resolution.

#### (28) <u>Employee share-based payment</u>

For the equity-settled share-based payment arrangements, the employee services received are measured at the fair value of the equity instruments granted at the grant date, and are recognized as compensation cost over the vesting period, with a corresponding adjustment to equity. The fair value of the equity instruments granted shall reflect the impact of market vesting conditions and non-market vesting conditions. Compensation cost is subject to adjustment based on the service conditions that are expected to be satisfied and the estimates of the number of equity instruments that are expected to vest under the non-market vesting conditions at each balance sheet date. Ultimately, the amount of compensation cost recognized is based on the number of equity instruments that eventually vest.

#### (29) <u>Income tax</u>

- A. The tax expense for the period comprises current and deferred income tax. Tax is recognized in profit or loss, except to the extent that it relates to items recognized in other comprehensive income or items recognized directly in equity, in which cases the tax is recognized in other comprehensive income or equity.
- B. The current income tax expense is calculated on the basis of the tax laws enacted or substantively enacted at the balance sheet date in the countries where the

- Company operates and generates taxable income. Management periodically evaluates implementations taken in tax returns with respect to situations in accordance with applicable tax regulations. It establishes provisions where appropriate based on the amounts expected to be paid to the tax authorities. An additional tax is levied on the unappropriated retained earnings and is recorded as income tax expense in the year the shareholders resolve to distribute the earnings.
- C. Deferred income tax is recognized, using the balance sheet liability method, on temporary differences arising between the tax bases of assets and liabilities and their carrying amounts in the parent company only balance sheet. However, the deferred income tax is not accounted for if it arises from initial recognition of goodwill or of an asset or liability in a transaction other than a business combination that at the time of the transaction affects neither accounting nor taxable profit or loss. Deferred income tax is provided on temporary differences arising on investments in subsidiaries and associates, except where the timing of the reversal of the temporary difference is controlled by the Company and it is probable that the temporary difference will not reverse in the foreseeable future. Deferred income tax is determined using tax rates (and laws) that have been enacted or substantially enacted by the balance sheet date and are expected to apply when the related deferred income tax asset is realized or the deferred income tax liability is settled.
- D. Deferred income tax assets are recognized only to the extent that it is probable that future taxable profit will be available against which the temporary differences can be utilized. At each balance sheet date, unrecognized and recognized deferred income tax assets are reassessed.
- E. Current income tax assets and liabilities are offset and the net amount is reported in the balance sheet when there is a legally enforceable right to offset the recognized amounts and there is an intention to settle on a net basis or realize the asset and settle the liability simultaneously. Deferred income tax assets and liabilities are offset on the balance sheet when the entity has the legally enforceable right to offset current tax assets against current tax liabilities and they are levied by the same taxation authority on either the same entity or different entities that intend to settle on a net basis or realize the asset and settle the liability simultaneously.
- F. A deferred tax asset shall be recognized for the carry-forward of unused tax credits resulting from acquisitions of equipment or technology, research and development expenditures and equity investments to the extent that it is possible that future taxable profit will be available against which the unused tax credits can be utilized.

#### (30) Dividends

Dividends are recorded in the Company's financial statements in the period in which they are approved by the Company's shareholders. Cash dividends are recorded as liabilities; stock dividends are recorded as stock dividends to be distributed and are reclassified to common shares on the effective date of new shares issuance.

#### (31) Revenue recognition

- A. The Company manufactures and sells consumer electronics products. Sales are recognized when control of the products has transferred, being when the products are delivered to the customers, the customers has full discretion over the channel and price to sell the products, and there is no unfulfilled obligation that could affect the customer's acceptance of the products. Delivery occurs when the products have been shipped to the specific location, the risks of obsolescence and loss have been transferred to the customers, and either the customers has accepted the products in accordance with the sales contract, or the Company has objective evidence that all criteria for acceptance have been satisfied.
- B. Sales revenue is recognized in the amount equal to its contractual price less estimated sales discounts and allowance. Sales revenue is recognized to the extent that a significant reversal is highly improbable. Revenue recognition is revisited at each balance sheet date. No element of financing is deemed present as the sales are made with a credit term consistent with market practice.
- C. A receivable is recognized when the goods are delivered as this is the point in time that the consideration is unconditional because only the passage of time is required before the payment is due.
- D. The Company's obligation to provide a refund for faulty products under the standard warranty terms is recognized as a provision.
- E. The customer pays at the time specified in the payment schedule. If the products sold exceed the payment, a contract asset is recognized. If the payments exceed the products sold, a contract liability is recognized.

# 5. <u>CRITICAL ACCOUNTING JUDGMENTS, ESTIMATES AND ASSUMPTIONS ON</u> UNCERTAINTY

The preparation of these parent company only financial statements requires management to make critical judgments in applying the Company's accounting policies and make critical accounting assumptions and estimates as to have a reasonable expectation of future events based on the circumstances on the balance sheet date. Assumptions and estimates may differ from the actual results and are continually evaluated and adjusted based on historical experience and other factors. Such estimates and assumptions bear the risk of making material adjustments to the carrying amount of assets and liabilities for the following fiscal year. Below details the uncertainties of critical accounting judgments, estimates and assumptions:

# (1) <u>Critical judgments in applying the Company's accounting policies</u> Revenue recognition

The Company determines whether the nature of its performance obligation is to provide the specified goods or services itself (i.e., the Company is a principal) or to arrange for the other party to provide those goods or services (i.e., the Company is an agent) based on the transaction model and its economic substance. The Company is a principal if it controls a promised good or service before it transfers the good or service to a customer. The Company recognizes revenue at gross amount of consideration to which it expects to be entitled in exchange for those goods or services transferred. The Company is an agent if its performance obligation is to arrange for the provision of goods or services by another party. The Company recognizes revenue at the amount of any fee or commission to which it expects to be entitled in exchange for arranging for the other party to provide its goods or services.

Indicators that the Company controls the specified goods or services before they are provided to a customer include the following:

- A. The Company is primarily responsible for the provision of goods or services;
- B. The Company assumes the inventory risk before transferring the specified goods or services to the customer or after transferring control of the goods or services to the customer; and
- C. The Company has discretion in establishing prices for the goods or services.

#### (2) <u>Critical accounting estimates and assumptions</u>

The Company makes estimates and assumptions based on the expectation of future events that are believed to be reasonable under the circumstances at the end of the reporting period. The resulting accounting estimates might be different from the actual results. The estimates and assumptions that may significantly adjust the carrying amounts of assets and liabilities within the next financial year are addressed below:

#### Evaluation of inventories

As inventories are stated at the lower of cost and net realisable value, the Company must determine the net realizable value of inventories on balance sheet date based on judgments and estimates. Due to the rapid technology innovation, the Company evaluates the amounts of normal inventory consumption, obsolete inventories or inventories without market selling value on balance sheet date, and writes down the cost of inventories to the net realizable value. Such an evaluation of inventories is principally based on the demand for the products within the specified period in the future. Therefore, there might be significant changes to the evaluation.

As of December 31, 2020, the carrying amount of inventories was \$82,325,585.

#### 6. DETAILS OF SIGNIFICANT ACCOUNTS

### (1) <u>Cash and cash equivalents</u>

	Dec	ember 31, 2020	December 31, 2019		
Cash on hand and petty cash	\$	\$ 7,435		10,649	
Checking accounts and demand					
deposits		240,844,805		19,142,619	
Cash equivalents					
Time deposits		33,799,597		10,792,800	
Repo bonds		8,495,933		_	
Total	\$	283,147,770	\$	29,946,068	

- A. The Company transacts with a variety of financial institutions with high credit quality for the purpose of dispersing credit risk, so it is expected that the probability of counterparty default is low.
- B. The Company's time deposits with a maturity term of more than three months and time deposits pledged to others as collateral, were transferred to "financial assets at amortized cost". Please refer to Note 6(4).
- C. For the restrictions on the Company's use of cash and cash equivalents as pledge guarantees, please refer to Note 8.

#### (2) Financial assets and liabilities at fair value through profit or loss

Assets	Decem	December 31, 2020		December 31, 2019		
Current items:						
Derivatives	\$	967,325	\$	980,454		
		_		_		
Liabilities	Decem	ber 31, 2020	Decen	nber 31, 2019		
Current items:						
Derivatives	(_\$	2,261,752)	(_\$	1,868,454)		

1. The descriptions of financial assets and liabilities at fair value through profit or loss are as below:

Derivatives: Including cross currency swap contracts and forward exchange contracts.

2. Amounts recognized in profit or loss in relation to financial assets and liabilities at fair value through profit or loss are listed below:

		2020	2019		
Derivatives	(\$	4,950,322 )	\$ 3,258,264		

3. The non-hedging derivative instruments transaction and contract information are as follows:

as follows.		D	20			
	December 31, 2020 Contract amount					
T:1 A4-		incipal amount)	C			
Financial Assets	(in 1 r	iousands)	Contract period			
Current items:	IDIA(DIAIA)	20,000,000	2020 12 11 2021 07 20			
Cross currency swap contracts	· /		2020.12.11-2021.06.28			
	USD(BUY)		2020.12.11-2021.01.25			
<b>5</b>	TWD(SELL)		2020.12.11-2021.06.28			
Forward exchange contracts	USD(BUY)	-	2020.12.31-2021.01.06			
	RMB(BUY)		2020.11.04-2021.02.08			
	CZK(BUY)		2020.12.28-2021.02.26			
	JPY(BUY)		2020.11.04-2021.02.08			
	BRL(BUY)		2020.12.28-2021.01.29			
	USD(SELL)		2020.11.04-2021.02.26			
	RMB(SELL)	325,505	2020.12.31-2021.01.06			
Financial liabilities:						
Current items:						
Cross currency swap contracts	USD(BUY)	3,050,000	2020.03.03-2021.07.14			
• •	TWD(SELL)	88,925,000	2020.03.03-2021.07.14			
Forward exchange contracts	USD(BUY)	420,128	2020.06.08-2021.04.30			
Č	BRL(BUY)		2020.12.28-2021.01.29			
	MXN(BUÝ)		2020.12.09-2021.02.26			
	USD(SELL)		2020.12.09-2021.02.26			
	RMB(SELL)		2020.12.04-2021.02.09			
	MXN(SELL)		2020.06.08-2021.04.30			
		December 31, 20	10			
	Contra	ct amount	17			
		incipal amount)				
Financial Assets		nousands)	Contract period			
Current items:	(111 11	iousanus)	Contract period			
	IDV/DLIV)	27.500.000	2010 12 22 2020 02 26			
Cross currency swap contracts			2019.12.23-2020.03.26			
F 1 1	TWD(SELL)		2019.12.23-2020.03.26			
Forward exchange contracts	EUR(BUY)		2019.12.11-2020.03.18			
	RMB(BUY)		2019.11.19-2020.02.27			
	CZK(BUY)		2019.11.05-2020.02.18			
	MXN(BUY)		2019.10.22-2020.02.10			
	TWD(BUY)		2019.11.11-2020.04.01			
	USD(SELL)	2,475,801	2019.10.22-2020.04.01			
Financial liabilities:						
Current items:						
Cross currency swap contracts			2019.05.24-2020.03.30			
	MXN(SELL)	467,519	2019.05.24-2020.03.30			
Forward exchange contracts	USD(BUY)	1,700,000	2019.09.09-2020.05.29			
-	JPY(BUY)	141,250,000	2019.11.19-2020.06.30			
	TWD(SELL)		2019.09.09-2020.06.30			
	` /	* *				

#### (a) Cross currency swap contracts

The cross currency swap contracts signed by the Company are to fulfill capital movement. For exchange rate, principals denominated in two currencies are exchanged at the same exchange rate at the initial and final exchanges. Thus, there is no foreign exchange risk. For interest rate, the fixed rate between two currencies is used to exchange. Thus, there is no interest rate risk

(b) Foreign exchange forward contracts

The Company enters into foreign exchange forward transactions to hedge the following risks of exchange rate:

- i. Operating activities: Proceeds derived from import of raw materials and export sales.
- ii. Investing activities: Proceeds derived from import of machinery and equipment
- iii. Financing activities: Long-term and short-term foreign currency assets and liabilities (financing)
- 4. Details of the Company's investment in equity instruments and beneficiary certificates are provided in Table 3.
- 5. The Company has no financial assets at fair value through profit or loss pledged to others.
- 6. Information relating to credit risk of financial assets and liabilities at fair value through profit or loss is provided in Note 12(2).

#### (3) Financial assets at fair value through other comprehensive income – Non-current

Item	1	December 31, 2020		December 31, 2019		
Equity instruments Listed and unlisted stocks, emerging	_					
stock	\$	2,508,831	\$	1,505,069		

- A. The Company has elected to classify equity investments that are considered to be strategic investments as financial assets at fair value through other comprehensive income.
- B. Amounts recognized in profit or loss and other comprehensive income in relation to the financial assets at fair value through other comprehensive income are listed below:

		2020		2019
Equity instruments at fair value				
through other comprehensive income				
Fair value change recognized in other				
comprehensive income	\$	1,018,558	(_\$	270,789)

- C. The Company has no financial assets at fair value through other comprehensive income pledged to others.
- D. Details of the Company's investment in equity instruments is provided in Table 3.

#### (4) Financial assets at amortized cost

Item		December 31, 2020		December 31, 2019	
Current items:					
Time deposits with maturity over three					
months	\$	3,000,000	\$	<u>-</u>	
Non-current items:					
Refundable deposits	\$	-	\$	299,112	
Pledged time deposits	\$	22,500	\$	30,600	
-	\$	22,500	\$	329,712	

A. Amounts recognized in profit or loss in relation to financial assets at amortized cost are listed below:

	2020	)	2019	
Interest income	\$	86,879	\$	37,243

- B. The counterparties of the Company's investments have good credit quality.
- C. Information concerning financial assets at amortized cost pledged as collateral is provided in Note 8.

#### (5) Notes and accounts receivable

	Dec	cember 31, 2020	Dec	December 31, 2019			
Notes receivable	\$	13,867	\$	24,119			
Accounts receivable Less: Allowance for		356,749,688		424,284,354			
doubtful accounts	(	2,965,075)	(	2,477,283)			
	\$	353,798,480	\$	421,831,190			

- A. The balance of accounts and notes receivable at December 31, 2020 and 2019 were arising from customer contracts. The balance of accounts receivable of the customer contracts at January 1, 2019 were NT\$545,842,224.
- B. As of December 31, 2020 and 2019, the Company's expected sales receivables of NT\$90,424,000 and NT\$93,035,683 were financial assets at fair value through other comprehensive income.
- C. The Company entered into a factoring agreement with banks to sell its accounts receivable. Under the agreement, the Company is not obliged to bear the default risk of the transferred accounts receivable, but is liable for the losses incurred on any business dispute. The Company does not have any continuing involvement in the transferred accounts receivable. Thus, the Company derecognized the transferred accounts receivable.

As of December 31, 2020 and 2019, the relevant information on accounts receivable factored but yet to expire is as follows:

#### December 31, 2020

Accounts receivable factoring not due yet Amount of accounts receivable derecognized		Amount advanced	Amount to be advanced	Amount of consideration retained	
\$ 28,480,000	\$ 28,480,000	\$ 28,480,000	\$ -	\$ -	
	Decemb	per 31, 2019			
Accounts receivable	Amount of accounts		Amount to	Amount of	
factoring not due	receivable	Amount	be	consideration	
yet	derecognized	advanced	advanced	retained	
\$ 5,996,000	\$ 5,996,000	\$ 5,996,000	\$ -	\$ -	

As of December 31, 2020 and 2019, accounts receivable factoring of the Company do not include retention monies.

- D. As of December 31, 2020 and 2019, the Company has not signed promissory notes as guarantee for accounts receivable in commercial dispute.
- E. For details of the Company's accounts receivable factoring as of 2020 and 2019, please refer to Note 6(25).
- F. The Company did not provide any notes or accounts receivable as a pledge guarantee.
- G. Information concerning credit risks of accounts and notes receivable is provided in Note 12(2).

#### (6) <u>Inventories</u>

	Dece	mber 31, 2020	December 31, 2019		
Raw materials	\$	2,105,142	\$	1,085,033	
Work in process		5,829,403		7,957,212	
Finished goods		75,445,396		90,394,789	
Inventory in transit		660,820		619,145	
•		84,040,761		100,056,179	
Less: Allowance for					
inventory valuation loss	(	1,715,176 )	(	2,131,937 )	
	\$	82,325,585	\$	97,924,242	

Inventory costs recognized as an expense for the current period is as follows:

		2020		2019	
Cost of inventories sold	\$	3,001,031,573	\$	2,821,120,863	
Gain from price recovery	(	416,761	) (	408,191	)
Income from sales of scraps	(	94,934	) (	121,008	)
	\$	3,000,519,878	\$	2,820,591,664	

Owing to the Company's sales of some inventories of which the net realizable value is lower than its cost in 2020 and 2019, the net realizable value of inventory is recovered.

#### (7) Investments accounted for under the equity method

		2020	2019
January 1	\$	1,467,515,183	\$ 1,388,494,765
Additional investment accounted for under the			
equity method		13,277,607	20,716,326
Return of capital from investments accounted			
for using equity method	(	5,721,800)	-
Distribution of investment earnings accounted			
for under the equity method		20,517,035) (	16,529,215 )
Share of investment profit and loss accounted			
for under the equity method		71,884,083	104,561,091
Disposal of investment profit accounted for			
under the equity method		-	1,692,822
Change in retained earnings	(	4,638,280)	1,031,904
Change in capital reserve		3,262,571	9,364,915
Change in other interests		14,118,036 (	41,871,004 )
Other		683,014	 53,579
December 31	\$	1,539,863,379	\$ 1,467,515,183

#### A. Subsidiaries

- (a) For information on the Company's subsidiaries, please refer to Note 4 (3) in the consolidated financial statements in 2020.
- (b) Through investment in Foxconn (Far East) Limited, Ambit International Limited, Margini Holdings Limited, Foxconn Singapore Pte.Ltd., Foxconn SAB.V., Foxconn Holdings B.V.—Netherland, and Premier Technology Co., LTD. (Hong Kong), the Company invested in companies located in Mainland China, Vietnam, Brazil, Slovakia, Czech Republic, and Russia which mainly engage in electronics, component processing and optical products. Such reinvestment amount increased by \$13,277,607 and \$20,716,326, respectively, in 2020 and 2019. Information on reinvestment in Mainland China is disclosed in Table 13.
- (c) In 2020 and 2019, cash dividends derived from equity investments received by the Company amounted to \$19,406,050 and \$15,210,608, respectively. Dividends receivables amounted to \$0 and \$1,054,301, respectively, as of December 31, 2020 and 2019.
- (d) The Company and its subsidiary Hyield Venture Capital Co., Ltd. acquired in 700,000 thousand and 300,000 thousand new issued ordinary shares in Asia Pacific Telecom Co., Ltd (hereinafter referred to as "Asia Pacific") on November 2019, with a total consideration of \$10,000,000. The total shareholding is 40.74%. As the Company has obtained the majority of the voting power of Asia Pacific's Board of Directors and has absolute power over its business activities, Asia Pacific has become a subsidiary.

#### B. Associates

- (a) In 2020 and 2019, cash dividends derived from equity investment received by the Company amounted to \$1,110,985 and \$1,318,607, respectively.
- (b) The basic information on associates that are material to the Company is as follows:

		Sharehold	ling ratio		
	Principal place of	December	December	Nature of	Method of
Company name	business	31, 2020	31, 2019	relationship	measurement
SHARP CORPORATION	Japan	24%	24%	Strategic investment	Equity method
Foxconn Technology Co., Ltd.	Taiwan	10%	10%	Supplier	Equity method

(c) The summarized financial information of the associates that are material to the Company is as follows:

#### **Balance Sheets**

	Sharp Corporation							
	De	ecember 31, 2020	Ι	December 31, 2019				
Current assets	\$	328,978,941	\$	318,630,526				
Non-current assets		206,441,054		214,183,459				
Current liabilities	(	258,063,115) (		254,314,425 )				
Non-current liabilities	(	191,282,832) (		185,840,064)				
Total net assets		86,074,048		92,659,496				
Effect of accounting principles	(	5,682,633 ) (		11,943,340)				
The fair value adjustment of								
trademarks, other intangible net								
assets and tangible net assets		110,989,019		112,859,837				
Total net assets after adjustment	\$	191,380,434	\$	193,575,993				
		<del></del>		_				
Share of associates' net assets								
(Note)	\$	43,019,458	\$	43,061,074				
Goodwill		7,378,475		7,378,475				
Others	(	658,929)	(	(663,443)				
Carrying amount of the associate	\$	49,739,004	\$	49,776,106				

Note: Share in associate's net assets is based on equity of ordinary shares, excluding Class C preferred shares of Sharp Corporation.

	Foxconn Technology Co., Ltd.						
	Dec	ember 31, 2020	De	December 31, 2019			
Current assets	\$	113,612,184	\$	108,072,195			
Non-current assets		55,497,536		56,503,622			
Current liabilities	(	58,012,616)(		54,840,529)			
Non-current liabilities	(	828,349)(		1,129,678)			
Total net assets	\$	110,268,755	\$	108,605,610			
Share of associates' net							
assets	\$	11,026,876	\$	10,730,234			
Goodwill		40,617		40,617			
Others	(	332,921)(		640)			
Carrying amount of the	1						
associate	\$	10,734,572	\$	10,770,211			

# Statements of comprehensive income

Statements of comprehensive med	ilic						
	Sharp Corporation						
		2020		2019			
Revenue	\$	645,878,758	\$	676,371,949			
Profit (loss) for the period from							
continuing operations		2,500,510		18,648,819			
Other comprehensive (loss)							
income, net of tax		865,144		7,421,513			
Total comprehensive income		3,365,654		26,070,332			
Effect of accounting principles		5,383,833		10,277,033			
Total comprehensive income							
after adjustment	\$	8,749,487	\$	36,347,365			
Dividends received from							
associates	\$	652,158	\$	1,277,406			
		Foxconn Techn	olog	y Co., Ltd.			
		2020		2019			
Revenue	\$	104,789,599	\$	99,802,129			
Profit for the period from				_			
continuing operations		4,686,123		7,037,114			
Other comprehensive (loss)							
income, net of tax		513,048		6,824,527			
Total comprehensive income	\$	5,199,171	\$	13,861,641			
Dividends received from							
associates	\$	349,315	\$	23,744			

(d) The carrying amount of the Company's interests in all individually immaterial associates and the Company's share of the operating results are summarized below:

As of December 31, 2020 and 2019, the carrying amount of the Company's individually immaterial associates amounted to \$2,807,384 and \$2,647,989 respectively.

	 2020	2019		
Profit for the period from continuing operations	\$ 1,458,847	\$	2,146,692	
Other comprehensive (loss) income, net of tax	223,969	(	202,657)	
Total comprehensive income	\$ 1,682,816	\$	1,944,035	

(e) The fair value of the Company's material associates which have quoted market price is as follows:

	$\mathbf{D}_{i}$	ecember 31,	$\mathbf{D}$	ecember 31,
		2020		2019
Sharp Corporation	\$	56,116,320	\$	60,457,800
Foxconn Technology Co., Ltd.		7,461,358		9,249,848
	\$	63,577,678	\$	69,707,648

- (f) The Company and its subsidiaries are the single largest shareholder of any of the following companies. As stated below, the Company and its subsidiaries only have significant influence on any of the following companies and have no control over them.
  - i. The Company and its subsidiaries together hold a 42% equity interest in Sharp Corporation as its single largest shareholder. Candidates for directorship of Sharp Corporation is determined by the Nomination Committee, which is chaired by an outside director, and is adopted by a resolution of the Board and passed by a majority of the shareholders; all of elect directors are natural persons rather than judicial persons, and the key executives of Sharp Corporation are not assigned by the Company and its subsidiaries. Therefore, the Company and its subsidiaries are not able to direct the business activities of Sharp Corporation, so they have no control over Sharp Corporation and only have significant influence on Sharp Corporation.
  - ii. B. The Company and its subsidiaries together hold a 29% equity interest in Foxconn Technology Co., Ltd. as its single largest shareholder; however, the Company and its subsidiaries do not hold more than half of the voting power at the shareholders' meetings of Foxconn Technology Co., Ltd. Therefore, the Company and its subsidiaries are not able to direct the business activities of Foxconn Technology Co., Ltd., so they have no control over Foxconn Technology Co., Ltd. and only have significant influence on Foxconn Technology Co., Ltd.

# (8) Property, plant and equipment

January 1 Cost

January 1 Additions Transfer Disposals Depreciation December 31

December 31

Accumulated depreciation and impairment

Cost

Accumulated depreciation and impairment

Land		Buildings and Land structure			Machinery and equipment Others			Construction in progress and equipment pending acceptance			Total	
\$	1,776,399	\$	2,800,010	\$	1,162,538	\$	630,515	\$	91,103	\$	6,460,565	
		(	1,285,421	(	603,799)	(	360,579)			(	2,249,799	
\$	1,776,399	\$	1,514,589	\$	558,739	\$	269,936	\$	91,103	\$	4,210,766	
\$	1,776,399	\$	1,514,589	\$	558,739	\$	269,936	\$	91,103	\$	4,210,766	
	-		2,685		212,569		135,391	,	54,358	(	405,003	
	-		-	(	6,276)	(	57,633)	(	56,058)	(	56,058 63,909	
	_	(	88,168)	(	136,963)	(	133,319)		- -	(	358,450	
\$	1,776,399	\$	1,429,106	\$	628,069	\$	214,375	\$	89,403	\$	4,137,352	
\$	1,776,399	\$	2,791,833	\$	1,294,487	\$	594,717	\$	89,403	\$	6,546,839	

666,418)(

628,069

380,342)

214,375

1,362,727)(

1,429,106

1,776,399

2,409,487)

4,137,352

89,403

					20	1,					
	Land	В	uildings and structure		achinery and equipment		Others		onstruction in progress and equipment pending acceptance		Total
January 1	 										
Cost Accumulated	\$ 1,776,399	\$	3,220,344	\$	8,505,503	\$	985,894	\$	106,370	\$	14,594,510
depreciation and											
impairment		(	1,614,665)	(	7,835,499)	()	631,030)			(	10,081,194)
	\$ 1,776,399	\$	1,605,679	\$	670,004	\$	354,864	\$	106,370	\$	4,513,316
January 1	\$ 1,776,399	\$	1,605,679	\$	670,004	\$	354,864	\$	106,370	\$	4,513,316
Additions	-		7,266		70,408		81,793		-		159,467
Transfer	-		1,402		-		6,768	(	15,267)	(	7,097)
Disposals	-	(	411)	(	7,892)	(	8,576)		-	(	16,879)
Depreciation	 	(	99,347)	()	173,781)	(	164,913)		<u>-</u>	(	438,041)
December 31	\$ 1,776,399	\$	1,514,589	\$	558,739	\$	269,936	\$	91,103	\$	4,210,766
December 31											
Cost	\$ 1,776,399	\$	2,800,010	\$	1,162,538	\$	630,515	\$	91,103	\$	6,460,565
Accumulated											
depreciation and											
impairment	 	(	1,285,421)	(	603,799)	(	360,579)			(	2,249,799)
	\$ 1,776,399	\$	1,514,589	\$	558,739	\$	269,936	\$	91,103	\$	4,210,766

## (9) <u>Lease Trading - Lessee</u>

- A. The lease subject assets of the Company include land, property and building, the term of lease contracts generally range between 1 to 20 years. Lease contracts are negotiated individually and include different terms and conditions. Other than not being able to be used as collateral for borrowings, no restriction is applied to the lease assets.
- B. The leasing period of certain dormitories, business vehicles and offices leased by the Company do not exceed 12 months.
- C. The carrying value of the right-of-use assets and the depreciation expense recognized are as follows.

	Dece	mber 31, 2020	Decei	mber 31, 2019
	Carı	rying Amount	Carr	ying Amount
Land and land use right	\$	47,192	\$	66,603
Property and building		80,859		141,899
Other equipment		10,357		25,142
	\$	138,408	<u>\$</u>	233,644
	-		<del>_</del> _	
		2020		2019
	Appre	ciation Expense	Apprec	ciation Expense
Land and land use right	\$	24,717	\$	22,139
Property and building		57,202		62,635
Other equipment		18,530		13,858
	\$	100,449	<u>\$</u>	98,632

- D. The increase in the Company's right-of-use assets in 2020 and 2019 were \$9,955 and \$78,623, respectively.
- E. Information on profit or loss relating to lease contracts is as follows.

		2020	 2019
Items affecting the profit and loss of the period	_		\$
Interest expense of the leasing liabilities	\$	3,323	\$ 2,889
Short-term lease contracts expense	\$	64,331	\$ 24,439

F. The cash flows used in the Company's leases for the years ended December 31, 2020 and 2019 totaled \$169,060 and \$126,600, respectively.

### (10) <u>Short-term loans</u>

Type of loans	December 31, 2020	Interest rate range	Collateral
Bank loans			
Credit loans	\$ 113,123,855	0.08%~1.05%	None
Type of loans	December 31, 2019	Interest rate range	Collateral
Bank loans			
Credit loans	\$ 112,180,200	0.51%~2.36%	None

#### (11) Short-term notes and bills payable

	Dec	ember 31, 2020	Dec	cember 31, 2019
Commercial paper	\$	37,600,000	\$	28,900,000
Less: unamortized discount	(	37,466)	(	62,799)
	\$	37,562,534	\$	28,837,201
Interest rates per annum	0	0.498%~0.618%		0.988%~1.0%

#### (12) Corporate bonds payable

	Dec	ember 31, 2020	Dec	ember 31, 2019
Corporate bonds payable	\$	130,400,000	\$	124,450,000
Convertible bonds - overseas		13,278,442		15,096,000
Less: Discount on bonds payable	(	379,054)	(	658,819)
Bonds maturing within one year				
(stated as 'other current liabilities	")(	23,700,000)	(	27,100,000)
	\$	119,599,388	\$	111,787,181

#### A. First overseas convertible corporate bond issue of 2017

- (a) The Company issued the first overseas unsecured convertible corporate bonds totaling US\$500 million with the approval of the competent authority on August 22, 2017. The bonds carry zero coupon rate over five years. The circulation period is from November 6, 2017 to November 6, 2022.
- (b) The conversion price is adjusted in line with the model specified in the conversion rules. As of September 30, 2020, no corporate bonds were converted into common stock. On July 31, 2020, the conversion price was adjusted to NT\$157.135 (using the exchange rate of 1 USD: 30.192 TWD) according to the conversion rules for the 1st overseas unsecured convertible corporate bonds in 2017.
- (c) In accordance with the conversion rules, if the convertible bond is purchased (including purchased from the secondary market), early redeemed, or repaid at maturity by the Company, or if the convertible bond is converted into ordinary shares or redeemed by the bondholder, the bond is to be retired and will not be reissued.
- (d) In accordance with the conversion rules, the rights and obligations of ordinary shares converted are the same as the ones previously issued.
- (e) The conversion options for the first overseas unsecured convertible bond issue of 2017 are separated from the liabilities and recorded as "capital surplus share options" amounting to \$1,099,253.
- (f) According to the conversion rules, the corporate bond holders may request the Company to redeem the convertible corporate bonds held by them at par on the date falling three years after the issue of the convertible corporate bonds. On November 6, 2020, the corporate bond holders redeemed an amount of \$1,817,558 (US\$60,200 thousand).

B. Details of the ordinary corporate bonds and issued by the Company, eg. amount, coupon rates, maturity dates and other relevant information, are provided in Table 12.

#### (13) <u>Long-term loans</u>

Institution	nstitution Loan period		Collateral	De	ecember 31, 2020
Bank loans:					_
JihSun Bank	2019/11/25 - 2022/11/25	1.0300%	None	\$	1,000,000
Other loans (Note):					
Jointly underwritten by	2018/08/22 - 2021/08/21	1.0380%	None		13,500,000
China Bills Finance					
Corporation and 4 other					
financial institutions	4	4 1		(	12 490 247 )
'other current liabilities')	turing within one year (prese	ented as		(	13,489,347)
Less: Amortization of long	g-term hand discount			(	10,653)
Less. Amortization of fong	g-term bond discount			\ <u></u>	1,000,000
		Interest rate		=	
Institution	Loan period	range	Collateral	De	ecember 31, 2019
Bank loans				_	
ING Bank, N.V. etc.	2013/1/7 - 2020/7/29	1.7900%	None	\$	142,035
syndicated loan	2010/11/05	1.02000/	3.7		1 000 000
JihSun Bank	2019/11/25 - 2022/11/25	1.0300%	None		1,000,000
Other loans (Note)	2017/12/25 - 2020/4/25	1.0460%	None		10 000 000
Jointly underwritten by China Bills Finance	201 //12/23 - 2020/4/23	1.0460%	None		19,900,000
Corporation and 4 other					
financial institutions					
Less: Long-term loans ma		(	6,542,035)		
'other current liabilities')	taring within one year (prese	inoa as		(	0,5 12,055 )
Less: Amortization of long	g-term bond discount			(	22,099)
·	-			\$	14,477,901

Note: On December 15, 2017, the Company entered into a joint underwriting agreement with the administering underwriter China Bills Finance Corporation and four other financial institutions. Under the agreement, six-month commercial promissory notes may be issued on a revolving basis. As of December 31, 2019 and 2018, the total underwriting amount was \$13,500,000 and \$19,900,000, respectively. The full amount must be drawn within three months of the issuance of the first note.

According to the contractual terms with Jih Sun International Bank, Ltd. and ING Bank, N.V., the Company is obliged to maintain the agreed financial ratios on the annual consolidated financial statements over the credit periods.

#### (14) <u>Pensions</u>

#### A. Defined benefit plans

(a) The Company has a defined benefit pension plan in accordance with the Labor Standards Act, covering all regular employees' service years prior to the enforcement of the Labor Pension Act on July 1, 2005 and service years

thereafter of employees who chose to continue to be subject to the pension mechanism under the Labor Standards Act. Under the defined benefit pension plan, two units are accrued for each year of service for the first 15 years and one unit for each additional year thereafter, subject to a maximum of 45 units. Pension benefits are based on the number of units accrued and the average monthly salaries and wages of the last six months prior to retirement. The Company contributes monthly an amount equal to 2% of the employees' monthly salaries and wages to the retirement fund deposited with Bank of Taiwan, the trustee, under the name of the independent retirement fund committee. Also, the Company assesses the balance in the aforementioned labor pension reserve account by December 31 of every year. If the account balance is insufficient to pay the pension calculated by the aforementioned method to the employees expected to qualify for retirement in the following year, the Company will make contributions for the deficit by the end of next March.

(b) Amounts recognized on the balance sheets are as follows (presented as 'other non-current liabilities'):

De	cember 31, 2020	December 31, 2019		
\$	1,944,761	\$	1,954,134	
(	543,215)	()	566,295)	
\$	1,401,546	\$	1,387,839	
	De \$ (	\$ 1,944,761 ( 543,215)	\$ 1,944,761 \$ ( 543,215 ) (	

(c) Changes in net defined benefit liabilities are stated as follows:

			2	2020		
	def	sent value of ined benefit bligations		Fair value of plan assets		Net defined benefit liability
Balance - January 1	\$	1,954,134	\$	566,295	\$	1,387,839
Current service costs		8,223		-		8,223
Interest income		_		4,530	(	4,530)
Interest cost		15,633		-		15,633
		1,977,990		570,825		1,407,165
Remeasurements:						
Return of plan assets						
(excluding amounts						
attributable to interest income						
or expense)		_		21,537	(	21,537)
Effect of changes in financial						
assumptions		94,390		-		94,390
Experience adjustments	(	25,227)		-	(	25,227)
		69,163		21,537		47,626
Pension fund contribution		-		15,947	(	15,947)
Pension paid	(	102,392)	(	65,094	) (	37,298)
Balance - December 31	\$	1,944,761	\$	543,215	\$	1,401,546

			2	2019		
	de	esent value of fined benefit obligations		r value of an assets		Net defined benefit liability
Balance - January 1,	\$	2,085,143	\$	651,298	\$	1,433,845
Current service costs		10,865		-		10,865
Interest income		-		7,165	(	7,165)
Interest cost		22,937		_		22,937
		2,118,945		658,463		1,460,482
Remeasurements:						
Return of plan assets						
(excluding amounts						
attributable to interest income						
or expense)		-		23,659	(	23,659)
Effect of changes in financial						
assumptions		73,724		-		73,724
Experience adjustments	(	42,661)		-	(	42,661)
		31,063		23,659	-	7,404
Pension fund contribution		_		17,929	(	17,929)
Pension paid	(	195,874)	(	133,756	(	62,118)
Balance - December 31	\$	1,954,134	\$	566,295	\$	1,387,839

- (d) Bank of Taiwan was commissioned to manage the fund of the Company's defined benefit pension plan in accordance with the fund's annual investment and utilization plan and the "Regulations for Revenues, Expenditures, Safe guard and Utilization of the Labor Retirement Fund" (Article 6: The scope of utilization for the Fund includes deposit in domestic or foreign financial institutions, investment in domestic or foreign listed, over-the-counter, or private placement equity securities, investment in domestic or foreign real estate secularization products, etc.). Such utilization is supervised by the Labor Funds Supervisory Committee. With regard to the utilization of the fund, its minimum earnings in the annual distributions on the final financial statements shall be no less than the earnings attainable from the amounts accrued from two-year time deposits with the interest rates offered by local banks. If the earnings is less than aforementioned rates, government shall make payment for the deficit after being authorized by the competent authority. The Company has no right to participate in managing and operating that fund and hence the Company is unable to disclose the classification of plan assets fair value in accordance with IAS 19 paragraph 142. The composition of fair value of plan assets as of December 31, 2020 and 2019 is given in the Annual Labor Retirement Fund Utilization Report announced by the government.
- (e) The principal actuarial assumptions used are summarized as follows:

	2020	2019
Discount rate	0.40%	0.80%
Future salary increases	3.5%	3.5%

Assumptions regarding future mortality experience are set based on actuarial advice in accordance with published statistics and experience in each territory. Due to the change of the main actuarial assumption, the present value of defined benefit obligation is affected. The analysis is as follows:

	Discou	int rate	Future salary increases			
	Increase 0.25%	Decrease 0.25%	Increase 0.25%	Decrease 0.25%		
December 31, 2020 Effects on the present value of defined benefit						
obligation	(\$ 59,721_)	\$ 62,244	\$ 55,505	(\$ 53,680_)		
	Discou	Discount rate		ry increases		
	Increase 0.25%	Decrease 0.25%	Increase 0.25%	Decrease 0.25%		
December 31, 2019 Effects on the present value of defined benefit						
obligation	(\$ 61,696_)	\$ 64,388	\$ 57,843	(\$55,861_)		

The sensitivity analysis above was based on one assumption which changed while the other conditions remain unchanged. In practice, more than one assumption may change all at once. The methods of analyzing sensitivity and the method of calculating net pension liability in the balance sheet are the same.

The sensitivity analysis has been prepared using approaches and assumptions the same as last period.

- (f) Expected contributions to the defined benefit pension plans of the Company for the year 2021 amount to \$15,845.
- (g) As of December 31, 2020, the weighted average duration of the retirement plan is 13 years.

#### B. Defined contribution plans

(a) Effective July 1, 2005, the Company have established a defined contribution pension plan (the "New Plan") under the Labor Pension Act (the "Act"), covering all regular employees with R.O.C. nationality. Under the New Plan, the Company contribute monthly an amount based on 6% of the employees' monthly salaries and wages to the employees' individual pension accounts at the Bureau of Labor Insurance. The pensions accrued are paid monthly or in lump sum in line with the amounts in employees' individual accounts and the amounts of accumulated gains.

(b) The pension costs under the defined contribution pension plans of the Company in 2020 and 2019 were \$225,721 and \$226,728, respectively.

#### (15) <u>Provisions</u>

	Warranty provision				
Balance - January 1, 2020	\$	372,980			
Unused amounts reversed	(	291,065)			
Balance - December 31, 2020	\$	81,915			

Analysis of provisions is stated as follows:

	December 31, 2020			December 31, 2019		
Current	\$	81,915	\$	372,980		

The Company provides warranties on electronic products sold. Provision for warranty is estimated based on historical warranty data of electronic products.

#### (16) Capital

- A. As of December 31, 2020, the Company's authorized capital was \$180,000,000, consisting of 18 billion shares of ordinary stock, and the paid-in capital was \$138,629,906, consisting of 13,862,991 thousand shares with a par value of \$10 (in dollars) per share. All proceeds from shares issued have been collected.
- B. Pursuant to the resolution adopted at the shareholders' meeting held on June 1, 1999, the Company issued 50,000 thousand ordinary shares so as to issue 25,000 thousand units of Global Depositary Receipts (GDR). Such issuance of ordinary shares had been approved and documented by the former Securities and Futures Commission of the Ministry of Finance. GDRs are issued in Europe, Asia, and the United States, totaling US\$ 347,250 thousand. Primary contractual terms are as follows:
  - (a) Exercise of voting power
    - Holders of GDRs have no right to directly exercise voting rights or attend the Company's shareholders' meeting, except when a motion is on the election of directors or supervisors. A holder or holders together holding at least 51% of the GDRs outstanding at the relevant record date of the shareholders' meeting can instruct the Depositary to vote in the same direction in respect of one or more resolutions to be proposed at the meeting.
  - (b) Sale and withdrawal of GDRs

    Under the current R.O.C. law, shares represented by the GDRs may be withdrawn by holders of GDRs commencing three month after the initial issue of GDRs. A holder of a GDR may, provided that the Company has delivered to the custodian physical share certificates in respect of the Deposited Shares, request the Depositary to sell or cause to be sold on behalf

of such holder the shares represented by such GDRs

#### (c) Dividends

- GDR holders are entitled to receive dividends to the same extent as the holders of ordinary shares.
- (d) After years of capitalization of earnings, as of December 31, 2020, 94,433 thousand units of GDRs were outstanding, which represent 188,867 thousand shares of ordinary share.

#### C. Treasury stocks

The Company's subsidiary, Hon Jin International Investment Co., Ltd., acquired ordinary shares issued by the Company in 1998. As of December 31, 2020 and 2019, the subsidiary owned a total of 1,483,078 shares of the Company's ordinary shares, respectively, at a cost of \$18,901, which was reduced to \$15,194 after share proceeds were returned due to capital reduction.

#### (17) <u>Capital surplus</u>

A. Pursuant to the Company Act, capital reserve arising from paid-in capital in excess of par value on issuance of ordinary shares and donations can be used to cover accumulated deficit or to issue new stocks or cash to shareholders in proportion to their share ownership, provided that the Company has no accumulated deficit. Further, the Securities and Exchange Act requires that the amount of capital reserve to be capitalized mentioned above should not exceed 10% of the paid in capital each year. Capital reserve should not be used to cover accumulated deficit unless the surplus reserve is insufficient. Movements in capital reserve are as follows:

2020

			2020		
	Share premium	Adjustments arising from changes in percentage of ownership in subsidiaries	Net change in equity of associates	Share option	Total
January 1	\$ 88,501,031	\$ 99,189,558	\$ 10,593,529	\$ 1,099,253	\$ 199,383,371
Adjustments arising from changes in percentage of ownership in subsidiaries Changes in equity of associates	-	3,252,539	-	-	3,252,539
and joint ventures recognized in proportion to its shareholding			10,032		10,032
December 31	\$ 88,501,031	\$ 102,442,097	\$ 10,603,561	\$ 1,099,253	\$ 202,645,942

				201	19		
	Share premium	changes in	ts arising from percentage of in subsidiaries	N	Net change in equity of associates	Share option	Total
January 1	\$ 88,501,031	\$	88,873,887	\$	11,544,285	\$ 1,099,253	\$ 190,018,456
Adjustments arising from changes in percentage of ownership in subsidiaries Changes in equity of associates and joint ventures recognized in	-		10,315,671		-	-	10,315,671
proportion to its shareholding					950,756)		(950,756_)
December 31	\$ 88,501,031	\$	99,189,558	\$	10,593,529	\$ 1,099,253	\$ 199,383,371

#### (18) Retained earnings

- A. The Company's net earnings after final account are apportioned in the following order:
  - (a) Covering accumulated deficits;
  - (b) Setting aside as legal reserve equal to 10% of current year's net income. However, this is not applicable when the legal reserve has reached the paid-in capital.
  - (c) Setting aside or reversing a special reserve in accordance with other regulatory requirements;

The remaining earnings along with the unappropriated earnings at the beginning of the period are considered as accumulated distributable earnings. In accordance with dividend policy, the proposal of earnings appropriation is prepared by the Board of Directors and resolved by the shareholders.

The Company has authorized the Board of Directors to resolve the distribution of all or part of the dividends and bonuses, capital surplus or legal reserve by way of cash payment by the presence of more than two-thirds of the Directors and a majority of the Directors present. The aforesaid requirement that a resolution shall be resolved at the shareholders' meeting is not applicable.

The Company is at the growing stage. The Company's stock dividend policy shall consider the Company's current and future investment environment, capital needs, local and foreign competition situation and capital budget, along with shareholders' profit and the Company's long-term financial plans. The shareholders' dividends are appropriated based on accumulated distributable earnings, which shall not be lower than 15% of the distributable earnings for the period and the cash dividend shall not be less than 10% of the shareholders' dividends.

B. Except for covering accumulated deficit or issuing new stocks or cash to shareholders in proportion to their share ownership, the legal reserve shall not be used for any other purpose. The use of legal reserve for the issuance of stocks or cash to shareholders in proportion to their share ownership is permitted, provided that the balance of the reserve exceeds 25% of the Company's paid-in capital.

- C. In accordance with the regulations, the Company shall set aside special reserve from the debit balance on other equity items at the balance sheet date before distributing earnings. When debit balance on other equity items is reversed subsequently, the reversed amount could be included in the distributable earnings.
- D. The distribution of 2020 earnings was adopted in the shareholders' meeting on March 30, 2021 and the distribution of 2019 earnings was adopted in the shareholders' meeting on June 23, 2020. Details are summarized below:

		2020			2019			
			Dividen	ds per		Divid	ends per	
		Amount	Share (	NT\$)	 Amount	Share	(NT\$)	
Legal reserve	\$	9,711,843	\$	-	\$ 11,530,874	\$	-	
Special reserve	(	15,136,594)		-	42,141,793		-	
Cash dividends		55,451,962		4.0	 58,224,561		4.2	
Total	\$	50,027,211	\$	4.0	\$ 111,897,228	\$	4.2	

Information on the distribution of earnings is available on the "Market Observation Post System" of the Taiwan Stock Exchange Corporation (TWSE)

#### (19) Other equity items

	2020					
	Financial assets at fair value through other comprehensive income			djustments for oreign currency translation	Total	
	compre	ilensive ilicome		translation	10141	
January 1	\$	11,437,746	(\$	113,889,466)(\$	102,451,720)	
Translation difference:						
- The Company and subsidiaries		_	(	12,757,150)(	12,757,150)	
- Associates		_		2,094,637	2,094,637	
Financial assets at fair value						
through other comprehensive						
income						
- Valuation adjustment		1,018,558		-	1,018,558	
- Valuation adjustment -						
subsidiaries and associates		20,124,048		-	20,124,048	
- Valuation adjustment						
transferred to retained earnings -						
subsidiaries and associates		4,656,501		<u> </u>	4,656,501	
December 31	\$	37,236,853	(	124,551,979)(\$	87,315,126)	

	2019				
	Finar	ncial assets at fair	Α	Adjustments for	
	valı	ie through other	fo	oreign currency	
	comp	rehensive income		translation	Total
January 1	\$	5,089,256	(\$	65,399,183 ) (\$	60,309,927)
Translation difference:					
- The Company and subsidiaries		-	(	47,393,440 ) (	47,393,440)
- Associates		-	(	1,096,843 ) (	1,096,843)
Financial assets at fair value					
through other comprehensive					
income					
- Valuation adjustment	(	270,789)		- (	270,789)
- Valuation adjustment -					
subsidiaries and associates		8,164,400		-	8,164,400
- Valuation adjustment					
transferred to retained earnings -					
subsidiaries and associates	(	1,545,121)		- (	1,545,121)
December 31			- <del></del>		
December 31	\$	11,437,746	(\$	113,889,466)(\$	102,451,720)

### (20) Operating revenue

#### A. Classification of revenue from contracts with customers

The Company's revenue, which is derived from transfer of goods and services at a point of time, is subcatagorized into the following geographic areas:

	 2020	 2019
Ireland	\$ 1,630,264,437	\$ 1,385,392,587
USA	1,118,852,513	1,137,937,892
Japan	105,685,159	70,541,145
Singapore	52,326,174	76,135,658
China	39,145,812	44,534,642
Hong Kong	18,726,260	18,770,120
Europe (excluding Ireland)	4,610,859	5,486,629
Others	 91,334,452	 110,931,314
Total	\$ 3,060,945,666	\$ 2,849,729,987

#### B. Contract assets and contract liabilities

Contract liabilities arising from advance trade proceeds received by the Company are as follows:

	Dec	ember 31, 2020	December 31, 2019	January	1, 2019
Contract liability					
(presented as other					
current liability)	\$	13,830,019	\$ 9,918,212	\$ 8	3,385,321

The amounts of contract liabilities at the beginning of 2020 and 2019 recognized as revenue were \$4,170,422 and \$2,795,510, respectively.

#### (21) Interest income

(22)

(24)

interest income				
		2020		2019
Interest income from bank deposits	\$	760,988	\$	2,565,706
Financial assets at amortized cost – Interest				
income		86,879		37,243
	\$	847,867	\$	2,602,949
Other gains and losses		_		_
		2020		2019
Gain on disposal or retirement of property, plant				
and equipment	\$	30,505	\$	8,204
Gain on disposal of investments		-		1,692,822
Gain (Loss)on foreign exchange		5,073,534		480,270
Gain (Loss) on financial assets (liabilities) at				
fair value through profit or loss	(	4,950,322)		3,258,264
Other net gains	(	64,409)	(	331,552)

#### (23) Additional disclosures on expenses of nature

Total

Additional disclosures related to operating costs and operating expenses are as follows:

	2020	2019
Product warranty costs	\$ 36,411,836	\$ 49,931,158
Employee benefit expense	10,673,509	12,230,274
Depreciation	458,899	536,673
Amortization	347,786	360,589
	\$ 47,892,030	\$ 63,058,694
Employee benefit expense		
	2020	2019
Wages and salaries	\$ 9,777,926	\$ 11,337,686

Wages and salaries	\$ 9,777,926	\$ 11,337,686
Labor and health insurance fees	435,720	458,230
Pension costs	245,047	253,365
Remuneration to directors	19,494	20,637
Other personnel expenses	195,322	160,356
	\$ 10,673,509	\$ 12,230,274
A T 1 '.1 .1 A .' 1 CT	 C.1 C	

- A. In accordance with the Articles of Incorporation of the Company, the percentage of a distributable profit for the year shall be between 5% and 7% for employees' compensation and 0% for directors' and supervisors' remuneration.
- B. In 2020 and 2019, employees' compensation was accrued at \$6,001,329 and \$6,350,593, respectively. The aforementioned amounts were recognized in salary expenses. The expenses recognized for 2020 and 2019 were estimated and accrued respectively at 5% of the profit of current year distributable.

Employees' compensation of 2020 as resolved by the Board of Directors on March 30, 2021 were in agreement with those amounts recognized in the 2020 financial statements. For 2020, the employees' compensation resolved by the Board of Directors amounted to \$6,001,329 and will be distributed in the form of cash.

Information about the appropriation of employees' compensation by the Company

5,108,008

89,308

2020

as proposed by the Board of Directors and resolved by the shareholders will be posted in the "Market Observation Post System" at the website of the TWSE.

## (25) <u>Finance cost</u>

	2020	 2019
Interest expense:		
Bank loans	\$ 1,132,663	\$ 1,319,056
Corporate bonds	1,819,616	1,878,441
Interest of lease liabilities	3,323	2,889
Financing expense from accounts receivable factoring	87,516	126,664
Other	-	441
	\$ 3,043,118	\$ 3,327,491

#### (26) <u>Income tax</u>

### A. Income tax expense

(a) Components of income tax expense:

<u> </u>				
Current tax:		2020		2019
Current tax on profits for the period	\$	7,486,640	\$	3,429,290
Tax on undistributed surplus earnings		248,049		1,823,243
Amount of income tax overestimated for				
prior years		3,468,990	(	469,383)
Total current tax		11,203,679	.,	4,783,150
Deferred tax:				_
Origination and reversal of temporary				
differences		1,907,565		1,471,926
Others:				
Impact of changes in tax rates	(	880,800)	(	902,538)
Deferred tax		1,026,765		569,388
Income tax expense	\$	12,230,444	\$	5,352,538

(b) The income tax amount relating to components of other comprehensive income is as follows:

	 2020	2019		
Remeasurements of defined benefit				
obligation	\$ 9,525	\$	1,481	

## B. Reconciliation between income tax expense and accounting profit:

		2020	2019
Income tax expense at the statutory rate	\$	22,805,050 \$	24,132,255
Effects from items disallowed by tax regulation	(	13,418,030)(	19,237,566)
Amount of income tax overestimated for prior			
years		3,468,990 (	469,383)
Tax on undistributed surplus earnings		248,049	1,823,243
Effects from different applicable tax rate for			
overseas branch		7,185	6,527
Impact of change in tax rate	(	880,800)	902,538
Income tax expense		12,230,444	5,352,538
Net change in deferred income tax	(	1,907,565)(	1,471,927)
Impact of change in tax rate		880,800	902,538
Add: Overestimated tax in prior years	(	3,468,990)	2,292,640
Less: Prepaid tax and tax deductibles	(	1,940,814) (	5,464,750)
Adjustments for different tax rates for overseas			
branches	(	7,185)(	6,527)
Current income tax liabilities	\$	5,786,690 \$	1,604,512

# C. Amounts of deferred tax assets or liabilities derived from temporary differences, tax loss and investment tax credits are as follows:

					2020			
		January 1	Re	ecognized in profit or loss		nized in other hensive income	D	ecember 31
Deferred income tax assets: - temporary difference: Unrealized loss on valuation of financial								
assets Allowance for inventory market price decline Deferred income	\$	177,600 167,734 1,364,876	\$	81,285 175,301 3,471	\$	- - -	\$	258,885 343,035 1,368,347
Pension payable Others	_	277,568 49,640	(	6,784 ) 6,758	<u></u>	9,525	<u> </u>	280,309 56,398
Deferred income tax liabilities - temporary difference:	\$	2,037,418	\$	260,031	\$	9,525	\$	2,306,974
Unrealized exchange gains Gain on foreign investment accounted for	(\$	221,854		323,952)	\$	-	(\$	545,806)
under the equity method Others	(	3,850,772 1,822 4,074,448	`	964,647 ) 1,803 1,286,796 )	\$	- -	(	4,815,419 ) 19 ) 5,361,244 )
					2019			
		January 1	Re	ecognized in profit or loss	Recog	nized in other hensive income	D	ecember 31
Deferred income tax assets: - temporary difference: Unrealized loss on valuation of financial				_				
assets Allowance for inventory market price decline Deferred income	\$	813,205 1,321,636	\$ (	177,600 645,471 ) 43,240	\$	- - -	\$	177,600 167,734 1,364,876
Unrealized exchange losses Pension payable Others		905,098 286,769 50,410	(	905,098 ) 10,682 ) 770 )		1,481		277,568 49,640
Deferred income tax liabilities	\$	3,377,118	( <u>\$</u>	1,341,181	\$	1,481	\$	2,037,418
temporary difference:     Unrealized exchange gains     Unrealized gain on valuation of financial	\$	-	(\$	221,854)	\$	-	(\$	221,854)
assets Gain on foreign investment accounted for	(	272,430		272,430		-		-
under the equity method Others	(	4,561,272 12,538 4,846,240		710,500 10,716 771,792	\$	<u>-</u>	(	3,850,772 ) 1,822 ) 4,074,448 )
D Th. C.	1'	: 14	Ψ	: 411- 4-	4	1:00	( Ψ	-:-4-1:41

D. The Company did not recognize taxable temporary differences associated with

- investment in subsidiaries as deferred tax liabilities. As of December 31, 2020 and 2019, the amounts of temporary differences unrecognized as deferred tax liabilities were \$1,120,928,606 and \$1,059,304,231, respectively.
- E. The Company's income tax returns through 2018 have been assessed and approved by the tax authority.
- F. The Company has applied for and was approved to remit overseas funds within the prescribed period in accordance with the Management, Utilization, and Taxation of Repatriated Offshore Funds Act (including mainland China) promulgate by the R.O.C. government. The appliable tax rate is 8% for the first year and 10% for the second year, which is exempt from the general income tax. Within one year after the remittance, the Company shall apply to the Ministry of Economic Affairs to engage in investment, fulfillment of such investment within the time limit are entitled to a 50% tax rebate

#### (27)Earnings per share

	2020					
	Amount after tax	Weighted average number of ordinary shares outstanding (shares in thousands)	Earnings per share (NT\$)			
Basic earnings per share Net income for the period	\$ 101,794,807	13,861,508	\$	7.34		
Diluted earnings per share Profit attributable to ordinary shareholders of the parent Effect of dilutive potential ordinary shares	101,794,807	13,861,508				
Employee remuneration	-	65,232				
Convertible bonds - overseas	227,880	96,070				
Profit attributable to ordinary shareholders of the parent plus effect of all potential ordinary shares	<u>\$ 102,022,687</u>	14,022,810	\$	7.28		
		2019				
		Weighted average number of ordinary shares				
	Amount after tax	outstanding (shares in thousands)		ings per e (NT\$)		
Basic earnings per share Net income for the period	\$ 115,308,736	13,861,508	\$	8.32		
Diluted earnings per share Profit attributable to ordinary shareholders of the parent Effect of dilutive potential ordinary	115,308,736	13,861,508				
shares		60.040				
Employee remuneration Convertible bonds - overseas	224,339	69,940 91,240				
Profit attributable to ordinary shareholders of the parent plus effect of all potential ordinary shares	\$ 115,533,075	14,022,688	\$	8.24		
mental cash flow information						

#### (28)Supplen

Investing activities with partial cash collection and payments

2020	2019

Purchase of property, plant and equipment	\$	405,003	\$	159,467
Add: Opening balance of payable on equipment		188,473		1,597,326
Less: Ending balance of payable on		•		
equipment	(	123,216)	(	188,473)
Cash paid during the period	\$	470,260	\$	1,568,320
		2020		2019
Disposal of property, plant and equipment Add: Opening balance of receivable on	\$	94,414	\$	25,083
equipment		753		3,198,782
Less: Ending balance of receivable on				
equipment	(	50,363)	(	753)
Cash received during the period	\$	44,804	\$	3,223,112

## B. Changes in liabilities from financing activities

The Group's liabilities from financing activities for 2020 and 2019 include short-term loans, short-term notes and bills payable, corporate bonds payable, and long-term loans. The changed amounts are all derived from changes in cash flows provided by (used in) financing activities, discounts, amortization, and exchange rates. The amounts are summarized below. For other information, please refer to the statements of cash flows.

	2020	2019
January 1, 2019	\$ 300,924,518	\$ 336,118,741
Changes in cash flows from financing		
activities	7,201,590	( 35,370,975)
Other non-cash changes	316,544	182,078
Effects of exchange rate changes	32,472	(5,326)
December 31, 2019	\$ 308,475,124	\$ 300,924,518

## 7. <u>RELATED PARTY TRANSACTIONS</u>

## (1) Names of related parties and relationship

Names of related parties FOXCONN (FAR EAST) LIMITED and its subsidiaries COMPETITION TEAM TECHOLOGIES LIMITED BEST LEAP ENTERPRISES LIMITED BEST CANN SINGAPORE (PTE) LIMITED BEST CANN SINGAPORE (P	Names of related parties and relationship	
subsidiaries  COMPETITION TEAM TECHOLOGIES LIMITED  BEST LEAP ENTERPRISES LIMITED  FOXCONN SINGAPORE (PTE) LIMITED  FOXCONN SINGAPORE (PTE) LIMITED  FOXCONN IMAGE AND PRINTING PRODUCT  (PTE) LIMITED  FALCON PRECISION TRADING LIMITED  FALCON PRECISION TRADING PIEL LTD.  HEROIC LEGEND ENTERPRISES LTD.  CARSTON LIMITED  Hongfujin Precision Electronics (Zhengzhou) Co., Ltd.  Hongfujin Precision Electronics (Chengdu) Co., Ltd.  ""  Saia Pacific Telecom Co., Ltd.  ""  Saia Pacific Telecom Co., Ltd.  ""  Foxton Vehicle Technology Co., Ltd.  ""  Sapar Corporation and its subsidiaries  Foxconn Technology Co., Ltd. and its subsidiaries  ESON PRECISION IND. Co., LTD. and its subsidiaries  ESON PRECISION Electronic Corporation  ""  Total Recompliance of the Electronic Corporation  ""  Foxton Global Network  Advanced Optoelectronic Corporation  ""  Foxconn Global Network  Advanced Optoelectronic Technology Inc.  Hongrupic Precision Electronic Corporation and subsidiaries  ""  Foxton Global Network  Advanced Optoelectronic Technology Inc.  Hongrupic Precision Electronic Corporation and subsidiaries  ""  Foxton Global Network  Hongrupic Precision Electronic Corporation and subsidiaries  ""  Foxton Global Network  Hongrupic Precision Electronic Corporation and subsidiaries  ""  Foxton Global Network	Names of related parties	Relationship with the Company
COMPETITION TEAM TECHOLOGIES LIMITED BEST LEAP ENTERPRISES LIMITED FOXCONN SINGAPORE (PTE) LIMITED FOXCONN SINGAPORE (PTE) LIMITED FOXCONN IMAGE AND PRINTING PRODUCT (PTE) LIMITED FALCON PRECISION TRADING LIMITED FALCON PRECISION TRADING PTE. LTD. HEROIC LEGEND ENTERPRISES LTD. CARSTON LIMITED HOngfujin Precision Electronics (Zhengzhou) Co., Ltd. HUngfujin Precision Electronics (Zhengzhou) Co., Ltd. HUngfujin Precision Electronics (Chengdh) Co., Ltd. HUngfujin Precision Electronics (Chengdh) Co., Ltd. LINKER, FOERSTER & PARTNERS COMPANY. LTD. Asia Pacific Telecom Co., Ltd. Sharp Corporation and its subsidiaries Foxconn Technology Co., Ltd. and its subsidiaries Foxconn Technology Co., Ltd. and its subsidiaries Fox Pan International Industrial Corporation and its subsidiaries ESON PRECISION IND. CO., LTD. and its subsidiaries General Interface Solution Holding Limited and its subsidiaries General Interface Solution Holding Limited and its subsidiaries Fox Comporation and its subsidiaries General Interface Solution Holding Limited and its subsidiaries  General Interface Solution Holding Limited and its subsidiaries  General Interface Solution Holding Limited and its subsidiaries  General Interface	FOXCONN (FAR EAST) LIMITED and its	Subsidiaries
BEST LEAP ENTERPRISES LIMITED FOXCONN SINGAPORE (PTE) LIMITED FOXCONN SINGAPORE (PTE) LIMITED FOXCONN SINGAPORE (PTE) LIMITED FOXCONN SINGAPORE (PTE) LIMITED FALCON PRECISION TRADING LIMITED FALCON PRECISION TRADING LIMITED FALCON PRECISION TRADING PTE. LTD. HEROIC LEGEND ENTERPRISES LTD. CARSTON LIMITED Hongfujin Precision Electronics (Zhengzhou) Co., Ltd. Hongfujin Precision Electronics (Zhengzhou) Co., Ltd. Hongfujin Precision Electronics (Chengdu) Co., Ltd. Hongfujin Precision Electronics (Chengdu) Co., Ltd. Hongfujin Precision Electronics (Chengdu) Co., Ltd. LINKER, FOERSTER & PARTNERS COMPANY. LTD.  LINKER, FOERSTER & PARTNERS COMPANY. LTD. Foxtron Vehicle Technologies Co., Ltd. Foxtron Vehicle Technologies Co., Ltd. Sharp Corporation and its subsidiaries Foxconn Technology Co., Ltd. and its subsidiaries Pan International Industrial Corporation and its subsidiaries ESON PRECISION IND. CO., LTD. and its subsidiaries General Interface Solution Holding Limited and its subsidiaries General Interface Solution Holding Limited and its subsidiaries Ennoconn Corporation and its subsidiaries CyberTAN Technology, Inc. and its subsidiaries Foxsemicon Integrated Technology Inc. and its subsidiaries Foxconn Global Network Advanced Optoelectronic Corporation Foxconn Global Network Advanced Optoelectronic Technology Inc. Ampower Technology Co., Ltd. Fitipower Integrated Technology Inc. Fitipower Integrated Technology Inc. Foxcan Global Network Foxcan Technology Co., Ltd. Foxtar Technology Co., L	subsidiaries	
FOXCONN SINGAPORE (PTE) LIMITED FOXCONN IMAGE AND PRINTING PRODUCT (PTE) LIMITED FALCON PRECISION TRADING LIMITED FALCON PRECISION TRADING PTE. LTD. FALCON PRECISION TRADING PTE. LTD. FALCON PRECISION TRADING PTE. LTD. CARSTON LIMITED HORDIQUIP Precision Electronics (Zhengzhou) Co., Ltd. FUTA LIMITED Hongfujin Precision Electronics (Chengdu) Co., Ltd. FUTA LIMITED HORDIQUIP PRECISION ELECTRONICS (Chengdu) Co., Ltd. FUTA LIMITED HORDIQUIP PRECISION ELECTRONICS (CHENGDU) CO., Ltd. LINKER, FOERSTER & PARTNERS COMPANY. LTD.  LTD.  ASIA Pacific Telecom Co., Ltd. FOXTON Vehicle Technologies Co., Ltd. Sharp Corporation and its subsidiaries FOXCONN Technology Co., Ltd. and its subsidiaries FOXCONN Technology Co., Ltd. and its subsidiaries FOXONN PRECISION IND. CO., LTD. and its subsidiaries ESON PRECISION IND. CO., LTD. and its subsidiaries General Interface Solution Holding Limited and its subsidiaries General Interface Solution Holding Limited and its subsidiaries General Interface Solution Holding Limited and its subsidiaries FOX CONTROLOGY HOLDING LIMITED and its subsidiaries Ennoconn Corporation and its subsidiaries FOXSEMICON IND. CO., LTD. TECHNOLOGY HOLDING LIMITED and its subsidiaries FOXSEMICON IND. CO., LTD. TECHNOLOGY HOLDING LIMITED TOX TECHNOLOGY HOLDING H	COMPETITION TEAM TECHOLOGIES LIMITED	"
FOXCONN IMAGE AND PRINTING PRODUCT (PTE) LIMITED FALCON PRECISION TRADING LIMITED FALCON PRECISION TRADING PTE. LTD. FALCON PRECISION TRADING PTE. LTD. HEROIC LEGEND ENTERPRISES LTD. CARSTON LIMITED Hongfujin Precision Electronics (Zhengzhou) Co., Ltd. Futaihua Industry (Shenzhen) Co., Ltd. Futaihua Industry (Shenzhen) Co., Ltd. Hongfujin Precision Electronics (Chengdu) Co., Ltd. Hongfujin Precision Electronics (Chengdu) Co., Ltd. LINKER, FOERSTER & PARTNERS COMPANY. LTD. Asia Pacific Telecom Co., Ltd. Foxtron Vehicle Technologies Co., Ltd. Sharp Corporation and its subsidiaries Foxconn Technology Co., Ltd. and its subsidiaries Foxconn Technology Co., Ltd. and its subsidiaries Fox Pan International Industrial Corporation and its subsidiaries ESON PRECISION IND. CO., LTD. and its subsidiaries ESON PRECISION IND. CO., LTD. and its subsidiaries  ZHEN DING TECHNOLOGY HOLDING LIMITED and its subsidiaries Foxsemicon Integrated Technology Inc. and its subsidiaries G-TECH Optoelectronics Corporation Foxconn Global Network Advanced Optoelectronic Technology Inc. Ampower Technology Co., Ltd. Fitipower Integrated Technology Inc. Ampower Technology Co., Ltd. Fitipower Integrated Technology Inc. Ceite Semiconductor Co., Ltd. Foxstar Technology Co., Ltd. Foxstar Technology Co., Ltd. Fitipower Integrated Technology Inc. CHENG UEI PRECISION INDUSTRY CO., LTD. Innolux Photoelectric Corporation and subsidiaries FIOI INTERNSTIONAL HOLDINGS LIMITED and subsidiaries FIOI INTERNSTIONAL HOLDINGS LIMITED and subsidiaries FIOI INTERNSTIONAL HOLDINGS LIMITED and subsidiaries	BEST LEAP ENTERPRISES LIMITED	"
PALCON PRECISION TRADING LIMITED FALCON PRECISION TRADING PTE. LTD. FALCON PRECISION TRADING PTE. LTD. HEROIC LEGEND ENTERPRISES LTD. CARSTON LIMITED Hongfujin Precision Electronics (Zhengzhou) Co., Ltd. Fytaihua Industry (Shenzhen) Co., Ltd. Hongfujin Precision Electronics (Chengdu) Co., Ltd.  INKER, FOERSTER & PARTNERS COMPANY. LTD. Asia Pacific Telecom Co., Ltd. Foxtron Vehicle Technologies Co., Ltd. Foxtron Vehicle Technologies Co., Ltd. Foxtron Vehicle Technologies Co., Ltd. Sharp Corporation and its subsidiaries Pan International Industrial Corporation and its subsidiaries ESON PRECISION IND. CO., LTD. and its subsidiaries ESON PRECISION IND. CO., LTD. and its subsidiaries General Interface Solution Holding Limited and its subsidiaries General Interface Solution Holding Limited and its subsidiaries Ennoconn Corporation and its subsidiaries Foxsemicon Integrated Technology Inc. and its subsidiaries Foxsemicon Integrated Technology Inc. and its subsidiaries Foxconn Global Network  Advanced Optoelectronic Technology Inc. Ampower Technology Co., Ltd. Fitipower Integrated Technology Inc. Poxconn Global Network  Ampower Technology Co., Ltd. Fitipower Integrated Technology Inc.  Zeitec Semiconductor Co., Ltd. Foxstar Technology Co., Ltd. Fitipower Integrated Technology Inc.  Poxtron CHENG UEI PRECISION INDUSTRY CO., LTD.  Innolux Photoelectric Corporation and subsidiaries SIO INTERNSTIONAL HOLDINGS LIMITED and subsidiaries SIO INTERNSTIONAL HOLDINGS LIMITED and subsidiaries	FOXCONN SINGAPORE (PTE) LIMITED	"
FALCON PRECISION TRADING LIMITED FALCON PRECISION TRADING PTE. LTD. FALCON PRECISION TRADING PTE. LTD. CARSTON LIMITED Hongfujin Precision Electronics (Zhengzhou) Co., Ltd. Futaihua Industry (Shenzhen) Co., Ltd. I'' Hongfujin Precision Electronics (Chengdu) Co., Ltd. I'' Hongfujin Precision Electronics (Chengdu) Co., Ltd. I'' LINKER, FOERSTER & PARTNERS COMPANY. LTD. Asia Pacific Telecom Co., Ltd. Foxtron Vehicle Technologies Co., Ltd. Foxtron Vehicle Technologies Co., Ltd. Foxtron Vehicle Technologies Co., Ltd. Sharp Corporation and its subsidiaries Foxconn Technology Co., Ltd. and its subsidiaries Fox Conn Technology Co., Ltd. and its subsidiaries Fox Pan International Industrial Corporation and its subsidiaries ESON PRECISION IND. CO., LTD. and its subsidiaries  ESON PRECISION IND. CO., LTD. and its subsidiaries  ZHEN DING TECHNOLOGY HOLDING LIMITED and its subsidiaries  The Ding Technology, Inc. and its subsidiaries  CyberTAN Technology, Inc. and its subsidiaries  Fox semicon Integrated Technology Inc. and its subsidiaries  G-TECH Optoelectronics Corporation Fox conn Global Network Advanced Optoelectronic Technology Inc. Aphyower Technology Co., Ltd. Fitipower Integrated Technology Inc. Aphyower Technology Co., Ltd. Fitipower Integrated Technology Inc. Ceite Semiconductor Co., Ltd. Fitipower Integrated Technology Inc. Ceite Semiconductor Co., Ltd. Fitipower Integrated Technology Inc. CHENG UEI PRECISION INDUSTRY CO., LTD. CHENG UEI P	FOXCONN IMAGE AND PRINTING PRODUCT	"
FALCON PRECISION TRADING PTE. LTD.  HEROIC LEGEND ENTERPRISES LTD.  CARSTON LIMITED  Hongfujin Precision Electronics (Zhengzhou) Co., Ltd.  Futaihua Industry (Shenzhen) Co., Ltd.  Hongfujin Precision Electronics (Chengdu) Co., Ltd.  Hongfujin Precision Electronics (Chengdu) Co., Ltd.  LINKER, FOERSTER & PARTNERS COMPANY.  LTD.  Asia Pacific Telecom Co., Ltd.  Foxtron Vehicle Technologies Co., Ltd.  Sharp Corporation and its subsidiaries  Foxconn Technology Co., Ltd. and its subsidiaries  Pan International Industrial Corporation and its  subsidiaries  ESON PRECISION IND. CO., LTD. and its subsidiaries  General Interface Solution Holding Limited and its subsidiaries  ZHEN DING TECHNOLOGY HOLDING LIMITED and its subsidiaries  Ennoconn Corporation and its subsidiaries  Ennoconn Corporation and its subsidiaries  CyberTAN Technology, Inc. and its subsidiaries  G-TECH Optoelectronics Corporation  Foxconn Global Network  Advanced Optoelectronic Technology Inc.  Ampower Technology Co., Ltd.  Fitipower Integrated Technology Inc.  Ampower Technology Co., Ltd.  Fitipower Integrated Technology Inc.  Zeitee Semiconductor Co., Ltd.  Foxstar Technology Co., Ltd.  ELUX INC.  CHENG UEI PRECISION INDUSTRY CO., LTD.  Innolux Photoelectric Corporation and subsidiaries  IN Other related parties  Innolux Photoelectric Corporation and subsidiaries  IN Other related parties  Innolux Photoelectric Corporation and subsidiaries  IN Other related parties  Innolux Photoelectric Corporation and subsidiaries  IN Other related parties  Innolux Photoelectric Corporation and subsidiaries  IN Other related parties  Innolux Photoelectric Corporation and subsidiaries  IN Other related parties	(PTE) LIMITED	
HEROIC LEGEND ENTERPRISES LTD.  CARSTON LIMITED Hongfujin Precision Electronics (Zhengzhou) Co., Ltd. Futaihua Industry (Shenzhen) Co., Ltd. Hongfujin Precision Electronics (Chengdu) Co., Ltd. Hongfujin Precision Electronics (Chengdu) Co., Ltd. LINKER, FOERSTER & PARTNERS COMPANY. LINKER, FOERSTER & PARTNERS COMPANY. LTD. Asia Pacific Telecom Co., Ltd. Foxtron Vehicle Technologies Co., Ltd. Sharp Corporation and its subsidiaries Foxconn Technology Co., Ltd. and its subsidiaries Pan International Industrial Corporation and its subsidiaries ESON PRECISION IND. CO., LTD. and its subsidiaries General Interface Solution Holding Limited and its subsidiaries ZHEN DING TECHNOLOGY HOLDING LIMITED and its subsidiaries Ennoconn Corporation and its subsidiaries Cyber TAN Technology, Inc. and its subsidiaries G-TECH Optoelectronics Corporation Foxconn Global Network Advanced Optoelectronic Technology Inc. Ampower Technology Co., Ltd. Fitipower Integrated Technology Inc. Ampower Technology Co., Ltd. Fitipower Integrated Technology Inc. Zeitee Semiconductor Co., Ltd. Foxstar Technology Co., Ltd. Fitipower Integrated Technology Inc. CHENG UEI PRECISION INDUSTRY CO., LTD. CHENG UEI PRECISION INDUSTRY CO., LTD. CHENG UEI PRECISION INDUSTRY CO., LTD. Innolux Photoelectric Corporation and subsidiaries  INDUSTRICT C	FALCON PRECISION TRADING LIMITED	"
CARSTON LIMITED " Hongfujin Precision Electronics (Zhengzhou) Co., Ltd. " Futaihua Industry (Shenzhen) Co., Ltd. " Hongfujin Precision Electronics (Chengdu) Co., Ltd. " LINKER, FOERSTER & PARTNERS COMPANY. " LTD. " Asia Pacific Telecom Co., Ltd. " Foxtron Vehicle Technologies Co., Ltd. " Foxtron Vehicle Technologies Co., Ltd. " Foxtron Vehicle Technologies Co., Ltd. " Foxcon Technology Co., Ltd. and its subsidiaries Associates Foxconn Technology Co., Ltd. and its subsidiaries " Pan International Industrial Corporation and its subsidiaries Fox Pan Interface Solution Holding Limited and its subsidiaries General Interface Solution Holding Limited and its subsidiaries  General Interface Solution Holding Limited and its subsidiaries  General Interface Solution Holding Limited and its subsidiaries  Foxomon Corporation and its subsidiaries  Foxomon Groporation and its subsidiaries  G-TECH Optoelectronics Corporation Fox Conn Global Network  Advanced Optoelectronic Technology Inc.  Ampower Technology Co., Ltd.  Fitipower Integrated Technology Inc.  Zeitec Semiconductor Co., Ltd.  Fitipower Integrated Technology Inc.  Zeitec Semiconductor Co., Ltd.  Fitipower Integrated Technology Inc.  CHENG UEI PRECISION INDUSTRY CO., LTD.  Other related parties  Innolux Photoelectric Corporation and subsidiaries  SIO INTERNSTIONAL HOLDINGS LIMITED and subsidiaries	FALCON PRECISION TRADING PTE. LTD.	"
CARSTON LIMITED Hongfujin Precision Electronics (Zhengzhou) Co., Ltd.  Futahua Industry (Shenzhen) Co., Ltd.  Hongfujin Precision Electronics (Chengdu) Co., Ltd.  LINKER, FOERSTER & PARTNERS COMPANY.  LINKER, FOERSTER & PARTNERS COMPANY.  LTD.  Asia Pacific Telecom Co., Ltd.  Foxtron Vehicle Technologies Co., Ltd.  Sharp Corporation and its subsidiaries  Foxconn Technology Co., Ltd. and its subsidiaries  Pan International Industrial Corporation and its subsidiaries  ESON PRECISION IND. CO., LTD. and its subsidiaries  ESON PRECISION IND. CO., LTD. and its subsidiaries  ZHEN DING TECHNOLOGY HOLDING LIMITED and its subsidiaries  Ennoconn Corporation and its subsidiaries  CyberTAN Technology, Inc. and its subsidiaries  Foxsemicon Integrated Technology Inc. and its subsidiaries  G-TECH Optoelectronics Corporation Foxconn Global Network  Advanced Optoelectronic Technology Inc.  Ampower Technology Co., Ltd.  Fitipower Integrated Technology Inc.  Ampower Technology Co., Ltd.  Fitipower Integrated Technology Inc.  Zeitec Semiconductor Co., Ltd.  Foxstar Technology Co., Ltd.  Fox	HEROIC LEGEND ENTERPRISES LTD.	"
Futaihua Industry (Shenzhen) Co., Ltd. " Hongfujin Precision Electronics (Chengdu) Co., Ltd.   Hongfujin Precision Electronics (Chengdu) Co., Ltd.   LINKER, FOERSTER & PARTNERS COMPANY.   LTD.   Asia Pacific Telecom Co., Ltd.   Foxtron Vehicle Technologies Co., Ltd.   Sharp Corporation and its subsidiaries   Foxconn Technology Co., Ltd. and its subsidiaries   Pan International Industrial Corporation and its   subsidiaries   ESON PRECISION IND. CO., LTD. and its   subsidiaries   General Interface Solution Holding Limited and its   subsidiaries   General Interface Solution Holding Limited and its   subsidiaries   HEN DING TECHNOLOGY HOLDING LIMITED   and its subsidiaries   Fonceonn Corporation and its subsidiaries   Foxsemicon Integrated Technology Inc. and its   subsidiaries   G-TECH Optoelectronics Corporation   Foxconn Global Network   Advanced Optoelectronic Technology Inc.   Ampower Technology Co., Ltd.   Fitipower Integrated Technology Inc.   Fitipower Integrated Technology Inc.   Ampower Technology Co., Ltd.   Fitipower Integrated Technology Inc.   Fitipower Integrated Technology Inc.   Fitipower Integrated Technology Inc.   Fitipower Integrated Technology Co., Ltd.   Fitipower Integrat	CARSTON LIMITED	"
Hongfujin Precision Electronics (Chengdu) Co., Ltd.  LINKER, FOERSTER & PARTNERS COMPANY.  LTD.  ***Asia Pacific Telecom Co., Ltd.  Foxtron Vehicle Technologies Co., Ltd.  Sharp Corporation and its subsidiaries  Foxconn Technology Co., Ltd. and its subsidiaries  Pan International Industrial Corporation and its subsidiaries  ESON PRECISION IND. CO., LTD. and its subsidiaries  General Interface Solution Holding Limited and its subsidiaries  CHEN DING TECHNOLOGY HOLDING LIMITED  and its subsidiaries  Ennoconn Corporation and its subsidiaries  CyberTAN Technology, Inc. and its subsidiaries  Foxsemicon Integrated Technology Inc. and its subsidiaries  G-TECH Optoelectronics Corporation  Foxconn Global Network  Advanced Optoelectronic Technology Inc.  Ampower Technology Co., Ltd.  "" Fitipower Integrated Technology Inc.  Ampower Technology Co., Ltd.  "" Fitipower Integrated Technology Inc.  Ampower Technology Co., Ltd.  "" Foxstar Technology Co., Ltd.  "" Foxstar Technology Co., Ltd.  "" CHENG UEI PRECISION INDUSTRY CO., LTD.  Innolux Photoelectric Corporation and subsidiaries  ""  Other related parties  Innolux Photoelectric Corporation and subsidiaries  SIO INTERNSTIONAL HOLDINGS LIMITED and subsidiaries	Hongfujin Precision Electronics (Zhengzhou) Co., Ltd.	"
LINKER, FOERSTER & PARTNERS COMPANY. LTD.  Asia Pacific Telecom Co., Ltd. Foxtron Vehicle Technologies Co., Ltd. Sharp Corporation and its subsidiaries Foxconn Technology Co., Ltd. and its subsidiaries Pan International Industrial Corporation and its subsidiaries ESON PRECISION IND. CO., LTD. and its subsidiaries General Interface Solution Holding Limited and its subsidiaries  ZHEN DING TECHNOLOGY HOLDING LIMITED and its subsidiaries Ennoconn Corporation and its subsidiaries Ennoconn Corporation and its subsidiaries CyberTAN Technology, Inc. and its subsidiaries Foxsemicon Integrated Technology Inc. and its subsidiaries G-TECH Optoelectronics Corporation Foxconn Global Network Advanced Optoelectronic Technology Inc. Ampower Technology Co., Ltd. Fitipower Integrated Technology Inc. Ampower Technology Co., Ltd. Fitipower Integrated Technology Inc. Zeitec Semiconductor Co., Ltd. Foxstar Technology Co., Ltd. Foxstar Techno	Futaihua Industry (Shenzhen) Co., Ltd.	"
LTD. Asia Pacific Telecom Co., Ltd. Foxtron Vehicle Technologies Co., Ltd. Foxtron Vehicle Technologies Co., Ltd. Sharp Corporation and its subsidiaries Foxconn Technology Co., Ltd. and its subsidiaries Fox International Industrial Corporation and its subsidiaries ESON PRECISION IND. CO., LTD. and its subsidiaries  ZHEN DING TECHNOLOGY HOLDING LIMITED and its subsidiaries Ennoconn Corporation and its subsidiaries CyberTAN Technology, Inc. and its subsidiaries Foxsemicon Integrated Technology Inc. and its subsidiaries  G-TECH Optoelectronics Corporation Foxconn Global Network Advanced Optoelectronic Technology Inc. Ampower Technology Co., Ltd. Fitipower Integrated Technology Inc. Zeitec Semiconductor Co., Ltd. Foxstar Technology Co., Ltd. Foxstar Technology Co., Ltd. ELUX INC. CHENG UEI PRECISION INDUSTRY CO., LTD. Innolux Photoelectric Corporation and subsidiaries SIO INTERNSTIONAL HOLDINGS LIMITED and subsidiaries  SIO INTERNSTIONAL HOLDINGS LIMITED and subsidiaries SIO INTERNSTIONAL HOLDINGS LIMITED and	Hongfujin Precision Electronics (Chengdu) Co., Ltd.	"
Asia Pacific Telecom Co., Ltd. Foxtron Vehicle Technologies Co., Ltd. Sharp Corporation and its subsidiaries Foxconn Technology Co., Ltd. and its subsidiaries Pan International Industrial Corporation and its subsidiaries ESON PRECISION IND. CO., LTD. and its subsidiaries ESON PRECISION IND. CO., LTD. and its subsidiaries  ESON PRECISION IND. CO., LTD. and its subsidiaries General Interface Solution Holding Limited and its subsidiaries ZHEN DING TECHNOLOGY HOLDING LIMITED and its subsidiaries ZHEN DING TECHNOLOGY HOLDING LIMITED and its subsidiaries CyberTAN Technology, Inc. and its subsidiaries Foxsemicon Integrated Technology Inc. and its subsidiaries G-TECH Optoelectronics Corporation Foxconn Global Network Advanced Optoelectronic Technology Inc. Ampower Technology Co., Ltd. Fitipower Integrated Technology Inc. Zeitec Semiconductor Co., Ltd. Fitipower Integrated Technology Inc. Zeitec Semiconductor Co., Ltd. Foxstar Technology Co., Ltd. Foxstar Technology Co., Ltd. Fitipower Integrated Technology Inc. CHENG UEI PRECISION INDUSTRY CO., LTD. Innolux Photoelectric Corporation and subsidiaries SIO INTERNSTIONAL HOLDINGS LIMITED and subsidiaries  "  Other related parties Innolux Photoelectric Corporation and subsidiaries "  SIO INTERNSTIONAL HOLDINGS LIMITED and subsidiaries "	LINKER, FOERSTER & PARTNERS COMPANY.	"
Foxtron Vehicle Technologies Co., Ltd.  Sharp Corporation and its subsidiaries Foxconn Technology Co., Ltd. and its subsidiaries Pan International Industrial Corporation and its subsidiaries ESON PRECISION IND. CO., LTD. and its subsidiaries  ESON PRECISION IND. CO., LTD. and its subsidiaries  General Interface Solution Holding Limited and its subsidiaries  ZHEN DING TECHNOLOGY HOLDING LIMITED and its subsidiaries  Ennoconn Corporation and its subsidiaries  CyberTAN Technology, Inc. and its subsidiaries  CyberTAN Technology, Inc. and its subsidiaries  G-TECH Optoelectronics Corporation Foxconn Global Network Advanced Optoelectronic Technology Inc. Ampower Technology Co., Ltd. Fitipower Integrated Technology Inc. Zeitec Semiconductor Co., Ltd. Foxstar Technology Co., Ltd. Foxstar Technology Co., Ltd. Foxstar Technology Co., Ltd. Flux INC.  CHENG UEI PRECISION INDUSTRY CO., LTD. Innolux Photoelectric Corporation and subsidiaries	LTD.	
Sharp Corporation and its subsidiaries Foxconn Technology Co., Ltd. and its subsidiaries Pan International Industrial Corporation and its subsidiaries ESON PRECISION IND. CO., LTD. and its subsidiaries General Interface Solution Holding Limited and its subsidiaries  ZHEN DING TECHNOLOGY HOLDING LIMITED and its subsidiaries Ennoconn Corporation and its subsidiaries Ennoconn Corporation and its subsidiaries CyberTAN Technology, Inc. and its subsidiaries G-TECH Optoelectronics Corporation Foxconn Global Network Advanced Optoelectronic Technology Inc. Ampower Technology Co., Ltd. Fitipower Integrated Technology Inc. Zeitec Semiconductor Co., Ltd. Foxstar Technology Co., Ltd. Fitipower Integrated Technology Inc. CHENG UEI PRECISION INDUSTRY CO., LTD. Innolux Photoelectric Corporation and subsidiaries SIO INTERNSTIONAL HOLDINGS LIMITED and subsidiaries  SIO INTERNSTIONAL HOLDINGS LIMITED and subsidiaries  "  Associates  "  Sasociates  "  Sasocites  "  Sasociates  "  Sasociates  "  Sasociates	Asia Pacific Telecom Co., Ltd.	"
Foxeonn Technology Co., Ltd. and its subsidiaries Pan International Industrial Corporation and its subsidiaries ESON PRECISION IND. CO., LTD. and its subsidiaries General Interface Solution Holding Limited and its subsidiaries ZHEN DING TECHNOLOGY HOLDING LIMITED and its subsidiaries Ennoconn Corporation and its subsidiaries Ennoconn Corporation and its subsidiaries CyberTAN Technology, Inc. and its subsidiaries Foxsemicon Integrated Technology Inc. and its subsidiaries G-TECH Optoelectronics Corporation Foxconn Global Network Advanced Optoelectronic Technology Inc. Ampower Technology Co., Ltd. Fitipower Integrated Technology Inc. Zeitec Semiconductor Co., Ltd. Foxstar Technology Co., Ltd. Foxstar Technology Co., Ltd. Foxed UEI PRECISION INDUSTRY CO., LTD. Innolux Photoelectric Corporation and subsidiaries SIO INTERNSTIONAL HOLDINGS LIMITED and subsidiaries  "  "  "  "  "  "  "  "  "  "  "  "  "	Foxtron Vehicle Technologies Co., Ltd.	"
Pan International Industrial Corporation and its subsidiaries  ESON PRECISION IND. CO., LTD. and its subsidiaries  General Interface Solution Holding Limited and its subsidiaries  ZHEN DING TECHNOLOGY HOLDING LIMITED and its subsidiaries  Ennoconn Corporation and its subsidiaries  Ennoconn Corporation and its subsidiaries  CyberTAN Technology, Inc. and its subsidiaries  Foxsemicon Integrated Technology Inc. and its subsidiaries  G-TECH Optoelectronics Corporation  Foxconn Global Network  Advanced Optoelectronic Technology Inc.  Ampower Technology Co., Ltd.  Fitipower Integrated Technology Inc.  Zeitec Semiconductor Co., Ltd.  Foxstar Technology Co., Ltd.  Foxstar Technology Co., Ltd.  CHENG UEI PRECISION INDUSTRY CO., LTD.  CHENG UEI PRECISION INDUSTRY CO., LTD.  Innolux Photoelectric Corporation and subsidiaries  SIO INTERNSTIONAL HOLDINGS LIMITED and subsidiaries  "  "  "  "  "  "  "  "  "  "  "  "  "	Sharp Corporation and its subsidiaries	Associates
Fair internationar industrial Corporation and its subsidiaries  ESON PRECISION IND. CO., LTD. and its subsidiaries  General Interface Solution Holding Limited and its subsidiaries  ZHEN DING TECHNOLOGY HOLDING LIMITED and its subsidiaries  Ennoconn Corporation and its subsidiaries  Ennoconn Corporation and its subsidiaries  CyberTAN Technology, Inc. and its subsidiaries  Foxsemicon Integrated Technology Inc. and its subsidiaries  G-TECH Optoelectronics Corporation  Foxconn Global Network  Advanced Optoelectronic Technology Inc.  Ampower Technology Co., Ltd.  Fitipower Integrated Technology Inc.  Zeitec Semiconductor Co., Ltd.  Foxstar Technology Co., Ltd.  ELUX INC.  CHENG UEI PRECISION INDUSTRY CO., LTD.  Innolux Photoelectric Corporation and subsidiaries  SIO INTERNSTIONAL HOLDINGS LIMITED and subsidiaries  "  Other related parties  Innolux Botal Standard Standard Standard Standard Standard Subsidiaries  "  SIO INTERNSTIONAL HOLDINGS LIMITED and subsidiaries  "  "  "  "  "  "  "  "  "  "  "  "  "	Foxconn Technology Co., Ltd. and its subsidiaries	"
ESON PRECISION IND. CO., LTD. and its subsidiaries  General Interface Solution Holding Limited and its subsidiaries  ZHEN DING TECHNOLOGY HOLDING LIMITED and its subsidiaries  Ennoconn Corporation and its subsidiaries  Ennoconn Corporation and its subsidiaries  CyberTAN Technology, Inc. and its subsidiaries  Foxsemicon Integrated Technology Inc. and its subsidiaries  G-TECH Optoelectronics Corporation  Fox conn Global Network  Advanced Optoelectronic Technology Inc.  Ampower Technology Co., Ltd.  Fitipower Integrated Technology Inc.  Zeitec Semiconductor Co., Ltd.  Foxstar Technology Co., Ltd.  ELUX INC.  CHENG UEI PRECISION INDUSTRY CO., LTD.  Innolux Photoelectric Corporation and subsidiaries  SIO INTERNSTIONAL HOLDINGS LIMITED and subsidiaries  "  "  "  "  "  "  "  "  Other related parties  Innolux Photoelectric Corporation and subsidiaries  "  SIO INTERNSTIONAL HOLDINGS LIMITED and subsidiaries  "  "  "  "  "  "  "  Other related parties  "  SIO INTERNSTIONAL HOLDINGS LIMITED and subsidiaries  "  "  "  "  "  "  "  "  "  "  "  "  "	Pan International Industrial Corporation and its	"
subsidiaries General Interface Solution Holding Limited and its subsidiaries ZHEN DING TECHNOLOGY HOLDING LIMITED and its subsidiaries Ennoconn Corporation and its subsidiaries Ennoconn Corporation and its subsidiaries CyberTAN Technology, Inc. and its subsidiaries Foxsemicon Integrated Technology Inc. and its subsidiaries G-TECH Optoelectronics Corporation Foxconn Global Network Advanced Optoelectronic Technology Inc. Ampower Technology Co., Ltd. Fitipower Integrated Technology Inc. Zeitec Semiconductor Co., Ltd. Foxstar Technology Co., Ltd. ELUX INC. CHENG UEI PRECISION INDUSTRY CO., LTD. Innolux Photoelectric Corporation and subsidiaries SIO INTERNSTIONAL HOLDINGS LIMITED and subsidiaries "  "  "  "  "  "  "  "  "  "  "  "  "	subsidiaries	
General Interface Solution Holding Limited and its subsidiaries  ZHEN DING TECHNOLOGY HOLDING LIMITED and its subsidiaries  Ennoconn Corporation and its subsidiaries  Ennoconn Corporation and its subsidiaries  Cyber TAN Technology, Inc. and its subsidiaries  Cyber TAN Technology Inc. and its subsidiaries  Foxsemicon Integrated Technology Inc. and its subsidiaries  G-TECH Optoelectronics Corporation  Foxconn Global Network  Advanced Optoelectronic Technology Inc.  Ampower Technology Co., Ltd.  Fitipower Integrated Technology Inc.  Zeitee Semiconductor Co., Ltd.  Foxstar Technology Co., Ltd.  Foxstar Technology Co., Ltd.  ELUX INC.  CHENG UEI PRECISION INDUSTRY CO., LTD.  Innolux Photoelectric Corporation and subsidiaries  SIO INTERNSTIONAL HOLDINGS LIMITED and subsidiaries	ESON PRECISION IND. CO., LTD. and its	
subsidiaries  ZHEN DING TECHNOLOGY HOLDING LIMITED and its subsidiaries  Ennoconn Corporation and its subsidiaries  Ennoconn Corporation and its subsidiaries  CyberTAN Technology, Inc. and its subsidiaries  " Foxsemicon Integrated Technology Inc. and its subsidiaries  G-TECH Optoelectronics Corporation  Foxconn Global Network  Advanced Optoelectronic Technology Inc.  Ampower Technology Co., Ltd.  Fitipower Integrated Technology Inc.  Zeitec Semiconductor Co., Ltd.  Foxstar Technology Co., Ltd.  "  Foxstar Technology Co., Ltd.  ELUX INC.  CHENG UEI PRECISION INDUSTRY CO., LTD.  Innolux Photoelectric Corporation and subsidiaries  SIO INTERNSTIONAL HOLDINGS LIMITED and subsidiaries	subsidiaries	
ZHEN DING TECHNOLOGY HOLDING LIMITED and its subsidiaries Ennoconn Corporation and its subsidiaries CyberTAN Technology, Inc. and its subsidiaries Foxsemicon Integrated Technology Inc. and its subsidiaries G-TECH Optoelectronics Corporation Foxconn Global Network Advanced Optoelectronic Technology Inc. Ampower Technology Co., Ltd. Fitipower Integrated Technology Inc. Zeitec Semiconductor Co., Ltd. Foxstar Technology Co., Ltd. ELUX INC. CHENG UEI PRECISION INDUSTRY CO., LTD. Innolux Photoelectric Corporation and subsidiaries SIO INTERNSTIONAL HOLDINGS LIMITED and subsidiaries  "  "  "  "  "  "  "  "  "  "  "  "  "		"
and its subsidiaries  Ennoconn Corporation and its subsidiaries  CyberTAN Technology, Inc. and its subsidiaries  Foxsemicon Integrated Technology Inc. and its subsidiaries  Foxsemicon Integrated Technology Inc. and its subsidiaries  G-TECH Optoelectronics Corporation  Foxconn Global Network  Advanced Optoelectronic Technology Inc.  Ampower Technology Co., Ltd.  Fitipower Integrated Technology Inc.  Zeitec Semiconductor Co., Ltd.  Foxstar Technology Co., Ltd.  ELUX INC.  CHENG UEI PRECISION INDUSTRY CO., LTD.  Innolux Photoelectric Corporation and subsidiaries  SIO INTERNSTIONAL HOLDINGS LIMITED and subsidiaries  "  "  "  Other related parties  "  subsidiaries	subsidiaries	
Ennoconn Corporation and its subsidiaries  CyberTAN Technology, Inc. and its subsidiaries  Foxsemicon Integrated Technology Inc. and its subsidiaries  G-TECH Optoelectronics Corporation  Foxconn Global Network  Advanced Optoelectronic Technology Inc.  Ampower Technology Co., Ltd.  Fitipower Integrated Technology Inc.  Zeitec Semiconductor Co., Ltd.  Foxstar Technology Co., Ltd.  "  ELUX INC.  CHENG UEI PRECISION INDUSTRY CO., LTD.  Innolux Photoelectric Corporation and subsidiaries  SIO INTERNSTIONAL HOLDINGS LIMITED and subsidiaries  "  "  "  "  Other related parties  "  subsidiaries	ZHEN DING TECHNOLOGY HOLDING LIMITED	"
CyberTAN Technology, Inc. and its subsidiaries Foxsemicon Integrated Technology Inc. and its subsidiaries G-TECH Optoelectronics Corporation Foxconn Global Network  Advanced Optoelectronic Technology Inc.  Ampower Technology Co., Ltd.  Fitipower Integrated Technology Inc.  Zeitec Semiconductor Co., Ltd.  Foxstar Technology Co., Ltd.  Foxstar Technology Co., Ltd.  ELUX INC.  CHENG UEI PRECISION INDUSTRY CO., LTD. Innolux Photoelectric Corporation and subsidiaries SIO INTERNSTIONAL HOLDINGS LIMITED and subsidiaries  "  "  "  Other related parties "  subsidiaries		
Foxsemicon Integrated Technology Inc. and its subsidiaries  G-TECH Optoelectronics Corporation  Foxconn Global Network  Advanced Optoelectronic Technology Inc.  Ampower Technology Co., Ltd.  Fitipower Integrated Technology Inc.  Zeitec Semiconductor Co., Ltd.  Foxstar Technology Co., Ltd.  Foxstar Technology Co., Ltd.  ""  ELUX INC.  CHENG UEI PRECISION INDUSTRY CO., LTD.  Innolux Photoelectric Corporation and subsidiaries  SIO INTERNSTIONAL HOLDINGS LIMITED and subsidiaries  ""  ""  ""  Other related parties  ""  subsidiaries		"
subsidiaries G-TECH Optoelectronics Corporation Foxconn Global Network Advanced Optoelectronic Technology Inc.  Ampower Technology Co., Ltd. Fitipower Integrated Technology Inc.  Zeitec Semiconductor Co., Ltd. Foxstar Technology Co., Ltd.  Foxstar Technology Co., Ltd.  " CHENG UEI PRECISION INDUSTRY CO., LTD. Innolux Photoelectric Corporation and subsidiaries SIO INTERNSTIONAL HOLDINGS LIMITED and subsidiaries "  "  "  "  "  "  Other related parties "  subsidiaries " "  "  "  "  "  "  "  "  "  "  "  "		"
G-TECH Optoelectronics Corporation " Foxconn Global Network " Advanced Optoelectronic Technology Inc. " Ampower Technology Co., Ltd. " Fitipower Integrated Technology Inc. " Zeitec Semiconductor Co., Ltd. " Foxstar Technology Co., Ltd. " Foxstar Technology Co., Ltd. " CHENG UEI PRECISION INDUSTRY CO., LTD. Other related parties Innolux Photoelectric Corporation and subsidiaries " SIO INTERNSTIONAL HOLDINGS LIMITED and subsidiaries "	•	"
Foxconn Global Network  Advanced Optoelectronic Technology Inc.  Ampower Technology Co., Ltd.  Fitipower Integrated Technology Inc.  Zeitec Semiconductor Co., Ltd.  Foxstar Technology Co., Ltd.  ""  Foxstar Technology Co., Ltd.  ""  CHENG UEI PRECISION INDUSTRY CO., LTD.  Innolux Photoelectric Corporation and subsidiaries  SIO INTERNSTIONAL HOLDINGS LIMITED and subsidiaries  ""  ""  Other related parties  ""  subsidiaries		
Advanced Optoelectronic Technology Inc.  Ampower Technology Co., Ltd.  Fitipower Integrated Technology Inc.  Zeitec Semiconductor Co., Ltd.  Foxstar Technology Co., Ltd.  " Foxstar Technology Co., Ltd.  "  ELUX INC.  CHENG UEI PRECISION INDUSTRY CO., LTD.  Innolux Photoelectric Corporation and subsidiaries  SIO INTERNSTIONAL HOLDINGS LIMITED and subsidiaries  "  "  "  "  Other related parties  "  subsidiaries		
Ampower Technology Co., Ltd. " Fitipower Integrated Technology Inc. " Zeitec Semiconductor Co., Ltd. " Foxstar Technology Co., Ltd. "  ELUX INC. " CHENG UEI PRECISION INDUSTRY CO., LTD. Other related parties Innolux Photoelectric Corporation and subsidiaries " SIO INTERNSTIONAL HOLDINGS LIMITED and subsidiaries "		
Fitipower Integrated Technology Inc.  Zeitec Semiconductor Co., Ltd.  Foxstar Technology Co., Ltd.  "  ELUX INC.  CHENG UEI PRECISION INDUSTRY CO., LTD.  Innolux Photoelectric Corporation and subsidiaries  SIO INTERNSTIONAL HOLDINGS LIMITED and subsidiaries  subsidiaries  "  "  "  "  "  "  "  "  "  "  "  "  "		"
Zeitec Semiconductor Co., Ltd. " Foxstar Technology Co., Ltd. " ELUX INC. " CHENG UEI PRECISION INDUSTRY CO., LTD. Other related parties Innolux Photoelectric Corporation and subsidiaries " SIO INTERNSTIONAL HOLDINGS LIMITED and subsidiaries "		
Foxstar Technology Co., Ltd.  ELUX INC.  CHENG UEI PRECISION INDUSTRY CO., LTD.  Innolux Photoelectric Corporation and subsidiaries  SIO INTERNSTIONAL HOLDINGS LIMITED and subsidiaries  "" subsidiaries  "" "" "" "" "" "" "" "" "" "" "" "" "		
ELUX INC. "  CHENG UEI PRECISION INDUSTRY CO., LTD. Other related parties  Innolux Photoelectric Corporation and subsidiaries "  SIO INTERNSTIONAL HOLDINGS LIMITED and subsidiaries "		
CHENG UEI PRECISION INDUSTRY CO., LTD.  Innolux Photoelectric Corporation and subsidiaries  SIO INTERNSTIONAL HOLDINGS LIMITED and subsidiaries  " " " "		
Innolux Photoelectric Corporation and subsidiaries " SIO INTERNSTIONAL HOLDINGS LIMITED and subsidiaries " subsidiaries		
SIO INTERNSTIONAL HOLDINGS LIMITED and "subsidiaries"		Other related parties
subsidiaries	<u>*</u>	"
		"
ES PLATFORM LIMITED "		
	ES PLATFORM LIMITED	"

## (2) Significant transactions and balances with related parties

## A. Operating revenue

	2020	2019
Sales of goods:	 _	_
- Subsidiaries	\$ 28,246,650	\$ 43,867,342
- Associates	18,768,955	25,898,494
- Other related parties	6,502,316	6,782,694
Total	\$ 53,517,921	\$ 76,548,530

- A. Unless the prices and terms are determined in accordance with mutual agreements due to lack of similar transactions, the sale prices and credit terms to the said related parties are similar to those to third parties. The normal credit term is around 45 to 90 days.
- B. Transactions of raw material by the Company to some of the abovementioned related parties for the purpose of repurchasing some finished goods have been eliminated in accordance with the economic substance.

#### B. Purchases

	2020	2019
Sales of goods:	_	
- Subsidiaries		
FOXCONN SINGAPORE (PTE) LIMITED	\$ 837,569,245	\$ -
FALCON PRECISION TRADING PTE.		
LTD.	580,468,891	-
FOXCONN IMAGE AND PRINTING		
PRODUCT (PTE) LIMITED	292,731,337	2,683,776
FAST VICTOR LIMITED	244,876,314	199,906,395
FALCON PRECISION TRADING LIMITED	163,042,265	542,969,631
COMPETITION TEAM TECHNOLOGIES		
LIMITED	108,917,755	979,615,314
BEST LEAP ENTERPRISES LIMITED	59,199,249	459,973,169
Others	282,416,164	267,223,865
- Associates	6,194,712	8,394,211
- Other related parties	4,324,028	5,061,369
Total	\$ 2,579,739,960	\$ 2,465,827,730

Except for purchases for which no similar transactions are available for reference and of which the transaction terms are determined upon mutual negotiation, purchases made by the Company from the abovementioned related parties are by reference to the then prevailing price, with payment terms identical to those for ordinary suppliers and related parties, namely  $45 \sim 90$  days and  $30 \sim 90$  days.

#### C. Other expenses

		2020	2019	
Expense for processing, maintenance and		_	_	
molds				
- Subsidiaries				
FAST VICTOR LIMITED	\$	29,438,255	\$ 42,100,609	
FALCON PRECISION TRADING		2,370,531	7,911,375	
CARSTON LIMITED		54,194	669,344	
Others		1,028,241	1,493,827	
- Associates		220,758	4,677	
- Other related parties		28	-	
Total	\$	33,112,007	\$ 52,179,832	
Miscellaneous expense for warehousing and customs clearance:				
- Subsidiaries	\$	326,373	\$ 591,888	

The abovementioned companies engage their companies in Mainland China to process and maintain some of the Company's products, at a price determined by weight in accordance with the processing and maintenance quantity.

#### D. Receivables from related parties

1		December 31, 2020	December 31, 2019		
Accounts receivable:					
- Subsidiaries					
Hongfujin Precision Electronics					
(Zhengzhou) Co., Ltd.	\$	182,896,630	\$	107,241,640	
Futaihua Industry (Shenzhen) Co., Ltd.		14,851,826		11,082,352	
Others		33,416,838		39,318,620	
- Associates		5,341,564		9,930,774	
- Other related parties		1,455,765		1,841,373	
		237,962,623		169,414,759	
Less: amounts transferred to other					
receivables		-	(	5,425,396)	
Loss allowance	(_	2,549)	(	3,531)	
Subtotal		237,960,074		163,985,832	
Other receivables - disposal of property,					
plant and equipment:					
- Subsidiaries		158		753	
- Other related parties		50,205		_	
Subtotal	_	50,363		753	
Other receivables - purchase of raw					
materials on behalf of related parties					
- Subsidiaries					
Hongfujin Precision Electronics					
(Zhengzhou) Co., Ltd.		315,062,012		384,331,284	
Hongfujin Precision Electronics					
(Chengdu) Co., Ltd.		164,757,798		135,811,902	
Futaihua Industry (Shenzhen) Co., Ltd.		123,416,745		158,435,602	
Hongfujin Precision Electronics		101 502 410		00.654.055	
(Taiyuan) Co., Ltd.		121,703,410		98,654,975	
Others		80,697,715		28,930,870	
- Associates		927,978		1,435,816	
- Other related parties	_	-		120,963	
Subtotal		806,565,658		807,721,412	
Other receivables - proceeds from disposal					
of investments:					
ES PLATFORM LIMITED		5 150 (0)		21.050.451	
PARTNERSHIP		5,172,696		21,859,451	
Other receivables – dividend:				1.054.201	
- Subsidiaries		-		1,054,301	
Other receivables - others:		24.202		5 405 004	
- Subsidiaries	(	34,393	(	5,495,984	
Less: loss allowance	(_	1,293,174)	(	762,872)	
Subtotal	Φ.	3,913,915	Φ.	27,646,864	
Total	\$	1,048,490,010	\$	999,354,861	

- (a) The amount is due 30 to 90 days after the transaction date.
- (b) The Company disposed of preferred C stock shares without voting rights of Sharp Corporation on December 29, 2017. The consideration for the disposal of 1,136,363 shares was \$93,128,046 (JPY 352,490,712 thousand), which is received quarterly from the delivery date, with the last collection date on March 31, 2022 as agreed by both parties. As of December 31, 2020 and 2019, the loss allowance was \$1,293,174 and \$762,872, respectively.

- (c) The abovementioned receivables are neither pledged nor bearing interest.
- (d) Procurement of raw materials by the Company on behalf of the aforementioned related parties amounted to \$1,921,891,950 and \$1,721,146,289, respectively, for 2020 and 2019.
- (e) The aforementioned receivables from related parties in 2019 is transferred to other receivables in net amount as they are overdue for over three months.

#### E. Payables to related parties

	December 31, 2020	December 31, 2019
Accounts payable:		
- Subsidiaries		
FOXCONN SINGAPORE (PTE) LIMITED	\$ 528,078,731	\$ -
FALCON PRECISION TRADING PTE.		
LTD.	282,162,273	-
FAST VICTOR LIMITED	142,103,340	121,886,943
FOXCONN IMAGE AND PRINTING		
PRODUCT (PTE) LIMITED	149,257,710	434,963
COMPETITION TEAM TECHNOLOGIES		
LIMITED	724,181	497,482,173
BEST LEAP ENTERPRISES LIMITED	79	184,022,924
FALCON PRECISION TRADING		
LIMITED	-	173,755,865
Others	71,110,850	54,780,904
- Associates	1,241,755	1,711,995
- Other related parties	1,343,053	1,944,863
Subtotal	1,176,021,972	1,036,020,630
Other payables - Acquisition of property, plant		
and equipment:		
- Subsidiaries	88,595	52,911
- Associates	3,361	40,284
Subtotal	91,956	93,195
Other payables - Expense for processing and		
molds:		
- Subsidiaries		
FAST VICTOR LIMITED	10,269,709	21,887,637
COMPETITION TEAM TECHNOLOGIES		
LIMITED	-	64,726,984
Others	2,572,093	3,599,919
- Associates	53,629	2,394
Subtotal	12,895,431	90,216,934
Other payables - Miscellaneous expense for		
warehousing and customs clearance:		
- Subsidiaries	218,577	242,373
Total	\$ 1,189,227,936	\$ 1,126,573,132

The purchase proceeds are due in 30 to 90 days after the transaction date. The payables are non-interest bearing.

#### F. Lease Trading - Lessee

(a) The Company leases the plant from a related party of the Company for a period of one to three years and the rent is paid monthly

(b) Acquisition of right-of-use assets:

The right-of-use assets acquired from related parties for the years ended December 31, 2020 and 2019 were \$0 and \$21,375, respectively.

(c) Lease liabilities

		ecember 31, 2020	December 31, 2019		
-Subsidiaries	\$	15,842	\$	25,897	
-Associates		29,098		49,645	
-Other related parties		2,440		3,169	
Total	\$	47,380	\$	78,711	
(d) Rental expenses on lease contracts					
		2020		2019	
-Subsidiaries	\$	32,577	\$	29,974	
-Associates		234		17,910	
-Other related parties		743		1,236	
Total	\$	33,554	\$	49,120	

The Company incurred interest expenses on lease liabilities of \$645 and \$762 for the years ended December 31, 2020 and 2019, respectively.

### G. Prepayments

	Dece	ember 31,	December 31,	
		2020	2019	
Subsidiaries	\$	71,200	\$ 93,	600

### H. Property transactions

(a) Acquisition of property, plant and equipment:

	 2020		
Subsidiaries	\$ 137,773	\$	71,882
Associates	11,421		43,865
Total	\$ 149,194	\$	115,747

(b) Disposal of property, plant and equipment:

	 2020			2019			
	 ceeds from lisposal	Gain on disposal		Proceeds from disposal		(Loss) Gain on disposal	
Other related parties	\$ 47,814	\$	12,941	\$	_	\$	
Associates	25,266		11,022		-		-
Subsidiaries	 21,148		4,887		8,867		1,046
Total	\$ 94,228	\$	28,850	\$	8,867	\$	1,046

### (c) Acquisition of financial assets

	Financial account	Transacted shares (in thousands)	Transaction target	Consideration for acquisition in 2020
Foxtron Vehicle Technologies Co., Ltd. Subsidiaries	Investments accounted for under the equity method	785,032 193,522		\$ 7,850,321 5,427,286 \$13,277,607

Financial	Transacted	Transaction	Consideration for
account	shares (in	target	acquisition in

		2019		
Asia Pacific Telecom Co., Ltd.	Investments accounted for under	700,000	Stock	\$ 7,000,000
,	the equity method	,		
Subsidiaries	26	442,286	"	13,710,620
Associates	"	26	"	5,706
				\$ 20,716,326

As of November 21, 2019, the Company and its subsidiaries held 40.74% of the shares in Asia Pacific Telecom Co., Ltd. after the capital increase. For the description of such company becoming a subsidiary, please refer to note 7.(1)D.

i. Endorsements and guarantee made by related parties

	2020	2019
Subsidiaries	\$ 196,426,740	\$ 160,937,365

### (3) <u>Information about remunerations to the major management:</u>

	 2020	2019
Salaries and other short-term employee benefits	\$ 718,103	\$ 690,727
Post-employment benefits	646	370
	\$ 718,749	\$ 691,097

#### (4) Name of subsidiary and relationship with the Company

The names and relationships of subsidiaries with which the Company conducted significant transactions are provided in Table 5 and Table 6.

#### 8. <u>PLEDGED ASSETS</u>

As of December 31, 2020 and 2019, the book values of the Company's pledged assets are as follows:

#### Book value

Assets	December 31, 2020		December 31,	2019	For guarantee purpose
Time deposits and cash (presented as 'financial assets at amortized cost - non-current')	<u>\$</u> 22,500	) =	\$	30,600	Security deposit for the provisional attachment, and guarantee deposits with courts and customs

# 9. <u>SIGNIFICANT CONTINGENT LIABILITIES AND UNRECOGNIZED CONTRACT COMMITMENTS</u>

(1) <u>Contingencies- Significant legal matters</u>

On March 8, 2019, MICROSOFT CORPORATION and MICROSOFT LICENING, GP sued the Company over the dispute regarding the royalty payment under the patent licensing agreement. The parties to the above case settled out of court in August 2020. The Company has accounted for the outstanding amount of settlement as appropriate.

#### (2) <u>Commitments</u>

A. Aside from what has been disclosed in Note 7 related party transactions, there are still the following commitments:

Capital expenditure contracted for but not yet incurred is as follows

B. The Board resolved on September 4, 2020 to convert the Company's 527,524,409 ordinary shares of Asia Pacific Telecom Co., Ltd. into approximately 81,824,616 new ordinary shares of Far EasTone Telecommunications Co., Ltd. Upon approval of the competent authority, the share swap is expected to be completed on June 30, 2022.

#### 10. <u>SIGNIFICANT DISASTER LOSS</u>

None.

#### 11. SIGNIFICANT EVENTS AFTER THE BALANCE SHEET DATE

- (1) On March 30, 2021, the Board of Directors passed the distribution of 2020 earnings. Please refer to Note 6(18).
- (2) On March 30, 2021, the Board of Directors resolved to issue the 1st overseas unsecured convertible corporate bonds for 2021 at a total amount of US\$700,000 thousand or less for a period of up to 5 years.

#### 12. OTHERS

#### (1) <u>Capital management</u>

The objective of the Company's capital management is to ensure that the Company can continue as a going concern, that an optimal capital structure is maintained to lower the cost of capital, and that returns are provided to shareholders. In order to maintain or adjust the capital structure, the Company may adjust the amount of dividends paid to shareholders, issue new shares or sell assets to reduce debt. The Company monitors capital on the basis of the debt-to-net worth ratio. This ratio is calculated as net debt divided by net worth. Net debt is calculated as total loans (including "current and non-current loans" as shown in the parent company only balance sheet) less cash and cash equivalents. Net worth is calculated as 'equity' as shown in the parent company only

balance sheet less the total intangible assets.

The Company's strategic maintenance in 2020 to pin the debt-to-net worth ratio at or below 70% remains unchanged from that in 2019.

#### (2) <u>Financial instruments</u>

#### A. Classification of financial instruments

For information and amounts related to the Company's financial assets, which comprise financial assets at fair value through profit or loss, financial assets at fair value through other comprehensive income, financial assets at amortized cost, accounts receivable (including receivables due from related parties and other receivables), and financial liabilities, which comprise financial liability at fair value through profit or loss, accounts payable (including payables to related parties), other payables, short-term loans, long-term loans and corporate bond payables), refer to Note 6 and the parent company only balance sheet.

#### B. Risk management policies

#### (a) Risk categories:

The Company employs a comprehensive risk management and control system to clearly identify, measure, and control the various kinds of financial risk it faces, including market risk (including foreign exchange risk, interest rate risk and price risk), credit risk, and liquidity risk.

#### (b) Management objectives:

- i. Except for market risk, which is controlled by external factors, the remainder of the foregoing types of risks can be controlled internally or removed from business processes. Therefore, the goal in managing each of these risks is to reduce them to zero.
- ii. As for market risk, the goal is to optimize its overall position through strict analysis, suggestion, execution and audit processes, and proper consideration of a) long-term trends in the external economic/financial environment, b) internal operating conditions, and c) the actual effects of market fluctuations.
- iii. The Company's overall risk management policy focuses on the unpredictable item of financial markets and seeks to reduce the risk that potentially pose adverse effects on the Company financial position and financial performance.
- iv. For the information on the derivative financial instruments that the Company enters into, please refer to Note 6(2).

#### (c) Management system:

i. Risk management is executed by the Company treasury by following policies approved by the Board. Through cooperation with the Company's operating units, finance department is responsible for identifying, evaluating and hedging financial risks.

- ii. The Board of Directors has a written policy covering overall risk management. It also has written policies covering specific scopes and issues, such as exchange rate risk, interest rate risk, credit risk, derivative and non-derivative financial instruments used, and the investment of excess working capital.
- C. Significant financial risks and degrees of financial risks
  - (a) Market risk
    - i. Foreign exchange risk
      - (A) Nature:

The Company is a multinational company in the electronics manufacturing services industry. Most of the exchange rate risk from operating activities come from:

- Foreign exchange risk arises from different exchange rates to functional currency, as the invoice dates of accounts receivable and payable denominated in nonfunctional foreign currency are different. Due to the characteristics of the OEM industry, the Company's revenue and expenditures are mostly denominated in foreign currency. Thus, the remaining net foreign exchange risk is not material after offsetting assets and liabilities. Furthermore, although the fluctuations in exchange rates of the Company's certain foreign investments in emerging countries (e.g., Brazil, Mexico, etc.) are considered huge, the percentage of the investments is not significant and thus the Company's foreign exchange risk can be maintained in the controllable range. (Note: The Company has several sites in various countries and thus is exposed to various foreign exchange risks. The main risk arises from USD and RMB.)
- b. Besides the above transactions (operating activities) recognized in the income statement, assets and liabilities recognized in the balance sheet also result in the exchange rate risk.

#### (B) Management:

- a. For such risks, the Company has set up policies requiring companies in the Group to manage the exchange rate risks of their functional currencies.
- b. As to the exchange rate risk arising from the difference between various functional currencies and the reporting currency in the consolidated financial statements, it is managed by the Group's finance department.

#### (C) The source:

#### a. USD and NTD:

Foreign exchange risk arises primarily from USD-denominated assets, such as cash and cash equivalents, accounts receivable, and other receivables, and USD-denominated liabilities, such as loans, accounts payable and other payables, which results in exchange loss or gain when they are converted into NTD.

#### b. USD and RMB:

Foreign exchange risk arises primarily from USD-denominated assets, such as cash and cash equivalents, accounts receivable, and other receivables, and USD-denominated liabilities, such as loans, accounts payable and other payables, which results in exchange loss or gain when they are converted into RMB.

#### c. JPY and NTD:

Foreign exchange risk arises primarily from JPY-denominated liabilities, such as loans, accounts payable and other payables, which results in exchange loss or gain when they are converted into NTD.

#### d. JPY and USD:

Foreign exchange risk arises primarily from JPY-denominated liabilities, such as loans, accounts payable and other payables, which results in exchange loss or gain when they are converted into USD.

(D) Extent: The information on assets and liabilities denominated in foreign currencies whose values would be materially affected by the exchange rate fluctuations is as follows:

	December 31, 2020										
						Sensitiv	ity a	nalysis			
(Foreign currency : functional currency)	_	n currency (in ousands)	Exchange rate		Book value (NTD)	Extent of variation	Ef	fect on profit or loss			
Financial Assets		ousanus)	<u> </u>	_	(IVID)	variation		01 1033			
Monetary items											
USD: NTD	\$	57,770,301	28.48	\$	1,645,298,172	1%	\$	16,452,982			
JPY : NTD		19,193,988	0.2763		5,303,299	1%		53,033			
Investments accounted for											
under equity method											
USD: NTD	\$	48,918.393	28.48	\$	1,393,195,833						
Financial liabilities:											
Monetary items											
USD: NTD	\$	61,374,399	28.48	\$	1,747,942,884	1%	\$	17,479,429			

	December 31, 2019									
			Sensitiv	sitivity analysis						
(Foreign currency:	For	eign currency (in	Exchange		Book value	Extent of	E	ffect on profit		
functional currency)		thousands)	rate		(NTD)	variation		or loss		
Financial Assets										
Monetary items										
USD : NTD	\$	47,615,095	29.98	\$	1,427,500,548	1%	\$	14,275,005		
JPY : NTD		85,611,368	0.2760		23,628,738	1%		236,287		
Investments accounted for										
under equity method										
USD : NTD	\$	44,243,649	29.98	\$	1,326,424,597					
Financial liabilities:										
Monetary items										
USD : NTD	\$	49,595,148	29.98	\$	1,486,862,537	1%	\$	14,868,625		

(E) Total exchange gain (loss), including realized and unrealized, arising from significant foreign exchange fluctuation on the monetary items held by the Company amounted to a gain of \$5,073,534 and \$480,270, respectively, for 2020 and 2019.

#### ii. Equity securities

#### (A) Nature:

The Company primarily invests in domestic and foreign publicly traded equity instruments, which are accounted for as financial assets at fair value through profit or loss, financial assets at fair value through other comprehensive income and available-for-sale financial assets. The price of those equity instruments will be affected by the uncertainty of the future value of the investment.

#### (B) Extent

If such equity instruments' price rise or fall by 1%, with all other factors held unchanged, the impact on equity due to investments in equity instruments measured at fair value through other comprehensive income, investments in equity at fair value through profit or loss and available-for-sale equity instruments were \$25,088 and \$15,051, respectively, for 2020 and 2019.

#### iii. Futures

#### (A) Nature:

The Company is exposed to commodity price risk because of future commodity price fluctuations.

#### (B) Extent

The Company sets stop-loss amount to reduce its futures market risk whenever futures contracts are entered into. As potential losses are controlled within a reasonable range, there is no significant futures market risk.

#### iv. Cash flow and fair value interest rate risk

The Company's interest rate risk arises from long-term loans or corporate bonds with floating rates. The Company's long-term corporate bonds with fixed interest rates do not have interest rate risk or fair value interest rate risk.

Long-term loans or corporate bonds with floating rates expose the Company to cash flow interest rate risk, but most of the risks are offset by cash and cash equivalents with variable interest rates.

#### (b) Credit risk

i. Credit risk refers to the risk of financial loss to the Company arising from default by the clients or counterparties of financial instruments. According to the Company's credit policy, each local entity in the Group is responsible for managing and analyzing the credit risk for each of their new clients before standard payment and delivery terms and conditions are offered. The internal risk control assesses customers' credit quality by taking into account their financial position, historical experience, and other factors.

Individual risk limits are set by the Board of Directors based on internal or external ratings. The utilization of credit limits is regularly monitored. Major credit risk arises from credit risks of cash and cash equivalents, derivative financial instruments, deposits at banks and financial institutions, investments on short-term wealth management products of banks and financial institutions, and other financial instruments.

The counterparties are banks with good credit quality and financial institutions with investment grade or above and government agencies, so there is no significant compliance concerns and credit risk.

- ii. The Company assumes that if the contract payments were past due over 90 days based on the terms, there has been a significant increase in credit risk on that instrument since initial recognition; if past due over 360 days, a default has been occurred.
- iii. The following indicators are used to determine whether the credit impairment of debt instruments has occurred:
  - (A) It becomes probable that the issuer will enter bankruptcy or other financial reorganization due to their financial difficulties;
  - (B) Default or delinquency in interest or principal repayments;
  - (C) Adverse changes in national or regional economic conditions that are expected to cause a default.

iv. The aging analysis of accounts receivable (including related parties) is as follows:

	Dec	ember 31, 2020	December 31, 2019			
Not past due	\$	582,743,419	\$	579,621,106		
Up to 90 days		9,037,757		5,482,036		
91-180 days		59,755		455,785		
180-270 days		56,621		232,045		
270-360 days		20,771		681,786		
Over 361 days		2,807,855		1,825,078		
	\$	594,726,178	\$	588,297,836		

The table above shows an aging analysis based on the number of days overdue.

- v. The Company applies the following approaches to assess the expected credit losses (ECLs) of accounts receivable:
  - (A) Assess the ECLs on an individual basis if a significant default has occurred.
  - (B) Classify the other customers' accounts receivable based on the Company's credit rating standards and estimates the ECLs using loss rate methodology or provision matrix based on different groups.
  - (C) Adjust the loss rates constructed from historical and recent information by taking into account the business cycle indicators of the National Development Council and forecasts of the Basel Committee on Banking Supervision.
  - (D) As of December 31, 2020 and 2019 the individual allowance for impairment of accounts receivable and ones estimated using loss rate methodology or provision matrix are as follows:

		Individual		Group 1		Group 2	Group 3		Group 4			Total
December 31, 2020 Expected loss												
rate		100%		0.0375%		0.0875%	0	.05%~58.51%	5.	.17%~76.25%		
Total book	Φ.	2 777 005	•	552.074.447	Φ.	21 100 072	Φ.	5 617 074	Φ.	2.157.000	Φ.	504 726 170
value	\$	2,777,805	\$	552,974,447	\$	31,198,863	\$	5,617,074	\$	2,157,989	\$	594,726.178
Loss allowance	\$	2.777,805	\$	122,762	\$	27,436	\$	6,772	\$	32,849	\$	2,967,624
December 31, 2019		Individual		Group 1		Group 2		Group 3		Group 4		Total
Expected loss rate Total book		100%		0.03%		0.07%		0.04%~0.32%	4	.56%~5.37%		
value	\$	2,261,021	\$	545,503,033	\$	26,354,336	\$	12,930,664	\$	1,248,782	\$	588,297,836
Loss allowance	\$	2,261,021	\$	118,923	\$	18,610	\$	40,861	\$	41,399	\$	2,480,814

Group 1: Standard Poor's, Fitch's, or Moody's rating of A-level, or rated as A-level in accordance with the Company's credit policies for those that have no external credit ratings.

Group 2: Standard Poor's or Fitch's rating of BBB, Moody's rating of Baa, or rated as B or C-level in accordance with the Company's credit

- policies for those that have no external credit ratings.
- Group 3: Standard Poor's or Fitch's rating of BB + and below, or Moody's rating of Ba1 and below.
- Group 4: Rated as other than A, B, or C in accordance with the Company's credit policies for those that have no external credit ratings.
- vi. Movements of loss allowance for accounts receivable (including related parties) and other receivables (including related parties) provided by the Company are as follows:

	 2020	2019			
January 1	\$ 3,243,686	\$	1,921,025		
Provision (reversal) of					
impairment loss	1,017,112		1,322,661		
December 31	\$ 4,260,798	\$	3,243,686		

#### (c) Liquidity risk

- i. Cash flow forecasting is performed by each operating entity of the Group and aggregated by Group treasury. The Group treasury monitors rolling forecasts of the Group's liquidity requirements and meets various contractual obligations by maintaining sufficient funds and bank facilities.
- ii. The table below analyzes the Company's non-derivative financial liabilities and net-settled or gross-settled derivative financial liabilities categorized into relevant maturity groups, i.e. based on the remaining period at the balance sheet date to the contractual maturity date for non-derivative financial liabilities and to the expected maturity date for derivative financial liabilities. The amounts disclosed in the table are the contractual undiscounted cash flows.

	Les	ss than 1 year	В	etween 1 to 2 years	В	etween 2 to 5 years	C	Over 5 years		Total
Non-derivative financial liabilities:										
December 31, 2020										
Bonds payable	\$	23,700,000	\$	35,128,442	\$	49,100,000	\$	35,750,000	\$ 1	143,678,442
Long-term loans		13,489,347		1,000,000		-		-		14,489,347
Financial guarantee contract Lease		17,107,500		1,648,800		42,263,600		74,510,800	1	135,530,700
liabilities		42,651		73,129		28,966				144,746
	\$	54,339,498	\$	37,850,371	\$	91,392,566	\$	110,260,800	\$ 2	293,843,235
Non-derivative financial liabilities:			-							
December 31, 2019										
Bonds payable	\$	27,100,000	\$	23,700,000	\$	71,196,000	\$	17,550,000	\$ 1	139,546,000
Long-term loans		6,542,035		13,500,000		1,000,000		-		21,042,035
Financial guarantee contract Lease		20,837,535		18,023,400		2,335,800		75,585,634	1	116,782,369
liabilities		70,872		101,635		65,859		-		238,366
	\$	54,550,442	\$	55,325,035	\$	74,597,659	\$	93,135,634	\$ 2	277,608,770
Derivative financial liabilities:		_		_						
December 31, 2020										
Cross currency swap contracts	\$	140,534	\$	-	\$	-	\$	-	\$	140,534
Forward exchange contracts		2,121,218		-		-				2,121,218
-	\$	2,261,752	\$		\$		\$	_	\$	2,261,752
Derivative financial liabilities:		_		_						
December 31, 2019										
Cross currency swap contracts	\$	29,949	\$	-	\$	-	\$	-	\$	29,949
Forward exchange contracts		1,838,505		-		-		-		1,838,505
_	\$	1,868,454	\$	-	\$	_	\$		\$	1,868,454

Except as stated above, the Group's non-derivative financial liabilities are due within the next year.

#### (3) Fair value information

- A. The different levels of inputs used in the valuation techniques for measuring the fair value of financial and non-financial instruments have been defined as follows:
  - Level 1: Quoted prices (unadjusted) in active markets for identical assets or liabilities that the entity can access at the measurement date. A market is regarded as active where transactions for the asset or liability take place with sufficient frequency and volume to provide pricing information on an ongoing basis. The fair value of the Company's investment in listed stocks and beneficiary certificates is included in Level 1.
  - Level 2: Inputs other than quoted prices included within Level 1 that are observable for the asset or liability, either directly or indirectly. The fair value of the Company's investment in convertible corporate bonds payable and most of the derivative instruments is included in Level 2.
  - Level 3: Unobservable inputs for the asset or liability. The fair value of the Company's equity investment without active market is included in Level 3.
- B. Financial instruments not measured at fair value
  - (a) Except for those listed in the table below, the carrying amounts of the Company's financial instruments not measured at fair value (including cash and cash equivalents, notes and accounts receivable, other receivables, financial assets at amortized cost (excluding bank debentures), short-term loans, notes and accounts payable, other payables and long-term loans) approximate to their fair values.

		December 31, 2020									
		Fair value									
	Book value	Level 1	Level 2	Level 3							
Financial											
liabilities:											
Corporate											
bonds payable	\$ 143,678,442	\$ -	\$ 142,340,232	\$ -							
		December 31, 2019									
			Fair value								
	Book value	Level 1	Level 2	Level 3							
Financial liabilities: Corporate											
bonds payable	\$ 139,546,000	\$ -	\$ 136,917,685	\$ -							

(b) The methods and assumptions of fair value measurement are as follows:

Corporate bonds payable: Regarding the bonds issued by the Company, the coupon rate approximates to the current market rate. Therefore, the fair value is estimated using the present discounted value of the expected cash flows and market interest rate.

- C. The Company categorizes financial and non-financial instruments measured at fair value on the basis of the nature, characteristics, risks, and fair value level of the assets and liabilities.
  - (a) The related information on assets and liabilities categorized by their nature is as follows:

December 31, 2020	as	Level 1		Level 2		Level 3		Total
Assets					_			
Recurring fair value								
measurements								
Financial assets at fair value								
through profit or loss								
Derivatives	\$	_	\$	967,325	\$	_	\$	967,325
Financial assets at fair value								
through other								
comprehensive income								
Equity instruments		2,308,016		-		200,815		2,508,831
Expected receivable from								
sales		_		90,424,000		_		90,424,000
Total	\$	2,308,016	\$	91,391,325	\$	200,815	\$	93,900,156
Liabilities:							I	
Recurring fair value								
measurements								
Financial liabilities at fair								
value through profit or loss								
Derivatives	\$	-	(\$	2,261,752)	\$	-	(\$	2,261,752)
December 31, 2019		Level 1		Level 2	_	Level 3		Total
Assets		_		_				
Recurring fair value								
<u>measurements</u>								
Financial assets at fair value								
through profit or loss								
Derivatives	\$	-	\$	980,454	\$	-	\$	980,454
Financial assets at fair value								
through other								
comprehensive income								
Equity instruments		1,368,008		-		137,061		1,505,069
Expected receivable from								
sales	_			93,035,683		-		93,035,683
Total	\$	1,368,008	\$	94,016,137	\$	137,061	\$	95,521,206
Liabilities:								
Recurring fair value								
<u>measurements</u>								
Financial liabilities at fair								
value through profit or loss								
Derivatives	\$	-	(\$	1,868,454)	\$	-	(\$	1,868,454)

- (b) The methods and assumptions of fair value measurement are as follows:
  - i. The Company adopts market quoted prices as their fair values (i.e., Level 1), which are listed below by the characteristics of the instruments:

	Listed stocks	Open-end fund				
Market quoted price	Closing price	Net asset value				

- ii. Except for financial instruments with active markets, the fair value of other financial instruments is measured by using valuation techniques or by reference to counterparty quotes. The fair value of financial instruments measured by using valuation techniques method can be obtained by reference to the current fair value of instruments with similar terms and characteristics in substance, discounted cash flow method or other valuation methods, including fair value calculated by applying model using market information available at the parent company only balance sheet date.
- iii. When assessing non-standard and low-complexity financial instruments, for example, cross currency swap contracts and wealth management products, the Company adopts valuation technique that is widely used by market participants. The inputs used in the valuation method to measure these financial instruments are normally observable in the market.
- iv. The valuation of derivative financial instruments is based on valuation model widely accepted by market participants, such as present discounted value techniques and option pricing models. Forward exchange contracts are usually valued based on the current forward exchange rate. Put option is evaluated by Black-Scholes option pricing model.
- v. The output of valuation model is an estimated value and the valuation technique may not be able to capture all relevant factors of the Company's financial and non-financial instruments. Therefore, the estimated value derived using valuation model is adjusted accordingly with additional inputs, such as model risk or liquidity risk, etc. In accordance with the Company's management policies and relevant control procedures relating to the valuation models used for fair value measurement, management believes adjustment to valuation is necessary in order to reasonably present the fair value of financial and non-financial instruments at the parent company only balance sheet. The pricing information and inputs used during valuation are carefully assessed and adjusted based on current market conditions

- vi. The Company takes into account credit risk valuation adjustment to measure the fair value of financial and non-financial instruments to reflect credit risk of the counterparty and the Company's credit quality.
- D. For the years ended December 31, 2020 and 2019, there was no transfer between Level 1 and Level 2.
- E. The following chart is the movement of Level 3 in 2020 and 2019:

	2020 Equity instruments			2019
				Equity instruments
January 1	\$	137,061	\$	153,227
Gains and losses recognized in other comprehensive income				
other comprehensive meome		63,754	( _	16,116)
December 31	\$	200,815	\$	137,061

F. Investment segment is in charge of valuation procedures for fair value measurements being categorized within Level 3, which is to verify independent fair value of financial instruments. Such assessment is to ensure the valuation results are reasonable by applying independent information to make results close to current market conditions, confirming that the resource of information is independent, reliable and in line with other resources and representative of the exercisable price, frequently calibrating valuation model, performing back-testing, updating inputs used to the valuation model, and making any other necessary adjustments to the fair value.

In addition, investment segment sets up valuation policies, valuation processes and rules for measuring fair value of financial instruments to ensure compliance with the related requirements in IFRS. G. The following is the quantitative information of significant unobservable inputs and sensitivity analysis of changes in significant unobservable inputs to valuation model used in Level 3 fair value measurement:

	Fair value as at December 31, 2019	Valuation technique	Significant unobservable input	Range (weighted average)	Relationship of inputs to fair value	
Non-derivative equity instrument:						
Venture capital shares Private equity fund investment	\$ 200,603	Net asset value	lack of marketability discount	10.00%	As the discount for lack of marketability, discount for minority interest, or	
			minority discount of interests	15.00%	expected equity value volatility goes higher, the fair value goes lower.	
	\$ 212	Market comparable companies	lack of marketability discount	25.00%	The higher the net value multiple, the higher the fair value; the higher the	
			Net value multiple	1.43	discount for lack of marketability, the lower the fair value	
	Fair value as at December 31, 2019	Valuation technique	Significant unobservable input	Range (weighted average)	Relationship of inputs to fair value	
Non-derivative equity instrument:						
Venture capital shares Private equity fund investment	\$ 137,061	Net asset value	lack of marketability discount	5.00%~10.00% (7.73%)	As the discount for lack of marketability, discount for minority interest, or	
			minority discount of interests	15.00%	expected equity value volatility goes higher, the fair value goes lower.	

H. The Company has carefully assessed the valuation models and inputs used to measure fair value. However, use of different valuation models or inputs may result in different measurement. The following is the effect on profit or loss or other comprehensive income from financial assets and liabilities categorized within Level 3 if the inputs used in the valuation models have changed:

				Decembe	r 31, 2019					
					Recognized in o	other comprehensive				
			Recognized	in profit or loss	income					
			Favourable	Unfavourable	Favourable	Unfavourable				
	Input	Change	change	change	change	change				
Financial Assets Equity instruments	Control premium or marketability discount	±1%	<u>\$</u> _	\$ -	\$ 2,678 er 31, 2019	(\$ 2,678)				
						other comprehensive				
			Recognized	in profit or loss		ncome				
			Favourable	Unfavourable	Favourable	Unfavourable				
	Input	Change	change	change	change	change				
Financial Assets Equity instruments	Control premium or marketability discount	±1%	\$ -	\$ -	\$ 1,776	( \$ 1,776 )				

454

#### 13. SUPPLEMENTARY DISCLOSURES

#### (1) <u>Significant transactions information</u>

- A. Loans to others: Please refer to Table 1.
- B. Provision of endorsements and guarantees to others: Please refer to Table 2.
- C. Holding of marketable securities at the end of the period (excluding subsidiaries, associates and joint ventures): Please refer to Table 3.
- D. Acquisition or sale of the same security with the accumulated cost reaching NT\$300 million or 20% of paid-in capital or more: Please refer to Table 4.
- E. Acquisition of property reaching NT\$300 million or 20% of paid-in capital or more: None.
- F. Disposal of property reaching NT\$300 million or 20% of paid-in capital or more: None.
- G. Purchases or sales of goods from or to related parties reaching NT\$100 million or 20% of paid-in capital or more: Please refer to Table 5.
- H. Receivables from related parties reaching NT\$100 million or 20% of paid-in capital or more: Please refer to Table 6.
- I. Trading in derivative instruments undertaken during the reporting periods: Please refer to Note 6(2).
- J. Significant inter-company transactions during the reporting periods: Please refer to Table 7.

## (2) <u>Information on investees</u>

Names, locations and other information of investee companies (excluding investees in Mainland China): Please refer to Table 8.

### (3) <u>Information on investments in Mainland China</u>

- A. Basic information: Please refer to Table 9.
- B. Significant transactions, either directly or indirectly through a third area, with investee companies in the Mainland Area: The Company appointed Foxconn (Far East) Limited's Mainland investee to render processing services and to trade. The transactions were eliminated in the consolidated financial statements.

For significant transactions of processing services, trading, receivables and payables, endorsements and guarantees or collaterals provided, and financing, please refer to Note 13(1) 1, 2, 7 and 8.

#### (4) Information on major shareholders

Name, number of shares held and shareholding percentage of shareholders who hold more than 5% of the shares: Please refer to Table 10.

### 14. SEGMENT INFORMATION

Not applicable.

Table 1

Expressed in thousands of TWD (Except as otherwise indicated)

No.	Creditor	Borrower	General ledger account	Is a related party	Maximum outstanding balance during the year ended December 31, 2020	Balance at December 31, 2020	Actual amount drawn down	Interest rate (%)	Nature of loan	Amount of transactions with the borrower	Reason for short- term financing	Allowance for doubtful accounts	Co	ollateral Value	_	mit on loans granted to single party	Ceiling on total loans granted	Footnote
1	Hyield Venture Capital Co., Ltd.	Jusda International Logistics (Taiwan) Co., Ltd.	Other Receivables	Y	\$ 60,000	\$ 60,000	\$ 60,000	2.000	Short term financing	\$ -	Business operation	\$ -	None	\$	- \$	2,489,853	\$ 9,959,412	Note 1
1	Hyield Venture Capital Co., Ltd.	Linkooh Technology Inc.	Other Receivables	Y	30,000	10,000	10,000	2.000	Short term financing	-	Business operation	-	None		-	2,489,853	9,959,412	Note 1
1	Hyield Venture Capital Co., Ltd.	Foxnum Technology Co., Ltd.	Other Receivables	Y	322,000	267,000	267,000	0.900	Short term financing	-	Business operation	-	None		-	2,489,853	9,959,412	Note 1
2	Bon Shin International Investment Co., Ltd.	Flnet Co., Ltd.	Other Receivables	Y	170,000	-	-	N/A	Short term financing	-	Business operation	-	None		-	1,868,741	7,474,963	Note 1
2	Bon Shin International Investment Co., Ltd.	Altus Technology Inc.	Other Receivables	Y	220,000	220,000	220,000	2.000	Short term financing	-	Business operation	-	None		-	1,868,741	7,474,963	Note 1
2	Bon Shin International Investment Co., Ltd.	Jusda International Logistics (Taiwan) Co., Ltd.	Other Receivables	Y	60,000	-	-	N/A	Short term financing	-	Business operation	-	None		-	1,868,741	7,474,963	Note 1
2	Bon Shin International Investment Co., Ltd.	Big Innovation Company Ltd.	Other Receivables	Y	25,000	25,000	25,000	2.000	Short term financing	-	Business operation	-	None		-	1,868,741	7,474,963	Note 1
2	Bon Shin International Investment Co., Ltd.	Breaktime Inc.	Other Receivables	Y	30,000	30,000	30,000	0.900	Short term financing	-	Business operation	-	None		-	1,868,741	7,474,963	Note 1
3	Premier Image Technology (China) Ltd.	Hongfuzhun Precision Shenzhen Co., Ltd.	Other Receivables	Y	657,300	-	-	N/A	Short term financing	-	Business operation	-	None		-	11,506,811	23,013,622	Note 2

	a "		_	Is a related	Maximum outstanding balance during the year ended	Balance at	Actual amount	Interest	Nature of	Amount of transactions with the	Reason for short- term	Allowance for doubtful		llateral	Limit on loans granted to	Ceiling on total loans	
No.	Creditor	Borrower	account		December 31, 2020 D		drawn down	rate (%)	loan	borrower	financing	accounts	Item	Value	a single party	granted	Footnote Nata 2
3	Premier Image Technology (China) Ltd.	- C	Other Receivables	N	\$ 697,472 \$	5 587,871	\$ 587,871	3.915	Short term financing	\$ -	Business operation	\$ -	None	\$ -	\$ 2,301,362	\$ 2,301,362	Note 2
4	Foxconn Precision Component (Shenzhen) Co., Ltd.	Shenzhen Xunfeng Business Co., Ltd.	Other Receivables	N	175,280	174,184	174,184	3.915	Short term financing	-	Business operation	-	None	-	215,930	863,722	Note 2
4	Foxconn Precision Component (Shenzhen) Co., Ltd.	Industry (Shenzhen)	Other Receivables	Y	876,400	827,374	827,374	3.465	Short term financing	-	Business operation	-	None	-	4,318,610	8,637,220	Note 2
5	Fuhuajie Industrial (Shenzhen) Co., Ltd.		Other Receivables	N	196,164	-	-	N/A	Short term financing	-	Business operation	-	None	-	256,146	1,024,585	Note 2
6	Futaihua Industrial (Shenzhen) Co., Ltd.	_	Other Receivables	N	197,190	195,957	195,957	3.915	Short term financing	-	Business operation	-	None	-	25,061,638	100,246,550	Note 2
7	Ur Materials (Shenzhen) Co., Ltd.	Guangzhou Ur Materials Technology Co., Ltd.	Other Receivables	Y	227,864	161,120	161,120	3.915	Short term financing	-	Business operation	-	None	-	2,192,471	4,384,941	Note 2
8	Hongfujin Precision Industry (Shenzhen) Co., Ltd.	Hon Fu Cheng Precision Electronics (Chengdu) Co., Ltd.	Other Receivables	Y	6,573,000	6,531,900	6,531,900	3.500	Short term financing	-	Business operation	-	None	-	251,112,268	502,224,537	Note 2
9	Jusda Supply Chain Management International Ltd.	Guangzhou Jusda Supply Chain Management Co., Ltd.	Other Receivables	Y	213,165	-	-	N/A	Short term financing	-	Business operation	-	None	-	4,621,478	9,242,957	Note 6
9	Jusda Supply Chain Management International Ltd.		Other Receivables	Y	3,067,400	3,048,220	3,048,220	3.915	Short term financing	-	Business operation	-	None	-	4,621,478	9,242,957	Note 6
9	Jusda Supply Chain Management International Ltd.		Other Receivables	Y	152,572	-	-	N/A	Short term financing	-	Business operation	-	None	-	4,621,478	9,242,957	Note 6
9	Jusda Supply Chain Management International Ltd.		Other Receivables	Y	65,388	-	-	N/A	Short term financing	-	Business operation	-	None	-	4,621,478	9,242,957	Note 6

					outstanding					Amount of	Reason						
			General	Is a	balance during	D.I.		<b>.</b>	<b>N</b> T	transactions	for short-	Allowance	Colla	ateral		Ceiling on	
No	Creditor	Borrower		related	the year ended December 31, 2020 1	Balance at	Actual amount drawn down	Interest rate (%)	Nature of loan	with the borrower	term financing	for doubtful	Itam	Value	granted to a single party	total loans granted	F
9		-	Other Receivables	<u> </u>	\$ 65,388			N/A	Short term financing		Business operation	\$ -	Item None	Value -	\$ 4,621,478 \$	9,242,957	Note 6
9	Jusda Supply Chain Management International Ltd.	Kaopu (Shaanxi) Logistics Co., Ltd.	Other Receivables	Y	74,494	74,028	-	N/A	Short term financing	-	Business operation	-	None	-	4,621,478	9,242,957	Note 6
9	Jusda Supply Chain Management International Ltd.	Kaopu (Xinjiang) Supply Chain Management International Ltd.	Other Receivables	Y	83,258	82,737	-	N/A	Short term financing	-	Business operation	-	None	-	4,621,478	9,242,957	Note 6
9	Jusda Supply Chain Management International Ltd.	Kaopu (Inner Mongolia) Supply Chain Management International Ltd.	Other Receivables	Y	131,460	130,638	76,206	6.000	Short term financing	-	Business operation		The equity of Shanghai Topone Logistics Co., Ltd. held by a third party is pledged	260,579	4,621,478	9,242,957	Note 6
9	Jusda Supply Chain Management International Ltd.	Kaopu Information Technology (Tianjin) Co., Ltd.	Other Receivables	Y	157,752	156,766	156,766	6.000	Short term financing	-	Business operation		The equity of Shanghai Topone Logistics Co., Ltd. held by a third party is pledged	260,579	4,621,478	9,242,957	Note 6
9	Jusda Supply Chain Management International Ltd.	Shandong Anjie Supply Chain Management Co., Ltd.	Other Receivables	N	1,242,367	1,223,643	1,223,643	3.850	Short term financing	-	Business operation	-	The equity of Grand Talent Limited held by a third party is pledged	1,380,408	4,621,478	9,242,957	Note 6
10	Zhengzhou Jusda Industrial Park Development Co., Ltd.	Shenzhen Fertile Plan International Logistics Co., Ltd.	Other Receivables	Y	289,212	287,404	287,404	3.465	Short term financing	-	Business operation	-	None	-	647,245	1,294,491	Note 2
11	Kaopu Information Technology (Beijing) Co., Ltd.	Xilingol League Beiguobatuo Supply Chain Management Co., Ltd.	Other Receivables	Y	4,359	-	-	N/A	Short term financing	-	Business operation	-	None	-	628	2,513	Note 2

			General ledger	Is a related	outstanding balance during the year ended	Balance at	Actual amount	Interest	Nature of	Amount of transactions with the	Reason for short- term	Allowancefor doubtful	Co	llateral	Limit on loans	Ceiling on total loans	
No.	Creditor	Borrower	account	party	December 31, 2020 I	December 31, 2020	drawn down	rate (%)	loan	borrower	financing	accounts	Item	Value	a single party	granted	Footnote
	Kaopu Information Technology (Beijing) Co., Ltd.	Guangzhou Mengtong Logistics Co., Ltd.	Other		\$ 8,718			N/A	Short term financing		Business operation		None		\$ 628 \$		Note 2
12	Shenzhen Fertile Plan International Logistics Co., Ltd.	Guangzhou Jusda Supply Chain Management Co., Ltd.	Other Receivables	Y	261,552	-	-	N/A	Short term financing	-	Business operation	-	None	-	2,678,110	5,356,220	Note 2
13	Jusda International Limited	Jusda Supply Chain Management Corporation	Other Receivables	Y	91,065	34,176	34,176	1.090	Short term financing	-	Business operation	-	None	-	3,300,260	6,600,520	Note 2
13	Jusda International Limited	Jusda Supply Chain Management Mexico., S. De R.L. De C.V.	Other Receivables	Y	82,572	79,744	79,744	1.01- 1.42	Short term financing	-	Business operation	-	None	-	3,300,260	6,600,520	Note 2
13	Jusda International Limited	Jusda Europe S.R.O.	Other Receivables	Y	105,770	99,680	99,680	1.420	Short term financing	-	Business operation	-	None	-	3,300,260	6,600,520	Note 2
14	Jusda Europe S.R.O.	. Jusda NL, B.V.	Other Receivables	Y	31,572	31,518	31,518	0.600	Short term financing	-	Business operation	-	None	-	108,225	216,451	Note 2
15	Chongqingshi Futaitong Plan Logistics Co., Ltd.	Shenzhen Fertile Plan International Logistics Co., Ltd.	Other Receivables	Y	108,980	-	-	N/A	Short term financing	-	Business operation	-	None	-	447,465	894,930	Note 2
16	Hongzhun Precision Tooling (Kunshan) Co., Ltd.	Nanjing Hongfuxia Precision Electronics Co., Ltd.		Y	1,743,680	-	-	N/A	Short term financing	-	Business operation		None		16,619,334	33,238,668	Note 2
16	Hongzhun Precision Tooling (Kunshan) Co., Ltd.		Other Receivables	Y	438,200	435,460	435,460	3.850	Short term financing	-	Business operation		None	-	16,619,334	33,238,668	Note 2
17	Fuxiang Precision Industrial (Kunshan) Co., Ltd.	Huaian Mingyang Real Estate Development Co., Ltd.	Other Receivables	Y	287,707	-	-	N/A	Short term financing	-	Business operation	-	None	-	32,673,762	65,347,525	Note 2
18	Fu Ding Electronical Technology (Jiashan) Co., Ltd.	Nanjing Hongfuxia Precision Electronics		Y	1,291,650	-	-	N/A	Short term financing	-	Business operation	-	None	-	62,396,229	124,792,458	Note 2

			General	Is a	outstanding balance during	D.I.	A . 1	T.	N. C	Amount of transactions	Reason for short-	Allowance	Col	llateral	Limit on loans	Ceiling on	
No.	Creditor	Borrower	ledger account	related party	the year ended December 31, 2020	Balance at December 31, 2020	Actual amount drawn down	Interest rate (%)	Nature of loan	with the borrower	term financing	for doubtful accounts	Item	Value	granted to a single party	total loans granted	Footnote
	Fu Ding Electronical Technology		Other Receivables	Y	\$ 154,246			5.000	Short term financing		Business operation		None		\$ 3,119,811		
18	Fu Ding Electronical Technology (Jiashan) Co., Ltd.	Shanghai Foxconn Co., Ltd.	Other Receivables	Y	4,601,100	4,572,330	4,572,330	3.920	Short term financing	-	Business operation	-	None	-	62,396,229	124,792,458	Note 2
19	Fuzhun Precision Tooling (Huaian) Co., Ltd.	Nanjing Hongfuxia Precision Electronics Co., Ltd.		Y	2,833,480	-	-	N/A	Short term financing	-	Business operation	-	None	-	9,713,111	19,426,223	Note 2
20	Huaian Mingyang Real Estate Development Co., Ltd.	Fuyu (Funing) Energy Technology Co., Ltd.	Other Receivables	Y	13,078	-	-	N/A	Short term financing	-	Business operation	-	None	-	1,236,436	2,472,872	Note 2
21		Nanjing Hongfuxia Precision Electronics Co., Ltd.		Y	871,840	217,730	217,730	3.915	Short term financing	-	Business operation	-	None	-	2,225,440	4,450,879	Note 2
22	Hongfujin Precision Electronics (Yantai) Co., Ltd.	Foxconn Precision Electronics (Yantai) Co., Ltd.		Y	2,989,968	2,805,280	2,805,280	1.000	Short term financing	-	Business operation	-	None	-	85,950,855	171,901,710	Note 2
22	Hongfujin Precision Electronics (Yantai) Co., Ltd.	Synergy Technology (Chengdu) Co., Ltd.		Y	367,930	-	-	N/A	Short term financing	-	Business operation	-	None	-	4,297,543	17,190,171	Note 2
22	Hongfujin Precision Electronics (Yantai) Co., Ltd.	Hongfutai Precision Electronics (Yantai) Co., Ltd.		Y	3,035,500	-	-	N/A	Short term financing	-	Business operation	-	None	-	85,950,855	171,901,710	Note 2
22	Hongfujin Precision Electronics (Yantai) Co., Ltd.		Other Receivables	Y	2,177,300	2,177,300	2,177,300	3.000	Short term financing	-	Business operation	-	None	-	85,950,855	171,901,710	Note 2
22	Hongfujin Precision Electronics (Yantai) Co., Ltd.	Yantai Fuhuada Precision Electronics Co., Ltd.	Other Receivables	Y	4,978,987	4,692,308	4,692,308	1.000	Short term financing	-	Business operation	-	None	-	85,950,855	171,901,710	Note 2
23	Hongfujin Precision Electronics (Zhengzhou) Co., Ltd.	Zhengzhou Fulianwang Electronic Technology Co., Ltd.	Other Receivables	Y	1,945,440	-	-	N/A	Short term financing	-	Business operation	-	None	-	244,617,778	489,235,557	Note 2

			General	Is a	outstanding balance during					Amount of transactions	Reason for short-	Allowance	Co	llateral		Limit on loans	Ceiling on	
		_	ledger	related	the year ended	Balance at	Actual amount	Interest		with the	term	for doubtful				granted to	total loans	
No.	Creditor	Borrower	account	party	December 31, 2020		drawn down	rate (%)	loan	borrower	financing	accounts	Item	Valu		a single party	granted	Footnote
23	Hongfujin Precision Electronics (Zhengzhou) Co., Ltd.	Fuyang Soleros Technology (Nanyang) Co., Ltd.	Other Receivables	Y	\$ 3,217,275	\$ 2,046,662	\$ 2,046,662	3.915	Short term financing	\$ -	Business operation	\$ -	None	\$	- \$	\$ 244,617,778 \$	489,235,557	Note 2
23	Hongfujin Precision Electronics (Zhengzhou) Co., Ltd.	Hongfusheng Precision Electronics (Zhengzhou) Co., Ltd.	Other Receivables	Y	376,803	-	-	N/A	Short term financing	-	Business operation	-	None		-	244,617,778	489,235,557	Note 2
23	Hongfujin Precision Electronics (Zhengzhou) Co., Ltd.	Nanjing Hongfuxia Precision Electronics Co., Ltd.		Y	4,249,700	-	-	N/A	Short term financing	-	Business operation	-	None		-	244,617,778	489,235,557	Note 2
23	Hongfujin Precision Electronics (Zhengzhou) Co., Ltd.	First Special Material (Henan) Limited	Other Receivables	Y	131,460	130,638	130,638	3.915	Short term financing	-	Business operation	-	None		-	244,617,778	489,235,557	Note 2
23	Hongfujin Precision Electronics (Zhengzhou) Co., Ltd.	Shandong Chengshang Energy Co., Ltd.	Other Receivables	Y	394,380	391,914	391,914	3.915	Short term financing	-	Business operation	-	None		-	244,617,778	489,235,557	Note 2
23	Hongfujin Precision Electronics (Zhengzhou) Co., Ltd.	Dongyi GCL-Power Photovoltaic Technology Co., Ltd.	Other Receivables	Y	438,200	435,460	435,460	3.915	Short term financing	-	Business operation	-	None		-	244,617,778	489,235,557	Note 2
23	Hongfujin Precision Electronics (Zhengzhou) Co., Ltd.	Inner Mongolia Xin Jing Photovoltaic Power Generation Co., Ltd.	Other Receivables	Y	652,918	648,835	648,835	3.915	Short term financing	-	Business operation	-	None		-	244,617,778	489,235,557	Note 2
23	Hongfujin Precision Electronics (Zhengzhou) Co., Ltd.	Lankao Yufu Precision Technology Co., Ltd.	Other Receivables	Y	2,191,000	2,177,300	2,177,300	3.915	Short term financing	-	Business operation	-	None		-	244,617,778	489,235,557	Note 2
24	Hongfujin Precision Electronics (Chengdu) Co., Ltd.	Precision Electronics	Other Receivables	Y	648,480	-	-	N/A	Short term financing	-	Business operation	-	None		-	130,296,234	260,592,468	Note 2
25	Foxconn Precision Electronics (Taiyuan) Co., Ltd.	WWW (Jincheng) Co., Ltd.	Other Receivables	Y	1,062,425	996,800	996,800	1.400	Short term financing	-	Business operation	-	None		-	88,320,844	176,641,688	Note 2

			General	Is a	outstanding balance during					Amount of transactions	Reason for short-	Allowance	6.1	1 . 1	Limit on loans	Ceiling on	
				related	the year ended	Balance at	Actual amount	Interest	Nature of	with the	term	for doubtful	Col	lateral	granted to	total loans	
No.	Creditor	Borrower	account		December 31, 2020		drawn down	rate (%)	loan	borrower	financing	accounts	Item	Value	a single party	granted	Footnote
26	3	Hon Fu Cheng Precision Electronics (Chengdu) Co., Ltd.	Other Receivables	Y	\$ 4,354,600	\$ 4,354,600	\$ 4,354,600	3.000	Short term financing	\$ -	Business operation	\$ -	None	\$ -	\$ 69,059,778 \$	138,119,555	Note 2
26	Fujin Precision Industrial (Jincheng) Co., Ltd.	Hongfujin Precision Electronics (Chengdu) Co., Ltd.	Other Receivables	Y	4,359,200	-	-	N/A	Short term financing	-	Business operation	-	None	-	69,059,778	138,119,555	Note 2
26	Fujin Precision Industrial (Jincheng) Co., Ltd.	WWW (Jincheng) Co., Ltd.	Other Receivables	Y	1,796,620	1,785,386	1,785,386	3.915	Short term financing	-	Business operation	-	None	-	69,059,778	138,119,555	Note 2
27	Funayuanchuang	Tianjin Funayuanchuang Technology Co., Ltd.	Other Receivables	Y	56,966	56,610	56,610	3.850	Short term financing	-	Debt repayment	-	None	-	1,435,264	2,870,528	Note 2
28	Foxconn (Far East) Limited	Foxconn Singapore Pte. Ltd.	Other Receivables	Y	91,065	-	-	N/A	Short term financing	-	Business operation	-	None	-	2,506,008,210	5,012,016,421	Note 2
28		Ambit International Limited	Other Receivables	Y	612,108	-	-	N/A	Short term financing	-	Business operation	-	None	-	2,506,008,210	5,012,016,421	Note 2
28	(Far East) Limited	Fullertain Information Technologies Limited	Other Receivables	Y	60,710	56,960	56,960	0.000	Short term financing	-	Business operation	-	None	-	2,506,008,210	5,012,016,421	Note 2
28	Foxconn	Big Innovation Holding Limited	Other Receivables	Y	270,238	254,042	254,042	0.000	Short term financing	-	Business operation	-	None	-	2,506,008,210	5,012,016,421	Note 2
28	Foxconn (Far East) Limited	Pce Paragon Solutions Kft	Other Receivables	Y	1,424,000	1,424,000	1,424,000	0.000	Short term financing	-	Business operation	-	None	-	2,506,008,210	5,012,016,421	Note 2
29	Smart Technologies Inc.	Smart Technologies ULC	Other Receivables	Y	6,088,033	5,770,766	5,770,766	0-5.000	Short term financing	-	Business operation	-	None	-	259,455,417	518,910,835	Note 2
30	Smart Technologies Corp.	Smart Technologies ULC	Other Receivables	Y	614,689	576,720	576,720	0.180	Short term financing	-	Business operation	-	None	-	259,455,417	518,910,835	Note 2

					Maximum												
					outstanding					Amount of	Reason						
			General	Is a	balance during					transactions	for short-	Allowance	Col	llateral	Limit on loans	Ceiling on	
			ledger	related	the year ended	Balance at	Actual amount	Interest	Nature of	with the	term	for doubtful			granted to	total loans	
No		Borrower	account		December 31, 2020		drawn down	rate (%)	loan	borrower	financing	accounts	Item	Value	a single party	granted	Footnote
3	Smart Technologies ULC	Smart Technologies (China) Co., Ltd.	Other Receivables	Y	\$ 56,090	\$ 55,739	\$ 10,575	1.000	Short term financing	\$ -	Business operation	\$ -	None	\$ -	\$ 259,455,417	\$ 518,910,835	Note 2
3:	2 Global Services Solutions S.R.O.	Vaultdx S.R.O.	Other Receivables	Y	7,980	-	-	N/A	Short term financing	-	Business operation	-	None	-	410,166	820,333	Note 2
3:	Pce Paragon Solutions Kft	Foxconn Europe Digital Solutions S.R.O.	Other Receivables	Y	174,600	39,872	39,872	0.9505	Short term financing	-	Business operation	-	None	-	60,311,892	120,623,784	Note 2
34	Foxconn (Kunshan) Computer Connector Co., Ltd.		Other Receivables	Y	65,388	-	-	N/A	Short term financing	-	Business operation	-	None	-	1,980,961	3,961,922	Note 3
3.	Fuyu Electronical Technology (Huaian) Co., Ltd.	Fumeng Electronical Technology (Heze) Co., Ltd.		Y	175,280	174,184	174,184	3.915	Short term financing	-	Business operation	-	None	-	2,261,164	4,522,327	Note 3
3	6 Shunsin Technology (Samoa) Corporation Limited	Microelectronics	Other Receivables	Y	32,694	-	-	N/A	Short term financing	-	Business operation	-	None	-	94,097	376,387	Note 2
3	5 Shunsin Technology (Samoa) Corporation Limited	Holdings Limited	Other Receivables	Y	701,120	696,736	632,995	0.000	Short term financing	-	Business operation	-	None	-	3,763,868	3,763,868	Note 4
3	7 FIH Precision Component (Beijing) Co., Ltd.	Guizhou Fuzhikang Precision Electronics Co., Ltd.		Y	1,525,720	-	-	N/A	Short term financing	-	Business operation	-	None	-	23,640,366	47,280,732	Note 5
3	7 FIH Precision Component (Beijing) Co., Ltd.	TNS Mobile (Beijing) Co., Ltd.	Other Receivables	Y	1,533,700	1,524,110	1,524,110	3.915	Short term financing	-	Business operation	-	None	-	23,640,366	47,280,732	Note 5
3	7 FIH Precision Component (Beijing) Co., Ltd.	FIH (Tianjin) Precision Industry Co., Ltd.	Other Receivables	Y	3,637,060	3,614,318	3,614,318	3.850- 3.915	Short term financing	-	Business operation	-	None	-	23,640,366	47,280,732	Note 5
3	8 FIH Precision Electronics (Lang Fang) Co., Ltd.	Guizhou Fuzhikang Precision Electronics Co., Ltd.		Y	1,307,760	-	-	N/A	Short term financing	-	Business operation	-	None	-	33,907,171	67,814,342	Note 5

			General	Is a	outstanding balance during					Amount of transactions	Reason for short-	Allowance	C-1	1-41	Limit on loans	Ceiling on	
				related	the year ended	Balance at	Actual amount	Interest	Nature of	with the	term	for doubtful	Col	lateral	granted to	total loans	
No.	Creditor	Borrower	account		December 31, 2020		drawn down	rate (%)	loan	borrower	financing	accounts	Item	Value	a single party	granted	Footnote
38	FIH Precision Electronics (Lang Fang) Co., Ltd.	Shenzhen Next Generation Communications Limited	Other Receivables	Y	\$ 117,698	\$ 74,028	\$ 74,028	3.915	Short term financing	\$ -	Business operation	\$ -	None	\$ -	\$ 33,907,171	\$ 67,814,342	
38	FIH Precision Electronics (Lang Fang) Co., Ltd.	Hengyang Futaihong Precision Industry Co., Ltd.	Other Receivables	Y	438,200	435,460	435,460	3.915	Short term financing	-	Business operation	-	None	-	33,907,171	67,814,342	Note 5
38	FIH Precision Electronics (Lang Fang) Co., Ltd.	Shenzhen Futaihong Precision Industry Co., Ltd.	Other Receivables	Y	4,795,120	1,306,380	1,306,380	3.915	Short term financing	-	Business operation	-	None	-	33,907,171	67,814,342	Note 5
39		Guizhou Fuzhikang Precision Electronics Co., Ltd.		Y	871,840	-	-	N/A	Short term financing	-	Business operation	-	None	-	19,151,271	38,302,542	Note 5
40	FIH Mobile Limited	TNS Mobile Oy	Other Receivables	Y	740,750	-	-	N/A	Short term financing	-	Business operation	-	None	-	5,911,761	23,647,043	Note 5
40	FIH Mobile Limited		Other Receivables	Y	900,600	854,400	854,400	0.900	Short term financing	-	Business operation	-	None	-	5,911,761	23,647,043	Note 5
40	FIH Mobile Limited	TNS Limited	Other Receivables	Y	3,344,366	2,921,122	2,921,122	0.000	Short term financing	-	Business operation	-	None	-	5,911,761	23,647,043	Note 5
40	FIH Mobile Limited	Chief Expertise Limited	Other Receivables	Y	3,252,177	3,125,954	3,125,954	0.000	Short term financing	-	Business operation	-	None	-	5,911,761	23,647,043	Note 5
41	Hongfujin Precision Industry (Wuhan) Co., Ltd.	Fu You Wan De Trading Co., Ltd.	Other Receivables	Y	131,460	-	-	N/A	Short term financing	-	Business operation	-	None	-	40,086,636	80,173,271	Note 2
41	Hongfujin Precision Industry (Wuhan) Co., Ltd.	Fuguikang Precision Electrons (Guizhou) Co., Ltd.		Y	1,095,500	1,088,650	1,088,650	3.915	Short term financing	-	Business operation	-	None	-	40,086,636	80,173,271	Note 2
42		Nanning Fugui Precision Industrial Co., Ltd.	Other Receivables	Y	3,051,440	-	-	N/A	Short term financing	-	Business operation	-	None	-	90,887,655	181,775,310	Note 7

					outstanding					Amount of	Reason							
			General	Is a	balance durin	e	A . 1	T	NI ( C	transactions	for short-	Allowance	Col	lateral	I	Limit on loans	Ceiling on	
No.	Creditor	Borrower	ledger account	related party	the year ende	d Balance at 020 December 31, 2020	Actual amount  Output  Discrepance of the content o	Interest rate (%)		with the borrower	term financing	for doubtful accounts	Item	Value		granted to a single party	total loans granted	Footnata
	Shenzhenshi Yuzhan Precision Technology Co., Ltd.	Wuhan Yuzhan Precision Technology Co., Ltd.	Other Receivables	Y	\$ 1,752,8			-	Short term financing		Business operation	\$ -	None	\$		90,887,655 \$		Note 7
42	Shenzhenshi Yuzhan Precision Technology Co., Ltd.	Shenzhen Fugui Precision Industrial Co., Ltd.	Other Receivables	Y	18,874,	5,225,520	5,225,520	3.915	Short term financing	-	Business operation	-	None		-	90,887,655	181,775,310	Note 7
43	Futaihua Precision Electronics (Zhengzhou) Co., Ltd.	Hebi Yuzhan Precision Technology Co., Ltd.	Other Receivables	Y	2,191,0	2,177,300	2,177,300	3.915	Short term financing	-	Business operation	-	None		-	90,887,655	181,775,310	Note 7
43	Futaihua Precision Electronics (Zhengzhou) Co., Ltd.	Hongfujing Precision Electronics (Tianjin) Co., Ltd.	Other Receivables	Y	6,134,	6,096,440	6,096,440	3.915	Short term financing	-	Business operation	-	None		-	90,887,655	181,775,310	Note 7
43	Futaihua Precision Electronics (Zhengzhou) Co., Ltd.	Shenzhen Fugui Precision Industrial Co., Ltd.	Other Receivables	Y	23,975,0	10,886,500	10,886,500	3.915	Short term financing	-	Business operation	-	None		-	90,887,655	181,775,310	Note 7
44	Henan Yuzhan Technology Limited	Lankao Yuzhan Intelligent Manufacturing Technology Co., Ltd.	Other Receivables	Y	2,177,	2,177,300	435,460	3.465	Short term financing	-	Business operation	-	None		-	90,887,655	181,775,310	Note 7
44	Henan Yuzhan Technology Limited	Nanning Fugui Precision Industrial Co., Ltd.	Other Receivables	Y	3,923,	- 80	-	N/A	Short term financing	-	Business operation	-	None		-	90,887,655	181,775,310	Note 7
45	Futaihua Precision Electronics (Jiyuan) Co., Ltd.	Wuhan Yuzhan Precision Technology Co., Ltd.	Other Receivables	Y	1,314,0	1,306,380	1,306,380	3.915	Short term financing	-	Business operation	-	None		-	90,887,655	181,775,310	Note 7
45		Shenzhen Fugui Precision Industrial Co., Ltd.	Other Receivables	Y	5,696,0	5,660,980	5,660,980	3.915	Short term financing	-	Business operation	-	None		-	90,887,655	181,775,310	Note 7
46	Ambit Microsystem (Shanghai) Co., Ltd.		Other Receivables	Y	1,072,	-25	-	N/A	Short term financing	-	Business operation	-	None		-	90,887,655	181,775,310	Note 7
47	IPL International Limited	Foxconn Technology CZ	Other Receivables	Y	1,951,3	1,851,200	1,851,200	0.000	Short term financing	-	Business operation	-	None		-	90,887,655	181,775,310	Note 7

					Maximum						-							
					outstanding					Amount of	Reason							
			General	Is a	balance during			_		transactions	for short-	Allowance	Coll	lateral	ı	Limit on loans	Ceiling on	
	~	_	ledger	related	the year ended	Balance at	Actual amount	Interest	Nature of	with the	term	for doubtful				granted to	total loans	
No		Borrower	account		December 31, 2020		drawn down	rate (%)	loan	borrower	financing	accounts	Item	Value		a single party	granted	Footnote
4′	7 IPL International Limited	Foxconn CZ S.R.O.	Other Receivables	Y	\$ 4,219,500	\$ 4,129,600	\$ 4,129,600	0.000	Short term financing	\$ -	Business operation	\$ -	None	\$	- \$	90,887,655 \$	181,775,310	Note 7
4	7 IPL International Limited	Focus PC Enterprises Limited	Other Receivables	Y	13,570,540	11,676,800	11,676,800	0.000	Short term financing	-	Business operation	-	None		-	90,887,655	181,775,310	Note 7
4	7 IPL International Limited	Cloud Network Technology Kft.	Other Receivables	Y	14,693,100	14,524,800	14,524,800	0.83- 2.46	Short term financing	-	Business operation	-	None		-	90,887,655	181,775,310	Note 7
4	7 IPL International Limited	Cloud Network Technology Singapore Pte. Ltd.	Other Receivables	Y	34,222,800	29,619,200	29,619,200	0.000	Short term financing	-	Business operation	-	None		-	90,887,655	181,775,310	Note 7
4	8 Foxconn CZ S.R.O.	Safedx S.R.O.	Other Receivables	Y	21,399	21,362	21,362	0.600	Short term financing	-	Business operation	-	None		-	90,887,655	181,775,310	Note 7
4	8 Foxconn CZ S.R.O.	Foxconn Technology CZ	Other Receivables	Y	1,973,075	1,139,200	1,139,200	0.690	Short term financing	-	Business operation	-	None		-	90,887,655	181,775,310	Note 7
49	Cloud Network Technology Kft.	FII USA Inc.	Other Receivables	Y	6,251,770	6,180,160	6,180,160	0.84- 2.46	Short term financing	-	Business operation	-	None		-	90,887,655	181,775,310	Note 7
50	Hongfujing Precision Electronic (Tianjin) Co., Ltd.	Langfang Yuzhan s Technology Limited	Other Receivables	Y	65,730	65,319	65,319	3.850	Short term financing	-	Business operation	-	None		-	90,887,655	181,775,310	Note 7
5	Jinchen Hongren Technology Co. Ltd	Wuhan Yuzhan Precision Technology Co., Ltd.	Other Receivables	Y	438,200	435,460	435,460	3.915	Short term financing	-	Business operation	-	None		-	90,887,655	181,775,310	Note 7
52	2 Sharp Jusda Logistics Corp.	Sharp Jusda Logistics Operation(Thailand) Co., Ltd.	Other Receivables	Y	13,845	13,815	13,815	1.200	Short term financing	-	Business operation	-	None		-	64,694	258,774	Note 2
5:	Fenix Industria De Eletronicos Ltda.	Foxconn MOEBG Industria De Eletronicos Ltda Brazil	Other Receivables	Y	274,120	274,120	164,472	0.000	Short term financing	-	Business operation	-	None		-	1,474,784	2,949,567	Note 2

					Maximum												
					outstanding					Amount of	Reason						
			General	Is a	balance during					transactions	for short-	Allowance	Co	ollateral	Limit on loans	Ceiling on	
			ledger	related	the year ended	Balance at	Actual amount	Interest	Nature of	with the	term	for doubtful			granted to	total loans	
No.	Creditor	Borrower	account	party	December 31, 2020	December 31, 2020	drawn down	rate (%)	loan	borrower	financing	accounts	Item	Value	a single party	granted	Footnote
54	Fuhongyuan(Shenzh en) Environmental Technology Limited		Other Receivables	Y	\$ 30,482	\$ 30,482	\$ 30,482	3.465	Short term financing	\$ -	Business operation	\$ -	None	\$ -	\$ 105,641	\$ 105,641	Note 2
54	en) Environmental	Changchun Leiguan Environmental Plastic Products Co., Ltd.	Receivables	Y	108,865	108,865	108,865	3.465	Short term financing	-	Business operation	-	None	-	528,207	1,056,414	Note 2

- Note 1: The ceiling on total loans granted by a domestic subsidiary to all parties is 40% of the net assets value of lender; the ceiling on single loan granted by a domestic subsidiary to all parties is 10% of of the net assets value of lender.
- Note 2: The policy for loans granted mutually between overseas subsidiaries of which the Company directly or indirectly holds 100% of their voting shares is as follows: ceiling on total loans granted by an overseas subsidiary to all overseas subsidiaries is 400% of the net assets value of lender; limit on loans granted by an overseas subsidiary to a single overseas subsidiary is 200% of the net assets value of lender.

The policy for loans granted by subsidiaries to the company is as follows: ceiling on total loans granted by a subsidiary is 40% of the net assets value of lender; limit on loans granted by a subsidiary to a single party is 10% of the net assets value of lender.

The policy for loans granted by Smart Technologies Inc., Smart Technologies Corp. and Smart Technologies ULC are as follows:

ceiling on total loans to all parties is 40% of the Company's net assets; limit on loans to a single party is 20% of the Company's net assets.

The policy for loans granted by Premier Image Technology (China) Ltd. and Fuhongyuan(Shenzhen) Environmental Technology Limited are as follows:

. .

ceiling on total loans to all parties is 40% of the net assets value of lender; limit on loans to a single party is 40% of the net assets value of lender.

- Note 3: The policy for loans granted by Foxconn Interconnect Technology Limited is as follows: ceiling on total loans to all parties is 40% of the net assets value of Foxconn Interconnect Technology Limited; limit on loans to a single party is 10% of the net assets value of Foxconn Interconnect Technology Limited. Except for overseas subsidiaries of which the Foxconn Interconnect Technology Limited directly or indirectly holds 100% of their voting shares is as follows: ceiling on total loans granted by overseas subsidiaries is 40% of the net assets value of Foxconn Interconnect Technology Limited; limit on loans granted by an overseas subsidiary to a single party is 20% of the net assets value of Foxconn Interconnect Technology Limited.
- Note 4: The policy for loans granted by Shunsin Technology Holdings Limited is as follows: ceiling on total loans to all parties is 40% of the net assets value of Shunsin Technology Holdings Limited; limit on loans to a single party is 10% of the net assets value of Shunsin Technology Holdings Limited.
  - The policy for loans granted by overseas subsidiaries of which Shunsin Technology Holdings Limited directly or indirectly holds 100% of their voting shares is as follows:
  - ceiling on total loans granted by overseas subsidiaries is 200% of the net assets value of lender; limit on loans granted by an subsidiary to a single party is 100% of the net assets value of lender.
  - Except for overseas subsidiaries of which the Shunsin Technology Holdings Limited directly or indirectly holds 100% of their voting shares loan to Shunsin Technology Holdings Limited is as follows:
  - ceiling on total loans granted by overseas subsidiaries is 400% of the net assets value of lender; limit on loans granted by an overseas subsidiary to a single party is 400% of the net assets value of lender.
- Note 5: The policy for loans granted by FIH Mobile Limited is as follows: ceiling on total loans to all parties is 40% of the net assets value of FIH Mobile Limited; limit on loans to a single party is 10% of the net assets value of FIH Mobile Limited.

  The policy for loans granted by overseas subsidiaries of which FIH Mobile Limited directly or indirectly holds 100% of their voting shares is as follows: ceiling on total loans granted by overseas subsidiaries is 400% of the net assets value of lender; limit on loans granted by an subsidiary to a single party is 200% of the net assets value of lender.
- Note 6: The policy for loans granted by Jusda Supply Chain Management International Ltd. is as follows: ceiling on total loans to all parties is 60% of the net assets value of lender; limit on loans to a single party is 30% of the net assets value of lender.
- Note 7: The policy for loans granted by overseas subsidiaries of which Foxconn Industrial Internet Co., Ltd. (FII) directly or indirectly holds 100% of their voting shares is as follows: ceiling on total loans granted by overseas subsidiaries
  - is 40% of the net assets value of FII; limit on loans granted by an subsidiary to a single party is 20% of the net assets value of FII. Except for subsidiaries of FII loan to FII is as follows: ceiling on total loans granted by overseas subsidiaries is 40% of the net assets value of lender; limit on loans granted by an overseas subsidiary to a single party is 40% of the net assets value of lender.
  - The subsidiaries of FII loan to subsidiaries of which FII directly or indirectly holds more than 50% of their voting shares or subsidiaries of which lender directly or indirectly holds more than 50% of their voting shares as follows:
  - ceiling on total loans granted by overseas subsidiaries is 40% of the net assets value of lender; limit on loans granted by an overseas subsidiary to a single party is 10% of the net assets value of lender.
- Note 8: Shandong Jusda Supply Chain Management Co., Ltd. was renamed Shandong Anjie Supply Chain Management Co., Ltd. on April 16, 2020.
- Note 9: The net assets referred to above are based on the latest audited financial statements.

Expressed in thousands of TWD (Except as otherwise indicated)

		Party being endorsed/guar	-						Ratio of accumulated					
No.	Endorser/ guarantor	Commence	Relationship with the endorser/	Limit on endorsements/ guarantees provided for a single party	Maximum outstanding endorsement/ guarantee amount as of December 31, 2020	Outstanding endorsement/ guarantee amount at December 31, 2020	Actual amount	Amount of endorsements/ guarantees secured with collateral	endorsement/ guarantee amount to net asset value of the endorser/ guarantor company (%)	Ceiling on total amount of endorsements/ guarantees provided	Provision of endorsements/ guarantees by parent company to subsidiary	Provision of endorsements/ guarantees by subsidiary to parent company	Provision of endorsements/ guarantees to the party in Mainland China	Contracts
0	Hon Hai Precision	Company name Hon Hai Precision	Some 1	\$ 648,638,544		·			0.00	\$ 1,297,277,087	N N	N	N N	Note
0	Industry Co., Ltd.  Hon Hai Precision Industry Co., Ltd.	Industry Co., Ltd.  Foxconn Slovakia, Spol. S.R.O.	Note 2	648,638,544	5,253,000	5,253,000	4,552,600	-	0.40	1,297,277,087	Y	N	N	4 · 8  Note 4 · 8
0	Hon Hai Precision Industry Co., Ltd.	Falcon Precision Trading Limited	Note 2	648,638,544	8,325,800	8,273,740	-	-	0.64	1,297,277,087	Y	N	N	Note 4 · 8
0	Hon Hai Precision Industry Co., Ltd.	AFE Inc.	Note 2	648,638,544	33,352,556	31,292,400	31,292,400	-	2.41	1,297,277,087	Y	N	N	Note 4 \ 8
0	Hon Hai Precision Industry Co., Ltd.	Competition Team Technologies Limited	Note 2	648,638,544	39,001,400	37,189,200	28,480,000	-	2.87	1,297,277,087	Y	N	N	Note 4 · 8
0	Hon Hai Precision Industry Co., Ltd.	Foxconn (Far East) Limited	Note 2	648,638,544	123,680,000	113,920,000	70,687,800	-	8.78	1,297,277,087	Y	N	N	Note 4 \ 8
0	Hon Hai Precision Industry Co., Ltd.	Fuyu Properties (Shanghai) Co., Ltd.	Note 2	648,638,544	531,213	498,400	498,400	-	0.04	1,297,277,087	Y	N	Y	Note 4 \ 8
1	Hongfujin Precision Electronics (Zhenzhou) Co., Ltd.	Hongfujin Precision Electronics (Zhenzhou) Co., Ltd.	Note 1	122,308,889	2,975,582	1,341,217	1,341,217	-	0.10	122,308,889	N	N	Y	Note 6 · 8

		endorsed/guard	uniced						accumulated					
					Maximum				endorsement/			Provision of		
				Limit on	outstanding	Outstanding		Amount of	guarantee amount	Ceiling on	Provision of	endorsements/	Provision of	
			Relationship	endorsements/	endorsement/	endorsement/		endorsements/	to net asset value	total amount	endorsements/	guarantees by	endorsements/	
			with the	guarantees	guarantee	guarantee		guarantees	of the endorser/	of endorsements/	guarantees by	subsidiary to	guarantees to	
	Endorser/		endorser/	provided for a	amount as of	amount at December	Actual amount	secured with	guarantor company	guarantees	parent company	parent	the party in	
No.	guarantor	Company name	guarantor	single party	December 31, 2020	31, 2020	drawn down	collateral	(%)	provided	to subsidiary	company	Mainland China	Footnote
1	Hongfujin Precision Electronics (Zhenzhou) Co., Ltd.	Lankao Yufu Precision Technology Co., Ltd.	Note 3	\$ 122,308,889	\$ 6,974,720	\$ 6,549,138	\$ 6,549,138	\$ -	0.50	\$ 122,308,889	N	N	Y	Note 5 · 8
2	Jusda International Limited	Jusda Europe S.R.O.	Note 2	1,650,130	365,720	365,095	365,095	-	0.03	1,650,130	Y	N	N	Note 7 · 8
3	Q-Edge Corporation	AFE Inc.	Note 3	532,314	139,258	-	-	-	0.00	532,314	N	N	N	Note 5 · 8
4	Smart Technologies Inc.	Smart Technologies ULC	Note 2	259,455,417	1,365,975	1,281,600	1,124,960	-	0.10	648,638,544	N	N	N	Note 7 × 8
5	Shanghai Topone Logistics Co., Ltd.	Inner Mongolia Topone Logistics Co., Ltd.	Note 2	734,604	4,362	-	-	-	0.00	734,604	Y	N	Y	Note 7 · 8
5	Shanghai Topone Logistics Co., Ltd.	Chengdu Yipu Logistics Co., Ltd.	Note 2	734,604	5,124	3,033	3,033	-	0.00	734,604	Y	N	Y	Note 7 × 8
5	Shanghai Topone Logistics Co., Ltd.	Shandong Wangliu Logistics Co., Ltd.	Note 2	734,604	7,322	3,504	3,504	-	0.00	734,604	Y	N	Y	Note 7 × 8
5	Shanghai Topone Logistics Co., Ltd.	Wuhan Topone Logistics Co., Ltd.	Note 2	734,604	18,152	8,130	8,130	-	0.00	734,604	Y	N	Y	Note 7 × 8
5	Shanghai Topone Logistics Co., Ltd.	Guangzhou Wangliu Logistics Co., Ltd.	Note 2	734,604	25,783	15,495	15,495	-	0.00	734,604	Y	N	Y	Note 7 · 8

Electronical Co., Ltd. Electronical Co., Ltd.

		endorsed/guar	uniceu						accumulated					
					Maximum				endorsement/			Provision of		
				Limit on	outstanding	Outstanding		Amount of	guarantee amount	Ceiling on	Provision of	endorsements/	Provision of	
			Relationship	endorsements/	endorsement/	endorsement/		endorsements/	to net asset value	total amount	endorsements/	guarantees by	endorsements/	
			with the	guarantees	guarantee	guarantee		guarantees	of the endorser/	of endorsements/	guarantees by	subsidiary to	guarantees to	
	Endorser/		endorser/	provided for a	amount as of	amount at December	Actual amount	secured with	guarantor company	guarantees	parent company	parent	the party in	
No	guarantor	Company name	guarantor	single party	December 31, 2020	31, 2020	drawn down	collateral	(%)	provided	to subsidiary	company	Mainland China	Footnote
5	Shanghai Topone Logistics Co., Ltd.	Xi'An Topone Logistics Co., Ltd.	Note 2	\$ 734,604	\$ 53,813	\$ 18,818	\$ 18,818	\$ -	0.00	\$ 734,604	Y	N	Y	Note 7 · 8
6	Pce Paragon Solutions Kft	Cloud Network Technology Kft	Note 2	30,155,946	73,921	71,342	71,342	-	0.01	30,155,946	N	N	N	Note 6 · 8
7	Lankao Yufu Precision Technology Co., Ltd.	Lankao Yufu Precision Technology Co., Ltd.	Note 1	8,549,343	301,385	261,276	261,276	-	0.02	8,549,343	N	N	Y	Note 6 · 8
8	Hongfusheng Precision Electronics (Zhengzhou) Co., Ltd.	Hongfusheng Precision Electronics (Zhengzhou) Co., Ltd.	Note 1	994,529	156,473	47,901	47,901	-	0.00	994,529	N	N	Y	Note 6 · 8
9	Foxconn Precision Electronics (Yantai) Co., Ltd.	Foxconn Precision Electronics (Yantai) Co., Ltd.	Note 1	2,704,563	59,206	17,418	17,418	17,418	0.00	2,704,563	N	N	Y	Note 6 · 8
10	8 . 3	Hongfujin Precision Electronics (Yantai) Co., Ltd.	Note 1	42,975,427	38,750	30,482	30,482	30,482	0.00	42,975,427	N	N	Y	Note 6 · 8
11	Hongfutai Precision Electronics (Yantai) Co., Ltd.	Hongfutai Precision Electronics (Yantai) Co., Ltd.	Note 1	12,820,300	21,910	21,773	21,773	21,773	0.00	12,820,300	N	N	Y	Note 6 · 8
12	Yantai Futaitong International Logistics Co., Ltd.	Yantai Futaitong International Logistics Co., Ltd.	Note 1	22,882	2,180	-	-	-	0.00	22,882	N	N	Y	Note 6 · 8
13	Kunshan Fuchengke Precision	Kunshan Fuchengke Precision	Note 1	1,030,441	395,356	392,884	392,884	-	0.03	1,030,441	N	N	Y	Note 6 · 8

		chdorsed/guar	uniced						accumulated					
					Maximum				endorsement/			Provision of		
				Limit on	outstanding	Outstanding		Amount of	guarantee amount	Ceiling on	Provision of	endorsements/	Provision of	
			Relationship	endorsements/	endorsement/	endorsement/		endorsements/	to net asset value	total amount	endorsements/	guarantees by	endorsements/	
			with the	guarantees	guarantee	guarantee		guarantees	of the endorser/	of endorsements/	guarantees by	subsidiary to	guarantees to	
	Endorser/		endorser/	provided for a	amount as of	amount at December	Actual amount	secured with	guarantor company	guarantees	parent company	parent	the party in	
No	. guarantor	Company name	guarantor	single party	December 31, 2020	31, 2020	drawn down	collateral	(%)	provided	to subsidiary	company	Mainland China	Footnote
14	Kangzhun Electronic Technology (Kunshan) Co., Ltd.	Kangzhun Electronic Technology (Kunshan) Co., Ltd.	Note 1	\$ 6,510,945	\$ 4,795	\$ -	\$ -	\$ -	0.00	\$ 6,510,945	N	N	Y	Note 6 \ 8
15		Fuxiang Precision Industrial (Kunshan) Co., Ltd.	Note 1	16,336,881	151,711	13,064	13,064	-	0.00	16,336,881	N	N	Y	Note 6 · 8
16	0	Hongzhaoda Integrated Innovative Service (Kunshan) Co., Ltd.	Note 1	429,752	1,753	1,742	1,742	-	0.00	429,752	N	N	Y	Note 6 · 8
17	Hongzhun Precision Tooling (Kunshan) Co., Ltd.	Hongzhun Precision Tooling (Kunshan) Co., Ltd.	Note 1	8,309,667	8,764	4,355	4,355	-	0.00	8,309,667	N	N	Y	Note 6 · 8
18	Fuzhun Precision Tooling (Huaian) Co., Ltd.	Fuzhun Precision Tooling (Huaian) Co., Ltd.	Note 1	4,856,556	4,359	-	-	-	0.00	4,856,556	N	N	Y	Note 6 · 8
19	Fu Ding Electronic Technology (Jiashan) Co., Ltd.	Fu Ding Electronic Technology (Jiashan) Co., Ltd.	Note 1	31,198,114	355,275	10,887	10,887	-	0.00	31,198,114	N	N	Y	Note 6 · 8
20	Hongfujin Precision Industry (Wuhan) Co., Ltd.	Hongfujin Precision Industry (Wuhan) Co., Ltd.	Note 1	20,043,318	738,805	620,966	620,966	-	0.05	20,043,318	N	N	Y	Note 6 · 8
21	Foxconn Precision Electronics (Taiyuan) Co., Ltd.	Foxconn Precision Electronics (Taiyuan) Co., Ltd.	Note 1	44,160,422	258,330	130,638	130,638	-	0.01	44,160,422	N	N	Y	Note 6 · 8
22	Triple Win Technology (Jincheng) Co., Ltd.	Triple Win Technology (Jincheng) Co., Ltd.	Note 1	1,159,340	95,902	-	-	-	0.00	1,159,340	N	N	Y	Note 6 · 8

Party being Ratio of endorsed/guaranteed accumulated

					Maximum				endorsement/			Provision of		
				Limit on	outstanding	Outstanding		Amount of	guarantee amount	Ceiling on	Provision of	endorsements/	Provision of	
			Relationship	endorsements/	endorsement/	endorsement/		endorsements/	to net asset value	total amount	endorsements/	guarantees by	endorsements/	
			with the	guarantees	guarantee	guarantee		guarantees	of the endorser/	of endorsements/	guarantees by	subsidiary to	guarantees to	
	Endorser/		endorser/	provided for a	amount as of	amount at December			guarantor company	guarantees	parent company	parent	the party in	
No.	guarantor	Company name	guarantor	single party	December 31, 2020	31, 2020	drawn down	collateral	(%)	provided	to subsidiary	company	Mainland China	
23	Hongfujin Precision Electronics	Electronics	Note 1	\$ 65,148,117	\$ 693,462	\$ 674,963	\$ 674,963	\$ -	0.05	\$ 65,148,117	N	N	Y	Note 6 · 8
	(Chengdu) Co., Ltd.	(Chengdu) Co., Ltd.												
23	Hongfujin Precision Electronics	Hon Fu Cheng Precision Electronics	Note 2	65,148,117	174,368	54,433	54,433	-	0.00	65,148,117	Y	N	Y	Note
	(Chengdu) Co., Ltd.													6 · 8
24	Hon Fu Cheng	Hon Fu Cheng	Note 1	4,619,622	174,368	93,188	93,188	-	0.01	4,619,622	N	N	Y	Note
	(Chengdu) Co., Ltd.	Precision Electronics (Chengdu) Co., Ltd.												6 · 8
25	Honfujin Precision Electronics	Honfujin Precision Electronics	Note 1	8,922,130	43,820	43,546	43,546	-	0.00	8,922,130	N	N	Y	Note 6 \ 8
	(Chongqing) Co., Ltd.	(Chongqing) Co., Ltd.												
26	Fujun Precision Electronics	Fujun Precision Electronics	Note 1	371,247	8,764	8,709	8,709	8,709	0.00	371,247	N	N	Y	Note 6 · 8
	(Chongqing) Co., Ltd.	(Chongqing) Co., Ltd.												
27	Chongqing Hongteng	Chongqing Hongteng	Note 1	98,848	876	871	871	871	0.00	197,696	N	N	Y	Note 7 · 8
	Technology Co., Ltd.	Technology Co., Ltd.												
28	Fuyu Electronical Technology (Huaian)	Fuyu Electronical Technology (Huaian)	Note 1	5,652,909	258,330	156,766	156,766	-	0.01	11,305,818	N	N	Y	Note 7 × 8
	Co., Ltd.	Co., Ltd.												
29	Huaian Fulitong Trading Co., Ltd.	Huaian Fulitong Trading Co., Ltd.	Note 1	394,180	32,694	19,596	19,596	19,596	0.00	788,360	N	N	Y	Note 7 · 8
	Trading Co., Ltd.	Truding Co., Ltd.												7 - 0
30	Fu Sheng	Fu Sheng	Note 1	270,709	26,617	26,450	26,450	26,450	0.00	541,418	N	N	Y	Note
	Optoelectronics Technology (Kunshan) Co., Ltd.	Optoelectronics Technology (Kunshan) Co., Ltd.												7 . 8
	, ,	,,												

Ratio of accumulated endorsement/

		endorsed/guard	anteed						accumulated					
					Maximum				endorsement/			Provision of		
				Limit on	outstanding	Outstanding		Amount of	guarantee amount	Ceiling on	Provision of	endorsements/	Provision of	
			Relationship	endorsements/	endorsement/	endorsement/		endorsements/	to net asset value	total amount	endorsements/	guarantees by	endorsements/	
			with the	guarantees	guarantee	guarantee		guarantees	of the endorser/	of endorsements/	guarantees by	subsidiary to	guarantees to	
	Endorser/		endorser/	provided for a	amount as of	amount at December	Actual amount	secured with	guarantor company	guarantees	parent company	parent	the party in	
No	guarantor	Company name	guarantor	single party	December 31, 2020	31, 2020	drawn down	collateral	(%)	provided	to subsidiary	company	Mainland China	Footnote
31	Foxconn Interconnect Technology Limited Taiwan Branch	Foxconn Interconnect Technology Limited Taiwan Branch	Note 1	\$ 32,038,993	\$ 8,000	\$ 8,000	\$ 8,000	\$ -	0.00	\$ 64,077,986	N	N	N	Note 7 · 8
32	U	Hon-Ling Technology Co., Ltd.	Note 1	733,073	2,000	2,000	2,000	2,000	0.00	733,073	N	N	N	Note 6 · 8
33		Hengyang Futaihong Precision Industry Co., Ltd.	Note 1	1,384,150	36,792	6,532	6,532	-	0.00	1,384,150	N	N	Y	Note 6 · 8
34	Shenzhen Futaihong Precision Industry Co., Ltd.	Shenzhen Futaihong Precision Industry Co., Ltd.	Note 1	17,912,033	129,573	65,319	65,319	-	0.01	17,912,033	N	N	Y	Note 6 · 8
35	Futaijing Precision Electrons (Yantai) Co., Ltd.	Futaijing Precision Electrons (Yantai) Co., Ltd.	Note 1	1,573,900	4,382	4,355	4,355	4,355	0.00	1,573,900	N	N	Y	Note 6 · 8
36		Futaihua Industrial (Shenzhen) Co., Ltd.	Note 1	250,616,375	1,371,566	709,800	709,800	-	0.05	250,616,375	N	N	Y	Note 6 · 8
37		Ur Materials (Shenzhen) Co., Ltd.	Note 1	1,096,235	523,104	-	-	-	0.00	1,096,235	N	N	Y	Note 6 · 8
38	Hongfujin Precision Industry (Shenzhen) Co., Ltd.		Note 1	125,556,134	383,752	347,715	347,715	-	0.03	125,556,134	N	N	Y	Note 6 · 8
39	Technology	Triple Win Technology (Shenzhen) Co., Ltd.	Note 1	7,690,065	26,292	26,128	26,128	-	0.00	7,690,065	N	N	Y	Note 6 · 8

		chdorsed/guar	anteca						accumulated					
					Maximum				endorsement/			Provision of		
				Limit on	outstanding	Outstanding		Amount of	guarantee amount	Ceiling on	Provision of	endorsements/	Provision of	
			Relationship	endorsements/	endorsement/	endorsement/		endorsements/	to net asset value	total amount	endorsements/	guarantees by	endorsements/	
			with the	guarantees	guarantee	guarantee		guarantees	of the endorser/	of endorsements/	guarantees by	subsidiary to	guarantees to	
	Endorser/		endorser/	provided for a	amount as of	amount at December	Actual amount	secured with	guarantor company	guarantees	parent company	parent	the party in	
N	o. guarantor	Company name	guarantor	single party	December 31, 2020	31, 2020	drawn down	collateral	(%)	provided	to subsidiary	company	Mainland China	Footnote
4	Fu Ding Precision Component (Shenzhen) Co., Ltd.	Fu Ding Precision Component (Shenzhen) Co., Ltd.	Note 1	\$ 4,899,338	\$ 47,510	\$ 43,546	\$ 43,546	\$ -	0.00	\$ 9,798,677	N	N	Y	Note 7 · 8
4	Premier Image Technology (China) Ltd.	Premier Image Technology (China) Ltd.	Note 1	5,753,405	2,180	-	-	-	0.00	5,753,405	N	N	Y	Note 6 · 8
4	2 Hongfujin Precision Electrons (Hengyang) Co., Ltd.	Hongfujin Precision Electrons (Hengyang) Co., Ltd.	Note 1	3,597,603	1,308	-	-	-	0.00	3,597,603	N	N	Y	Note 6 · 8
4	3 Foxconn Hon Hai Technology India Mega Development	Foxconn Hon Hai Technology India Mega Development	Note 1	4,870,333	103,504	95,343	95,343	-	0.01	4,870,333	N	N	N	Note 6 · 8
4	4 Global Services Solutions S.R.O.	Global Services Solutions S.R.O.	Note 1	205,083	1,108	-	-	-	0.00	205,083	N	N	N	Note 6 · 8
4	5 Foxconn Slovakia, Spol. S.R.O.	Foxconn Slovakia, Spol. S.R.O.	Note 1	4,319,642	17,540	17,510	17,510	-	0.00	4,319,642	N	N	N	Note 6 · 8
4	6 Shunsin Technology (Zhong Shan) Limited	Shunsin Technology (Zhong Shan) Limited	Note 1	9,234,523	21,910	21,773	21,773	-	0.00	9,234,523	N	N	Y	Note 6 · 8
4	7 Henan Yuzhan Technology Limited	Henan Yuzhan Technology Co., Ltd.	Note 1	51,367,677	263,465	100,156	100,156	-	0.01	102,735,354	N	N	Y	Note 7 · 8
4	8 Futaihua Precision Electronics (Zhenzhou) Co., Ltd.	Futaihua Precision Electronics (Zhenzhou) Co., Ltd.	Note 1	28,920,377	888,338	888,338	888,338	-	0.07	57,840,755	N	N	Y	Note 7 · 8

Ratio of accumulated

Maximum endorsement/

		- Indoised guar							accumurated					
					Maximum				endorsement/			Provision of		
				Limit on	outstanding	Outstanding		Amount of	guarantee amount	Ceiling on	Provision of	endorsements/	Provision of	
			Relationship	endorsements/	endorsement/	endorsement/		endorsements/	to net asset value	total amount	endorsements/	guarantees by	endorsements/	
			with the	guarantees	guarantee	guarantee		guarantees	of the endorser/	of endorsements/	guarantees by	subsidiary to	guarantees to	
	Endorser/		endorser/	provided for a	amount as of	amount at December	Actual amount	secured with	guarantor company	guarantees	parent company	parent	the party in	
No.	guarantor	Company name	guarantor	single party	December 31, 2020	31, 2020	drawn down	collateral	(%)	provided	to subsidiary	company	Mainland China	Footnote
49	Hebi Yuzhan Precision Technology Co., Ltd.	Hebi Yuzhan Precision Technology Co., Ltd.	Note 1	\$ 1,473,060	\$ 135,135	\$ 4,355	\$ 4,355	\$ -	0.00	\$ 2,946,120	N	N	Y	Note 7 · 8
50	Precision	Shenzhenshi Yuzhan Precision Technology Co., Ltd.	Note 1	30,647,473	201,572	200,312	200,312	-	0.02	61,294,947	N	N	Y	Note 7 · 8
51	Shenzhen Fugui Precision Industrial Co., Ltd.	Shenzhen Fugui Precision Industrial Co., Ltd.	Note 1	5,684,815	7,969,054	237,326	237,326	-	0.02	11,369,629	N	N	Y	Note 7 · 8
52	Ambit Microsystem (Shanghai) Co., Ltd.	•	Note 1	4,198,225	21,449	10,887	10,887	-	0.00	8,396,451	N	N	Y	Note 7 · 8
53	Amworld Microsystems (Shanghai) Ltd.	Amworld Microsystems (Shanghai) Ltd.	Note 1	505,461	42,274	13,064	13,064	-	0.00	1,010,922	N	N	Y	Note 7 · 8
54	System Integration Electronics (Hangzhou) Co., Ltd.	System Integration Electronics (Hangzhou) Co., Ltd.	Note 1	1,228,519	65,388	39,191	39,191	-	0.00	2,457,039	N	N	Y	Note 7 · 8
55	Shanxi Yuding Precision Technology Co., Ltd.	Shanxi Yuding Precision Technology Co., Ltd.	Note 1	8,384,543	12,682	6,532	6,532	6,532	0.00	16,769,087	N	N	Y	Note 7 · 8
56	Wuhan Yuzhan Precision Technology Co., Ltd.	Wuhan Yuzhan Precision Technology Co., Ltd.	Note 1	1,289,939	148,213	8,709	8,709	-	0.00	2,579,879	N	N	Y	Note 7 · 8
57	Chongqing Fugui Electronics Co., Ltd.	Chongqing Fugui Electronics Co., Ltd.	Note 1	700,658	657	653	653	653	0.00	1,401,317	N	N	Y	Note 7 · 8

					Maximum				endorsement/			Provision of		
				Limit on	outstanding	Outstanding		Amount of	guarantee amount	Ceiling on	Provision of	endorsements/	Provision of	
			Relationship	endorsements/	endorsement/	endorsement/		endorsements/	to net asset value	total amount	endorsements/	guarantees by	endorsements/	
			with the	guarantees	guarantee	guarantee		guarantees	of the endorser/	of endorsements/	guarantees by	subsidiary to	guarantees to	
	Endorser/		endorser/	provided for a	amount as of	amount at December	Actual amount		guarantor company	guarantees	parent company	parent	the party in	
No.		Company name	guarantor	single party	December 31, 2020	31, 2020	drawn down	collateral	(%)	provided	to subsidiary	company	Mainland China	
58	Baichang Technology Service (Tianjin) Co., Ltd.	Baichang Technology Service (Tianjin) Co., Ltd.	Note 1	\$ 631,498	\$ 36,361	\$ 36,361	\$ 36,361	\$ 36,361	0.00	\$ 1,262,996	N	N	Y	Note 7 · 8
59	Hongfujing Precision Electronics (Tianjin) Co., Ltd.		Note 1	15,218,754	1,727,640	435,460	435,460	-	0.03	30,437,508	N	N	Y	Note 7 · 8
60	Foxconn CZ S.R.O.	Foxconn CZ S.R.O.	Note 1	4,025,067	2,013	1,995	1,995	-	0.00	8,050,135	N	N	N	Note 7 · 8
61	Ingrasys Technology Inc.	Ingrasys Technology Inc.	Note 1	1,748,425	22,032	22,008	22,008	-	0.00	3,496,849	N	N	N	Note 7 · 8
62	Foxconn Cloud Network Technology Singapore Pte. Ltd., Taiwan Branch		Note 1	2,394,629	1,000	1,000	1,000	1,000	0.00	4,789,258	N	N	N	Note 7 × 8
63	Jincheng Futaihua Precision Electronic Co., Ltd.	Jincheng Futaihua Precision Electronic Co., Ltd.	Note 1	8,360,716	8,764	8,709	8,709	-	0.00	16,721,432	N	N	Y	Note 7 · 8
64	Zhengzhou Yu Teng Precision Technology Co., Ltd.	Precision		1,955,732	438	435	435	-	0.00	1,955,732	N	N	Y	Note 6 · 8
65	Fujin Precision Industrial (Jincheng) Co., Ltd.	Fujin Precision Industrial (Jincheng) Co., Ltd.	Note 1	34,529,889	8,764	8,709	8,709	-	0.00	34,529,889	N	N	Y	Note 6 · 8
66	Ingrasys (Singapore) Pte. Ltd.	Ingrasys (Singapore) Pte. Ltd.	Note 1	3,301,697	10,197	9,896	9,896	-	0.00	6,603,394	N	N	N	Note 7 · 8

#### endorsed/guaranteed accumulated Provision of Maximum endorsement/ Limit on outstanding Outstanding Amount of guarantee amount Ceiling on Provision of endorsements/ Provision of Relationship endorsements/ endorsement/ endorsement/ endorsements/ to net asset value total amount endorsements/ guarantees by endorsements/ of the endorser/ of endorsements/ subsidiary to with the guarantees guarantee guarantee guarantees guarantees by guarantees to Endorser/ provided for a amount as of amount at December Actual amount secured with the party in endorser/ guarantor company guarantees parent company parent guarantor December 31, 2020 31, 2020 collateral Mainland China Footnote No. single party drawn down (%) provided to subsidiary company Company name guarantor \$ 227,219,138 \$ 17,088,000 \$ - \$ 1.32 Ν Ν Foxconn Industrial Cloud Network Note 2 17,778,000 \$ \$ 454,438,275 Ν Note Internet Co., Ltd. Technology 6 . 8 Singapore Pte. Ltd. Ν Y FIH Precision FIH Precision Note 1 16,953,586 13,146 13.064 13.064 0.00 16,953,586 Ν Note Electronics Electronics 6 . 8 (Lang Fang) Co., (Lang Fang) Co., Ltd. Ltd. 8,544,000 59,117,606 Y N Ν FIH Mobile Limited FIH (Hong Kong) Note 2 29,558,803 8,730,000 0.66 Note Limited 8 . 9

Ratio of

Note 1: Having business relationship.

100% of its own net asset value.

Note 2: The endorser/guarantor parent company owns directly and indirectly more than 50% voting shares of the endorsed/guaranteed company.

Note 3: The endorser/guarantor parent company owns directly and indirectly more than 90% voting shares of the endorsed/guaranteed company.

Note 4: The total endorsements and guarantees of the Company to others should not be in excess of the Company's net assets, and for a single party should not be in excess of 50% of the Company's net assets.

The total endorsements and guarantees of the Company and its subsidiaries to others as a whole should not be in excess of the Company's net assets.

Note 5: The total endorsements and guarantees of overseas subsidiaries of which the Company directly or indirectly holds 100% of their voting shares to others should not be in excess of the endorsement guarantee Company's net assets, and for a single party should not be in excess of the endorsement guarantee Company's net assets.

Note 6: The total amount of the Company's subsidiaries' guarantees for customs duties to itself should not be in excess of the endorsement guarantee Company's net assets, and for a single party should not be in excess of the endorsement guarantee Company's net assets.

Note 7: The total endorsements and guarantees of Smart Technologies Inc. to others should not be in excess 50% of the Company's net assets, and for a single party should not be in excess of 20% of the Company's net assets.

The total endorsements and guarantees of Foxconn Industrial Internet Co., Ltd. and its subsidiary and Foxconn Interconnect Technology Limited and its subsidiary to others should not be in excess of the endorsement guarantee Company's net assets, and for a single party should not be in excess 50% of the endorsement guarantee Company's net assets.

The total endorsements and guarantees of Jusda Supply Chain Management International Ltd. and its subsidiary to others should not be in excess of the endorsement guarantee Company's net assets, and for a single party should not be in excess of the endorsement guarantee Company's net assets.

Note 8: The net assets referred to above are based on the latest audited financial statements.

Party being

Note 9: FIH Mobile Limited and its 100% subsidiary, FIH (Hong Kong) Limited, and FIH Mexico Industry Sa De Cv mutually endorse their bank debts, and the ceiling on total amount of endorsements/ guarantees provided is US\$300 million.

Among them, the ceiling on total amount of endorsements/ guarantees provided of FIH (Hong Kong) Limited endorsement guarantee is 100% of its own net asset value, and the ceiling of single party is 50% of its own net asset value; The ceiling on total amount of endorsements/ guarantees provided of FIH Mexico Industry Sa De Cv / FIH (Hong Kong) Limited endorsement guarantee is 200% of its own net asset value, and the ceiling of single party is

Since no company has incurred bank debts, FIH (Hong Kong) Limited acts as the representative of the guarantor to disclose. When the company actually incurs bank debts, the actual amount of debts will be disclosed, and the net asset value of the company providing endorsement guarantee is used to calculate the limit.

The limit on endorsements/guarantees are calculated as follows:

Company name	Limit on endorsements/guarantees provided for a single party	Ceiling on total amount of endorsements/ guarantees provided
FIH Mobile Limited	29,558,803	59,117,606
FIH Mexico Industry Sa De Cv	3,571,594	7,143,188
FIH (Hong Kong) Limited	-	-

#### Hon Hai Precision Industry Co., Ltd. and Subsidiaries

#### Holding of marketable securities (not including subsidiaries, associates and joint ventures)

#### December 31, 2020

Table 3

Expressed in thousands of TWD (Except as otherwise indicated)

					As of December 31, 2	020		
Securities held by	Marketable securities (Note 1)	Relationship with the securities issuer	General ledger account (Note 2)	Number of shares (in thousand shares or thousand units)	Book value	Owner ship (%)	Fair value	Footnote
Hon Hai Precision Industry Co., Ltd.	Common Stock of Innolux Co., Ltd.	Other related party	(1)	147,965 \$	2,086,312	1 \$	2,086,312	
"	Common Stock of Usun Technology Co., Ltd.	None	(1)	5,180	221,704	8	221,704	
"	Common Stock of Shieh Yong Investment Co., Ltd.	None	(1)	11,562	200,603	2	200,603	
"	Others (Note 3)	None	(1)	-	212	-	212	
Bon Shin International Investment Co., Ltd. and subsidiaries	Common Stock of Simplo Technology Co., Ltd.	None	(1)	7,730	2,705,657	4	2,705,657	
"	Common Stock of UVAT Technology Co., Ltd.	None	(1)	4,064	245,038	10	245,038	
"	Others (Note 3)	None	(1)	-	198,133	-	198,133	
Hon Yuan International Investment Co., Ltd.	Common Stock of Usun Technology Co., Ltd.	None	(1)	784	33,555	1	33,555	
"	Others (Note 3)		(1)	-	256	-	256	
Lin Yih International Investment Co., Ltd. and subsidiaries	Common Stock of Waltop International Corporation	None	(1)	44	256	-	256	
"	Others (Note 3)	None	(1)	-	872	-	872	
Hyield Venture Capital Co., Ltd. and subsidiaries	Common Stock of Innolux Co., Ltd.	Other related party	(1)	176,311	2,485,988	2	2,485,988	
"	Common Stock of Microelectronics Technology Inc.	None	(1)	7,616	253,978	3	253,978	
"	Common Stock of Simplo Technology Co., Ltd.	None	(1)	8,215	2,875,132	4	2,875,132	
"	Common Stock of Taiwan Mobile Co., Ltd.	None	(1)	31,974	3,162,253	1	3,162,253	
"	Common Stock of Usun Technology Co., Ltd.	None	(1)	3,836	164,181	6	164,181	
"	Common Stock of Tai Tung Communication Co., Ltd.	None	(2)	-	105,653	-	105,653	
"	Others (Note 3)	None	(1)(2)	-	145,010	-	145,010	
Hongqi Venture Capital Co., Ltd. and subsidiaries	Waltop International Corporation	None	(1)	44	256	-	256	
Foxconn (Far East) Limited and subsidiaries	Digital Currency Group, Inc.	None	(1)	9	277,930	1	277,930	
"	Cloudminds Inc.	None	(1)	-	347,456	1	347,456	
"	Galaxy Digital Holdings Ltd.	None	(1)	4,537	1,176,341	7	1,176,341	

	Marketable securities	Relationship with the	General ledger account	Number of shares (in thousand shares or		Owner ship		_
Securities held by	(Note 1)	securities issuer	(Note 2)	thousand units)	Book value	(%)	Fair value	Footnote
Foxconn (Far East) Limited and subsidiaries	Common Stock of HMD Global Oy	None	(1)	- \$	4,471,360	- \$	4,471,360	
"	Hopu-Arm Innovation Fund, L.P.	None	(2)	-	374,489	-	374,489	
"	IDG China Capital Fund III L.P.	None	(2)	-	3,319,970	-	3,319,970	
"	Dongguan U-Bond Material Technology Co., Ltd.	None	(1)	2,750	128,444	5	128,444	
"	ZAP Medical System, Ltd.	None	(1)	18	150,758	1	150,758	
"	Megvii AI Technology	None	(1)	2,276	1,041,560	2	1,041,560	
"	Keyssa, Inc.	None	(1)	-	197,119	-	197,119	
"	Molekule Inc.	None	(1)	-	139,552	-	139,552	
"	Moran Cognitive Technology (Cayman) Limited	None	(1)	16,993	300,056	12	300,056	
"	Nanoplus Technology Ltd.	None	(1)	12,383	185,993	9	185,993	
"	Viu International Limited	None	(1)	3,000	726,240	5	726,240	
"	Common Stock of SK Holding Co., Ltd.	None	(1)	2,450	15,103,015	3	15,103,015	
"	Skycus China Fund, L.P.	None	(2)	-	2,005,508	5	2,005,508	
"	Softbank Vision Fund L.P.	None	(2)	-	23,764,225	1	23,764,225	
"	Best Educational Organization	None	(1)	-	102,528	-	102,528	
"	Common Stock of Vizio Inc.	None	(1)	515	558,506	3	558,506	
"	Visionnaire Ventures Fund II, L.P.	None	(2)	-	505,333	-	505,333	
"	China Harmony New Energy Auto Holding Ltd.	None	(2)	128,734	1,745,217	8	1,745,217	
"	Xiaoju Kuaizhi Inc.	None	(1)	3,136	3,118,356	-	3,118,356	
"	Beijing-based Pensees Technology Co., Ltd.	None	(1)	-	63,834	4	63,834	
"	Henan Ancai Hi-Tech Co., Ltd.	None	(1)	147,013	4,282,811	17	4,282,811	
"	Shenzhen Yuto Packaging Technology Co., Ltd.	None	(1)	30,650	4,086,741	-	4,086,741	
"	Contemporary Amperex Technology Co., Limited	None	(1)	16,100	24,615,342	1	24,615,342	
"	China Unicom Smart Connection Technology Co., Ltd.	None	(1)	-	179,540	3	179,540	
"	Artificial Intelligent Speech Co., Ltd.	None	(1)	-	217,730	1	217,730	
"	Asia-IO Holdings Limited	None	(1)	-	356,000	-	356,000	
"	Figure Technologies Inc.	None	(1)	-	170,435	-	170,435	
"	Ningbo Radi-Cool Advanced Energy Technologies Co., Ltd.	None	(1)	-	52,628	3	52,628	
"	Jinan Fujie industrial investment fund partnership (limited partnership)	None	(2)	-	347,453	-	347,453	
"	Plume Design, Inc.	None	(1)	-	280,528	-	280,528	

As of December 31, 2020

				Number of shares				
			General	(in thousand		Owner		
	Marketable securities	Relationship with the	ledger account	shares or		ship		_
Securities held by	(Note 1)	securities issuer	(Note 2)	thousand units)	Book value		Fair value	Footnote
Foxconn (Far East) Limited and subsidiaries	Nuwa Robotics Corporation	None	(1)	- \$	113,920	- \$	113,920	
n .	Airspan Network Inc.	None	(1)	-	199,363	-	199,363	
rr .	Suzhou Xindalu Precision Technology Co. Ltd.	None	(1)	-	118,481	-	118,481	
rr .	Luster LightTech Group Co., Ltd.	None	(1)	-	1,088,650	-	1,088,650	
"	Pegasus Holdings Limited	None	(2)	-	121,752	-	121,752	
"	IDG Breyer Capital Fund L.P.	None	(2)	-	5,328,852	-	5,328,852	
"	Wise Road Industry Investment Fund I, L.P.	None	(2)	-	182,398	-	182,398	
"	Others (Note 3)	None	(1)(2)	-	6,425,036	-	6,425,036	
"	Finance Trust Peng Yun Tian Hua Collection Fund Trust	None	(3)	-	11,321,960	-	11,321,960	
Foxconn Holding Ltd. and subsidiaries	500 Startups III, L.P.	None	(2)	-	255,606	6	255,606	
n .	S.A.S. Dragon Holdings Ltd.	None	(1)	124,000	1,366,698	-	1,366,698	
rr .	Airspan Networks Inc.	None	(1)	97	19,146	3	19,146	
"	Cloudminds Technologies Co., Ltd.	None	(1)	6,206	672,493	2	672,493	
"	Globant S.A. (GLOB)	None	(1)	45	279,874	-	279,874	
"	GVFX1 L.P.	None	(2)	-	368,071	-	368,071	
"	Sinovation Fund III, L.P.	None	(2)	-	1,302,750	-	1,302,750	
"	Innovation Works Development Fund. L.P.	None	(2)	-	787,102	-	787,102	
"	Innovation Works Limited	None	(1)	2,600	125,882	-	125,882	
"	Inuitive, Ltd.	None	(1)	1,193	175,464	5	175,464	
"	Kinova, Inc.	None	(1)	3,000	212,746	4	212,746	
"	Keyssa, Inc.	None	(1)	1,826	97,993	3	97,993	
"	Nautilus Venture Partners Fund I, L.P.	None	(2)	-	749,791	-	749,791	
"	Playground Global, LLC	None	(2)	-	157,619	-	157,619	
"	Playground Ventures II, L.P.	None	(2)	-	2,885,365	-	2,885,365	
"	Playground Ventures, L.P.	None	(2)	-	1,373,295	-	1,373,295	
"	Riverwood Capital Partners L.P.	None	(2)	-	278,019	-	278,019	
"	Silverlink Capital, L.P.	None	(2)	-	4,640,060	-	4,640,060	
ii .	Sinovation Fund IV, L.P.	None	(2)	-	712,613	-	712,613	
"	Softbank Vision Fund L.P.	None	(2)	-	23,764,225	-	23,764,225	
"	TJ 2015 Fund L.P.	None	(2)	-	764,681	-	764,681	

Number of shares

As of December 31, 2020

				Nullibel of shares				
			General	(in thousand		Owner		
	Marketable securities	Relationship with the	ledger account	shares or		ship		
Securities held by	(Note 1)	securities issuer	(Note 2)	thousand units)	Book value	(%)	Fair value	Footnote
Foxconn Holding Ltd. and subsidiaries	Translink Capital Partners II, L.P.	None	(2)	- \$	236,690	- \$	236,690	
"	Translink Capital Partners III, L.P.	None	(2)	-	503,347	-	503,347	
<i>u</i>	Translink Capital Partners IV, L.P.	None	(2)	-	101,318	-	101,318	
II .	WRV II-A, L.P.	None	(2)	-	2,854,704	-	2,854,704	
n .	WRVI Capital Ⅲ, L.P.	None	(2)	-	1,200,145	-	1,200,145	
n .	Devialet SA	None	(1)	41	269,447	5	269,447	
"	Others (Note 3)	None	(1)(2)	-	514,596	-	514,596	
Foxconn Singapore Pte. Ltd.	Common Stock of Hike Global Pte, Ltd.	None	(1)	-	64,080	-	64,080	
Margini Holdings Limited-B.V.I.	IDG Breyer Capital Fund L.P.	None	(2)	-	99,110	-	99,110	

and subsidiaries

Note 1: Marketable securities in the table refer to stocks, bonds, beneficiary certificates and other related derivative securities within the scope of IFRS 9 'Financial instruments'.

Note 2: Code of general ledger accounts: (1) Financial asset measured at fair value through other comprehensive income (2) Financial assets at fair value through profit or loss (3) Financial asset measured at amortised cost

Note 3: Due to the amount is insignificant, combined disclosure is adopted.

#### Hon Hai Precision Industry Co., Ltd. and Subsidiaries

#### Acquisition or sale of the same security with the accumulated cost reaching NT \$300 million or 20% of paid-in capital or more

For the year ended December 31, 2020

Table 4

Technology Co., Ltd.

Expressed in thousands (Except as otherwise indicated)

Balance	as	at
---------	----	----

						January 1	, 2020	Addition			Disposal		Balance as at December 31, 2020		
				Relationship		Number of		Number of		Number of				Number of	
		General		with		shares		shares		shares				shares	
	Marketable	ledger	Counterparty	the investor	Transaction	(in thousand		(in thousand		(in thousand	Selling	Book	Gain (loss)	(in thousand	
Investor	securities	account	(Note 6)	(Note 6)	currency	shares)	Amount	shares)	Amount	shares)	price	value	on disposal	shares)	Amount
Hon Hai Precision Industry Co., Ltd.	Foxconn Holding Limited	Note 1	Foxconn Holding Ltd.	Note 7	USD	1,453,568 \$	1,453,568	68,383	\$ 68,383	- \$	- \$	-	\$ -	1,521,951 \$	1,521,951
"	Foxconn Singapore Pte. Ltd.	Note 1	Foxconn Singapore Pte. Ltd.	Note 7	USD	299,838	299,838	104,000	104,000	-	-	-	-	403,838	403,838
"	Foxtron Vehicle Technologies Co., Ltd.	Note 1	Foxtron Vehicle Technologies Co., Ltd.	Note 7	TWD	-	-	785,032	7,850,321	-	-	-	-	785,032	7,850,321
Foxconn (Far East) Limited and Subsidiaries	Softbank Vision Fund L.P.	Note 4, 5	-	-	USD	-	664,993	-	38,282	-	-	-	-	-	834,418
"	Common Stock of Dell Technologies Inc. Class C	Note 4	-	-	USD	1,734	89,136	-	-	1,734	95,900	95,900	-	-	-
"	Ainemo Inc.	Note 2	-	-	USD	196,528	7,995	-	-	196,528	38,706	38,706	-	-	-
"	IDG Breyer Capital Fund L.P.	Note 4	-	-	USD	-	-	-	187,109	-	-	-	-	-	187,109
"	HMD Global Oy	Note 2	-	-	USD	-	49,000	-	51,300	-	-	-	-	-	157,000
"	Luster LightTech Group Co., Ltd.	Note 2	-	-	RMB	-	-	-	250,000	-	-	-	-	-	250,000
"	Tianjin Aiqi Honhai Smart Transportation Equity Investment Fund Partnership L.P.	Note 2	-	-	RMB	-	165,582	-	380,000	-	-	-	-	-	1,174,845
"	Shandong Chengshang Energy Co., Ltd.	Note 1	-	Note 7	RMB	-	-	-	275,260	-	-	-	-	-	275,260
"	Mobile Drive	Note 1	-	Note 7	TWD	-	-	50,000	500,000	-	-	-	-	50,000	500,000

						Balance									
						January 1,	2020	Ado	dition		Disposa	1		Balance as at Dece	mber 31, 2020
				Relationship		Number of		Number of		Number of				Number of	
		General		with		shares		shares		shares				shares	
	Marketable	ledger	Counterparty	the investor	Transaction	(in thousand		(in thousand		(in thousand	Selling	Book	Gain (loss)	(in thousand	
Investor	securities	account	(Note 6)	(Note 6)	currency	shares)	Amount	shares)	Amount	shares)	price	value	on disposal	shares)	Amount
Foxconn (Far East)	Guangzhou	Note 2			RMB	25,385 \$	330,000	- strates)			330,000 \$			- \$	Amount
Limited and Subsidiaries	Xiaopeng Motors Technology Company Ltd.	Note 2	-	-	KWD	23,363 \$	330,000	-	<b>3</b> -	23,363 \$	330,000 \$	330,000	\$ -	- 3	-
"	Hongfutai Precision Electronics (Yantai) Co., Ltd.	Note 1	-	Note 7	USD	-	-	-	100,000	-	-	-	-	-	100,000
"	RMB Continuous Serial Deposits Financial Products	Note 3	-	-	RMB	-	-	-	400,000	-	402,541	400,000	2,541	-	-
n	RMB Continuous Serial Deposits Financial Products	Note 3	-	-	RMB	-	-	-	400,000	-	402,541	400,000	2,541	-	-
n	RMB Continuous Serial Deposits Financial Products	Note 3	-	-	RMB	-	1,000,000	-	-	-	1,003,074	1,000,000	3,074	-	-
"	RMB-Structured Deposits	Note 3	-	-	RMB	-	150,000	-	-	-	150,562	150,000	562	-	-
"	RMB-Structured Deposits	Note 3	-	-	RMB	-	300,000	-	-	-	301,093	300,000	1,093	-	-
"	RMB-Structured Deposits	Note 3	-	-	RMB	-	-	-	350,000	-	351,074	350,000	1,074	-	-
"	Wealth Shuttle No.3	Note 3	-	-	RMB	-	300,000	-	-	-	302,515	300,000	2,515	-	-
//	Wealth Shuttle No.3	Note 3	-	-	RMB	-	200,000	-	-	-	201,677	200,000	1,677	-	-
//	Wealth Shuttle No.3	Note 3	-	-	RMB	-	500,000	-	-	-	504,192	500,000	4,192	-	-
//	Wealth Shuttle No.3	Note 3	-	-	RMB	-	300,000	-	-	-	302,515	300,000	2,515	-	-
n	RMB Continuous Serial Deposits Financial Products	Note 3	-	-	RMB	-	200,000	-	-	-	201,825	200,000	1,825	-	-
"	RMB-Structured Deposits	Note 3	-	-	RMB	-	-	-	600,000	-	602,249	600,000	2,249	-	-
"	Wealth Shuttle No.2	Note 3	-	-	RMB	-	500,000	-	-	-	502,630	500,000	2,630	-	-
"	Wealth Shuttle No.1	Note 3	-	-	RMB	-	-	-	200,000	-	200,535	200,000	535	-	-

						January 1,	2020	Ado	dition		Disposal			Balance as at Dece	ember 31, 2020
Investor	Marketable securities	General ledger account	Counterparty (Note 6)	Relationship with the investor (Note 6)	Transaction currency	Number of shares (in thousand shares)	Amount	Number of shares (in thousand shares)	Amount	Number of shares (in thousand shares)	Selling price	Book value	Gain (loss) on disposal	Number of shares (in thousand shares)	Amount
Foxconn (Far East) Limited and Subsidiaries	RMB Continuous Serial Deposits Financial Products	Note 3	-	-	RMB	- \$	550,000	-	\$ -	- \$	554,029 \$	550,000		- \$	-
n	RMB Continuous Serial Deposits Financial Products	Note 3	-	-	RMB	-	-	-	400,000	-	401,151	400,000	1,151	-	-
"	RMB Continuous Serial Deposits Financial Products	Note 3	-	-	RMB	-	-	-	400,000	-	401,206	400,000	1,206	-	-
"	RMB Continuous Serial Deposits Financial Products	Note 3	-	-	RMB	-	-	-	400,000	-	401,124	400,000	1,124	-	-
"	RMB-Structured Deposits	Note 3	-	-	RMB	-	75,000	-	-	-	76,413	75,000	1,413	-	-
"	RMB Continuous Serial Deposits Financial Products	Note 3	-	-	RMB	-	-	-	100,000	-	100,873	100,000	873	-	-
n	"Winners" Currency and Bond Series Financial Products	Note 3	-	-	RMB	-	-	-	500,000	-	502,637	500,000	2,637	-	-
"	RMB Continuous Serial Deposits Financial Products	Note 3	-	-	RMB	-	-	-	1,000,000	-	1,004,863	1,000,000	4,863	-	-
"	RMB-Structured Deposits	Note 3	-	-	RMB	-	-	-	200,000	-	200,524	200,000	524	-	-
"	"Ben Li Feng" RMB Wealth Management Products	Note 3	-	-	RMB	-	-	-	400,000	-	402,762	400,000	2,762	-	-
"	RMB Continuous Serial Deposits Financial Products	Note 3	-	-	RMB	-	-	-	200,000	-	201,800	200,000	1,800	-	-
"	"Ben Li Feng" RMB Wealth Management Products	Note 3	-	-	RMB	-	-	-	396,000	-	398,734	396,000	2,734	-	-

						Balance	as at								
						January 1	, 2020	Addit	ion		Disposal			Balance as at Dece	ember 31, 2020
	Marketable	General ledger	Counterparty	Relationship with the investor		Number of shares (in thousand		Number of shares (in thousand		Number of shares (in thousand	Selling	Book	Gain (loss)	Number of shares (in thousand	
Investor	securities	account	(Note 6)	(Note 6)	currency	shares)	Amount	shares)	Amount	shares)	price	value	on disposal	shares)	Amount
Foxconn (Far East) Limited and Subsidiaries	RMB Continuous Serial Deposits Financial Products	Note 3	-	-	RMB	- \$	-	- \$	1,000,000	- \$	1,003,255 \$	1,000,000	\$ 3,255	- \$	-
"	RMB Continuous Serial Deposits Financial Products	Note 3	-	-	RMB	-	-	-	40,000	-	40,245	40,000	245	-	-
"	"Winners" Currency and Bond Series Financial Products	Note 3	-	-	RMB	-	-	-	550,000	-	554,719	550,000	4,719	-	-
"	"Winners" Currency and Bond Series Financial Products	Note 3	-	-	RMB	-	-		300,000	-	301,385	300,000	1,385	-	-
"	RMB Continuous Serial Deposits Financial Products	Note 3	-	-	RMB	-	-	-	400,000	-	402,490	400,000	2,490	-	-
"	RMB Continuous Serial Deposits Financial Products	Note 3	-	-	RMB	-	-	-	300,000	-	301,867	300,000	1,867	-	-
"	RMB Continuous Serial Deposits Financial Products	Note 3	-	-	RMB	-	-	-	400,000	-	401,588	400,000	1,588	-	-
"	RMB Continuous Serial Deposits Financial Products	Note 3	-	-	RMB	-	-	-	100,000	-	100,622	100,000	622	-	-
"	RMB Continuous Serial Deposits Financial Products	Note 3	-	-	RMB	-	-	-	150,000	-	150,934	150,000	934	-	-
"	RMB Continuous Serial Deposits Financial Products	Note 3	-	-	RMB	-	-	-	100,000	-	100,397	100,000	397	-	-
11	RMB Continuous Serial Deposits Financial Products	Note 3, 5	-	-	RMB	-	-	-	45,000	-	45,417	45,000	417	-	-
n	"Winners" Currency and Bond Series Financial Products	Note 3	-	-	RMB	-	-	_	100,000	-	100,540	100,000	540	-	-

						January 1			Additi	ion		Disposal			Balance as at Dece	ember 31, 2020
		General		Relationship with		Number of shares	, 2020		Number of shares	Oli	Number of shares				Number of shares	11, 2020
	Marketable	ledger	Counterparty			(in thousand		(	in thousand		(in thousand	Selling	Book	Gain (loss)	(in thousand	
Investor Foxconn (Far East) Limited and Subsidiaries	securities  "Winners"  Currency and  Bond Series  Financial Products	Note 3	(Note 6)	(Note 6)	RMB	shares)	Amount	-	shares) - \$	Amount 300,000	shares)	302,389 \$	300,000	on disposal \$ 2,389	shares)	Amount -
"	RMB Continuous Serial Deposits Financial Products	Note 3	-	-	RMB	-		-	-	1,200,000	-	1,210,415	1,200,000	10,415	-	-
"	RMB Continuous Serial Deposits Financial Products	Note 3	-	-	RMB	-		-	-	1,000,000	-	1,008,778	1,000,000	8,778	-	-
"	RMB-Structured Deposits	Note 3	-	-	RMB	-		-	-	400,000	-	401,118	400,000	1,118	-	-
"	RMB-Structured Deposits	Note 3	-	-	RMB	-		-	-	300,000	-	300,921	300,000	921	-	-
"	RMB Continuous Serial Deposits Financial Products	Note 3	-	-	RMB	-		-	-	200,000	-	200,652	200,000	652	-	-
"	"Winners" Currency and Bond Series Financial Products	Note 3	-	-	RMB	-		-	-	550,000	-	554,416	550,000	4,416	-	-
"	RMB Continuous Serial Deposits Financial Products	Note 3	-	-	RMB	-		-	-	300,000	-	301,223	300,000	1,223	-	-
π	RMB Continuous Serial Deposits Financial Products	Note 3	-	-	RMB	-		-	-	300,000	-	301,683	300,000	1,683	-	-
Π	RMB Continuous Serial Deposits Financial Products	Note 3	-	-	RMB	-		-	-	400,000	-	401,964	400,000	1,964	-	-
п	RMB Continuous Serial Deposits Financial Products	Note 3	-	-	RMB	-		-	-	100,000	-	100,491	100,000	491	-	-
"	RMB-Structured Deposits	Note 3	-	-	RMB	-		-	-	400,000	-	401,211	400,000	1,211	-	-
//	Wealth Shuttle No.3	Note 3	-	-	RMB	-		-	-	150,000	-	151,184	150,000	1,184	-	-
"	"Winners" Currency and Bond Series Financial Products	Note 3	-	-	RMB	-		-	-	550,000	-	554,504	550,000	4,504	-	-

						January	1, 2020	Addi	tion		Disposal			Balance as at Dec	ember 31, 2020
Investor	Marketable securities	General ledger account	Counterparty (Note 6)	Relationship with the investor (Note 6)	Transaction currency	Number of shares (in thousand shares)	Amount	Number of shares (in thousand shares)	Amount	Number of shares (in thousand shares)	Selling price	Book value	Gain (loss) on disposal	Number of shares (in thousand shares)	Amount
Foxconn (Far East) Limited and Subsidiaries	RMB Continuous Serial Deposits Financial Products	Note 3	-	- (1:000 0)	RMB	-		- (		- \$	100,529 \$	100,000		- \$	-
"	Finance Trust Peng Yun Tian Hua Collection Fund Trust	Note 3	-	-	RMB	-	1,400,000	-	-	-	382,826	300,000	82,826	-	1,100,000
"	Playground Ventures II, L.P.	Note 4	-	-	USD	-	44,913	-	16,000	-	-	-	-	-	101,312
"	Common Stock of Digiwin Software Co., Ltd.	Note 1	-	-	RMB	-	-	39,971	559,798	-	-	-	-	39,971	559,798
"	Alibaba Group Holding Limited	Note 4	-	-	USD	1,260	267,246	-	-	1,260	382,113	382,113	-	-	-
Foxconn Holding Ltd. and Subsidiaries	Softbank Vision Fund L.P.	Note 4, 5	-	-	USD	-	664,993	-	38,282	-	-	-	-	-	834,418
"	WRVI CAPITAL III, L.P.	Note 4	-	-	USD	-	-	-	38,165	-	-	-	-	-	42,140
//	GRAM Labs Inc.	Note 1	-	-	USD	3,574	3,668	-	-	3,574	16,435	2,420	14,015	-	-
Hyield Venture Capital Co., Ltd.	Common Stock of Foxsemicon Integrated Technology Inc.	Note 1	-	-	TWD	5,198	268,854	1,755	322,581	-	-	-	-	6,953	414,922

Note 1: Code of general ledger account is "investments accounted for under equity method".

Note 2: Code of general ledger account is "financial assets at fair value through Other Comprehensive Income". The disposal gain or loss would be reclassified from "Other Comprehensive Income" to "Retained Earnings".

Note 3: Code of general ledger account is "financial assets at amortized cost". The disposal gain and loss is from interest income.

Note 4: Code of general ledger account is "financial assets at fair value through profit or loss". Due to adoption of IFRS, it would be valued at fair value rather than recognised disposal gain or loss.

Note 5: The total amount of the Group's acquisition or sale of the same security is reaching NT\$300 million or more.

Note 6: Fill in the columns the counterparty and relationship if securities are accounted for under the equity method; otherwise leaves the columns blank.

Note 7: The counterparty is a subsidiary of the Company.

#### Hon Hai Precision Industry Co., Ltd. and Subsidiaries

#### Purchases or sales of goods from or to related parties reaching NT\$100 million or 20% of paid-in capital or more

For the year ended December 31, 2020

Table 5

Expressed in thousands of TWD (Except as otherwise indicated)

### Differences in transaction terms Compared to third party

								terms Compare	a to unita party				
					Tra	nsaction		transa	ections		Notes/acCounts rece	ivable (payable)	
		•										Percentage of	
		Relationship with	Purchases			Percentage of total						total notes/acCounts	
Purchaser/seller	Counterparty	the Counterparty	(sales)		Amount	purchases (sales)	Credit term	Unit price	Credit term		Balance	receivable (payable)	Footnote
Hon Hai Precision Industry Co., Ltd.	eCMMS Precision Singapore	Subsidiary	Sales	\$	15,576,083	1	Payment	Note 1	Note 1	\$	6,424,226		Note 2
Tion Tial Treeision industry Co., Etc.	Pte. Ltd.	Bubsidiary	Buies	Ψ	13,570,003	1	term 90 days	riote 1	Note 1	Ψ	0,424,220	1	11010 2
Hon Hai Precision Industry Co., Ltd.	FoxConn (Far East) Limited and	Subsidiary	Sales		11,019,139	_	Payment	Note 1	Note 1		212,609,094	36	Note 2
Tion Tial Treeision industry Co., Etc.	subsidiaries	Bubsidiary	Buies		11,017,137		term 45~90 days	riote 1	Note 1		212,000,004	30	11010 2
Hon Hai Precision Industry Co., Ltd.	Sharp Corporation	Affiliate	Sales		8,993,118	_	Payment	Note 1	Note 1		756,679	_	
Tion that i recision industry Co., Etc.	Sharp corporation	Tirrinace	Buies		0,773,110		term 60 days	11010 1	11010 1		750,075		
Hon Hai Precision Industry Co., Ltd.	Sharp Manufacturing Corporation	Affiliate	Sales		2,811,281	_	Payment	Note 1	Note 1		814,060	_	Note 2
11011 11 <b>111</b> 11 <b>101</b> 151011 111 <b>11</b> 1111 1111 1111	(Malaysia) Sdn. Bhd.	1 111111111	Sures		2,011,201		term 90 days	1,010 1	11010 1		011,000		1,010 2
Hon Hai Precision Industry Co., Ltd.	Innolux Corporation	Other related party	Sales		2,236,222	_	Payment	Note 1	Note 1		378,959	_	
	1				,,		term 90 days						
Hon Hai Precision Industry Co., Ltd.	Ningbo Innolux Optoelectronics Ltd.	Other related party	Sales		1,735,989	_	Payment	Note 1	Note 1		526,286	-	
•	e i	1 7					term 60 days						
Hon Hai Precision Industry Co., Ltd.	Sharp Hong Kong Limited	Affiliate	Sales		1,605,205	-	Payment	Note 1	Note 1		350,354	-	Note 2
·							term 45~90 days						
Hon Hai Precision Industry Co., Ltd.	Ningbo Innolux Display Ltd.	Other related party	Sales		1,535,099	-	Net 90 days	Note 1	Note 1		438,033	-	
			a .		4.440.05		-	37			250.054		
Hon Hai Precision Industry Co., Ltd.	FoxConn Japan Co., Limited	Subsidiary	Sales		1,113,876	-	Payment	Note 1	Note 1		358,064	-	
Hon Hai Precision Industry Co., Ltd.	Goldtek Technology Co., Ltd.	Affiliate	Sales		873,755	_	term 90 days Payment	Note 1	Note 1		355,245	_	
Tion That Treetsion industry Co., Etc.	Goldick Technology Co., Etd.	Aimaic	Saics		673,733		term 90 days	Note 1	14010-1		333,243		
Hon Hai Precision Industry Co., Ltd.	Interface Optoelectronics (Wuxi) Co., Ltd.	Affiliate	Sales		836,387	-	Payment	Note 1	Note 1		246,269	-	
•	*						term 90 days						
Hon Hai Precision Industry Co., Ltd.	Cheng Uei Precision Industry Co., Ltd.	Other related party	Sales		646,814	-	Payment	Note 1	Note 1		61,870	-	
							term 30~90 days						
Hon Hai Precision Industry Co., Ltd.	FoxConn Slovakia, Spol. S.R.O.	Subsidiary	Sales		621,731	-	Payment	Note 1	Note 1		-	-	
Hon Hai Precision Industry Co., Ltd.	FoxConn European Manufacturing Services	Subsidiary	Sales		549,135	_	term 60 days Payment	Note 1	Note 1		_	_	Note 2
Tion That Treetsion industry Co., Etc.	S.R.O.	Subsidiary	Saics		547,155	_	term 45 days	Note 1	14010-1		_	_	Note 2
Hon Hai Precision Industry Co., Ltd.	S&T Hrvatska d.o.o	Affiliate	Sales		502,362	-	Net 75 days	Note 1	Note 1		-	-	
Hon Hai Precision Industry Co., Ltd.	CASwell, Inc.	Affiliate	Sales		434,154	_	Payment	Note 1	Note 1		99,388		
Holi Hai Hecision muustry Co., Liu.	CASWEII, IIIC.	Aimate	Sales		434,134	-	term 90 days	Note 1	Note 1		99,366	-	
Hon Hai Precision Industry Co., Ltd.	Sharp (Taiwan) Electronics Corporation	Affiliate	Sales		352,633	_	Payment	Note 1	Note 1		65,325	_	Note 2
Tion that theologion industry Co., Etc.	Sharp (Turwan) Electronics Corporation	Tirrinace	Buies		332,033		term 60 days	1,010 1	11010 1		05,525		11010 2
Hon Hai Precision Industry Co., Ltd.	Nanjing Sharp Electronics Co., Ltd.	Affiliate	Sales		210,837	-	Payment	Note 1	Note 1		305,048	-	Note 2
,,	J & I				.,		term 90 days				,		
Hon Hai Precision Industry Co., Ltd.	Nanjing Innolux Optoelectronics Ltd.	Other related party	Sales		177,908	-	Payment	Note 1	Note 1		7,574	-	
•							term 90 days						
Hon Hai Precision Industry Co., Ltd.	Suntain Co., Ltd.	Other related party	Sales		172,773	-	Net 60 days	Note 1	Note 1		8,607	-	
Hon Hai Precision Industry Co., Ltd.	Foshan Innolux Optoelectronics Ltd.	Other related party	Sales		163,086	-	Payment	Note 1	Note 1		42,505	-	
•		1 3					term 90 days				7		
Hon Hai Precision Industry Co., Ltd.	Sharp Manufacturing France S.A.	Affiliate	Sales		117,134	-	Net 60 days	Note 1	Note 1		268	-	
Hon Hai Precision Industry Co., Ltd.	P.T. Sharp Electronics Indonesia	Affiliate	Sales		112,582	-	Payment	Note 1	Note 1		19,784	-	Note 2
	r				,,,,,		term 90 days				,,,,,,,,		
Hon Hai Precision Industry Co., Ltd.	Sharp Electronics Corporation	Affiliate	Sales		110,249	-	Payment	Note 1	Note 1		22,728	-	
•	*												

term 60 days

Notes/acCounts receivable (payable)

terms Compared to third part
Transaction transactions

			-	1101	isaction		- transa	Ctions		110tes/accounts recei	vable (payable)	
											Percentage of	
		Relationship with	Purchases		Percentage of total						total notes/acCounts	
Purchaser/seller	Counterparty	the Counterparty	(sales)	 Amount	purchases (sales)	Credit term	Unit price	Credit term		Balance	receivable (payable)	Footnote
Hon Hai Precision Industry Co., Ltd.	EnnoConn (Suzhou) Technology Co., Ltd.	Affiliate	Sales	\$ 106,234	-	Payment term 90 days	Note 1	Note 1	\$	21,624	-	
Hon Hai Precision Industry Co., Ltd.	FoxConn (Far East) Limited and subsidiaries	Subsidiary	Purchases	1,341,301,281	45	Payment term 30~90 days	Note 1	Note 1	-	485,919,793	( 38)	Note 2
Hon Hai Precision Industry Co., Ltd.	Fast Victor Limited	Subsidiary	Purchases	244,876,314	8	Payment term 90 days	Note 1	Note 1	-	142,103,340	( 11)	Note 2
Hon Hai Precision Industry Co., Ltd.	FalCon Precision Trading Limited	Subsidiary	Purchases	163,042,265	5	45 days after validation	Note 1	Note 1		-	-	
Hon Hai Precision Industry Co., Ltd.	Competition Team Technologies Limited	Subsidiary	Purchases	108,917,755	4	Payment term 90 days	Note 1	Note 1	-	724,181	-	Note 2
Hon Hai Precision Industry Co., Ltd.	Best Leap Enterprises Limited	Subsidiary	Purchases	59,199,249	2	Payment term 90 days	Note 1	Note 1	-	79	-	Note 2
Hon Hai Precision Industry Co., Ltd.	FoxConn Global Services Division S.R.O.	Subsidiary	Purchases	56,538,012	2	Payment term 90 days	Note 1	Note 1	-	13,126,675	( 1)	Note 2
Hon Hai Precision Industry Co., Ltd.	Hongfujin Precision Electronics (Chengdu) Co., Ltd.	Subsidiary	Purchases	8,668,609	-	Payment term 30~90 days	Note 1	Note 1	-	2,569,152	-	Note 2
Hon Hai Precision Industry Co., Ltd.	Sharp Corporation	Affiliate	Purchases	2,759,025	-	Net 30 days	Note 1	Note 1	-	422,187	-	
Hon Hai Precision Industry Co., Ltd.	Innolux Corporation	Other related party	Purchases	2,673,718	-	Payment term 90 days	Note 1	Note 1	-	842,910	-	
Hon Hai Precision Industry Co., Ltd.	Sharp Manufacturing Corporation (Malaysia)	Affiliate	Purchases	1,702,587	-	Payment term 60 days	Note 1	Note 1	-	381,304	-	Note 2
Hon Hai Precision Industry Co., Ltd.	Cheng Uei Precision Industry Co., Ltd.	Other related party	Purchases	1,441,789	-	Payment term 60 days	Note 1	Note 1	-	500,143	-	
Hon Hai Precision Industry Co., Ltd.	eCMMS Precision Singapore Pte. Ltd.	Subsidiary	Purchases	1,441,785	-	Net 30 days	Note 1	Note 1	-	513,795	-	Note 2
Hon Hai Precision Industry Co., Ltd.	FoxConn Slovakia, Spol. S.R.O.	Subsidiary	Purchases	1,064,743	-	60 days after	Note 1	Note 1		-	-	
Hon Hai Precision Industry Co., Ltd.	Nanjing Sharp Electronics Co., Ltd.	Affiliate	Purchases	652,105	-	Net 30 days	Note 1	11010 1	-	143,214	-	
Hon Hai Precision Industry Co., Ltd.	Pan-International Industrial Corp.	Affiliate	Purchases	444,587	-	Payment term 90 days	Note 1		-	83,268	-	
Hon Hai Precision Industry Co., Ltd.	Sharp Hong Kong Limited	Affiliate	Purchases	280,019	-	Payment term 45~90 days	Note 1	11010 1	-	65,144	-	Note 2
Hon Hai Precision Industry Co., Ltd.	Foxstar Technology Co., Ltd	Affiliate	Purchases	172,499	-	Payment term 90 days	Note 1	Note 1	-	12,999	-	N 2
Hon Hai Precision Industry Co., Ltd.	NSG Technology Inc.	Subsidiary	Purchases	159,952	- 10	Payment term 30 days	Note 1		-	13,821		Note 2
Hon Hai Precision Industry Co., Ltd.	FoxConn (Far East) Limited and subsidiaries	Subsidiary	Processing and molding Costs	3,349,837	10	-	Note 1	Note 1	- (Show	2,558,010 vn as other payables)	( 20)	
H. H.B. C. L.	T . T . T . T . T . T . T . T . T . T .	0.1.11		20, 120, 255	00				(SHOV		( 00)	
Hon Hai Precision Industry Co., Ltd.	Fast Victor Limited	Subsidiary	Processing and molding Costs	29,438,255	89	-	Note 1	Note 1	-	10,269,709	( 80)	
							Note 1	Note 1	(Shov	vn as other payables)		
Hon Hai Precision Industry Co., Ltd.	Carston Ltd.	Subsidiary	Processing and molding Costs	116,135	-	-	Note 1	Note 1	(Show	vn as other payables)	-	
ShunSin Technology (Zhong Shan)	ChunCin Tachnalassy Haldings Limited	Subsidiam	Colos	1 204 624	42	Daymon*			(SHO)		60	
ShunSin Technology (Zhong Shan) Limited ShunSin Technology (Zhong Shan)	ShunSin Technology Holdings Limited  Triple Win Technology (Shenzhen)	Subsidiary Subsidiary	Sales Sales	1,394,624 1,653,187	43 51	Payment term 45 days Payment	Note 1	Note 1		635,952 598,826	69 65	
Limited	Co., Ltd.	Subsidiary	Sales	1,033,187	31	term 45 days	note 1	note 1		390,620	03	
Shanghai Futaitong International Logistics Co., Ltd.	Jusda Supply Chain Management International Co., Ltd.	Subsidiary	Sales	114,122	14	Net 30 days	Note 1	Note 1		7,874	3	

Notes/acCounts receivable (payable)

terms Compared to third party
Transaction transactions

		- -								Percentage of	
Purchaser/seller	Counterparty	Relationship with the Counterparty	Purchases (sales)	Amount	Percentage of total purchases (sales)	Credit term	Unit price	Credit term	Balance	total notes/acCounts receivable (payable)	Footnote
Shanghai Futaitong International	Sharp Office Equipments (Changshu) Co.,	Affiliate	Sales	\$ 109,519	13	Payment	Note 1	Note 1	\$ 49,813	21	
Logistics Co., Ltd. Shanghai Futaitong International	Ltd. Wuxi Sharp Electronic Components Co.,	Affiliate	Sales	120,720	14	term 30 days Payment	Note 1	Note 1	27,732	11	
Logistics Co., Ltd. Ambit Microsystem (Shanghai) Co., Ltd.	Ltd. AMB Logistics Ltd.	Subsidiary	Sales	885,162	4	Payment	Note 1	Note 1	-	-	
Ambit Microsystem (Shanghai) Co., Ltd.	Amworld Microsystems (Shanghai) Ltd.	Subsidiary	Sales	266,544	1	term 60 days Payment term 90 days	Note 1	Note 1	-	-	
Ambit Microsystem (Shanghai) Co., Ltd.	Funing Precision Component Co., Ltd.	Subsidiary	Sales	1,758,536	7	Net 60 days			344,347	6	
Ambit Microsystem (Shanghai) Co., Ltd.	System Integration Electronics (Hangzhou) Co., Ltd.	Subsidiary	Sales	116,821	-	Net 60 days	Note 1	Note 1	114,974	2	
Ambit Microsystem (Shanghai) Co., Ltd.	Cloud Network Technology Singapore Pte. Ltd.	Subsidiary	Sales	3,632,768	15	Net 60 days	Note 1	Note 1	597,243	10	
Ambit Microsystem (Shanghai) Co., Ltd.	Fuyu Precision Component Co., Ltd.	Subsidiary	Sales	250,660	1	Net 90 days	Note 1	Note 1	248,002	4	
Ambit Microsystem (Shanghai) Co., Ltd.	Fuhong Precision Component (Bac Giang) Limited	Subsidiary	Sales	4,425,524	19	Net 60 days	Note 1	Note 1	552,496	9	
AMB Logistics Ltd.	Cloud Network Technology Singapore Pte. Ltd.	Subsidiary	Sales	904,378	100	Payment term 30 days	Note 1	Note 1	-	-	
Ingrasys Technology Co., Ltd.	Ingrasys Technology USA Inc.	Subsidiary	Sales	8,446,090	11	Payment term 90 days	Note 1	Note 1	5,452,290	20	
Ingrasys Technology Co., Ltd.	Hon-Ling Technology Co., Ltd.	Subsidiary	Sales	187,868	-	Payment term 60 days	Note 1	Note 1	-	-	
Ingrasys Technology Co., Ltd.	FoxConn European Manufacturing Services S.R.O.	Subsidiary	Sales	147,476	-	Payment term 90 days	Note 1	Note 1	-	-	
Ingrasys Technology Co., Ltd.	Hongfujin Precision Industry (Wuhan) Co., Ltd.	Subsidiary	Sales	957,268	1	Payment term 60 days	Note 1	Note 1	192,423	1	
Ingrasys Technology Co., Ltd.	FoxConn Technology (India) Private Limited	Subsidiary	Sales	1,462,920	2	Payment term 90 days	Note 1	Note 1	804,731	3	
Ingrasys Technology Co., Ltd.	FoxConn Technology CZ S.R.O.	Subsidiary	Sales	4,592,814	6	Payment term 90 days	Note 1	Note 1	1,872,545	7	
Ingrasys Technology Co., Ltd.	Hongfujin Precision Electronics (Tianjin) Co., Ltd.	Subsidiary	Sales	8,493,722	11	Payment term 90 days	Note 1	Note 1	1,345,304	5	
Ingrasys Technology Co., Ltd.	Nanning Fugui Precision Industrial Co., Ltd.	Subsidiary	Sales	141,547	-	Payment term 90 days	Note 1	Note 1	137,063	-	
Ingrasys Technology Co., Ltd.	Ingrasys (Singapore) Pte. Ltd.	Subsidiary	Sales	18,864,787	24	Payment term 90 days	Note 1	Note 1	11,248,457	41	
Ingrasys Technology Co., Ltd.	Ingrasys Technology Korea, Inc.	Subsidiary	Sales	647,653	1	Payment term 90 days	Note 1	Note 1	321,739	1	
Ingrasys Technology Co., Ltd.	Shenzhen Fugui Precision Industrial Co., Ltd.	Subsidiary	Sales	3,482,180	4	Payment term 30 days	Note 1	Note 1	242,272	1	
Ingrasys Technology Co., Ltd.	Cloud Network Technology Singapore Pte. Ltd.	Subsidiary	Sales	1,329,845	2	Payment term 60 days	Note 1	Note 1	297,627	1	
Ingrasys Technology Co., Ltd.	Yuzhang Precision Technology Japan Co., Ltd.	Subsidiary	Sales	1,773,675	2	Payment term 60 days	Note 1	Note 1	429,923	2	
Ingrasys Technology Co., Ltd.	Cloud Network Technology Kft.	Subsidiary	Sales	1,523,735	2	Payment term 45 days	Note 1	Note 1	239,756		
Ingrasys Technology Co., Ltd.	Cloud Network Technology USA Inc.	Subsidiary	Sales	1,040,441	1	Payment term 30 days	Note 1	Note 1	332,320	1	

Notes/acCounts receivable (payable)

terms Compared to third party
Transaction transactions

		;		114	isaction		- transc	CHOIIS		Trotes/accounts recei	ruore (pur uore)	
		Relationship with	Purchases		Percentage of total						Percentage of total notes/acCounts	
Purchaser/seller	Counterparty	the Counterparty	(sales)	Amount	purchases (sales)	Credit term	Unit price	Credit term		Balance	receivable (payable)	Footnote
Ingrasys Technology Co., Ltd.	AFE, Inc.	Subsidiary	Sales	\$ 500,119	1	Payment term 30 days	Note 1	Note 1	\$	-	-	
Ingrasys Technology Co., Ltd.	Boardtek Electronics Corporation	Affiliate	Purchases	138,092	-	Payment term 90 days	Note 1	Note 1	-	29,112	-	
Ingrasys Technology USA Inc.	eCMMS Precision Singapore Pte. Ltd.	Subsidiary	Sales	1,074,902	1	Payment term 90 days	Note 1	Note 1		167,769	1	
Ingrasys Technology USA Inc.	Ingrasys (Singapore) Pte. Ltd.	Subsidiary	Sales	131,782	-	Payment term 90 days	Note 1	Note 1		-	-	
Ingrasys Info-Tech Corp.	Hongfujin Precision Electronics (Tianjin) Co., Ltd.	Subsidiary	Sales	105,310	52	Payment term 90 days	Note 1	Note 1		-	-	
Jusda International Logistics (Taiwan) Co., Ltd.	Jusda International Limited	Subsidiary	Sales	253,864	53	Net 30 days	Note 1	Note 1		35,364	36	
Socle Technology Corp.	Socle Technology Corporation (Shanghai)	Subsidiary	Sales	114,169	5	Payment term 30 days	Note 1	Note 1		14,930	3	
Socle Technology Corp.	Fitipower Integrated Technology Inc.	Affiliate	Sales	1,405,974	59	Payment term 30 days	Note 1	Note 1		390,364	81	
Socle Technology Corp.	Sharp Corporation	Affiliate	Purchases	1,961,536	83	Payment term 30 days	Note 1	Note 1		-	-	
Hon-Ling Technology Co., Ltd.	Hongfujin Precision Electronics (Tianjin) Co., Ltd.	Subsidiary	Sales	2,332,876	48	Net 30 days	Note 1	Note 1		572,608	55	
Hon-Ling Technology Co., Ltd.	Mega Well Limited	Subsidiary	Sales	2,406,972	50	Net 30 days	Note 1	Note 1		464,833	44	
FoxConn Global Network Corporation	Asia Pacific TeleCom Co., Ltd.	Subsidiary	Sales	365,603	64	90 days after validation	Note 1	Note 1		166,736	36	
Shenzhen Fu Tai Hong Precision Industry Co., Ltd.	Chiun Mai Communication Systems, Inc.	Subsidiary	Sales	488,724	1	Payment term 90 days	Note 1	Note 1		78,663	1	
Shenzhen Fu Tai Hong Precision Industry Co., Ltd.	FIH (Hong Kong) Limited	Subsidiary	Sales	30,060,152	48	Net 120 days	Note 1	Note 1		3,382,609	28	
Shenzhen Fu Tai Hong Precision Industry Co., Ltd.	Hongfujin Precision Industry (Shenzhen) Co., Ltd.	Subsidiary	Sales	828,718	1	Payment term 45 days	Note 1	Note 1		343,038	3	
Shenzhen Fu Tai Hong Precision Industry Co., Ltd.	General Interface Solution Limited	Affiliate	Purchases	229,306	-	Payment term 60 days	Note 1	Note 1	-	71,948	-	
Shenzhen Fu Tai Hong Precision Industry Co., Ltd.	Garuda International Limited	Affiliate	Purchases	175,592	-	Payment term 90 days	Note 1	Note 1	-	79,843	( 1)	
Shenzhen Fu Tai Hong Precision Industry Co., Ltd.	Sharp (Taiwan) Electronics Corporation	Affiliate	Purchases	476,683	1	Net 60 days	Note 1	Note 1	-	3,310	-	
FIH Precision Componet (Beijing) Co., Ltd.	FIH (Hong Kong) Limited	Subsidiary	Sales	253,200	37	Payment term 30 days	Note 1	Note 1		60,848	13	
FIH Precision Componet (Beijing) Co., Ltd.	Futaihua Precision Electronics (Jiyuan) Co., Ltd.	Subsidiary	Sales	151,047	22	Payment term 30 days	Note 1	Note 1		61,721	14	
FIH Precision Componet (Beijing) Co., Ltd.	Hon Fujin Precision Industry (Taiyuan) Co., Ltd.	Affiliate	Sales	127,673	18	Payment term 90 days	Note 1	Note 1		130,811	29	
Futaijing Precision Electronics (Beijing) Co., Ltd.	FIH Precision Electronics (Lang Fang) Co., Ltd.	Subsidiary	Sales	760,901	77	Payment term 90 days	Note 1	Note 1		232,151	82	
Futaijing Precision Electronics (Beijing) Co., Ltd.	FIH (Hong Kong) Limited	Subsidiary	Sales	147,930	15	Payment term 60 days	Note 1	Note 1		20,457	7	
FIH Precision Electronics (Lang Fang)	Shenzhen Fu Tai Hong Precision Industry	Subsidiary	Sales	5,460,832	73	Payment	Note 1	Note 1		1,061,303	16	
Co., Ltd. FIH Precision Electronics (Lang Fang)	Co., Ltd. FIH (Hong Kong) Limited	Subsidiary	Sales	327,951	4	Payment	Note 1	Note 1		93,103	1	
Co., Ltd. FIH Precision Electronics (Lang Fang) Co., Ltd.	Fu Yu Precision Components (Kunshan) Co., Ltd.	Affiliate	Purchases	126,082	3	term 30 days Payment term 90 days	Note 1	Note 1	-	133,627	( 4)	

Notes/acCounts receivable (payable)

terms Compared to third part Transaction transactions

				1141	isaction		transa	ctions		Notes/accounts receiv	rable (payable)	
		Relationship with	Purchases		Percentage of total						Percentage of total notes/acCounts	
Purchaser/seller	Counterparty	the Counterparty	(sales)	Amount	purchases (sales)	Credit term	Unit price	Credit term		Balance	receivable (payable)	Footnote
FIH (Hong Kong) Limited	Shenzhen Fu Tai Hong Precision Industry Co., Ltd.	Subsidiary	Sales	\$ 1,000,600	1	Payment term 60 days	Note 1	Note 1	\$	620,959	2	
FIH (Hong Kong) Limited	Rising Stars Mobile India Private Limited	Subsidiary	Sales	294,260	-	Payment term 60 days	Note 1	Note 1		38,564	-	
FIH (Hong Kong) Limited	Ensky Technology Pte. Ltd.	Subsidiary	Sales	39,655,544	38	Payment term 90 days	Note 1	Note 1		19,094,358	64	
FIH (Hong Kong) Limited	Innolux Corporation	Other related party	Purchases	320,251	-	Payment term 60 days	Note 1	Note 1	-	97,834	-	
FIH (Hong Kong) Limited	Hon Fujin Precision Industry (Taiyuan) Co., Ltd.	Affiliate	Sales	139,785	-	Payment term 90 days	Note 1	Note 1		5,331	-	
FIH (Hong Kong) Limited	Pan-International Industrial Corp.	Affiliate	Purchases	729,313	1	Payment term 90 days	Note 1	Note 1	-	226,630	( 1)	
FIH (Hong Kong) Limited	Garuda International Limited	Affiliate	Purchases	221,567	-	Payment term 90 days	Note 1	Note 1	-	60,858	-	
FIH (Hong Kong) Limited	Sharp Corporation	Affiliate	Sales	23,049,173	22	Net 25 days	Note 1	Note 1		689,301	2	
FIH (Hong Kong) Limited	Sharp Corporation	Affiliate	Purchases	5,074,167	5	Net 30 days	Note 1	Note 1	-	311,518	( 1)	
FIH (Hong Kong) Limited	Yantai Xiaye Electrons Co., Ltd.	Affiliate	Sales	1,771,917	2	Payment term 60 days	Note 1	Note 1		1,707,756	6	
FIH (Hong Kong) Limited	Cheng Uei Precision Industry Co., Ltd.	Other related party	Purchases	190,674	-	Payment term 90 days	Note 1	Note 1	-	57,124	-	
Futaijing Precision Electrons (Yantai) Co., Ltd.	FIH (Hong Kong) Limited	Subsidiary	Sales	19,638,383	93	Payment term 30 days	Note 1	Note 1		3,517,741	82	
Futaijing Precision Electrons (Yantai) Co., Ltd.	Pan-International Industrial Corp.	Affiliate	Purchases	1,373,660	7	Payment term 60 days	Note 1	Note 1	-	4,954	-	
Futaijing Precision Electrons (Yantai) Co., Ltd.	Sharp Corporation	Affiliate	Purchases	1,311,615	7	Payment term 60 days	Note 1	Note 1	-	298,309	( 6)	
Futaijing Precision Electrons (Yantai) Co., Ltd.	Sharp Hong Kong Limited	Affiliate	Purchases	3,636,996	19	Net 60 days	Note 1	Note 1	-	1,236,631	( 24)	
Futaijing Precision Electrons (Yantai) Co., Ltd.	Sharp (Taiwan) Electronics Corporation	Affiliate	Purchases	1,466,009	8	Payment term 75 days	Note 1	Note 1	-	690,147	( 13)	
Futaijing Precision Electrons (Yantai) Co., Ltd.	Yantai Xiaye Electrons Co., Ltd.	Affiliate	Sales	1,371,777	7	Payment term 60 days	Note 1	Note 1		763,430	18	
Hengyang Futaihong Precision Industry Co., Ltd.	FIH (Hong Kong) Limited	Subsidiary	Sales	33,766,701	100	Payment term 120 days	Note 1	Note 1		9,520,066	100	
FoxConn (Far East) Limited	Oriental Dragon Holdings Limited	Subsidiary	Sales	141,840	25	Payment term 90 days	Note 1	Note 1		136,704	25	
FoxConn (Far East) Limited	Foxteq Holdings Inc.	Subsidiary	Sales	141,840	25	Payment term 90 days	Note 1	Note 1		136,704	25	
FoxConn (Far East) Limited	FoxConn (Far East) Holdings Limited	Subsidiary	Sales	141,840	25	Payment	Note 1	Note 1		136,704	25	
FoxConn (Far East) Limited	Best Behaviour Holdings Limited	Subsidiary	Sales	141,840	25	Payment	Note 1	Note 1		136,704	25	
Precision Technology Investments Pte.	Simply Smart Limited	Subsidiary	Sales	259,409	75	Payment	Note 1	Note 1		93,225	94	
LtdSingapore Best Behaviour Holdings Limited	Rich Dreams Network Technology Limited	Subsidiary	Sales	107,614	100	term 90 days Payment	Note 1	Note 1		-	-	
Carston Limited	FIH (Hong Kong) Limited	Subsidiary	Sales	110,058	10	term 120 days Net 90 days	Note 1	Note 1		-	-	
Carston Limited	Smart Top International Limited	Subsidiary	Sales	112,292	10	Net 30 days	Note 1	Note 1		108,226	29	
Canada Limitos	Shart Top International Elimited	Substituty	Daios	112,272	10	1100 50 days	1,010 1	1,010 1		100,220	2)	

Notes/acCounts receivable (payable)

terms Compared to third par
Transaction transactions

				11a	iisactioii		transa	ictions	 Notes/accounts receiv	vable (payable)	
										Percentage of	
		Relationship with	Purchases		Percentage of total					total notes/acCounts	
Purchaser/seller	Counterparty	the Counterparty	(sales)	Amount	purchases (sales)	Credit term	Unit price	Credit term	Balance	receivable (payable)	Footnote
Carston Limited	Best Leap Enterprises Limited	Subsidiary	Sales	\$ 484,776	45	Net 30 days	Note 1	Note 1	\$ 260,932	70	. ———
Hongfujin Precision Industry (Shenzhen)	Shenzhen Fu Tai Hong Precision Industry	Subsidiary	Sales	368,461	2	Net 90 days	Note 1	Note 1	284,537	4	
Co., Ltd.	Co., Ltd.	•		,		•			,		
Hongfujin Precision Industry (Shenzhen)	Carston Limited	Subsidiary	Sales	202,408	1	60 days	Note 1	Note 1	-	-	
Co., Ltd.						after validation					
Hongfujin Precision Industry (Shenzhen)	Fu Ding Precision Component (Shenzhen)	Subsidiary	Sales	773,418	5	Net 90 days	Note 1	Note 1	45,786	1	
Co., Ltd.	Co., Ltd.			240.454					00.700		
Hongfujin Precision Industry (Shenzhen)	Hongfujin Precision Industry (Wuhan)	Subsidiary	Sales	348,151	2	Net 90 days	Note 1	Note 1	82,523	I	
Co., Ltd. Hongfujin Precision Industry (Shenzhen)	Co., Ltd. Hongfujin Precision Electronics (Yantai)	Subsidiary	Sales	186,740	1	Net 90 days	Note 1	Note 1	135,674	2	
Co., Ltd.	Co., Ltd.	Substatary	Sales	160,740	1	Net 90 days	Note 1	Note 1	155,074	2	
Hongfujin Precision Industry (Shenzhen)	FoxConn Image & Printing Product Pte.	Subsidiary	Sales	4,979,908	31	Net 30 days	Note 1	Note 1	3,591,818	44	
Co., Ltd.	Ltd.	, , , , , , , , , , , , , , , , , , ,		, ,		,			-,,-		
Hongfujin Precision Industry (Shenzhen)	Futaihua Industrial (Shenzhen) Co., Ltd.	Subsidiary	Sales	421,584	3	Net 90 days	Note 1	Note 1	365,762	5	
Co., Ltd.											
Hongfujin Precision Industry (Shenzhen)	Hongfujin Precision Electrons (Hengyang)	Subsidiary	Sales	123,594	1	Payment	Note 1	Note 1	72,580	1	
Co., Ltd.	Co., Ltd. FalCon Precision Trading Pte. Ltd.	Cubaidiam	Colos	1 410 251	9	term 30 days	Note 1	Note 1	706 071	9	
Hongfujin Precision Industry (Shenzhen) Co., Ltd.	FaiCon Precision Trading Pie. Ltd.	Subsidiary	Sales	1,419,251	9	Net 60 days	Note 1	Note 1	706,971	9	
Hongfujin Precision Industry (Shenzhen)	Henan Yuzhan Precision Technology Co.,	Subsidiary	Sales	175,856	1	Payment	Note 1	Note 1	169,938	2	
Co., Ltd.	Ltd.	Substanty	Sares	1,0,000	•	term 90 days	11010 1	1,000 1	10,,,,,,	-	
Hongfujin Precision Industry (Shenzhen)	Ur Materials (ShenZhen) Co., Ltd.	Subsidiary	Sales	174,771	1	Net 90 days	Note 1	Note 1	162,195	2	
Co., Ltd.											
Hongfujin Precision Industry (Shenzhen)	Shenzhenshi Yuzhan Precision Technology	Subsidiary	Sales	583,691	4	Net 60 days	Note 1	Note 1	639,453	8	
Co., Ltd.	Co., Ltd.										
Hongfujin Precision Industry (Shenzhen)	Shenzhen Fugui Precision Industrial Co.,	Subsidiary	Sales	416,482	3	Net 90 days	Note 1	Note 1	210,730	3	
Co., Ltd.	Ltd.	A CC:1: - 4 -	C-1	200.700	2	N-4 20 d	NI-4- 1	NI-4- 1	201 220	2	
Hongfujin Precision Industry (Shenzhen) Co., Ltd.	Interface Optoelectronics (SZ) Co., Ltd	Affiliate	Sales	380,780	2	Net 30 days	Note 1	Note 1	201,320	2	
Hongfujin Precision Industry (Shenzhen)	Keenest Electronic Corp.	Affiliate	Sales	121,966	1	Net 90 days	Note 1	Note 1	66,949	1	
Co., Ltd.	Rechest Electronic Corp.	7 Hilliate	Baics	121,500	1	rece 50 days	Note 1	11010 1	00,747	1	
ShunSin Technology Holdings Limited	FoxConn InterConnect Technology	Subsidiary	Sales	408,260	14	Net 90 days	Note 1	Note 1	97,549	21	
	Limited	2,	2	,		- · · · · · · · · · · · · · · · · · · ·			,		
Fu Ding Precision Component	New Beyond Maximum Industrial	Subsidiary	Sales	8,493,513	2	Payment	Note 1	Note 1	5,625,625	3	
(Shenzhen) Co., Ltd.	Limited	•				term 60 days					
Fuding Electronic Technology	Fuxiang Precision Industrial (Kunshan) Co.,	Subsidiary	Sales	5,852,357	18	Payment	Note 1	Note 1	1,777,427	17	
(Jiashan) Co., Ltd.	Ltd.					term 90 days					
Fuding Electronic Technology	Hongfujin Precision Electronics (Chengdu)	Subsidiary	Sales	5,303,581	16	Payment	Note 1	Note 1	2,506,774	24	
(Jiashan) Co., Ltd.	Co., Ltd.					term 90 days					
Fuding Electronic Technology	Fuzhun Precision Tooling (Jiashan) Co.,	Subsidiary	Sales	1,097,908	3	Payment	Note 1	Note 1	241,883	2	
(Jiashan) Co., Ltd.	Ltd.					term 90 days					
Triple Win Technology (Shenzhen)	Best Ever Industries Limited	Subsidiary	Sales	51,143,145	72	Net 30 days	Note 1	Note 1	12,614,129	89	
Co., Ltd.				4 500 000					<b>5</b> 4.600		
Triple Win Technology (Shenzhen)	Triple Win Technology (JinCheng) Co., Ltd.	Subsidiary	Sales	1,523,308	2	Net 90 days	Note 1	Note 1	74,609	1	
Co., Ltd.		1.0011	ъ 1	2.052.005		N . 20 1	37 . 1	37 . 1			
Triple Win Technology (Shenzhen) Co., Ltd.	General Interface Solution Limited	Affiliate	Purchases	3,053,805	4	Net 30 days	Note 1	Note 1	-	-	
Co., Ltd.  Triple Win Technology (Shenzhen)	Garuda International Limited	Affiliate	Purchases	1,090,878	2	Net 90 days	Note 1	Note 1			
Co., Ltd.	Garuda International Emilied	Aiiiiate	Turchases	1,090,878	2	Net 90 days	Note 1	Note 1	-	-	
Kangzhun Electronic Technology	FoxConn Image & Printing Product Pte.	Subsidiary	Sales	529,392	47	Net 60 days	Note 1	Note 1	124,577	38	
(Kunshan) Co., Ltd.	Ltd.	Substituty	Saics	327,372	47	rice oo days	1.010 1	1,010 1	124,577	36	
Kangzhun Electronic Technology	EnnoConn (Suzhou) Technology Co., Ltd.	Affiliate	Sales	178,964	16	Payment	Note 1	Note 1	92,667	28	
(Kunshan) Co., Ltd.	, , , , , , , , , , , , , , , , , , ,					term 90 days			. ,		
						•					

#### Differences in transaction terms Compared to third party transactions

Notes/acCounts receivable (payable)

Transaction

				114	nsaction			ctions		1 votes, de Counts recer	usic (payusic)	
											Percentage of	
D 1 / 11		Relationship with	Purchases		Percentage of total						total notes/acCounts	<b>.</b>
Purchaser/seller	Counterparty	the Counterparty	(sales)	 Amount	purchases (sales)	Credit term	Unit price	Credit term		Balance	receivable (payable)	Footnote
Fuxiang Precision Industrial (Kunshan) Co., Ltd.	Fuding Electronic Technology (Jiashan) Co., Ltd.	Subsidiary	Sales	\$ 9,377,994	43	Payment term 90 days	Note 1	Note 1	\$	4,249,312	37	
Fuxiang Precision Industrial	Hongzhun Precision Tooling (Kunshan)	Subsidiary	Sales	210,334	1	Net 30 days	Note 1	Note 1		182,657	2	
(Kunshan) Co., Ltd.	Co., Ltd.	Subsidiary	Sales	210,334	1	Net 50 days	Note 1	Note 1		162,037	2	
Fuxiang Precision Industrial	Fusing International Inc. Pte. Ltd.	Subsidiary	Sales	343,687	2	Payment	Note 1	Note 1		124,991	1	
(Kunshan) Co., Ltd.			2	2.2,22.	_	term 90 days		- 1010		',,,,		
Fuxiang Precision Industrial	Hongfujin Precision Electronics (Chengdu)	Subsidiary	Sales	3,543,009	16	Payment	Note 1	Note 1		2,574,584	22	
(Kunshan) Co., Ltd.	Co., Ltd.	•				term 90 days						
Fuxiang Precision Industrial	Fuzhun Precision Tooling (Jiashan) Co.,	Subsidiary	Sales	184,436	1	Payment	Note 1	Note 1		103,116	1	
(Kunshan) Co., Ltd.	Ltd.					term 90 days						
Fuxiang Precision Industrial	Cloud Network Technology Singapore Pte.	Subsidiary	Sales	137,307	1	Net 90 days	Note 1	Note 1		61,717	1	
(Kunshan) Co., Ltd.	Ltd.			200.040		37 . 00 1	374			<b>55.000</b>		
Fuxiang Precision Industrial	Fu Yu Precision Components (Kunshan)	Affiliate	Sales	289,940	1	Net 90 days	Note 1	Note 1		75,032	I	
(Kunshan) Co., Ltd.	Co., Ltd.	C1: 4:	Sales	208,510	1	N-+ (0 1	NI-4- 1	N-4- 1		<i>(5.7</i> 10	1	
FoxConn (KunShan) Computer Connector Co., Ltd.	Hongzhaoda Integrated Innovative Service (Kunshan) Co., Ltd.	Subsidiary	Sales	208,310	1	Net 60 days	Note 1	Note 1		65,719	1	
FoxConn (KunShan) Computer	New Beyond Maximum Industrial Limited	Subsidiary	Sales	16,634,227	2	Payment	Note 1	Note 1		10,238,787	2	
Connector Co., Ltd.	New Beyond Maximum industrial Emined	Subsidiary	Saics	10,034,227	2	term 90 days	Note 1	Note 1		10,230,707	2	
FoxConn (KunShan) Computer	Fu Yu Precision Components (Kunshan)	Affiliate	Purchases	144,501	1	Payment	Note 1	Note 1	_	74,250	( 1)	
Connector Co., Ltd.	Co., Ltd.			,		term 90 days				, , , ,	,	
FoxConn (KunShan) Computer	FoxConn Technology Pte. Ltd.	Affiliate	Purchases	151,526	1	Payment	Note 1	Note 1	-	85,319	( 1)	
Connector Co., Ltd.						term 60 days						
FoxConn (KunShan) Computer	Garuda International Limited	Affiliate	Purchases	283,888	1	Net 90 days	Note 1	Note 1	-	148,810	( 3)	
Connector Co., Ltd.												
FoxConn Electronic Industrial	FoxConn (KunShan) Computer Connector	Subsidiary	Sales	5,111,969	3	Payment	Note 1	Note 1		1,707,586	3	
Development (Kunshan) Co., Ltd.	Co., Ltd.					term 30 days						
Competition Team Technologies	Best Behaviour Holdings Limited	Subsidiary	Sales	23,769,052	13	Payment	Note 1	Note 1		21,929,094	90	
Limited	D (D1 ' 1'')	0.1.11	6.1	5.060.602	2	term 90 days	N 1	N 1		4.077.250	20	
Competition Team Technologies Limited	Best Behaviour Limited	Subsidiary	Sales	5,060,603	3	Payment term 90 days	Note 1	Note 1		4,877,359	20	
Competition Team Technologies	Armadale Holdings Limited	Subsidiary	Sales	313,799	_	Payment	Note 1	Note 1		302,436	1	
Limited	Armadale Holdings Emilied	Subsidiary	Saics	313,777		term 90 days	Note 1	Note 1		302,430	1	
Hightech Electronics Components Inc.	FoxConn Image & Printing Product Pte.	Subsidiary	Sales	2,960,513	47	Payment	Note 1	Note 1		_	_	
	Ltd.	,		, , .		term 90 days						
Hightech Electronics Components Inc.	Honfujin Precision Electronics (Chongqing)	Subsidiary	Sales	286,785	5	Payment	Note 1	Note 1		-	-	
	Co., Ltd.					term 60 days						
Hightech Electronics Components Inc.	Fusing International Inc.	Subsidiary	Sales	631,805	10	Payment	Note 1	Note 1		25,610	100	
						term 60 days						
Hightech Electronics Components Inc.	Competition Team Ireland Limited	Subsidiary	Sales	2,306,326	36	Payment	Note 1	Note 1		-	-	
		a		4-0.45-		term 60 days	374					
Hightech Electronics Components Inc.	FoxConn Japan Co., Limited	Subsidiary	Sales	162,156	3	Payment	Note 1	Note 1		-	-	
						term 60 days						
Best Ever Industries Limited	Nanning Fugui Precision Industrial Co., Ltd.	Subsidiary	Sales	180,626	-	Net 60 days	Note 1	Note 1		70,290	1	
Best Ever Industries Limited	FoxConn Precision Electronics (Taiyuan)	Subsidiary	Sales	168,829	_	Net 60 days	Note 1	Note 1		54,488		
Best Evel industries Emilied	Co., Ltd.	Subsidiary	Sales	100,029	-	ivet oo days	Note 1	Note 1		34,400	-	
Best Leap Enterprises Limited	Best Behaviour Holdings Limited	Subsidiary	Sales	6,241,286	9	Payment	Note 1	Note 1		5,046,970	100	
• •	č	•				term 90 days						
Best Leap Enterprises Limited	Futaihua Industrial (Shenzhen) Co., Ltd.	Subsidiary	Sales	1,025,095	1	30 days	Note 1	Note 1		-	-	
						after validation						

# Differences in transaction

Notes/acCounts receivable (payable)

terms Compared to third party Transaction transactions

				1141	isaction		transa	ctions		Notes/accounts recer	able (payable)	
		Relationship with	Purchases		Percentage of total						Percentage of total notes/acCounts	
Purchaser/seller	Counterparty	the Counterparty	(sales)	 Amount	purchases (sales)	Credit term	Unit price	Credit term		Balance	receivable (payable)	Footnote
Yantaishi Fulitong International	Futaijing Precision Electrons (Yantai)	Subsidiary	Sales	\$ 108,540	9	Payment	Note 1	Note 1	\$	-	-	
Trading Co., Ltd.	Co., Ltd.					term 90 days						
Hongfutai Precision Electronics	Futaijing Precision Electrons (Yantai)	Subsidiary	Sales	112,451	-	Net 90 days	Note 1	Note 1		35,888	-	
(YanTai) Co., Ltd.	Co., Ltd.											
Hongfutai Precision Electronics	Hongfujin Precision Electronics (Yantai)	Subsidiary	Sales	17,450,502	44	Net 90 days	Note 1	Note 1		7,203,621	63	
(YanTai) Co., Ltd.	Co., Ltd.											
Hongfutai Precision Electronics	Yantai Fuhuada Precision Electronics	Subsidiary	Sales	225,552	1	Payment	Note 1	Note 1		3,479	-	
(YanTai) Co., Ltd.	Co., Ltd.					term 90 days						
Hongfutai Precision Electronics	Kunshan Fuchengke Precision Electronical	Subsidiary	Sales	425,195	1	Net 60 days	Note 1	Note 1		313,011	3	
(YanTai) Co., Ltd.	Co., Ltd.											
Hongfutai Precision Electronics	FoxConn Technology Pte. Ltd.	Affiliate	Purchases	174,695	-	Net 90 days	Note 1	Note 1		-	-	
(YanTai) Co., Ltd.												
Hongfutai Precision Electronics	FoxConn Technology Co., Ltd	Affiliate	Purchases	187,394	-	Net 90 days	Note 1	Note 1	-	7,112	-	
(YanTai) Co., Ltd.												
Hongfutai Precision Electronics	Pan-International Industrial Corp.	Affiliate	Purchases	1,075,079	3	90 days	Note 1	Note 1		-	-	
(YanTai) Co., Ltd.						after						
Hongfutai Precision Electronics	Fitipower Integrated Technology Inc.	Affiliate	Purchases	132,139	-	90 days	Note 1	Note 1		-	-	
(YanTai) Co., Ltd.					_	after						
Hongfutai Precision Electronics	Sharp Corporation	Affiliate	Purchases	1,144,299	3	Net 60 days	Note 1	Note 1	-	2,950	-	
(YanTai) Co., Ltd.	Y "		a 1	240.425						100.000		
Hongfutai Precision Electronics	Nanjing Sharp Electronics Co., Ltd.	Affiliate	Sales	249,425	1	Payment	Note 1	Note 1		128,822	1	
(YanTai) Co., Ltd.	W 'O E C	A CC:1: 4	D 1	121 642		term 90 days	NI . 1	NT 4 1		1 150		
Hongfutai Precision Electronics	Wuxi Sharp Electronic Components	Affiliate	Purchases	131,643	-	Net 30 days	Note 1	Note 1	-	1,150	-	
(YanTai) Co., Ltd.	Co., Ltd.	A CC:1: - 4 -	C-1	1 071 647	_	N-4 (0 1	NI-4- 1	NI-4- 1		(20.142	-	
Hongfutai Precision Electronics	Yantai Xiaye Electrons Co., Ltd.	Affiliate	Sales	1,871,647	5	Net 60 days	Note 1	Note 1		630,142	5	
(YanTai) Co., Ltd.												
Hongfutai Precision Electronics	Yantai Xiaye Electrons Co., Ltd.	Affiliate	Purchases	550,943	1	Net 60 days	Note 1	Note 1	-	630,142	( 5)	
(YanTai) Co., Ltd.												
eCMMS S.A. De C.V.	Ingrasys (Singapore) Pte. Ltd.	Subsidiary	Sales	138,405	5	Payment	Note 1	Note 1		_	_	
	8 m. J. C. 8 T	,				term 45 days						
eCMMS S.A. De C.V.	Cloud Network Technology Singapore	Subsidiary	Sales	2,715,497	95	Payment	Note 1	Note 1		660,902	100	
central but be c.v.	Pte. Ltd.	Buosidiary	Buies	2,713,177	,,,	term 45 days	11010 1	11010 1		000,702	100	
F 0		0.1.11	G 1	110 (12		•	37 . 1	NT . 1		05.007	11	
Futaijie Science & Technology	Hongfujin Precision Industry (Shenzhen)	Subsidiary	Sales	119,613	4	Net 90 days	Note 1	Note 1		95,007	11	
Development (Shenzhen) Co., Ltd.	Co., Ltd.											
Futaijie Science & Technology	Futaihua Industrial (Shenzhen) Co., Ltd.	Subsidiary	Sales	516,764	17	Net 90 days	Note 1	Note 1		189,879	22	
Development (Shenzhen) Co., Ltd.												
Futaijie Science & Technology	Futaihua Precision Electronics (Jiyuan)	Subsidiary	Sales	100,636	3	Net 60 days	Note 1	Note 1		46,075	5	
Development (Shenzhen) Co., Ltd.	Co., Ltd.	Buosialary	Saics	100,020		rior oo days	11010 1	1,010 1		10,075		
		0.1.11	G 1	105 550		N . 20 1	37 . 1	NT . 1		70.660	0	
Futaijie Science & Technology	Shenzhenshi Yuzhan Precision	Subsidiary	Sales	135,552	4	Net 30 days	Note 1	Note 1		70,660	8	
Development (Shenzhen) Co., Ltd.	Technology Co., Ltd.											
Futaijie Science & Technology	Avary Holding (Shenzhen) Co., Ltd.	Affiliate	Sales	168,347	5	Net 90 days	Note 1	Note 1		74,865	9	
Development (Shenzhen) Co., Ltd.												
FoxConn CZ S.R.O.	FoxConn European Manufacturing	Subsidiary	Sales	115,001	_	Payment	Note 1	Note 1		_	_	
	Services S.R.O.	,		- ,		term 45 days						
FoxConn CZ S.R.O.	FoxConn Technology CZ S.R.O.	Subsidiary	Sales	462,997	-	Payment	Note 1	Note 1		-	_	
		•		,		term 45 days						
FoxConn CZ S.R.O.	Cloud Network Technology	Subsidiary	Sales	2,263,723	2	Payment	Note 1	Note 1		446,349	2	
	Singapore Pte. Ltd.	•				term 45 days				,,,,,,,,,,,,,,,,,,,,,,,,,,,,,,,,,,,,,,,		
FoxConn CZ S.R.O.	Cloud Network Technology	Subsidiary	Sales	382,025	-	Payment	Note 1	Note 1		-	-	
	USA Inc.	•				term 45 days						
						•						

terms Compared to third party
Transaction transactions Notes/acCounts receivable (payable)

Percentage

		<del>-</del>								Percentage of	
		Relationship with	Purchases		Percentage of total					total notes/acCounts	
Purchaser/seller	Counterparty	the Counterparty	(sales)	Amount	purchases (sales)	Credit term	Unit price	Credit term	Balance	receivable (payable)	Footnote
Fujin Precision Industrial (Jincheng) Co., Ltd.	Hongfujin Precision Industry (Shenzhen) Co., Ltd.	Subsidiary	Sales	\$ 102,684	2	Payment term 90 days	Note 1	Note 1	\$ 10,250	1	
Fujin Precision Industrial (Jincheng) Co., Ltd.	Best Ever Industries Limited	Subsidiary	Sales	252,508	6	Payment term 90 days	Note 1	Note 1	-	-	
Fujin Precision Industrial (Jincheng) Co., Ltd.	Futaihua Industrial (Shenzhen) Co., Ltd.	Subsidiary	Sales	217,314	5	Payment term 90 days	Note 1	Note 1	1,708	-	
Fujin Precision Industrial (Jincheng) Co., Ltd.	Fast Victor Limited	Subsidiary	Sales	1,184,682	29	Payment term 90 days	Note 1	Note 1	87,804	10	
Fujin Precision Industrial (Jincheng) Co., Ltd.	Futaihua Precision Electronics (Jiyuan) Co., Ltd.	Subsidiary	Sales	290,775	7	Payment term 90 days	Note 1	Note 1	17,594	2	
Fujin Precision Industrial (Jincheng) Co., Ltd.	Henan Yuzhan Precision Technology Co., Ltd.	Subsidiary	Sales	268,181	6	Payment term 90 days	Note 1	Note 1	129,667	15	
Fujin Precision Industrial (Jincheng) Co., Ltd.	Jincheng Futaihua Precision Electronic Co., Ltd.	Subsidiary	Sales	374,492	9	Payment term 90 days	Note 1	Note 1	12,008	1	
Fujin Precision Industrial (Jincheng) Co., Ltd.	Shenzhenshi Yuzhan Precision Technology Co., Ltd.	Subsidiary	Sales	468,628	11	Payment term 90 days	Note 1	Note 1	405,347	48	
Hongzhun Precision Tooling (Kunshan) Co., Ltd.	Fuding Electronic Technology (Jiashan) Co., Ltd.	Subsidiary	Sales	771,141	27	Payment term 30 days	Note 1	Note 1	345,812	31	
Hongzhun Precision Tooling (Kunshan) Co., Ltd.	Fuxiang Precision Industrial (Kunshan) Co., Ltd.	Subsidiary	Sales	877,166	31	Net 90 days	Note 1	Note 1	331,372	29	
Hongzhun Precision Tooling (Kunshan) Co., Ltd.	FoxConn (KunShan) Computer Connector Co., Ltd.	Subsidiary	Sales	266,831	9	Net 90 days	Note 1	Note 1	65,026	6	
Hongzhun Precision Tooling (Kunshan) Co., Ltd.	FoxConn Electronic Industrial Development (Kunshan) Co., Ltd.	Subsidiary	Sales	143,951	5	Net 90 days	Note 1	Note 1	16,678	1	
Hongzhun Precision Tooling (Kunshan) Co., Ltd.	Fuzhun Precision Tooling (Jiashan) Co., Ltd.	Subsidiary	Sales	285,918	10	Payment term 60 days	Note 1	Note 1	168,420	15	
FoxConn EMS, Inc.	Profit New Limited	Subsidiary	Sales	131,535	51	Payment term 30 days	Note 1	Note 1	56,977	62	
NWE Technology IncUSA/CA	IPL International Limited	Subsidiary	Sales	222,695	84	Payment term 90 days	Note 1	Note 1	-	-	
PCE Technology Inc.	Carston Limited	Subsidiary	Sales	133,081	22	Payment term 30 days	Note 1	Note 1	-	-	
PCE Technology Inc.	Simply Smart Limited	Subsidiary	Sales	197,037	33	Payment term 30 days	Note 1	Note 1	80,920	79	
PCE Technology Inc.	Cloud Network Technology Singapore Pte. Ltd.	Subsidiary	Sales	185,245	31	Payment term 30 days	Note 1	Note 1	8,055	8	
NWEA LLC	Cloud Network Technology USA Inc.	Subsidiary	Sales	168,525	100	Payment term 90 days	Note 1	Note 1	-	-	
FoxConn Assembly LLC	Cloud Network Technology USA Inc.	Subsidiary	Sales	1,885,901	100	Net 30 days	Note 1	Note 1	613,458	92	
Shenzhen Fuhongjie Technology Service Co., Ltd.	FIH (Hong Kong) Limited	Subsidiary	Sales	393,082	51	Net 30 days	Note 1	Note 1	121,493		
Jizhun Precision Industry (Huizhou) Co., Ltd.	Shenzhen Intelligent Manufacturing Valley Industrial Internet Innovation Center Co., Ltd	Subsidiary	Sales	105,220	46	Net 30 days	Note 1	Note 1	-	-	
PCE Paragon Solutions (MexiCo) S.A. de C.V.	Ingrasys (Singapore) Pte. Ltd.	Subsidiary	Sales	1,823,783	84	Payment term 30 days	Note 1	Note 1	105,987	99	
PCE Paragon Solutions (MexiCo) S.A. de C.V.	Cloud Network Technology Singapore Pte. Ltd.	Subsidiary	Sales	345,506	16	Payment term 30 days	Note 1	Note 1	1,108	1	

Transaction transactions Notes/acCounts receivable (payable) Percentage of Relationship with total notes/acCounts Purchases Percentage of total Purchaser/seller the Counterparty Counterparty receivable (payable) Footnote (sales) purchases (sales) Credit term Unit price Credit term Balance Amount Shenzhen Fertile Plan International Shenzhen Fu Tai Hong Precision Subsidiary 196,387 Net 90 days 176,983 Sales \$ Note 1 Note 1 \$ 4 Logistics Co., Ltd. Industry Co., Ltd. Hengyang Futaihong Precision 2 Shenzhen Fertile Plan International Subsidiary 153,836 Net 120 days 100,808 Sales 2. Note 1 Note 1 Logistics Co., Ltd. Industry Co., Ltd. Shenzhen Fertile Plan International Guizhou Fuzhikang Electronic Subsidiary Sales 138,075 Net 45 days Note 1 Note 1 20.539 Logistics Co., Ltd. Co., Ltd. Shenzhen Fertile Plan International Hongfujin Precision Industry Subsidiary Sales 175,605 Net 90 days Note 1 Note 1 119,237 3 Logistics Co., Ltd. (Shenzhen) Co., Ltd. Shenzhen Fertile Plan International Hongfujin Precision Industry Subsidiary 231,688 104,461 2 Sales Net 90 days Note 1 Note 1 Logistics Co., Ltd. (Wuhan) Co., Ltd. Shenzhen Fertile Plan International Futaihua Industrial (Shenzhen) Co., Ltd. Subsidiary Sales 255,463 Net 90 days Note 1 Note 1 195,838 4 Logistics Co., Ltd. Honfujin Precision Electronics Subsidiary Shenzhen Fertile Plan International Sales 308,238 Net 90 days Note 1 Note 1 83,211 2 Logistics Co., Ltd. (Chongqing) Co., Ltd. Shenzhen Fertile Plan International Hongfujin Precision Electronics Subsidiary Sales 580,631 Net 60 days Note 1 Note 1 246,319 5 Logistics Co., Ltd. (Tianjin) Co., Ltd. Shenzhen Fertile Plan International Hongfujin Precision Electronics Subsidiary Sales 186,957 183,195 4 Payment Note 1 Note 1 Logistics Co., Ltd. (Chengdu) Co., Ltd. term 90 days 438,443 Net 90 days 130,812 3 Shenzhen Fertile Plan International Nanning Fugui Precision Industrial Subsidiary Sales Note 1 Note 1 Logistics Co., Ltd. Co., Ltd. 2 Shenzhen Fertile Plan International Hongfujin Precision Electronics Subsidiary Sales 105,432 Net 90 days Note 1 Note 1 70,781 Logistics Co., Ltd. (Zhenzhou) Co., Ltd. Shenzhen Fertile Plan International FoxConn Precision Electronics Subsidiary Sales 146,899 2. Net 90 days Note 1 Note 1 70,136 2 Logistics Co., Ltd. (Taiyuan) Co., Ltd. Jusda International Limited 12 Shenzhen Fertile Plan International Subsidiary Sales 772,591 Net 30 days Note 1 Note 1 564,427 Logistics Co., Ltd. Shenzhen Fertile Plan International Henan Yuzhan Precision Technology Subsidiary Sales 102,465 Payment Note 1 Note 1 68,673 2 Logistics Co., Ltd. Co., Ltd. term 90 days Shenzhen Fertile Plan International Shenzhenshi Yuzhan Precision Subsidiary 193,351 Net 60 days 175,106 4 Sales 3 Note 1 Note 1 Logistics Co., Ltd. Technology Co., Ltd. Shenzhen Fertile Plan International Shenzhen Fugui Precision Subsidiary Sales 218,761 Net 90 days Note 1 170,456 4 Note 1 Industrial Co., Ltd. Logistics Co., Ltd. Shenzhen Fertile Plan International 103,843 115,113 3 Beijing Topone Logistics Co., Ltd. Subsidiary Sales Net 90 days Note 1 Note 1 Logistics Co., Ltd. Shenzhen Fertile Plan International Interface Technology (ChengDu) Affiliate Sales 102.023 Net 30 days Note 1 Note 1 83.515 2 Logistics Co., Ltd. Co., Ltd. Fuzhun Precision Tooling (Huaian) FoxConn (KunShan) Computer Subsidiary 139,313 22 Sales Net 30 days Note 1 24,264 16 Note 1 Co., Ltd. Connector Co., Ltd. Fuyu Electronical Technology (Huaian) 403,810 67 Fuzhun Precision Tooling (Huaian) Subsidiary Sales 64 Net 30 days Note 1 Note 1 99,666 Co., Ltd. Co., Ltd. Fuyu Electronical Technology New Beyond Maximum Industrial Subsidiary Sales 8.821.575 2. Payment Note 1 Note 1 6.596.597 2 (Huaian) Co., Ltd. Limited term 30 days PCE Paragon Solutions (USA) Inc. Hongfujin Precision Electronics Subsidiary Sales 219,551 Payment Note 1 Note 1 (Tianjin) Co., Ltd. term 30 days PCE Paragon Solutions (USA) Inc. Profit New Limited Subsidiary Sales 599,415 Payment Note 1 Note 1 term 30 days Funing Precision Component FIH (Hong Kong) Limited Subsidiary 238,526 Sales Net 60 days Note 1 Note 1 Co., Ltd. Funing Precision Component Cloud Network Technology Subsidiary 13,365,847 99 Sales 64,705,866 Net 60 days Note 1 Note 1

Co., Ltd.

Singapore Pte. Ltd.

Notes/acCounts receivable (payable)

		-					-				Percentage of	
D 1 ( 1)		Relationship with	Purchases		Percentage of total						total notes/acCounts	<b>.</b>
Purchaser/seller	Counterparty	the Counterparty	(sales)	 Amount	purchases (sales)	Credit term	Unit price	Credit term		Balance	receivable (payable)	Footnote
FoxConn Baja California S.A. De C.V.	eCMMS Precision Singapore Pte. Ltd.	Subsidiary	Sales	\$ 2,908,722	100	Payment term 60 days	Note 1	Note 1	\$	634,138	100	
Hongfujin Precision Industry (Wuhan) Co., Ltd.	Hongfujin Precision Industry (Shenzhen) Co., Ltd.	Subsidiary	Sales	131,472	-	Net 90 days	Note 1	Note 1		48,152	-	
Hongfujin Precision Industry (Wuhan) Co., Ltd.	Top Step Enterprises Limited	Subsidiary	Sales	735,518	1	90 days after validation	Note 1	Note 1		561,103	4	
Hongfujin Precision Industry (Wuhan) Co., Ltd.	Futaihua Industrial (Shenzhen) Co., Ltd.	Subsidiary	Sales	103,446	-	Net 90 days	Note 1	Note 1		16,640	-	
(Wuhan) Co., Ltd.  Hongfujin Precision Industry (Wuhan) Co., Ltd.	Jin Ji Full Precision Machinery (Wuhan) Co., Ltd	Subsidiary	Sales	114,301	-	Net 30 days	Note 1	Note 1		52,452	-	
Hongfujin Precision Industry	Shenzhen Fugui Precision Industrial Co., Ltd.	Subsidiary	Sales	103,635	-	Net 90 days	Note 1	Note 1		-	-	
(Wuhan) Co., Ltd. Hongfujin Precision Industry	Wuhan Yuzhan Precision Technology	Subsidiary	Sales	309,211	-	Payment	Note 1	Note 1		294,608	2	
(Wuhan) Co., Ltd. Hongfujin Precision Industry	Co., Ltd. Innolux Corporation	Other related party	Purchases	100,740	-	term 90 days Net 90 days	Note 1	Note 1		-	-	
(Wuhan) Co., Ltd. Hongfujin Precision Industry	FoxConn Technology Pte. Ltd.	Affiliate	Purchases	365,439	-	Net 90 days	Note 1	Note 1		-	-	
(Wuhan) Co., Ltd. Hongfujin Precision Industry	FoxConn Technology Co., Ltd	Affiliate	Purchases	312,420	-	Payment	Note 1	Note 1		-	-	
(Wuhan) Co., Ltd. Hongfujin Precision Industry	Pan-International Industrial Corp.	Affiliate	Purchases	337,702	-	term 90 days 90 days	Note 1	Note 1		-	-	
(Wuhan) Co., Ltd. Hongfujin Precision Industry (Wuhan) Co., Ltd.	Garuda International Limited	Affiliate	Purchases	129,327	-	after validation 90 days after validation	Note 1	Note 1		-	-	
Hongfujin Precision Electronics (Yantai) Co., Ltd.	Futaijing Precision Electrons (Yantai) Co., Ltd.	Subsidiary	Sales	113,519	-	Payment term 90 days	Note 1	Note 1		17	-	
Hongfujin Precision Electronics (Yantai) Co., Ltd.	Hongfutai Precision Electronics (YanTai) Co., Ltd.	Subsidiary	Sales	1,540,595	1	Net 90 days	Note 1	Note 1		322,967	1	
Hongfujin Precision Electronics (Yantai) Co., Ltd.	Fuguikang Precision Electronics (Guizhou) Co., Ltd.	Subsidiary	Sales	330,055	-	Payment term 90 days	Note 1	Note 1		87,629	-	
Hongfujin Precision Electronics	Kunshan Fuchengke Precision	Subsidiary	Sales	183,547	-	Payment	Note 1	Note 1		109,723	-	
(Yantai) Co., Ltd. Hongfujin Precision Electronics	Electronical Co., Ltd. General Interface Solution Limited	Affiliate	Purchases	1,890,185	1	term 60 days Net 90 days	Note 1	Note 1		-	-	
(Yantai) Co., Ltd. Hongfujin Precision Electronics	Innolux Corporation	Other related party	Purchases	3,710,927	2	Net 90 days	Note 1	Note 1		-	-	
(Yantai) Co., Ltd. Hongfujin Precision Electronics	FoxConn Technology Co., Ltd	Affiliate	Sales	66,847,036	43	Payment	Note 1	Note 1		14,190,643	35	
(Yantai) Co., Ltd. Hongfujin Precision Electronics	FoxConn Technology Co., Ltd	Affiliate	Purchases	1,514,831	1	term 30 days Payment	Note 1	Note 1	-	14,190,643	( 35)	
(Yantai) Co., Ltd. Hongfujin Precision Electronics	Pan-International Industrial Corp.	Affiliate	Purchases	1,389,292	1	term 30 days 90 days	Note 1	Note 1		-	-	
(Yantai) Co., Ltd. Hongfujin Precision Electronics	Garuda International Limited	Affiliate	Purchases	785,210	1	after validation 90 days	Note 1	Note 1		-	-	
(Yantai) Co., Ltd. Hongfujin Precision Electronics	Sharp Corporation	Affiliate	Sales	1,821,816	1	after validation Payment	Note 1	Note 1		290,770	1	
(Yantai) Co., Ltd. Hongfujin Precision Electronics	Sharp Corporation	Affiliate	Purchases	100,261	_	term 60 days Payment	Note 1	Note 1	_	290,770	( 1)	
(Yantai) Co., Ltd.	• •					term 60 days				2,0,,,,0	1)	
Top Step Enterprises Limited	Hongfujin Precision Industry (Wuhan) Co., Ltd.	Subsidiary	Sales	156,850	21	Net 45 days	Note 1	Note 1		-	-	
FoxConn Technology CZ S.R.O.	Ingrasys Technology Co., Ltd.	Subsidiary	Sales	1,029,397	5	Payment term 45 days	Note 1	Note 1		-	-	

Notes/acCounts receivable (payable)

		-		1141	isaction		transa	ctions	Notes/accounts recei	valic (payable)	
		Relationship with	Purchases		Percentage of total					Percentage of total notes/acCounts	
Purchaser/seller	Counterparty	the Counterparty	(sales)	Amount	purchases (sales)	Credit term	Unit price	Credit term	Balance	receivable (payable)	Footnote
FoxConn Technology CZ S.R.O.	FoxConn CZ S.R.O.	Subsidiary	Sales	\$ 1,319,451	7	Payment term 45 days	Note 1	Note 1 \$	182,301	5	
FoxConn Technology CZ S.R.O.	Ingrasys (Singapore) Pte. Ltd.	Subsidiary	Sales	588,083	3	Payment term 45 days	Note 1	Note 1	252,030	7	
Global Services Solutions S.R.O.	FoxConn European Manufacturing Services S.R.O.	Subsidiary	Sales	490,460	81	Payment term 45 days	Note 1	Note 1	26,335	39	
Fugion Material Technology (Shenzhen) Co., Ltd.	Fu Ding Precision Component (Shenzhen) Co., Ltd.	Subsidiary	Sales	1,332,583	5	Net 90 days	Note 1	Note 1	14,010	4	
Fugion Material Technology (Shenzhen) Co., Ltd.	Fuyu Electronical Technology (Huaian) Co., Ltd.	Subsidiary	Sales	686,192	3	Net 90 days	Note 1	Note 1	64,784	16	
Fugion Material Technology (Shenzhen) Co., Ltd.	Fuding (Zhengzhou) Precision Industry Co., Ltd.	Subsidiary	Sales	466,335	2	Net 90 days	Note 1	Note 1	-	-	
Fugion Material Technology (Shenzhen) Co., Ltd.	Avary Holding (Shenzhen) Co., Ltd.	Affiliate	Sales	562,586	2	Net 90 days	Note 1	Note 1	12,914	3	
Fugion Material Technology (Shenzhen) Co., Ltd.	Fu Gang Electronics (Dong Guan) Co., Ltd.	Other related party	Sales	476,211	2	Net 14 days	Note 1	Note 1	-	-	
Huaian Fulitong Trading Co., Ltd.	Fu Ding Precision Component (Shenzhen) Co., Ltd.	Subsidiary	Sales	183,353	12	Net 60 days	Note 1	Note 1	23,213	3	
Huaian Fulitong Trading Co., Ltd.	TekCon Huizhou Electronics Co., Ltd.	Affiliate	Sales	255,905	16	Payment term 90 days	Note 1	Note 1	262,096	1	
FoxConn Image & Printing Product Pte. Ltd.	Sharp Manufacturing (Thailand) Co., Ltd.	Affiliate	Sales	211,380	-	Net 60 days	Note 1	Note 1	38,342	-	
FoxConn Image & Printing Product Pte. Ltd.	Sharp Manufacturing France S.A.	Affiliate	Sales	215,190	-	Net 60 days	Note 1	Note 1	17,071	-	
FoxConn Image & Printing Product Pte. Ltd.	Sharp Electronics Corporation	Affiliate	Sales	247,220	-	Net 60 days	Note 1	Note 1	64,849	-	
PCE Technology de Juarez S.A. de C.V.	eCMMS Precision Singapore Pte. Ltd.	Subsidiary	Sales	1,483,128	35	Net 30 days	Note 1	Note 1	263,792	29	
PCE Technology de Juarez S.A. de C.V.	Cloud Network Technology Singapore Pte. Ltd.	Subsidiary	Sales	2,716,007	65	Net 30 days	Note 1	Note 1	640,185	71	
Futaihua Industrial (Shenzhen) Co., Ltd.	Shenzhen Fu Tai Hong Precision Industry Co., Ltd.	Subsidiary	Sales	649,778	-	Payment term 90 days	Note 1	Note 1	199,036	-	
Futaihua Industrial (Shenzhen) Co., Ltd.	Hengyang Futaihong Precision Industry Co., Ltd.	Subsidiary	Sales	344,998	-	Net 120 days	Note 1	Note 1	211,236	-	
Futaihua Industrial (Shenzhen) Co., Ltd.	Hongfujin Precision Industry (Shenzhen) Co., Ltd.	Subsidiary	Sales	298,574	-	Payment term 90 days	Note 1	Note 1	160,667	-	
Futaihua Industrial (Shenzhen) Co., Ltd.	Fu Ding Precision Component (Shenzhen) Co., Ltd.	Subsidiary	Sales	789,894	-	Payment term 90 days	Note 1	Note 1	248,501	-	
Futaihua Industrial (Shenzhen) Co., Ltd.	Best Leap Enterprises Limited	Subsidiary	Sales	74,351,380	18	Payment term 90 days	Note 1	Note 1	14,613,414	8	
Futaihua Industrial (Shenzhen) Co., Ltd.	Hongfujin Precision Electronics (Yantai) Co., Ltd.	Subsidiary	Sales	120,941	-	Payment term 90 days	Note 1	Note 1	4,285	-	
Futaihua Industrial (Shenzhen) Co., Ltd.	FoxConn Image & Printing Product Pte. Ltd.	Subsidiary	Sales	317,067,631	75	Net 30 days	Note 1	Note 1	141,345,213	80	
Futaihua Industrial (Shenzhen) Co., Ltd.	Hongfujin Precision Electronics (Tianjin) Co., Ltd.	Subsidiary	Sales	107,165	-	Payment term 90 days	Note 1	Note 1	52,565	-	
Futaihua Industrial (Shenzhen) Co., Ltd.	Hongfujin Precision Electronics (Chengdu) Co., Ltd.	Subsidiary	Sales	2,971,562	1	Payment term 90 days	Note 1	Note 1	270,438	-	
Futaihua Industrial (Shenzhen) Co., Ltd.	FoxConn Precision Electronics (Taiyuan) Co., Ltd.	Subsidiary	Sales	437,762	-	Payment term 90 days	Note 1	Note 1	71,128	-	
Futaihua Industrial (Shenzhen) Co., Ltd.	Simply Smart Limited	Subsidiary	Sales	14,418,684	3	Net 60 days	Note 1	Note 1	10,093,819	6	

Notes/acCounts receivable (payable)

Futaihua Industrial (Shenzhen) Futaihua Precision Electronics Subsidiary Sales \$ 279,433 - Payment Note 1 Note 1 \$ 233,023	le (payable) Footnote  -  1
·	1
	1
Co., Ltd. (Jiyuan) Co., Ltd. term 90 days	I
Futaihua Industrial (Shenzhen) Shenzhenshi Yuzhan Precision Subsidiary Sales 4,220,074 1 Payment Note 1 Note 1 2,246,782  Co., Ltd. Technology Co., Ltd. term 90 days	
Futaihua Industrial (Shenzhen) Shenzhen Fugui Precision Subsidiary Sales 201,633 - Net 90 days Note 1 Note 1 29,847	_
Co., Ltd. Industrial Co., Ltd.	
Futaihua Industrial (Shenzhen) Shanxi Yuding Precision Subsidiary Sales 115,673 - Payment Note 1 Note 1 127,111	-
Co., Ltd. Technology Co., Ltd. term 90 days	
Futaihua Industrial (Shenzhen) Hongfu (Shenzhen) Equity Investment Subsidiary Sales 412,022 - Net 30 days Note 1 Note 1 444,169 Co., Ltd.	-
Futaihua Industrial (Shenzhen) G-Tech Optoelectronics Affiliate Sales 770,893 - Net 45 days Note 1 Note 1 147,680  Co., Ltd. Corporation	-
Futaihua Industrial (Shenzhen) General Interface Solution Limited Affiliate Purchases 279,643 - Payment Note 1 Note 1 -	-
Co., Ltd.	
Futaihua Industrial (Shenzhen) Hon Fujin Precision Industry Affiliate Purchases 110,195 - Payment Note 1 Note 1 - 40,230	-
Co., Ltd. (Taiyuan) Co., Ltd.	
Futaihua Industrial (Shenzhen) FoxConn Technology Pte. Ltd. Affiliate Purchases 739,168 - Payment Note 1 Note 1 - Co., Ltd. term 90 days	-
Futaihua Industrial (Shenzhen) NanJing Asiatek Inc. Affiliate Purchases 564,405 - Payment Note 1 Note 1 -	_
Co., Ltd. Turning Asiatek Inc. Affinate Turniases 504,405 - Taylineit Note 1 Note 1 Note 1	-
Futaihua Industrial (Shenzhen) Shenzhen Asiatek INC. Affiliate Purchases 457,360 - Payment Note 1 Note 1 - 6,166	-
Co., Ltd.	
Futaihua Industrial (Shenzhen) Garuda International Limited Affiliate Purchases 142,705 - Payment Note 1 Note 1 -	-
Co., Ltd. term 90 days	
Futaihua Industrial (Shenzhen) Nanjing Sharp Electronics Affiliate Sales 512,908 - Payment Note 1 Note 1 135,909 Co., Ltd. Co., Ltd. term 60 days	-
Honfujin Precision Electronics Hightech Electronics Subsidiary Sales 5,292,244 16 Payment Note 1 Note 1 -	-
(Chongqing) Co., Ltd. Components Inc.	
Honfujin Precision Electronics FoxConn Image & Printing Product Subsidiary Sales 6,726,989 20 Payment Note 1 Note 1 434,693  (Chongqing) Co., Ltd. Pte. Ltd. term 60 days	6
Honfujin Precision Electronics Fujun Precision Electronics Subsidiary Sales 3,773,314 11 Payment Note 1 Note 1 1,457,534	21
(Chongqing) Co., Ltd. (Chongqing) Co., Ltd.	21
Honfujin Precision Electronics Fusing International Inc. Subsidiary Sales 5,770,249 17 Net 60 days Note 1 Note 1 2,321,383	34
(Chongqing) Co., Ltd.	
Honfujin Precision Electronics Competition Team Ireland Limited Subsidiary Sales 10,090,281 30 Net 60 days Note 1 Note 1 1,972,090	29
(Chongqing) Co., Ltd.	
Honfujin Precision Electronics Simply Smart Limited Subsidiary Sales 262,875 1 Net 60 days Note 1 Note 1 103,010 (Chongqing) Co., Ltd.	2
Honfujin Precision Electronics Chongqing Hongteng Technology Subsidiary Sales 109,937 - Payment Note 1 Note 1 32,753 (Chongqing) Co., Ltd. Co., Ltd. term 90 days	-
Honfujin Precision Electronics FoxConn Japan Co., Limited Subsidiary Sales 328,515 1 Payment Note 1 Note 1 110,488	2
(Chongqing) Co., Ltd.	2
Honfujin Precision Electronics Innolux Corporation Other related party Purchases 718,227 2 Net 90 days Note 1 Note 1 - (Chongqing) Co., Ltd.	-
Honfujin Precision Electronics Pan-International Industrial Corp. Affiliate Purchases 158,257 - 90 days Note 1 Note 1 -	-
(Chongqing) Co., Ltd.	
validation	
Honfujin Precision Electronics Sharp Office Equipments (Changshu) Co., Affiliate Sales 144,991 - Payment Note 1 Note 1 37,571 (Chongqing) Co., Ltd. Ltd Payment Note 1 Note 1 Sales 144,991 - Payment Note 1 N	1

#### Differences in transaction terms Compared to third party transactions

Notes/acCounts receivable (payable)

Transaction

Percentage of Relationship with Purchases Percentage of total total notes/acCounts Purchaser/seller Counterparty the Counterparty receivable (payable) Footnote (sales) purchases (sales) Credit term Unit price Credit term Balance Amount FoxConn Precision Electronics Futaijing Precision Electrons Subsidiary 2,091,525 38 664,140 53 Sales \$ Payment Note 1 Note 1 \$ (YanTai) Co., Ltd. (Yantai) Co., Ltd. term 90 days FoxConn Precision Electronics Yantaishi Fulitong International Subsidiary Sales 967,538 18 Net 120 days 12,605 1 Note 1 Note 1 (YanTai) Co., Ltd. Trading Co., Ltd. FoxConn Precision Electronics Hongfutai Precision Electronics Subsidiary Sales 414,633 Net 90 days Note 1 Note 1 31.059 2 (YanTai) Co., Ltd. (YanTai) Co., Ltd. Hongfujin Precision Electronics FoxConn Precision Electronics Subsidiary Sales 736,295 13 Net 90 days Note 1 Note 1 177,485 14 (YanTai) Co., Ltd. (Yantai) Co., Ltd. 145,983 FoxConn Precision Electronics Hongfujin Precision Electronics Subsidiary Sales Net 60 days 76,829 6 Note 1 Note 1 (YanTai) Co., Ltd. (Tianjin) Co., Ltd. 5 FoxConn Precision Electronics YanTai Fuzhun Precision Affiliate Sales 346,069 Net 90 days Note 1 Note 1 60,883 (YanTai) Co., Ltd. Electronics Co., Ltd. Net 90 days FoxConn Precision Electronics YanTai Fuzhun Precision Affiliate Purchases 476,365 Note 1 Note 1 60.883 ( 5) (YanTai) Co., Ltd. Electronics Co., Ltd. Sharp Hong Kong Limited FoxConn Precision Electronics Affiliate Purchases 741,402 13 Net 60 days Note 1 Note 1 (YanTai) Co., Ltd. Hongfujin Precision Electronics Ingrasys Technology Co., Ltd. Subsidiary Sales 757,992 Net 90 days 140,597 Note 1 Note 1 (Tianjin) Co., Ltd. Hongfujin Precision Electronics Ingrasys Technology USA Inc. Subsidiary Sales 981,909 Payment Note 1 Note 1 425,001 1 (Tianjin) Co., Ltd. term 30 days Hongfujin Precision Electronics Profit New Limited Subsidiary Net 30 days 27,172,088 72 Sales 109,414,661 Note 1 Note 1 (Tianjin) Co., Ltd. Hongfujin Precision Electronics Ingrasys (Singapore) Pte. Ltd. Subsidiary 5,580,075 15 Sales 27,602,290 12 Net 90 days Note 1 Note 1 (Tianjin) Co., Ltd. Hongfujin Precision Electronics Cloud Network Technology Subsidiary 553,039 134,916 Sales Net 75 days Note 1 Note 1 (Tianjin) Co., Ltd. Singapore Pte. Ltd. Hongfujin Precision Electronics HighAim Technology Inc. Affiliate Purchases 228,335 Payment Note 1 Note 1 6.738 (Tianjin) Co., Ltd. term 30 days Hongfujin Precision Electronics Garuda International Limited Affiliate Purchases 286,577 Payment 11,121 Note 1 Note 1 (Tianjin) Co., Ltd. term 90 days Hongfujin Precision Electronics FalCon Precision Trading Limited Subsidiary Sales 167,333,752 24 Net 90 days Note 1 Note 1 (Chengdu) Co., Ltd. Hongfujin Precision Electronics Futaihua Industrial (Shenzhen) Subsidiary 512,003 Sales Payment 266,726 Note 1 Note 1 (Chengdu) Co., Ltd. Co., Ltd. term 90 days Hongfujin Precision Electronics 220,682,488 FalCon Precision Trading Pte. Ltd. Subsidiary Sales 523,291,141 75 Net 90 days Note 1 Note 1 98 (Chengdu) Co., Ltd. Hongfujin Precision Electronics General Interface Solution Limited Affiliate 1,534,251 60 days Purchases Note 1 Note 1 after validation (Chengdu) Co., Ltd. Hongfujin Precision Electronics Garuda International Limited Affiliate Purchases 1,332,703 Net 90 days Note 1 Note 1 (Chengdu) Co., Ltd. Hongfujin Precision Electronics Hangzhou Gengde Electronics Affiliate 555,802 62,341 Sales Payment Note 1 Note 1 (Chengdu) Co., Ltd. Co., Ltd. term 90 days Hongfujin Precision Electronics Cheng Uei Precision Industry Co., Ltd. Other related party 1,393,339 60 days Purchases Note 1 Note 1 (Chengdu) Co., Ltd. after validation

Notes/acCounts receivable (payable)

				1141	isaction		trailsa	ictions		Notes/accounts recer	vable (payable)	
	_	Relationship with	Purchases		Percentage of total						Percentage of total notes/acCounts	_
Purchaser/seller	Counterparty	the Counterparty	(sales)	 Amount	purchases (sales)	Credit term	Unit price	Credit term		Balance	receivable (payable)	Footnote
Futaihua Precision Electronics (Chengdu) Co., Ltd.	Hongfujin Precision Electronics (Chengdu) Co., Ltd.	Subsidiary	Sales	\$ 878,000	73	Net 90 days	Note 1	Note 1	\$	157,769	41	
Fuding (Zhengzhou) Precision Industry Co., Ltd.	FoxConn InterConnect Technology Limited	Subsidiary	Sales	2,412,452	2	Payment term 60 days	Note 1	Note 1		294,708	2	
Fuding (Zhengzhou) Precision Industry Co., Ltd.	Henan Yuzhan Precision Technology Co., Ltd.	Subsidiary	Sales	608,119	17	Payment term 90 days	Note 1	Note 1		209,482	1	
Fuding (Zhengzhou) Precision Industry Co., Ltd.	Fugion Material Technology (Shenzhen) Co., Ltd.	Subsidiary	Purchases	449,448	15	Payment term 60 days	Note 1	Note 1		-	-	
Fuding (Zhengzhou) Precision Industry Co., Ltd.	Henan Yuzhan Precision Technology Co., Ltd.	Subsidiary	Purchases	272,476	9	Payment term 90 days	Note 1	Note 1	-	92,227	( 1)	
Yantai Fuhuada Precision Electronics Co., Ltd.	Sharp Electronics Sales (China) Co., Ltd.	Affiliate	Sales	118,020	12	Net 60 days	Note 1	Note 1		4,671	1	
Yantai Fuhuada Precision Electronics Co., Ltd.	Nanjing Sharp Electronics Co., Ltd.	Affiliate	Sales	144,916	15	Payment term 90 days	Note 1	Note 1		15,068	3	
Yantai Fuhuada Precision Electronics Co., Ltd.	Nanjing Sharp Electronics Co., Ltd.	Affiliate	Purchases	344,376	35	Payment term 90 days	Note 1	Note 1	-	15,068	( 3)	
Yantai Fuhuada Precision Electronics Co., Ltd.	Sharp Universal Technology (Shenzhen) Co., Ltd.	Affiliate	Sales	300,478	30	Net 45 days	Note 1	Note 1		117,862	22	
AnPinDa Precision Industry (Huizhou) Co., Ltd.	Hongfujin Precision Electronics (Chengdu) Co., Ltd.	Subsidiary	Sales	1,357,520	42	Payment term 90 days	Note 1	Note 1		278,193	28	
AnPinDa Precision Industry (Huizhou) Co., Ltd.	Shenzhenshi Yuzhan Precision Technology Co., Ltd.	Subsidiary	Sales	189,894	6	Net 60 days	Note 1	Note 1		30,654	3	
AnPinDa Precision Industry (Huizhou) Co., Ltd.	Shenzhen Fugui Precision Industrial Co., Ltd.	Subsidiary	Sales	156,836	5	Net 30 days	Note 1	Note 1		43,102	4	
Jusda Supply Chain Management International Co., Ltd.	Hongfujin Precision Electronics (Chengdu) Co., Ltd.	Subsidiary	Sales	147,205	5	Payment term 90 days	Note 1	Note 1		97,691	9	
Jusda Supply Chain Management International Co., Ltd.	Jusda Energy Technology (Shanghai) Co., Ltd.	Subsidiary	Sales	132,529	5	Net 30 days	Note 1	Note 1		152,304	14	
Jusda Supply Chain Management International Co., Ltd.	Foshan Innolux Optoelectronics Ltd.	Other related party	Sales	690,450	25	Net 90 days	Note 1	Note 1		59,256	5	
Jusda Supply Chain Management International Co., Ltd.	Dynabook Technology (Hangzhou) Inc.	Affiliate	Sales	106,021	4	Payment term 60 days	Note 1	Note 1		20,102	2	
System Integration Electronics (Hangzhou) Co., Ltd.	Ambit Microsystem (Shanghai) Co., Ltd.	Subsidiary	Sales	100,893	-	Net 60 days	Note 1	Note 1		-	-	
System Integration Electronics (Hangzhou) Co., Ltd.	Nanning Fugui Precision Industrial Co., Ltd.	Subsidiary	Sales	221,354	-	Net 60 days	Note 1	Note 1		-	-	
System Integration Electronics (Hangzhou) Co., Ltd.	System Integration (Haining) Electronics Co., Ltd.	Subsidiary	Sales	8,879,485	19	Net 30 days	Note 1	Note 1		786,546	15	
Nanning Fugui Precision Industrial Co., Ltd.	Mega Well Limited	Subsidiary	Sales	65,936,963	43	Payment term 30 days	Note 1	Note 1		27,510,904	58	
Nanning Fugui Precision Industrial Co., Ltd.	Chongqing Fugui Electronics Co., Ltd.	Subsidiary	Sales	187,483	-	Net 60 days	Note 1	Note 1		-	-	
Nanning Fugui Precision Industrial Co., Ltd.	Fuhong Precision Component (Bac Giang) Limited	Subsidiary	Sales	140,082	-	Net 90 days	Note 1	Note 1		-	-	
Futaihua Precision Electronics (Zhenzhou) Co., Ltd.	Cloud Network Technology (Samoa) Limited	Subsidiary	Sales	1,485,756	3	Net 30 days	Note 1	Note 1		1,481,952	9	

Notes/acCounts receivable (payable)

Transaction terms Compared to third transactions

				110	iisaction			ctions		1 (otes, de counts recer	rubie (puyubie)	
		Relationship with	Purchases		Percentage of total						Percentage of total notes/acCounts	
Purchaser/seller	Counterparty	the Counterparty	(sales)	Amount	purchases (sales)	Credit term	Unit price	Credit term		Balance	receivable (payable)	Footnote
Futaihua Precision Electronics (Zhenzhou) Co., Ltd.	IPL International Limited	Subsidiary	Sales	\$ 48,931,696	97	Payment term 30 days	Note 1	Note 1	\$	14,280,151	87	
Futaihua Precision Electronics (Zhenzhou) Co., Ltd.	Hon Fujin Precision Industry (Taiyuan) Co., Ltd.	Affiliate	Purchases	575,544	26	Payment term 30 days	Note 1	Note 1	-	149,416	( 1)	
Futaihua Precision Electronics (Zhenzhou) Co., Ltd.	Fuzhun Precision (Hebi) Electronics Co., Ltd.	Affiliate	Purchases	261,138	12	Net 30 days	Note 1	Note 1	-	34,789	-	
Hongfujin Precision Electronics (Zhenzhou) Co., Ltd.	Competition Team Technologies Limited	Subsidiary	Sales	184,482,545	14	Payment term 90 days	Note 1	Note 1		-	-	
Hongfujin Precision Electronics (Zhenzhou) Co., Ltd.	Futaihua Industrial (Shenzhen) Co., Ltd.	Subsidiary	Sales	183,983	-	Payment term 90 days	Note 1	Note 1		-	-	
Hongfujin Precision Electronics (Zhenzhou) Co., Ltd.	FoxConn Precision Electronics (Taiyuan) Co., Ltd.	Subsidiary	Sales	20,301,687	2	Payment term 90 days	Note 1	Note 1		6,551,636	1	
Hongfujin Precision Electronics (Zhenzhou) Co., Ltd.	Henan Yuzhan Precision Technology Co., Ltd.	Subsidiary	Sales	114,146	-	Payment term 90 days	Note 1	Note 1		258,651	-	
Hongfujin Precision Electronics (Zhenzhou) Co., Ltd.	Hongfusheng Precision Electronics (Zhengzhou) Co., Ltd.	Subsidiary	Sales	280,080	-	Payment term 90 days	Note 1	Note 1		22,659	-	
Hongfujin Precision Electronics (Zhenzhou) Co., Ltd.	FoxConn Singapore Pte. Ltd.	Subsidiary	Sales	1,098,043,400	84	Payment term 90 days	Note 1	Note 1		519,791,184	98	
Hongfujin Precision Electronics (Zhenzhou) Co., Ltd.	FoxConn Brasil Industria e Comercio Ltda.	Subsidiary	Sales	5,038,796	-	Payment term 90 days	Note 1	Note 1		2,725,525	1	
Hongfujin Precision Electronics (Zhenzhou) Co., Ltd.	FoxConn Hon Hai Technology India Mega Development	Subsidiary	Sales	711,079	-	Payment term 90 days	Note 1	Note 1		391,530	-	
Hongfujin Precision Electronics (Zhenzhou) Co., Ltd.	Hon Fujin Precision Industry (Taiyuan) Co., Ltd.	Affiliate	Sales	1,041,853	-	Payment term 90 days	Note 1	Note 1		-	-	
Hongfujin Precision Electronics (Zhenzhou) Co., Ltd.	Garuda International Limited	Affiliate	Purchases	354,673	-	Payment term 90 days	Note 1	Note 1		-	-	
Profit New Limited	Ingrasys Technology Co., Ltd.	Subsidiary	Sales	33,299,605	27	Payment term 30 days	Note 1	Note 1		22,591,004	53	
Profit New Limited	Hongfujin Precision Electronics (Tianjin) Co., Ltd.	Subsidiary	Sales	34,734,597	28	Payment term 90 days	Note 1	Note 1		6,367,459	15	
Profit New Limited	Ingrasys (Singapore) Pte. Ltd.	Subsidiary	Sales	268,723	-	Payment term 90 days	Note 1	Note 1		-	-	
Profit New Limited	Cloud Network Technology Singapore Pte. Ltd.	Subsidiary	Sales	54,247,417	44	Payment term 30 days	Note 1	Note 1		13,498,983	32	
Profit New Limited	Cloud Network Technology USA Inc.	Subsidiary	Sales	546,708	-	Payment term 30 days	Note 1	Note 1		-	-	
Mega Well Limited	Nanning Fugui Precision Industrial Co., Ltd.	Subsidiary	Sales	117,116	-	Payment term 30 days	Note 1	Note 1		-	-	
Mega Well Limited	Cloud Network Technology Singapore Pte. Ltd.	Subsidiary	Sales	181,156,056	100	Payment term 30 days	Note 1	Note 1		73,605,543	100	
Mega Well Limited	Yuzhang Precision Technology Japan Co., Ltd.	Subsidiary	Sales	460,669	-	Payment term 30 days	Note 1	Note 1		-	-	
Fast Victor Limited	Best Behaviour Limited	Subsidiary	Sales	2,511,750	1	Net 90 days	Note 1	Note 1		-	-	
Fast Victor Limited	FoxConn Precision Electronics (Taiyuan) Co., Ltd.	Subsidiary	Sales	1,385,142	-	Net 60 days	Note 1	Note 1		381,171	-	

Notes/acCounts receivable (payable)

				1141	isaction		transa	ictions		Notes/accounts recer	vable (payable)	
		Relationship with	Purchases		Percentage of total						Percentage of total notes/acCounts	
Purchaser/seller	Counterparty	the Counterparty	(sales)	 Amount	purchases (sales)	Credit term	Unit price	Credit term		Balance	receivable (payable)	Footnote
Fast Victor Limited	Hon Fujin Precision Industry (Taiyuan) Co., Ltd.	Affiliate	Sales	\$ 16,622,953	5	Net 45 days	Note 1	Note 1	\$	4,250,224	3	
Fast Victor Limited	Hon Fujin Precision Industry (Taiyuan) Co., Ltd.	Affiliate	Purchases	1,385,142	-	Net 45 days	Note 1	Note 1	-	28,538	-	
Competition Team Ireland Limited	FoxConn European Manufacturing Services S.R.O.	Subsidiary	Sales	2,544,690	11	Net 45 days	Note 1	Note 1		480,559	11	
Competition Team Ireland Limited	Honfujin Precision Electronics (Chongqing) Co., Ltd.	Subsidiary	Sales	8,329,665	36	Net 10 days	Note 1	Note 1		549,645	12	
Competition Team Ireland Limited	Chongqing Jingmei Precision Electronic Co., Ltd.	Subsidiary	Sales	422,943	2	Net 60 days	Note 1	Note 1		132,868	3	
Competition Team Ireland Limited	Cloud Network Technology Singapore Pte. Ltd.	Subsidiary	Sales	154,243	1	Payment term 30 days	Note 1	Note 1		6,942	-	
Competition Team Ireland Limited	Innolux Corporation	Other related party	Purchases	301,101	1	Payment term 60 days	Note 1	Note 1		-	-	
WWW (Jin Cheng) Co., Ltd.	Beyond Maximum Industrial Limited	Subsidiary	Sales	219,844	22	Payment term 90 days	Note 1	Note 1		-	-	
WWW (Jin Cheng) Co., Ltd.	Triple Win Technology (JinCheng) Co., Ltd.	Subsidiary	Sales	113,704	11	Payment term 90 days	Note 1	Note 1		57,709	16	
Zhengzhou Jusda Logistics Co., Ltd.	Jusda International Limited	Subsidiary	Sales	113,896	19	Net 30 days	Note 1	Note 1		47,956	17	
Mexus Solutions Inc.	Simply Smart Limited	Subsidiary	Sales	116,236	20	Payment term 30 days	Note 1	Note 1		21,902	34	
Mexus Solutions Inc.	Big Innovation Holdings Limited	Subsidiary	Sales	276,513	47	Payment term 30 days	Note 1	Note 1		25,770	40	
FoxConn Precision Electronics (Taiyuan) Co., Ltd.	Hongfujin Precision Electronics (Zhenzhou) Co., Ltd.	Subsidiary	Sales	421,661	-	Payment term 90 days	Note 1	Note 1		1,818	-	
FoxConn Precision Electronics (Taiyuan) Co., Ltd.	Fast Victor Limited	Subsidiary	Sales	315,839,440	97	Net 90 days	Note 1	Note 1		139,233,430	99	
FoxConn Precision Electronics (Taiyuan) Co., Ltd.	FoxConn Brasil Industria e Comercio Ltda.	Subsidiary	Sales	4,693,347	1	Net 120 days	Note 1	Note 1		1,696,219	1	
FoxConn Precision Electronics (Taiyuan) Co., Ltd.	Hon Fujin Precision Industry (Taiyuan) Co., Ltd.	Affiliate	Purchases	16,674,797	5	Payment term 30 days	Note 1	Note 1	-	1,182	-	
FoxConn Precision Electronics (Taiyuan) Co., Ltd.	Garuda International Limited	Affiliate	Purchases	435,206	-	Net 90 days	Note 1	Note 1		-	-	
FoxConn Precision Electronics (Taiyuan) Co., Ltd.	Sharp Corporation	Affiliate	Purchases	551,106	-	Net 60 days	Note 1	Note 1		-	-	
Simply Smart Limited	FIH (Hong Kong) Limited	Subsidiary	Sales	402,309	2	Net 90 days	Note 1	Note 1		115,267	1	
Simply Smart Limited	FoxConn (Far East) Limited	Subsidiary	Sales	1,168,074	7	Net 60 days	Note 1	Note 1		415,071	4	
Simply Smart Limited	Futaihua Industrial (Shenzhen) Co., Ltd.	Subsidiary	Sales	14,854,391	89	Net 60 days	Note 1	Note 1		10,117,620	91	
Simply Smart Limited	Honfujin Precision Electronics (Chongqing) Co., Ltd.	Subsidiary	Sales	263,577	2	Net 60 days	Note 1	Note 1		69,521	1	
Scientific-Atlanta de MexiCo S. de R. L. de C. V.	Cloud Network Technology Singapore Pte. Ltd.	Subsidiary	Sales	2,250,032	100	Payment term 60 days	Note 1	Note 1		209,900	99	
Futaihua Precision Electronics (Jiyuan) Co., Ltd.	Fujin Precision Industrial (Jincheng) Co., Ltd.	Subsidiary	Sales	244,453	1	Payment term 90 days	Note 1	Note 1		-	-	
Futaihua Precision Electronics (Jiyuan) Co., Ltd.	Futaihua Precision Electronics (Zhenzhou) Co., Ltd.	Subsidiary	Sales	316,764	1	Payment term 90 days	Note 1	Note 1		-	-	

Notes/acCounts receivable (payable)

										Percentage of	
hin with	Dunahagaa			Damaanta aa af tatal						Č	
			Amount	•	Cradit term	Unit price	Cradit tarm		Ralanca		Footnote
	Sales	\$	1,391,231	purchases (sales)	Payment term 90 days	Note 1	Note 1	\$	106,765	-	T ootnote
diary	Sales		221,843	1	Payment term 90 days	Note 1	Note 1		129,167	1	
diary	Sales		5,108,659	12	Payment term 90 days	Note 1	Note 1		1,974,364	8	
diary	Sales		32,242,773	78	Payment term 90 days	Note 1	Note 1		20,456,185	86	
diary	Sales		1,428,093	3	Payment term 90 days	Note 1	Note 1		538,343	2	
diary	Sales		136,370	-	Payment term 90 days	Note 1	Note 1		-	-	
liate	Sales		191,833	-	Payment term 90 days	Note 1	Note 1		-	-	
liate	Purchases		361,277	1	Payment term 90 days	Note 1	Note 1	-	26,746	-	
liate	Purchases		213,526	1	Payment term 90 days	Note 1	Note 1	-	4,152	-	
diary	Sales		221,493	83	Payment term 90 days	Note 1	Note 1		213,473	83	
diary	Sales		636,390	22	Net 90 days	Note 1	Note 1		375,830	35	
diary	Sales		632,561	22	Net 90 days	Note 1	Note 1		61,961	6	
diary	Sales		106,051	4	30 days after validation	Note 1	Note 1		51,155	5	
diary	Sales		259,829	9	Payment term 90 days	Note 1	Note 1		102,127	10	
diary	Sales		1,111,666	38	Net 60 days	Note 1	Note 1		409,511	38	
diary	Sales		153,897	9	Net 60 days	Note 1	Note 1		24,716	8	
diary	Sales		116,304	-	Payment term 60 days	Note 1	Note 1		22,054	-	
diary	Sales		1,014,689	1	Payment term 90 days	Note 1	Note 1		103,116	-	
diary	Sales		2,145,629	2	Net 60 days	Note 1	Note 1		635,568	2	
diary	Sales		3,684,910	3	Net 60 days	Note 1	Note 1		730,866	2	
diary	Sales		192,502	-	Net 60 days	Note 1	Note 1		51,577	-	
diary	Sales		670,011	1	Payment term 30 days	Note 1	Note 1		68,681	-	
rii i i i i i i i i i i	ship with interparty idiary idiary idiary idiary idiary idiate idiate idiate idiary	idiary Sales	idiary Sales	Interparty         (sales)         Amount           idiary         Sales         1,391,231           idiary         Sales         221,843           idiary         Sales         5,108,659           idiary         Sales         32,242,773           idiary         Sales         1,428,093           idiary         Sales         191,833           idiate         Purchases         361,277           idiate         Purchases         213,526           idiary         Sales         221,493           idiary         Sales         636,390           idiary         Sales         632,561           idiary         Sales         106,051           idiary         Sales         1,111,666           idiary         Sales         1,53,897           idiary         Sales         1,014,689           idiary         Sales         1,014,689           idiary         Sales         3,684,910           idiary         Sales         192,502	Interparty         (sales)         Amount         purchases (sales)           idiary         Sales         \$ 1,391,231         3           idiary         Sales         221,843         1           idiary         Sales         5,108,659         12           idiary         Sales         32,242,773         78           idiary         Sales         1,428,093         3           idiary         Sales         191,833         -           idiate         Sales         191,833         -           idiate         Purchases         361,277         1           idiate         Purchases         213,526         1           idiary         Sales         221,493         83           idiary         Sales         636,390         22           idiary         Sales         632,561         22           idiary         Sales         106,051         4           idiary         Sales         1,111,666         38           idiary         Sales         153,897         9           idiary         Sales         1,014,689         1           idiary         Sales         1,014,689         1						Minimum   Mini

Notes/acCounts receivable (payable)

		-		1141	isaction		transa	CHOHS	 Notes/accounts receiv	vable (payable)	
		Relationship with	Purchases		Percentage of total					Percentage of total notes/acCounts	
Purchaser/seller	Counterparty	the Counterparty	(sales)	 Amount	purchases (sales)	Credit term	Unit price	Credit term	 Balance	receivable (payable)	Footnote
FoxConn InterConnect Technology Limited	Hongfujin Precision Industry (Wuhan) Co., Ltd.	Subsidiary	Sales	\$ 1,422,627	1	Payment term 90 days	Note 1	Note 1	\$ 272,898	1	
FoxConn InterConnect Technology Limited	Hongfujin Precision Electronics (Yantai) Co., Ltd.	Subsidiary	Sales	575,510	1	Payment term 90 days	Note 1	Note 1	130,073	-	
FoxConn InterConnect Technology Limited	Huaian Fulitong Trading Co., Ltd.	Subsidiary	Sales	1,432,342	1	Net 30 days	Note 1	Note 1	206,558	1	
FoxConn InterConnect Technology Limited	Futaihua Industrial (Shenzhen) Co., Ltd.	Subsidiary	Sales	287,240	-	Payment term 90 days	Note 1	Note 1	134,303	-	
FoxConn InterConnect Technology Limited	FoxConn Precision Electronics (YanTai) Co., Ltd.	Subsidiary	Sales	186,244	-	Payment term 90 days	Note 1	Note 1	58,719	-	
FoxConn InterConnect Technology Limited	Hongfujin Precision Electronics (Tianjin) Co., Ltd.	Subsidiary	Sales	1,524,185	1	Payment term 90 days	Note 1	Note 1	276,931	1	
FoxConn InterConnect Technology Limited	Hongfujin Precision Electronics (Chengdu) Co., Ltd.	Subsidiary	Sales	129,733	-	Payment term 60 days	Note 1	Note 1	66,481	-	
FoxConn InterConnect Technology Limited	Nanning Fugui Precision Industrial Co., Ltd.	Subsidiary	Sales	335,353	-	Payment term 90 days	Note 1	Note 1	69,159	-	
FoxConn InterConnect Technology Limited	Hongfujin Precision Electronics (Zhenzhou) Co., Ltd.	Subsidiary	Sales	254,702	-	Payment term 90 days	Note 1	Note 1	46,908	-	
FoxConn InterConnect Technology Limited	Hongzhaoda Integrated Innovative Service (Kunshan) Co., Ltd.	Subsidiary	Sales	457,896	-	Net 60 days	Note 1	Note 1	46,633	-	
FoxConn InterConnect Technology Limited	FoxConn InterConnect Technology Singapore Pte. Ltd.	Subsidiary	Sales	1,821,643	2	Net 60 days	Note 1	Note 1	299,185	1	
FoxConn InterConnect Technology Limited	New Beyond Maximum Industrial Limited	Subsidiary	Sales	8,505,436	8	Net 60 days	Note 1	Note 1	8,197,456	1	
FoxConn InterConnect Technology Limited	FIT Electronics, Inc.	Subsidiary	Sales	2,337,064	2	Net 60 days	Note 1	Note 1	1,710,879	5	
FoxConn InterConnect Technology Limited	New Wing InterConnect Technology (Bac Giang) Limited	Subsidiary	Sales	6,269,114	6	Net 90 days	Note 1	Note 1	2,029,156	6	
FoxConn InterConnect Technology Limited	Shenzhen Fugui Precision Industrial Co., Ltd.	Subsidiary	Sales	617,948	1	Net 60 days	Note 1	Note 1	141,638	-	
FoxConn InterConnect Technology Limited	Cloud Network Technology Singapore Pte. Ltd.	Subsidiary	Sales	521,966	-	Net 60 days	Note 1	Note 1	76,119	-	
FoxConn InterConnect Technology Limited	Belkin International, Inc.	Subsidiary	Sales	3,490,627	3	Net 90 days	Note 1	Note 1	2,062,051	6	
FoxConn InterConnect Technology Limited	Fuhong Precision Component (Bac Giang) Limited	Subsidiary	Sales	1,499,812	1	Payment term 90 days	Note 1	Note 1	50,378	-	
FoxConn InterConnect Technology Limited	FoxConn Brasil Industria e Comercio Ltda.	Subsidiary	Sales	173,825	-	Payment term 60 days	Note 1	Note 1	75,263	-	
FoxConn InterConnect Technology Limited	FoxConn Technology Pte. Ltd.	Affiliate	Purchases	122,939	-	Net 90 days	Note 1	Note 1	-	-	
FoxConn InterConnect Technology Limited	FoxConn Technology Co., Ltd	Affiliate	Sales	167,872	-	Payment term 90 days	Note 1	Note 1	26,461	-	
FoxConn InterConnect Technology Limited	Pan-International Industrial Corp.	Affiliate	Sales	1,581,393	1	Payment term 90 days	Note 1	Note 1	486,629	1	
FoxConn InterConnect Technology Limited	TekCon Electronics Corp.	Affiliate	Sales	328,979	-	Payment term 60 days	Note 1	Note 1	218,532	1	

Notes/acCounts receivable (payable)

		-			ransaction			tetrons.		Trotes, de Counts Teeer	(1-11) 11-11)	
		Relationship with	Purchases		Percentage of total						Percentage of total notes/acCounts	
Purchaser/seller	Counterparty	the Counterparty	(sales)	Amount	purchases (sales)	Credit term	Unit price	Credit term		Balance	receivable (payable)	Footnote
FoxConn InterConnect Technology Limited	New Ocean Precision Component (Jiangxi) Co., Ltd.	Affiliate	Sales	\$ 377,31		Payment term 90 days	Note 1	Note 1	\$	83,093	-	
FoxConn InterConnect Technology Limited	New Ocean Precision Component (Jiangxi) Co., Ltd.	Affiliate	Purchases	1,944,93	5 2	Payment term 90 days	Note 1	Note 1	-	426,296	( 1)	
FoxConn InterConnect Technology Limited	Avary Holding (Shenzhen) Co., Ltd.	Affiliate	Sales	948,49	7 1	Payment term 90 days	Note 1	Note 1		380,507	1	
FoxConn InterConnect Technology Limited	Hong Qi Sheng Precision Electronics (Qinhuangdao) Co., Ltd.	Affiliate	Sales	472,18	-	Payment term 90 days	Note 1	Note 1		-	-	
FoxConn InterConnect Technology Limited	Garuda International Limited	Affiliate	Purchases	199,76	-	Net 90 days	Note 1	Note 1		-	-	
FoxConn InterConnect Technology Limited	Cheng Uei Precision Industry Co., Ltd.	Affiliate	Sales	2,023,78	7 2	Payment term 60 days	Note 1	Note 1		544,617	2	
View Great Limited	FIH (Hong Kong) Limited	Subsidiary	Sales	106,71	2 32	Payment term 60 days	Note 1	Note 1		-	-	
1St Special Material International Holdings Limited	Lankao Yufu Precision Technology Co., Ltd.	Subsidiary	Sales	109,22	93	Payment term 90 days	Note 1	Note 1		6,304	57	
FIT Electronics, Inc.	New Beyond Maximum Industrial Limited	Subsidiary	Sales	722,62	4 1	Net 30 days	Note 1	Note 1		72,263	1	
Fuguikang Precision Electronics (Guizhou) Co., Ltd.	Guizhou Fuzhikang Electronic Co., Ltd.	Subsidiary	Sales	177,57	6	Net 45 days	Note 1	Note 1		4,922	1	
Fuguikang Precision Electronics (Guizhou) Co., Ltd.	Hongfujin Precision Electronics (Yantai) Co., Ltd.	Subsidiary	Sales	461,89	2 15	Payment term 90 days	Note 1	Note 1		72,893	14	
Fuguikang Precision Electronics (Guizhou) Co., Ltd.	Pan-International Industrial Corp.	Affiliate	Purchases	140,20	3 4	Payment term 90 days	Note 1	Note 1		-	-	
Jusda International Limited	Ingrasys Technology Co., Ltd.	Subsidiary	Sales	932,32	7	Net 60 days	Note 1	Note 1		274,872	9	
Jusda International Limited	Jusda Supply Chain Management International Co., Ltd.	Subsidiary	Sales	699,04	5	Net 180 days	Note 1	Note 1		183,778	6	
Jusda International Limited	Competition Team Ireland Limited	Subsidiary	Sales	236,24	3 2	Net 60 days	Note 1	Note 1		76,343	2	
Jusda International Limited	FoxConn InterConnect Technology Limited	Subsidiary	Sales	143,02	3 1	Net 60 days	Note 1	Note 1		19,752	1	
Jusda International Limited	Sharp Jusda Logistics Corp.	Subsidiary	Sales	2,643,94	5 20	Net 180 days	Note 1	Note 1		600,617	19	
Jusda International Limited	Cloud Network Technology Singapore Pte. Ltd.	Subsidiary	Sales	1,162,48	9	Net 60 days	Note 1	Note 1		273,493	9	
Jusda International Limited	Jusda Supply Chain Management Corporation	Subsidiary	Sales	168,12	5 1	Net 180 days	Note 1	Note 1		167,359	5	
Jusda International Limited	Fortunebay Technology Pte Ltd.	Subsidiary	Sales	101,26	2 1	Net 30 days	Note 1	Note 1		93,218	3	
Jusda International Limited	Innolux Corporation	Other related party	Sales	386,05	7 3	Net 90 days	Note 1	Note 1		121,422	4	
Big Innovation Holdings Limited	FalCon Precision Trading Limited	Subsidiary	Sales	195,12	67	Payment term 120 days	Note 1	Note 1		188,055	67	
Chongqing Hongteng Technology Co., Ltd.	FoxConn InterConnect Technology Limited	Subsidiary	Sales	873,70	2 3	Payment term 60 days	Note 1	Note 1		39,569	3	
Chongqing Jingmei Precision Electronic Co., Ltd.	Honfujin Precision Electronics (Chongqing) Co., Ltd.	Subsidiary	Sales	567,09	3 100	Net 90 days	Note 1	Note 1		67,913	100	
Kunshan Fuchengke Precision Electronical Co., Ltd.	Hongfujin Precision Electronics (Yantai) Co., Ltd.	Subsidiary	Sales	618,76	8	Payment term 60 days	Note 1	Note 1		543,116	24	

Notes/acCounts receivable (payable)

		-		1141	isaction			Ctions	 1 (otes, de Counts Teeer	ruote (payuote)	
										Percentage of	
		Relationship with	Purchases		Percentage of total					total notes/acCounts	
Purchaser/seller	Counterparty	the Counterparty	(sales)	Amount	purchases (sales)	Credit term	Unit price	Credit term	Balance	receivable (payable)	Footnote
Kunshan Fuchengke Precision Electronical Co., Ltd.	Wuxi Sharp Electronic Components Co., Ltd.	Affiliate	Sales	\$ 144,349	2	Payment term 90 days	Note 1	Note 1	\$ 77,813	3	
Fushirui Zhengzhou Precision Industry Co., Ltd.	Henan Yuzhan Precision Technology Co., Ltd.	Subsidiary	Sales	155,938	21	Net 180 days	Note 1	Note 1	173,432	29	
Fushirui Zhengzhou Precision Industry Co., Ltd.	Shenzhenshi Yuzhan Precision Technology Co., Ltd.	Subsidiary	Sales	257,187	35	Net 180 days	Note 1	Note 1	169,688	28	
Fushirui ChengDu Precision Industry Co., Ltd.	Shenzhenshi Yuzhan Precision Technology Co., Ltd.	Subsidiary	Sales	124,227	42	Net 60 days	Note 1	Note 1	38,834	20	
Hongfuzhun Precision Shenzhen Co., Ltd.	Futaihua Precision Electronics (Zhenzhou) Co., Ltd.	Subsidiary	Sales	167,352	7	Payment term 90 days	Note 1	Note 1	79,041	5	
Hongfuzhun Precision Shenzhen Co., Ltd.	Futaihua Precision Electronics (Jiyuan) Co., Ltd.	Subsidiary	Sales	121,264	5	30 days after validation	Note 1	Note 1	78,922	5	
Hongfuzhun Precision Shenzhen Co., Ltd.	Henan Yuzhan Precision Technology Co., Ltd.	Subsidiary	Sales	136,649	6	Payment term 90 days	Note 1	Note 1	42,079	3	
Hongfuzhun Precision Shenzhen Co., Ltd.	Shenzhenshi Yuzhan Precision Technology Co., Ltd.	Subsidiary	Sales	787,490	35	Net 60 days	Note 1	Note 1	449,833	31	
Hongfuzhun Precision Shenzhen Co., Ltd.	Shanxi Yuding Precision Technology Co., Ltd.	Subsidiary	Sales	105,189	5	Net 45 days	Note 1	Note 1	79,730	5	
Fumeng Electronical Technology (Heze) Co., Ltd.	FoxConn InterConnect Technology Limited	Subsidiary	Sales	542,433	3	Payment term 60 days	Note 1	Note 1	72,176	3	
eCMMS Precision Singapore Pte. Ltd.	Competition Team Technologies USA Inc.	Subsidiary	Sales	37,545,595	38	Payment term 75 days	Note 1	Note 1	9,899,413	42	
eCMMS Precision Singapore Pte. Ltd.	Competition Team Technologies MexiCo S.A. De C.V.	Subsidiary	Sales	336,041	-	Payment term 75 days	Note 1	Note 1	209,858	1	
eCMMS Precision Singapore Pte. Ltd.	Cloud Network Technology Singapore Pte. Ltd.	Subsidiary	Sales	8,060,341	8	Net 120 days	Note 1	Note 1	2,645,590	11	
eCMMS Precision Singapore Pte. Ltd.	Eson Precision Industry (Singapore) Pte. Ltd.	Affiliate	Purchases	1,604,574	2	Net 30 days	Note 1	Note 1	-	-	
eCMMS Precision Singapore Pte. Ltd.	Sharp Corporation MexiCo, S.A. de C.V.	Affiliate	Sales	453,881	-	Net 75 days	Note 1	Note 1	280,856	1	
eCMMS Precision Singapore Pte. Ltd.	Sharp Electronics Corporation	Affiliate	Sales	583,130	1	Payment term 40 days	Note 1	Note 1	40,389	-	
Chengdu Zhunren Technology Co., Ltd.	Hongfujin Precision Electronics (Chengdu) Co., Ltd.	Subsidiary	Sales	379,802	82	Payment term 90 days	Note 1	Note 1	141,006	92	
Jinchen Hongren Technology Co., Ltd.	Futaihua Precision Electronics (Jiyuan) Co., Ltd.	Subsidiary	Sales	101,850	7	Payment term 90 days	Note 1	Note 1	-	-	
Jinchen Hongren Technology Co., Ltd.	Shenzhenshi Yuzhan Precision Technology Co., Ltd.	Subsidiary	Sales	131,960	9	Payment term 90 days	Note 1	Note 1	-	-	
Jinchen Hongren Technology Co., Ltd.	Shanxi Yuding Precision Technology Co., Ltd.	Subsidiary	Sales	106,789	7	Payment term 90 days	Note 1	Note 1	-	-	
Jinchen Hongren Technology Co., Ltd.	Hebi Yuzhan Precision Technology Co., Ltd.	Subsidiary	Sales	148,773	10	Payment term 90 days	Note 1	Note 1	-	-	
Jinchen Hongren Technology Co., Ltd.	Shenzhen Jingjiang Yunchuang Technology Co., Ltd.	Subsidiary	Sales	450,741	31	Payment term 90 days	Note 1	Note 1	217,763	58	

Notes/acCounts receivable (payable)

					ansaction			actions	1 totels/ accounts recei	vacie (payacie)	
		D 1 2 12 24								Percentage of	
D / 11	Constant	Relationship with	Purchases		Percentage of total	G #			<b>5</b> .1	total notes/acCounts	Esstuate
Purchaser/seller	Counterparty	the Counterparty	(sales)	Amount	purchases (sales)	Credit term	Unit price	Credit term	Balance	receivable (payable)	Footnote
Jinchen Hongren Technology Co., Ltd.	Hon Fujin Precision Industry (Taiyuan) Co., Ltd.	Affiliate	Sales	\$ 100,262	7	Payment term 90 days	Note 1	Note 1	\$ -	-	
HongQing Precision machine Co., Ltd	Fushirui Zhengzhou Precision Industry Co., Ltd.	Subsidiary	Sales	103,105	37	Payment term 90 days	Note 1	Note 1	89,647	28	
New Wing InterConnect Technology (Bac Giang) Limited	FoxConn InterConnect Technology Limited	Subsidiary	Sales	29,290,191	3	Payment term 60 days	Note 1	Note 1	6,081,271	3	
New Wing InterConnect Technology (Bac Giang) Limited	Fuhong Precision Component (Bac Giang) Limited	Subsidiary	Sales	327,071	1	Net 45 days	Note 1	Note 1	43,739	1	
First Special Material (Shenzhen) Limited	LanKao Yude Environment Material Technology Inc.	Subsidiary	Sales	181,208	70	Net 360 days	Note 1	Note 1	117,518	72	
Jin Ji Full Precision Machinery (Wuhan) Co., Ltd	Futaihua Industrial (Shenzhen) Co., Ltd.	Subsidiary	Sales	397,282	66	Payment term 90 days	Note 1	Note 1	74,916	37	
Ingrasys (Singapore) Pte. Ltd.	Ingrasys Technology Co., Ltd.	Subsidiary	Sales	3,510,621	3	Net 90 days	Note 1	Note 1	1,485,383	5	
Ingrasys (Singapore) Pte. Ltd.	Ingrasys Technology USA Inc.	Subsidiary	Sales	71,618,500	60	Net 90 days	Note 1	Note 1	17,109,444	63	
Ingrasys (Singapore) Pte. Ltd.	FoxConn Technology CZ S.R.O.	Subsidiary	Sales	2,184,709	2	Payment term 45 days	Note 1	Note 1	731,547	3	
Ingrasys (Singapore) Pte. Ltd.	Ingrasys Technology Korea, Inc.	Subsidiary	Sales	1,363,982	1	Net 90 days	Note 1	Note 1	737,676	3	
Ingrasys (Singapore) Pte. Ltd.	Cloud Network Technology Singapore Pte. Ltd.	Subsidiary	Sales	795,338	1	Payment term 60 days	Note 1	Note 1	115,801	-	
Ingrasys (Singapore) Pte. Ltd.	Yuzhang Precision Technology Japan Co., Ltd.	Subsidiary	Sales	4,476,096	4	Payment term 60 days	Note 1	Note 1	1,158,614	4	
Ingrasys (Singapore) Pte. Ltd.	Cloud Network Technology Kft.	Subsidiary	Sales	2,027,269	2	Net 45 days	Note 1	Note 1	367,363	1	
Ingrasys (Singapore) Pte. Ltd.	FoxConn Brasil Industria e Comercio Ltda.	Subsidiary	Sales	664,801	1	Payment term 90 days	Note 1	Note 1	492,608	2	
FoxConn Industrial Internet Co., Ltd.	Shenzhenshi Yuzhan Precision Technology Co., Ltd.	Subsidiary	Sales	124,943	23	Payment term 90 days	Note 1	Note 1	112,443	36	
FoxConn OE Technologies Singapore Pte. Ltd.	FoxConn CZ S.R.O.	Subsidiary	Sales	221,506	2	Net 30 days	Note 1	Note 1	6,061	-	
FoxConn OE Technologies Singapore Pte. Ltd.	FoxConn OE Technologies Inc.	Subsidiary	Sales	876,973	8	Net 60 days	Note 1	Note 1	397,702	24	
FoxConn OE Technologies Singapore Pte. Ltd.	Cloud Network Technology Singapore Pte. Ltd.	Subsidiary	Sales	144,689	1	Net 30 days	Note 1	Note 1	15,962	1	
Hongfujin Precision Electronics (Guiyang) Co., Ltd.	Cloud Network Technology Singapore Pte. Ltd.	Subsidiary	Sales	2,404,947	97	Net 30, 60 days	Note 1	Note 1	494,758	99	
Henan Yuzhan Precision Technology Co., Ltd.	Futaihua Precision Electronics (Zhenzhou) Co., Ltd.	Subsidiary	Sales	869,714	1	Payment term 90 days	Note 1	Note 1	349,070	1	
Henan Yuzhan Precision Technology Co., Ltd.	Shenzhenshi Yuzhan Precision Technology Co., Ltd.	Subsidiary	Sales	3,923,625	4	Payment term 90 days	Note 1	Note 1	2,904,640	6	
Henan Yuzhan Precision Technology Co., Ltd.	Cloud Network Technology (Samoa) Limited	Subsidiary	Sales	1,150,495	1	Net 30 days	Note 1	Note 1	-	-	
Henan Yuzhan Precision Technology Co., Ltd.	IPL International Limited	Subsidiary	Sales	94,534,161	94	Net 30 days	Note 1	Note 1	45,515,377	93	
Henan Yuzhan Precision Technology Co., Ltd.	Fuzhun Precision (Hebi) Electronics Co., Ltd.	Affiliate	Purchases	262,372	3	Net 60 days	Note 1	Note 1	- 163,376	( 1)	

Notes/acCounts receivable (payable)

				1141	isaction		transa	etions		Notes/accounts rece	orvable (payable)	-
		Relationship with	Purchases		Percentage of total						Percentage of total notes/acCounts	
Purchaser/seller	Counterparty	the Counterparty	(sales)	Amount	purchases (sales)	Credit term	Unit price	Credit term		Balance	receivable (payable)	Footnote
Hongfusheng Precision Electronics (Zhengzhou) Co., Ltd.	FoxConn Precision Electronics (Taiyuan) Co., Ltd.	Subsidiary	Sales	\$ 100,121	10	Net 90 days	Note 1	Note 1	\$	6,100	3	
Ur Materials (ShenZhen) Co., Ltd.	Nanning Fugui Precision Industrial Co., Ltd.	Subsidiary	Sales	103,166	4	Net 90 days	Note 1	Note 1		67,999	9 11	
Jincheng Futaihua Precision Electronic Co., Ltd.	Shenzhen Fu Tai Hong Precision Industry Co., Ltd.	Subsidiary	Sales	234,853	1	Payment term 90 days	Note 1	Note 1		-	-	
Jincheng Futaihua Precision Electronic Co., Ltd.	Futaihua Precision Electronics (Zhenzhou) Co., Ltd.	Subsidiary	Sales	236,504	1	Payment term 90 days	Note 1	Note 1		226,71	1 2	
Jincheng Futaihua Precision Electronic Co., Ltd.	Futaihua Precision Electronics (Jiyuan) Co., Ltd.	Subsidiary	Sales	434,797	1	Payment term 90 days	Note 1	Note 1		-	-	
Jincheng Futaihua Precision Electronic Co., Ltd.	Cloud Network Technology (Samoa) Limited	Subsidiary	Sales	9,161,575	24	Payment term 90 days	Note 1	Note 1		1,862,634	4 14	
Jincheng Futaihua Precision Electronic Co., Ltd.	IPL International Limited	Subsidiary	Sales	28,118,853	72	Payment term 90 days	Note 1	Note 1		10,690,632	2 82	
Jincheng Futaihua Precision Electronic Co., Ltd.	Hon Fujin Precision Industry (Taiyuan) Co., Ltd.	Affiliate	Purchases	1,452,200	8	Payment term 90 days	Note 1	Note 1	-	353,71	7 ( 4)	
Lankao Yufu Precision Technology Co., Ltd.	Futaihua Precision Electronics (Jiyuan) Co., Ltd.	Subsidiary	Sales	128,665	2	Net 90 days	Note 1	Note 1		147,86	3 11	
Lankao Yufu Precision Technology Co., Ltd.	Henan Yuzhan Precision Technology Co., Ltd.	Subsidiary	Sales	1,527,617	25	Payment term 90 days	Note 1	Note 1		1,659	-	
Lankao Yufu Precision Technology Co., Ltd.	FoxConn Singapore Pte. Ltd.	Subsidiary	Sales	2,570,168	42	Net 60 days	Note 1	Note 1		1,088,832	2 78	
LanKao Yude Environment Material Technology Inc.	Henan Yuzhan Precision Technology Co., Ltd.	Subsidiary	Sales	175,823	13	Payment term 90 days	Note 1	Note 1		39,64	5 8	
LanKao Yude Environment Material Technology Inc.	Lankao Yufu Precision Technology Co., Ltd.	Subsidiary	Sales	304,471	22	Net 15 days	Note 1	Note 1		65,700	) 13	
LanKao Yude Environment Material Technology Inc.	Shenzhenshi Yuzhan Precision Technology Co., Ltd.	Subsidiary	Sales	230,061	16	Net 60 days	Note 1	Note 1		105,584	4 21	
Shenzhenshi Yuzhan Precision Technology Co., Ltd.	Shenzhen Fu Tai Hong Precision Industry Co., Ltd.	Subsidiary	Sales	1,032,767	-	Net 90 days	Note 1	Note 1		136,28	-	
Shenzhenshi Yuzhan Precision Technology Co., Ltd.	Fujin Precision Industrial (Jincheng) Co., Ltd.	Subsidiary	Sales	315,992	-	Net 90 days	Note 1	Note 1		363,14	-	
Shenzhenshi Yuzhan Precision Technology Co., Ltd.	Shenzhen Fertile Plan International Logistics Co., Ltd.	Subsidiary	Sales	346,655	-	Net 90 days	Note 1	Note 1		100,883	-	
Shenzhenshi Yuzhan Precision Technology Co., Ltd.	Futaihua Industrial (Shenzhen) Co., Ltd.	Subsidiary	Sales	187,800	-	Net 90 days	Note 1	Note 1		-	-	
Shenzhenshi Yuzhan Precision Technology Co., Ltd.	Futaihua Precision Electronics (Zhenzhou) Co., Ltd.	Subsidiary	Sales	1,614,666	1	Payment term 90 days	Note 1	Note 1		967,630	5 1	
Shenzhenshi Yuzhan Precision Technology Co., Ltd.	Futaihua Precision Electronics (Jiyuan) Co., Ltd.	Subsidiary	Sales	1,516,109	1	30 days after validation	Note 1	Note 1		1,636,082	2 1	
Shenzhenshi Yuzhan Precision Technology Co., Ltd.	Henan Yuzhan Precision Technology Co., Ltd.	Subsidiary	Sales	3,309,138	1	Payment term 90 days	Note 1	Note 1		1,931,98	5 1	
Shenzhenshi Yuzhan Precision Technology Co., Ltd.	Jincheng Futaihua Precision Electronic Co., Ltd.	Subsidiary	Sales	2,395,130	1	Net 30 days	Note 1	Note 1		1,970,100	1	

Notes/acCounts receivable (payable)

				1141	isaction		transa	ictions		Notes/accounts receive	vable (payable)	
	_	Relationship with	Purchases		Percentage of total						Percentage of total notes/acCounts	
Purchaser/seller	Counterparty	the Counterparty	(sales)	 Amount	purchases (sales)	Credit term	Unit price	Credit term		Balance	receivable (payable)	Footnote
Shenzhenshi Yuzhan Precision Technology Co., Ltd.	Lankao Yufu Precision Technology Co., Ltd.	Subsidiary	Sales	\$ 110,713	-	Net 15 days	Note 1	Note 1	\$	-	-	
Shenzhenshi Yuzhan Precision Technology Co., Ltd.	Cloud Network Technology (Samoa) Limited	Subsidiary	Sales	47,372,901	19	Payment term 30 days	Note 1	Note 1		31,829,797	19	
Shenzhenshi Yuzhan Precision Technology Co., Ltd.	Shanxi Yuding Precision Technology Co., Ltd.	Subsidiary	Sales	4,350,955	2	Net 30 days	Note 1	Note 1		3,760,637	2	
Shenzhenshi Yuzhan Precision Technology Co., Ltd.	IPL International Limited	Subsidiary	Sales	178,305,468	73	Payment term 30 days	Note 1	Note 1		118,138,817	72	
Shenzhenshi Yuzhan Precision Technology Co., Ltd.	Wuhan Yuzhan Precision Technology Co., Ltd.	Subsidiary	Sales	721,197	-	Payment term 90 days	Note 1	Note 1		827,149	1	
Shenzhenshi Yuzhan Precision Technology Co., Ltd.	Hebi Yuzhan Precision Technology Co., Ltd.	Subsidiary	Sales	861,458	-	Net 90 days	Note 1	Note 1		406,891	-	
Shenzhenshi Yuzhan Precision Technology Co., Ltd.	Hengyang Yuzhan Precision Technology Co., Ltd	Subsidiary	Sales	144,666	-	Net 30 days	Note 1	Note 1		166,252	-	
Shenzhenshi Yuzhan Precision Technology Co., Ltd.	Hon Fujin Precision Industry (Taiyuan) Co., Ltd.	Affiliate	Sales	986,234	-	Net 90 days	Note 1	Note 1		1,114,914	1	
Shenzhenshi Yuzhan Precision Technology Co., Ltd.	Hon Fujin Precision Industry (Taiyuan) Co., Ltd.	Affiliate	Purchases	120,049	-	Payment term 90 days	Note 1	Note 1	-	40,500	-	
Shenzhenshi Yuzhan Precision Technology Co., Ltd.	Fuzhun Precision (Hebi) Electronics Co., Ltd.	Affiliate	Sales	201,658	-	Net 90 days	Note 1	Note 1		-	-	
Shenzhenshi Yuzhan Precision Technology Co., Ltd.	FoxConn Technology Pte. Ltd.	Affiliate	Purchases	221,343	-	Payment term 90 days	Note 1	Note 1	-	67,974	-	
Shenzhenshi Yuzhan Precision Technology Co., Ltd.	Champ Tech Optical (FoShan) Corporation	Affiliate	Purchases	122,341	-	Payment term 90 days	Note 1	Note 1	-	52,719	-	
Fuzhun Precision Tooling (Jiashan) Co., Ltd.	Fuding Electronic Technology (Jiashan) Co., Ltd.	Subsidiary	Sales	3,856,620	100	Payment term 90 days	Note 1	Note 1		886,749	100	
Dong Guan Fu Yi Precision Industrial LTD	Nanning Fugui Precision Industrial Co., Ltd.	Subsidiary	Sales	117,647	100	Net 90 days	Note 1	Note 1		-	-	
Jusda Europe S.R.O.	FoxConn CZ S.R.O.	Subsidiary	Sales	187,906	19	Payment term 45 days	Note 1	Note 1		20,954	18	
Jusda Europe S.R.O.	FoxConn European Manufacturing Services S.R.O.	Subsidiary	Sales	201,088	20	Payment term 45 days	Note 1	Note 1		8,402	7	
Jusda Europe S.R.O.	FoxConn Technology CZ S.R.O.	Subsidiary	Sales	181,880	18	Payment term 45 days	Note 1	Note 1		29,641	26	
Nanjing Hongfusharp Precision Electronics Co., Ltd.	Nanjing Sharp Electronics Co., Ltd.	Affiliate	Sales	316,671	39	Payment term 60 days	Note 1	Note 1		211,918	93	
Sharp Jusda Logistics Corp.	Jusda Supply Chain Management Corporation	Subsidiary	Sales	282,798	1	Payment term 30 days	Note 1	Note 1		47,816	1	
Sharp Jusda Logistics Corp.	Sharp Jusda Logistics (Germany) Gmbh	Subsidiary	Sales	124,232	1	Payment term 30 days	Note 1	Note 1		46,048	1	
Sharp Jusda Logistics Corp.	Sharp Corporation	Affiliate	Sales	6,388,409	27	Payment term 30 days	Note 1	Note 1		811,274	25	
Sharp Jusda Logistics Corp.	Sharp Corporation	Affiliate	Purchases	11,734,220	50	Payment term 30 days	Note 1	Note 1	-	811,274		
Sharp Jusda Logistics Corp.	Sharp Energy Solutions Corporation	Affiliate	Sales	258,945	1	Payment term 30 days	Note 1	Note 1		38,252	1	

Notes/acCounts receivable (payable)

Transaction transactions terms Compared to third part

				110	isaction		transa	Ctions		Notes/accounts recei	vable (payable)	
		Relationship with	Purchases		Percentage of total						Percentage of total notes/acCounts	
Purchaser/seller	Counterparty	the Counterparty	(sales)	Amount	purchases (sales)	Credit term	Unit price	Credit term		Balance	receivable (payable)	Footnote
Sharp Jusda Logistics Corp.	Sharp Marketing Japan Corporation	Affiliate	Sales	\$ 1,956,921	8	Payment term 30 days	Note 1	Note 1	\$	329,563	10	
Sharp Jusda Logistics Corp.	Nanjing Sharp Electronics Co., Ltd.	Affiliate	Purchases	276,165	1	Payment term 60 days	Note 1	Note 1	-	38	-	
Sharp Jusda Logistics Corp.	Wuxi Sharp Electronic Components Co., Ltd.	Affiliate	Purchases	515,080	2	Payment term 60 days	Note 1	Note 1		-	-	
Sharp Jusda Logistics Corp.	Sharp Appliances (Thailand) Ltd.	Affiliate	Sales	155,203	1	Payment term 30 days	Note 1	Note 1		21,901	1	
Sharp Jusda Logistics Corp.	Sharp Middle East Free Zone Establishment	Affiliate	Sales	114,608	-	Payment term 30 days	Note 1	Note 1		10,883	-	
Sharp Jusda Logistics Corp.	Yantai Xiaye Electrons Co., Ltd.	Affiliate	Purchases	488,659	2	Payment term 60 days	Note 1	Note 1		-	-	
Sharp Jusda Logistics Corp.	Dynabook, Inc.	Affiliate	Sales	367,382	2	Payment term 30 days	Note 1	Note 1		64,858	2	
Jusda India Supply Chain Management Private Limited	Rising Stars Mobile India Private Limited	Subsidiary	Sales	136,944	28	Payment term 30 days	Note 1	Note 1		26,869	18	
Xingfox Energy Technology Co., Ltd.	FoxConn InterConnect Technology Limited	Subsidiary	Sales	115,500	99	Payment term 60 days	Note 1	Note 1		-	-	
Chongqing Fugui Electronics Co., Ltd.	Honfujin Precision Electronics (Chongqing) Co., Ltd.	Subsidiary	Sales	245,826	4	Net 90 days	Note 1	Note 1		-	-	
Chongqing Fugui Electronics Co., Ltd.	Nanning Fugui Precision Industrial Co., Ltd.	Subsidiary	Sales	259,403	4	Payment term 60 days	Note 1	Note 1		-	-	
Chongqing Fugui Electronics Co., Ltd.	Mega Well Limited	Subsidiary	Sales	6,017,310	90	Net 90 days	Note 1	Note 1		1,088,799	92	
Chongqing Fugui Electronics Co., Ltd.	Shenzhen Fugui Precision Industrial Co., Ltd.	Subsidiary	Sales	158,758	2	Net 60 days	Note 1	Note 1		-	-	
Chongqing Fugui Electronics Co., Ltd.	Garuda International Limited	Affiliate	Purchases	109,586	2	Net 90 days	Note 1	Note 1	-	40,622	( 4)	
Shenzhen Fugui Precision Industrial Co., Ltd.	Ingrasys Technology Co., Ltd.	Subsidiary	Sales	556,143	-	Net 90 days	Note 1	Note 1		-	-	
Shenzhen Fugui Precision Industrial Co., Ltd.	Hongfujin Precision Industry (Shenzhen) Co., Ltd.	Subsidiary	Sales	210,534	-	Net 90 days	Note 1	Note 1		-	-	
Shenzhen Fugui Precision Industrial Co., Ltd.	Hongfujin Precision Electronics (Tianjin) Co., Ltd.	Subsidiary	Sales	444,444	-	Net 60 days	Note 1	Note 1		251,207	-	
Shenzhen Fugui Precision Industrial Co., Ltd.	Nanning Fugui Precision Industrial Co., Ltd.	Subsidiary	Sales	2,042,749	2	Net 90 days	Note 1	Note 1		609,667	1	
Shenzhen Fugui Precision Industrial Co., Ltd.	Profit New Limited	Subsidiary	Sales	21,845,148	17	Net 90 days	Note 1	Note 1		9,454,498	17	
Shenzhen Fugui Precision Industrial Co., Ltd.	Mega Well Limited	Subsidiary	Sales	103,840,345	82	Net 90 days	Note 1	Note 1		45,579,915	81	
Shenzhen Fugui Precision Industrial Co., Ltd.	General Interface Solution Limited	Affiliate	Purchases	277,007	-	60 days after validation	Note 1	Note 1	-	39,715	-	
Shenzhen Fugui Precision Industrial Co., Ltd.	Innolux Corporation	Other related party	Purchases	324,518	-	Net 60 days	Note 1	Note 1	-	42,328	-	

Notes/acCounts receivable (payable)

Transaction terms Compared to third particles transactions

				114	isaction					1 (otes, de Counts recer	uore (pu) uore)	
		Relationship with	Purchases		Percentage of total						Percentage of total notes/acCounts	
Purchaser/seller	Counterparty	the Counterparty	(sales)	Amount	purchases (sales)	Credit term	Unit price	Credit term		Balance	receivable (payable)	Footnote
Shenzhen Fugui Precision Industrial Co., Ltd.	Sharp Appliances (Thailand) Ltd.	Affiliate	Purchases	\$ 216,350	-	90 days after validation	Note 1	Note 1	(\$	109,822)		
Shenzhen Fugui Precision Industrial Co., Ltd.	FoxConn Technology Co., Ltd	Affiliate	Purchases	113,907	-	Net 90 days	Note 1	Note 1	-	42,204	-	
Shenzhen Fugui Precision Industrial Co., Ltd.	Garuda International Limited	Affiliate	Purchases	443,503	-	Net 90 days	Note 1	Note 1	-	121,037	( 1)	
Shenzhen Fugui Precision Industrial Co., Ltd.	Cheng Uei Precision Industry Co., Ltd.	Other related party	Purchases	400,213	-	Net 90 days	Note 1	Note 1	-	222,849	( 1)	
Cloud Network Technology Singapore Pte. Ltd.	Ingrasys Technology Co., Ltd.	Subsidiary	Sales	221,053	-	Payment term 30 days	Note 1	Note 1		-	-	
Cloud Network Technology Singapore Pte. Ltd.	Ingrasys Technology USA Inc.	Subsidiary	Sales	1,586,541	-	Net 60 days	Note 1	Note 1		1,121,402	1	
Cloud Network Technology Singapore Pte. Ltd.	Hongfujin Precision Industry (Shenzhen) Co., Ltd.	Subsidiary	Sales	156,902	-	Net 60 days	Note 1	Note 1		-	-	
Cloud Network Technology Singapore Pte. Ltd.	FoxConn CZ S.R.O.	Subsidiary	Sales	18,782,585	2	Net 180 days	Note 1	Note 1		9,284,326	4	
Cloud Network Technology Singapore Pte. Ltd.	Funing Precision Component Co., Ltd.	Subsidiary	Sales	50,855,721	6	Net 90 days	Note 1	Note 1		6,319,921	3	
Cloud Network Technology Singapore Pte. Ltd.	Hongfujin Precision Electronics (Yantai) Co., Ltd.	Subsidiary	Sales	771,924	-	Net 60 days	Note 1	Note 1		288,234	-	
Cloud Network Technology Singapore Pte. Ltd.	FoxConn Technology CZ S.R.O.	Subsidiary	Sales	220,915	-	Net 45 days	Note 1	Note 1		-	-	
Cloud Network Technology Singapore Pte. Ltd.	Hongfujin Precision Electronics (Tianjin) Co., Ltd.	Subsidiary	Sales	56,695,905	6	Payment term 90 days	Note 1	Note 1		17,495,842	8	
Cloud Network Technology Singapore Pte. Ltd.	Nanning Fugui Precision Industrial Co., Ltd.	Subsidiary	Sales	8,768,911	1	Net 90 days	Note 1	Note 1		1,142,396	1	
Cloud Network Technology Singapore Pte. Ltd.	Mega Well Limited	Subsidiary	Sales	1,068,909	-	Payment term 30 days	Note 1	Note 1		182,472	-	
Cloud Network Technology Singapore Pte. Ltd.	Ingrasys (Singapore) Pte. Ltd.	Subsidiary	Sales	17,111,557	2	Net 90 days	Note 1	Note 1		9,469,308	5	
Cloud Network Technology Singapore Pte. Ltd.	Hongfujin Precision Electronics (Guiyang) Co., Ltd.	Subsidiary	Sales	799,778	-	Net 60 days	Note 1	Note 1		234,540	-	
Cloud Network Technology Singapore Pte. Ltd.	Chongqing Fugui Electronics Co., Ltd.	Subsidiary	Sales	184,064	-	Payment term 60 days	Note 1	Note 1		-	-	
Cloud Network Technology Singapore Pte. Ltd.	Shenzhen Fugui Precision Industrial Co., Ltd.	Subsidiary	Sales	7,499,140	1	Net 60 days	Note 1	Note 1		840,772	-	
Cloud Network Technology Singapore Pte. Ltd.	Cloud Network Technology Kft.	Subsidiary	Sales	445,796	-	Net 45 days	Note 1	Note 1		-	-	
Cloud Network Technology Singapore Pte. Ltd.	Cloud Network Technology USA Inc.	Subsidiary	Sales	41,162,884	5	Net 180 days	Note 1	Note 1		15,518,226	7	
Cloud Network Technology Singapore Pte. Ltd.	IPL International Limited	Subsidiary	Sales	564,226	-	Payment term 30 days	Note 1	Note 1		180,723	-	
Cloud Network Technology Singapore Pte. Ltd.	Fuyu Precision Component Co., Ltd.	Subsidiary	Sales	532,448	-	Payment term 90 days	Note 1	Note 1		513,167	-	

#### Differences in transaction terms Compared to third party transactions

				Т			terms Compare			N-4/C4		
				Trai	nsaction		transa	actions		Notes/acCounts receiv		•
		Relationship with	Purchases		Percentage of total						Percentage of total notes/acCounts	
Purchaser/seller	Counterparty	the Counterparty	(sales)	Amount	purchases (sales)	Credit term	Unit price	Credit term		Balance	receivable (payable)	Footnote
Cloud Network Technology Singapore Pte. Ltd.	Fuhong Precision Component (Bac Giang) Limited	Subsidiary	Sales	\$ 35,101,609	purchases (sales) 4	Payment term 90 days	Note 1	Note 1	\$	4,936,697	2	Toomote
Cloud Network Technology Singapore Pte. Ltd.	Fenix Industria de EletroniCos Ltda.	Subsidiary	Sales	230,110	-	Net 90 days	Note 1	Note 1		-	-	
Cloud Network Technology Singapore Pte. Ltd.	FoxConn MOEBG Industria De EletroniCos Ltda.	Subsidiary	Sales	428,288	-	Net 120 days	Note 1	Note 1		-	-	
Cloud Network Technology Singapore Pte. Ltd.	Cybertan Technology Inc.	Affiliate	Sales	108,852	-	Net 60 days	Note 1	Note 1		-	-	
Cloud Network Technology Singapore Pte. Ltd.	Cybertan Technology Inc.	Affiliate	Purchases	683,473	-	Net 75 days	Note 1	Note 1	-	70,587	-	
Cloud Network Technology Singapore Pte. Ltd.	FTC Technology Inc.	Affiliate	Purchases	146,969	-	Net 90 days	Note 1	Note 1	-	46,185	-	
Cloud Network Technology Singapore Pte. Ltd.	Garuda International Limited	Affiliate	Purchases	1,054,908	-	Net 90 days	Note 1	Note 1	-	217,901	-	
Cloud Network Technology Singapore Pte. Ltd.	Sharp Corporation	Affiliate	Sales	1,038,391	-	Payment term 60 days	Note 1	Note 1		154,134	-	
Cloud Network Technology Kft.	Ingrasys (Singapore) Pte. Ltd.	Subsidiary	Sales	1,221,272	2	Payment term 45 days	Note 1	Note 1		285,877	5	
Cloud Network Technology Kft.	Cloud Network Technology Singapore Pte. Ltd.	Subsidiary	Sales	7,350,517	14	Payment term 30 days	Note 1	Note 1		-	-	
Cloud Network Technology (Samoa) Limited	FoxConn Precision International Limited	Subsidiary	Sales	65,256,338	100	Net 30 days	Note 1	Note 1		36,937,393	100	
Shanxi Yuding Precision Technology Co., Ltd.	Jincheng Futaihua Precision Electronic Co., Ltd.	Subsidiary	Sales	4,132,716	12	Net 90 days	Note 1	Note 1		4,746,462	31	
Shanxi Yuding Precision Technology Co., Ltd.	Shenzhenshi Yuzhan Precision Technology Co., Ltd.	Subsidiary	Sales	313,029	1	Net 60 days	Note 1	Note 1		317,845	2	
Shanxi Yuding Precision Technology Co., Ltd.	Cloud Network Technology (Samoa) Limited	Subsidiary	Sales	631,151	2	Net 45 days	Note 1	Note 1		-	-	
Shanxi Yuding Precision Technology Co., Ltd.	IPL International Limited	Subsidiary	Sales	30,198,877	85	Net 45 days	Note 1	Note 1		9,880,211	65	
Shanxi Yuding Precision Technology Co., Ltd.	Hon Fujin Precision Industry (Taiyuan) Co., Ltd.	Affiliate	Sales	237,586	1	Net 90 days	Note 1	Note 1		121,636	1	
Shanxi Yuding Precision Technology Co., Ltd.	Hon Fujin Precision Industry (Taiyuan) Co., Ltd.	Affiliate	Purchases	8,912,696	39	Payment term 30 days	Note 1	Note 1	-	5,819,146	( 48)	
Shanxi Yuding Precision Technology Co., Ltd.	Fuzhun Precision (Hebi) Electronics Co., Ltd.	Affiliate	Purchases	234,368	1	Net 30 days	Note 1	Note 1	-	3,583	-	
Cloud Network Technology USA Inc.	FoxConn CZ S.R.O.	Subsidiary	Sales	845,274	1	Net 45 days	Note 1	Note 1		-	-	
Cloud Network Technology USA Inc.	Nanning Fugui Precision Industrial Co., Ltd.	Subsidiary	Sales	547,095	-	Payment term 90 days	Note 1	Note 1		-	-	
Cloud Network Technology USA Inc.	Shenzhen Fugui Precision Industrial Co., Ltd.	Subsidiary	Sales	294,603	-	Payment term 30 days	Note 1	Note 1		-	-	
Cloud Network Technology USA Inc.	Cloud Network Technology Singapore Pte. Ltd.	Subsidiary	Sales	6,952,065	5	Payment term 30 days	Note 1	Note 1		2,144,813	21	
Cloud Network Technology USA Inc.	NSG Technology Inc.	Subsidiary	Sales	191,416	-	Net 30 days	Note 1	Note 1		-	-	

Notes/acCounts receivable (payable)

		•			modetron		- trunst	tetrons	1 totes, de Counts recei	ruote (pu) uote)	
										Percentage of	
	-	Relationship with	Purchases		Percentage of total					total notes/acCounts	
Purchaser/seller	Counterparty	the Counterparty	(sales)	Amount	purchases (sales)	Credit term	Unit price	Credit term	Balance	receivable (payable)	Footnote
IPL International Limited	Futaihua Precision Electronics (Jiyuan) Co., Ltd.	Subsidiary	Sales	\$ 1,152,211	-	Payment term 30 days	Note 1	Note 1	\$ 369,154	-	
IPL International Limited	Henan Yuzhan Precision Technology Co., Ltd.	Subsidiary	Sales	1,698,941	-	Net 60 days	Note 1	Note 1	143,124	-	
IPL International Limited	Jincheng Futaihua Precision Electronic Co., Ltd.	Subsidiary	Sales	924,969	-	Net 45 days	Note 1	Note 1	205,568	-	
IPL International Limited	FoxConn Precision International Limited	Subsidiary	Sales	404,505,181	99	Payment term 30 days	Note 1	Note 1	168,862,290	99	
IPL International Limited	Shenzhenshi Yuzhan Precision Technology Co., Ltd.	Subsidiary	Sales	1,234,206	-	Net 45 days	Note 1	Note 1	189,749	-	
IPL International Limited	Shanxi Yuding Precision Technology Co., Ltd.	Subsidiary	Sales	531,621	-	Payment term 30 days	Note 1	Note 1	304,122	-	
Jusda Supply Chain Management Corporation	Jusda International Limited	Subsidiary	Sales	234,564	9	Payment term 30 days	Note 1	Note 1	127,242	24	
Jusda Supply Chain Management Corporation	Belkin International, Inc.	Subsidiary	Sales	214,584	8	Payment term 30 days	Note 1	Note 1	20,406	4	
Jusda Supply Chain Management Corporation	Sharp Devices (Europe) GmbH	Affiliate	Sales	298,870	12	Net 45 days	Note 1	Note 1	12,285	2	
Jusda Supply Chain Management Corporation	Sharp Electronics Corporation	Affiliate	Sales	262,718	10	Net 45 days	Note 1	Note 1	62,597	12	
Jusda Supply Chain Management Corporation	Dynabook Americas, Inc.	Affiliate	Sales	156,468	6	Payment term 15 days	Note 1	Note 1	8,894	2	
Jusda Supply Chain Management Corporation	Qolsys Inc.	Affiliate	Sales	167,493	7	Net 45 days	Note 1	Note 1	47,447	9	
Fu Sheng Optoelectronics Technology (Kunshan) Co., Ltd	FoxConn InterConnect Technology Limited	Subsidiary	Sales	431,326	3	Net 60 days	Note 1	Note 1	128,758	3	
AFE, Inc.	Cloud Network Technology Singapore Pte. Ltd.	Subsidiary	Sales	108,572	5	Net 30 days	Note 1	Note 1	59,557	39	
AFE, Inc.	FII USA Inc.	Subsidiary	Sales	1,787,695	85	Net 30 days	Note 1	Note 1	34,878	23	
Hon Fu Cheng Precision Electronics (Chengdu) Co., Ltd.	FalCon Precision Trading Limited	Subsidiary	Sales	4,019,253	6	Net 90 days	Note 1	Note 1	-	-	
Hon Fu Cheng Precision Electronics (Chengdu) Co., Ltd.	FalCon Precision Trading Pte. Ltd.	Subsidiary	Sales	61,709,371	94	Net 90 days	Note 1	Note 1	42,390,872	100	
Hon Fu Cheng Precision Electronics (Chengdu) Co., Ltd.	Garuda International Limited	Affiliate	Purchases	148,716	-	Net 90 days	Note 1	Note 1	-	-	
Fortunebay Technology Pte Ltd.	Ambit Microsystem (Shanghai) Co., Ltd.	Subsidiary	Sales	135,135	1	Net 45 days	Note 1	Note 1	76,653	2	
Fortunebay Technology Pte Ltd.	Ingrasys Technology Co., Ltd.	Subsidiary	Sales	100,455	1	Net 45 days	Note 1	Note 1	44,488	1	
Fortunebay Technology Pte Ltd.	FIH (Hong Kong) Limited	Subsidiary	Sales	1,899,647	12	Payment term 60 days	Note 1	Note 1	363,141	8	
Fortunebay Technology Pte Ltd.	Rising Stars Mobile India Private Limited	Subsidiary	Sales	406,958	3	Net 60 days	Note 1	Note 1	99,317	2	
Fortunebay Technology Pte Ltd.	FoxConn (KunShan) Computer Connector Co., Ltd.	Subsidiary	Sales	129,156	1	Net 45 days	Note 1	Note 1	22,310	-	
Fortunebay Technology Pte Ltd.	Hongfutai Precision Electronics (YanTai) Co., Ltd.	Subsidiary	Sales	153,252	1	Net 45 days	Note 1	Note 1	59,838	1	

#### Differences in transaction terms Compared to third party transactions

Notes/acCounts receivable (payable)

Transaction

Percentage of Relationship with Purchases Percentage of total total notes/acCounts Purchaser/seller Counterparty the Counterparty Footnote (sales) purchases (sales) Credit term Unit price Credit term receivable (payable) Amount Balance Fortunebay Technology Pte Ltd. Futaihua Industrial (Shenzhen) Subsidiary 1,294,043 Net 45 days 381,554 Sales Note 1 Note 1 \$ Co., Ltd. Fortunebay Technology Pte Ltd. Hongfujin Precision Electronics Subsidiary 116,274 Net 45 days 88,694 2 Sales Note 1 Note 1 (Tianjin) Co., Ltd. Hongfujin Precision Electronics Fortunebay Technology Pte Ltd. Subsidiary Sales 3,148,940 20 Net 45 days Note 1 629,555 14 Note 1 (Chengdu) Co., Ltd. Nanning Fugui Precision Fortunebay Technology Pte Ltd. Subsidiary Sales 172,758 Net 45 days Note 1 Note 1 110,580 2 Industrial Co., Ltd. Net 45 days 37 Fortunebay Technology Pte Ltd. Hongfujin Precision Electronics Subsidiary 4,997,556 32 1,675,658 Sales Note 1 Note 1 (Zhenzhou) Co., Ltd. FoxConn Precision Electronics 202,460 Fortunebay Technology Pte Ltd. Subsidiary Sales 1,030,443 Net 45 days Note 1 4 Note 1 (Taiyuan) Co., Ltd. Fortunebay Technology Pte Ltd. Shenzhen Fugui Precision Subsidiary Sales 225,867 Net 45 days Note 1 Note 1 101.013 2 Industrial Co., Ltd. Fortunebay Technology Pte Ltd. Cloud Network Technology Subsidiary Sales 391,687 Net 45 days Note 1 Note 1 249,350 Singapore Pte. Ltd. 2 Fortunebay Technology Pte Ltd. Interface Optoelectronics (SZ) Co., Ltd Affiliate Sales 212,959 Net 45 days 84,073 Note 1 Note 1 Wuhan Yuzhan Precision Technology Futaihua Precision Electronics Subsidiary 92 2,165,329 92 Sales 5,490,047 Net 90 days Note 1 Note 1 Co., Ltd. (Jiyuan) Co., Ltd. Wuhan Yuzhan Precision Technology Shanxi Yuding Precision Subsidiary Sales 208.949 Net 90 days Note 1 Note 1 Co., Ltd. Technology Co., Ltd. Wuhan Yuzhan Precision Technology IPL International Limited Subsidiary Sales 184,374 Net 90 days Note 1 Note 1 128,021 5 Co., Ltd. Wuhan Yuzhan Precision Technology Hon Fujin Precision Industry Affiliate Purchases 651,670 18 Net 90 days Note 1 Note 1 328,699 ( 34) Co., Ltd. (Taiyuan) Co., Ltd. Futaihua Precision Electronics 9 Hebi Yuzhan Precision Technology Subsidiary 493,506 190,681 Sales Payment Note 1 Note 1 (Zhenzhou) Co., Ltd. term 90 days Co., Ltd. Hebi Yuzhan Precision Technology Futaihua Precision Electronics Subsidiary 786,252 203,664 10 Sales Payment Note 1 Note 1 Co., Ltd. (Jiyuan) Co., Ltd. term 90 days Hebi Yuzhan Precision Technology Henan Yuzhan Precision Technology Subsidiary Sales 3,271,133 Payment Note 1 Note 1 1,010,625 50 Co., Ltd. Co., Ltd. term 90 days 10 Jincheng Futaihua Precision Subsidiary 544,421 Note 1 213,161 Hebi Yuzhan Precision Technology Sales Payment Note 1 Co., Ltd. Electronic Co., Ltd. term 90 days Hebi Yuzhan Precision Technology Shenzhenshi Yuzhan Precision Subsidiary Sales 184,354 Payment Note 1 140,397 7 Note 1 Co., Ltd. Technology Co., Ltd. term 90 days Hebi Yuzhan Precision Technology Hon Fuiin Precision Industry Affiliate Sales 389,446 Payment Note 1 Note 1 122,028 Co., Ltd. (Taiyuan) Co., Ltd. term 90 days Hon Fujin Precision Industry 23 Hebi Yuzhan Precision Technology Affiliate Purchases 196,525 Payment Note 1 Note 1 42,580 ( 8) term 90 days Co., Ltd. (Taiyuan) Co., Ltd. 20 Fuzhun Precision (Hebi) Electronics Affiliate 148,980 ( 27) Hebi Yuzhan Precision Technology Purchases 167,875 Payment Note 1 Note 1 Co., Ltd. Co., Ltd. term 90 days Shenzhen Jingjiang Yunchuang Shenzhen Fu Tai Hong Precision Subsidiary Net 90 days 117,742 11 Sales 295,730 Note 1 Note 1 Technology Co., Ltd. Industry Co., Ltd. Shenzhen Jingjiang Yunchuang FIH Precision Electronics Subsidiary 113,948 Net 90 days Sales Note 1 Note 1

Technology Co., Ltd.

(Lang Fang) Co., Ltd.

#### Differences in transaction terms Compared to third party transactions

Notes/acCounts receivable (payable)

Transaction

Percentage of Relationship with Purchases Percentage of total total notes/acCounts Purchaser/seller Counterparty the Counterparty (sales) purchases (sales) Credit term Unit price Credit term Balance receivable (payable) Footnote Amount Shenzhen Jingjiang Yunchuang Futaihua Industrial (Shenzhen) Subsidiary 242,946 Net 90 days Sales \$ Note 1 Note 1 \$ Technology Co., Ltd. Co., Ltd. Shenzhen Jingjiang Yunchuang Futaihua Precision Electronics Subsidiary Sales 241,117 Net 30 days Note 1 Note 1 Technology Co., Ltd. (Jiyuan) Co., Ltd. Jinchen Hongren Technology Co., Ltd. 183,370 Shenzhen Jingjiang Yunchuang Subsidiary Sales 256,766 Payment Note 1 Note 1 18 Technology Co., Ltd. term 90 days Henan Yuzhan Precision Technology Shenzhen Jingjiang Yunchuang Subsidiary Sales 187,079 Payment Note 1 Note 1 Technology Co., Ltd. Co., Ltd. term 90 days Shenzhen Jingjiang Yunchuang Shenzhenshi Yuzhan Precision Subsidiary 500,057 15 Net 60 days Sales Note 1 Note 1 Technology Co., Ltd. Technology Co., Ltd. 138,073 Shenzhen Jingjiang Yunchuang Shanxi Yuding Precision Subsidiary Sales Net 45 days Note 1 Note 1 Technology Co., Ltd. Technology Co., Ltd. Subsidiary Shenzhen Jingjiang Yunchuang IPL International Limited Sales 141,171 Payment Note 1 Note 1 Technology Co., Ltd. term 30 days Shenzhen Jingjiang Yunchuang Wuhan Yuzhan Precision Technology Subsidiary Sales 190,316 Payment Note 1 Note 1 Technology Co., Ltd. Co., Ltd. term 30 days Shenzhen Jingjiang Yunchuang Hebi Yuzhan Precision Technology Subsidiary 251,083 Sales Payment Note 1 Note 1 Technology Co., Ltd. Co., Ltd. term 30 days Shenzhen Jingjiang Yunchuang Hon Fujin Precision Industry Affiliate Sales 132,749 Net 90 days Note 1 Note 1 Technology Co., Ltd. (Taiyuan) Co., Ltd. Sharp Jusda Logistics Malaysia Sdn. Bhd. Sharp Electronics (Malaysia) Sdn. Bhd. 280,481 74 Payment Affiliate Sales Note 1 Note 1 21,107 61 term 30 days Shenzhen Hyper Power Information Futaihua Precision Electronics Subsidiary 144,214 47 Net 30 days 24,860 94 Sales Note 1 Note 1 Technology Co., Ltd. (Jiyuan) Co., Ltd. Triple Win Technology (JinCheng) Co., Ltd. Triple Win Technology (Shenzhen) 16,605,209 92 132,243 33 Subsidiary Sales Payment Note 1 Note 1 Co., Ltd. term 90 days Triple Win Technology (JinCheng) Co., Ltd. Best Ever Industries Limited 237,751 60 Subsidiary Sales 1,213,635 Payment Note 1 Note 1 term 90 days Sharp FIT Automotive Technology (Wuxi) Sharp FIT Automotive Technology Co., Ltd. Affiliate 2 Sales 226,999 Note 1 Payment Note 1 Co., Ltd. term 60 days Sharp FIT Automotive Technology Co., Ltd. **Sharp Corporation** Affiliate Sales 389,742 3 Payment Note 1 Note 1 term 30 days Shenzhen Hochichuang Technology Hongfujin Precision Industry 83 58 Subsidiary Sales 225,392 Net 90 days Note 1 Note 1 6,161 Co., Ltd. (Shenzhen) Co., Ltd. HCC Teletron (HK) Technology Honfujin Precision Electronics Subsidiary Sales 168,064 33 Net 30 days Note 1 Note 1 21,964 53 Co., Limited (Chongqing) Co., Ltd. HCC Teletron (HK) Technology 139,012 28 Fusing International Inc. Subsidiary Sales Net 45 days Note 1 Note 1 Co., Limited Cloud Network Technology Subsidiary 241,627 100 Likom De MexiCo S.A De C.V. Sales Payment Note 1 Note 1 Singapore Pte. Ltd. term 30 days Sharp JUSDA Logistics (Philippine) Corp. Sharp (Phils.) Corporation Affiliate Sales 133,617 100 Payment Note 1 Note 1 term 30 days Belkin International, Inc. Cybertan Technology Inc. Affiliate Purchases 1,335,090 Net 75 days Note 1 Note 1 315,216 ( 5) Fine Tech Corporation Simply Smart Limited Subsidiary 31 Net 90 days 10,368 13 Sales 128,724 Note 1 Note 1

Notes/acCounts receivable (payable)

		-		1141	isaction		transa	ctions	 Notes/accounts receiv	vable (payable)	
		Relationship with	Purchases		Percentage of total					Percentage of total notes/acCounts	
Purchaser/seller	Counterparty	the Counterparty	(sales)	Amount	purchases (sales)	Credit term	Unit price	Credit term	 Balance	receivable (payable)	Footnote
Bang Tai International Logistics Co., Ltd.	Jusda International Limited	Subsidiary	Sales	\$ 355,009	28	Net 60 days	Note 1	Note 1	\$ 188,572	68	
FII USA Inc.	Ingrasys Technology USA Inc.	Subsidiary	Sales	274,929	100	Payment term 90 days	Note 1	Note 1	264,973	100	
Polight Technologies Ltd.	Best Ever Industries Limited	Subsidiary	Sales	444,431	100	Payment term 30 days	Note 1	Note 1	61,033	100	
ICSA, Inc.	Ingrasys Technology USA Inc.	Subsidiary	Sales	189,590	73	Net 90 days	Note 1	Note 1	-	_	
Shanghai Topone Logistics Co., Ltd.	Shenzhen Fertile Plan International Logistics Co., Ltd.	Subsidiary	Sales	274,658	5	Payment term 30 days	Note 1	Note 1	32,415	2	
Sharp Jusda Logistics (Germany) Gmbh	Sharp Jusda Logistics Corp.	Subsidiary	Sales	106,430	26	Payment term 30 days	Note 1	Note 1	14,733	21	
Ensky Technology Pte. Ltd.	FIH (Hong Kong) Limited	Subsidiary	Sales	107,492	-	Net 90 days	Note 1	Note 1	9,973	-	
Hengyang Yuzhan Precision Technology Co., Ltd	Henan Yuzhan Precision Technology Co., Ltd.	Subsidiary	Sales	246,062	45	Payment term 90 days	Note 1	Note 1	250,246	43	
Hengyang Yuzhan Precision Technology Co., Ltd	Shenzhenshi Yuzhan Precision Technology Co., Ltd.	Subsidiary	Sales	283,657	52	Net 60 days	Note 1	Note 1	325,982	56	
NSG Technology Inc.	Ingrasys Technology USA Inc.	Subsidiary	Sales	130,233	4	Payment term 30 days	Note 1	Note 1	-	-	
NSG Technology Inc.	Mega Well Limited	Subsidiary	Sales	299,931	9	Payment term 30 days	Note 1	Note 1	-	-	
NSG Technology Inc.	Shenzhen Fugui Precision Industrial Co., Ltd.	Subsidiary	Sales	127,488	4	Payment term 30 days	Note 1	Note 1	-	-	
NSG Technology Inc.	Cloud Network Technology USA Inc.	Subsidiary	Sales	2,447,615	70	Payment term 30 days	Note 1	Note 1	348,505	77	
Premier Image Technology (China) Ltd.	FalCon Precision Trading Pte. Ltd.	Subsidiary	Sales	148,970	12	Net 60 days	Note 1	Note 1	12,850	3	
Premier Image Technology (China) Ltd.	Champ Tech Optical (FoShan) Corporation	Affiliate	Sales	158,720	12	Payment term 90 days	Note 1	Note 1	90,641	20	
Premier Image Technology (China) Ltd.	Pan-International Industrial Corp.	Affiliate	Purchases	124,507	10	90 days after validation	Note 1	Note 1	-	-	
Fuhong Precision Component (Bac Giang) Limited	FoxConn InterConnect Technology Limited	Subsidiary	Sales	4,546,003	9	Payment term 90 days	Note 1	Note 1	406,630	4	
Fuhong Precision Component (Bac Giang) Limited	New Wing InterConnect Technology (Bac Giang) Limited	Subsidiary	Sales	774,913	2	Payment term 90 days	Note 1	Note 1	-	-	
Fuhong Precision Component (Bac Giang) Limited	Cloud Network Technology Singapore Pte. Ltd.	Subsidiary	Sales	44,803,160	89	Payment term 90 days	Note 1	Note 1	9,903,744	95	
Jusda International Supply Chain Management (Vietnam) Company Limited	FIH (Hong Kong) Limited	Subsidiary	Sales	126,212	8	Net 30 days	Note 1	Note 1	58,709	13	
Jusda International Supply Chain Management (Vietnam) Company Limited	Funing Precision Component Co., Ltd.	Subsidiary	Sales	535,736	35	Net 30 days	Note 1	Note 1	130,391	29	
Jusda International Supply Chain Management (Vietnam) Company Limited	Fuhong Precision Component (Bac Giang) Limited	Subsidiary	Sales	256,584	17	Net 30 days	Note 1	Note 1	59,182	13	
Jusda International Supply Chain Management (Vietnam) Company Limited	Sharp Electronics (Vietnam) Company Limited	Affiliate	Sales	177,366	12	Net 45 days	Note 1	Note 1	33,740	7	

			Transaction			transa	ections	Notes/acCounts recei	vable (payable)			
		•									Percentage of	
		Relationship with	Purchases			Percentage of total					total notes/acCounts	
Purchaser/seller	Counterparty	the Counterparty	(sales)		Amount	purchases (sales)	Credit term	Unit price	Credit term	Balance	receivable (payable)	Footnote
FoxConn MOEBG Industria De	FoxConn Brasil Industria e	Subsidiary	Sales	\$	767,421	24	Payment	Note 1	Note 1	\$ 70,463	18	
EletroniCos Ltda.	Comercio Ltda.						term 30 days					

Note 1: The prices and terms to related parties were not significantly different from transaction with third parties, except for particular transactions with no similar transactions to Compare with. For these transactions, the prices and terms were determined in acCordance with mutual agreements.

Note 2: The Group sold materials to the above related parties for processing and repurchased the finished goods. The sales amount of materials and repurchase price of finished goods were offset against each other and shown at net amount in the financial statements.

#### Hon Hai Precision Industry Co., Ltd. and Subsidiaries Receivables from related parties reaching NT\$100 million or 20% of paid-in capital or more For the year ended December 31, 2020

Table 6

Expressed in thousands of TWD (Except as otherwise indicated)

					Overdu	ie receivables	Amount collected	
	_	Relationship	Balance as at	Turnover			subsequent to the	Allowance for
Creditor	Counterparty	with the counterparty	<del></del> -	rate	Amount	Action taken	balance sheet date	
Hon Hai Precision Industry Co., Ltd.	Foxconn (Far East) Limited and subsidiaries	Subsidiary	\$ 212,609,094	3 \$	5,079,447	Subsequent Collection	\$ 29,376,531	\$ -
Hon Hai Precision Industry	Foxconn (Far East) Limited and subsidiaries	Subsidiary	80,371,002 (Shown as other received)	vables)(Note)	75,242,490	Subsequent Collection	80,371,002	-
Hon Hai Precision Industry	Hongfujin Precision Electronics (Zhenzhou) Co., Ltd.	Subsidiary	315,062,012 (Shown as other received)	vables)(Note)	-	-	101,702,713	-
Hon Hai Precision Industry	Futaihua Industrial (Shenzhen) Co., Ltd.	Subsidiary	123,416,745 (Shown as other receive	vables)(Note)	-	-	39,368,718	-
Hon Hai Precision Industry	Hongfujin Precision Electronics (Chengdu) Co., Ltd.	Subsidiary	164,757,798 (Shown as other receive	vables)(Note)	-	-	164,240,538	-
Hon Hai Precision Industry	Foxconn Precision Electronics (Taiyuan) Co., Ltd.	Subsidiary	121,703,410 (Shown as other receive	vables)(Note)	-	-	64,401,336	-
Hon Hai Precision Industry Co., Ltd.	Hongfujin Precision Electronics (Zhenzhou) Co., Ltd.	Subsidiary	182,896,630	-	-	-	8,836,662	-
Hon Hai Precision Industry Co., Ltd.	Foxconn Hon Hai Technology India Mega Development	Affiliate	11,549,969	2	3,458,962	Subsequent Collection	2,419,532	4,331
Hon Hai Precision Industry Co., Ltd.	eCMMS Precision Singapore Pte. Ltd.	Subsidiary	6,424,226	2	41,267	Subsequent Collection	3,470,093	-
Hon Hai Precision Industry Co., Ltd.	Dynabook Technology (Hangzhou) Inc.	Affiliate	850,072	4	332	Subsequent Collection	850,072	319
Hon Hai Precision Industry Co., Ltd.	Sharp Manufacturing Corporation (Malaysia) Sdn. Bhd.	Affiliate	814,060	4	154	Subsequent Collection	642,434	305
Hon Hai Precision Industry Co., Ltd.	Sharp Corporation	Affiliate	756,679	9	2,774	Subsequent Collection	756,679	284
Hon Hai Precision Industry Co., Ltd.	Dynabook Technology (Taiwan) Co., Ltd.	Affiliate	734,128	-	176	Subsequent Collection	712,468	275
Hon Hai Precision Industry Co., Ltd.	Ningbo Innolux Optoelectronics Ltd.	Other related party	526,286	4	109	Subsequent Collection	70,076	197
Hon Hai Precision Industry Co., Ltd.	Ningbo Innolux Display Ltd.	Other related party	438,033	3	-	-	381,953	164
Hon Hai Precision Industry Co., Ltd.	Innolux Corporation	Other related party	378,959	4	355	Subsequent Collection	378,959	142
Hon Hai Precision Industry Co., Ltd.	Foxconn Japan Co., Limited	Subsidiary	358,064	3	85,043	Subsequent Collection	233,997	-

				<u>-</u>	Overdue receivables		Amount collected	
	-	Relationship	Balance as at	Turnover			subsequent to the	Allowance for
Creditor	Counterparty	with the counterparty	December 31, 2020	rate	Amount	Action taken	balance sheet date	
Hon Hai Precision Industry Co., Ltd.	Goldtek Technology Co., Ltd.	Affiliate	\$ 355,245	2	\$ -	-	\$ 248,598	\$ 133
Hon Hai Precision Industry Co., Ltd.	Sharp Hong Kong Limited	Affiliate	350,354	-	-	-	350,354	131
Hon Hai Precision Industry Co., Ltd.	Nanjing Sharp Electronics Co., Ltd.	Affiliate	305,048	3	-	-	26,353	114
Hon Hai Precision Industry Co., Ltd.	Foxconn Technology Pte. Ltd.	Affiliate	302,734	2	354	Subsequent Collection	239,242	114
Hon Hai Precision Industry Co., Ltd.	Interface Optoelectronics (Wuxi) Co., Ltd.	Affiliate	246,269	3	-	-	184,139	92
Hon Hai Precision Industry Co., Ltd.	Fuhong Precision Component (Bac Giang) Limited	Subsidiary	120,245	6	-	-	120,243	-
ShunSin Technology (Zhong Shan) Limited	ShunSin Technology Holdings Limited	Subsidiary	635,952	1	-	-	-	-
ShunSin Technology (Zhong Shan) Limited	Triple Win Technology (Shenzhen) Co., Ltd.	Subsidiary	598,826	1	-	-	-	-
Ambit Microsystem (Shanghai) Co., Ltd.	Funing Precision Component Co., Ltd.	Subsidiary	344,347	5	-	-	-	-
Ambit Microsystem (Shanghai) Co., Ltd.	System Integration Electronics (Hangzhou) Co., Ltd.	Subsidiary	114,974	2	-	-	-	-
Ambit Microsystem (Shanghai) Co., Ltd.	Cloud Network Technology Singapore Pte. Ltd.	Subsidiary	597,243	10	-	-	-	-
Ambit Microsystem (Shanghai) Co., Ltd.	Fuyu Precision Component Co., Ltd.	Subsidiary	248,002	2	-	-	-	-
Ambit Microsystem (Shanghai) Co., Ltd.	Fuhong Precision Component (Bac Giang) Limited	Subsidiary	552,496	7	-	-	-	-
Ingrasys Technology Co., Ltd.	Ingrasys Technology USA Inc.	Subsidiary	5,452,290	2	2,823,280	Subsequent Collection	-	-
Ingrasys Technology Co., Ltd.	Hongfujin Precision Industry (Wuhan) Co., Ltd.	Subsidiary	192,423	6	-	-	-	-
Ingrasys Technology Co., Ltd.	Foxconn Technology (India) Private Limited	Subsidiary	804,731	2	94,961	Subsequent Collection	-	-
Ingrasys Technology Co., Ltd.	Foxconn Technology CZ S.R.O.	Subsidiary	1,872,545	3	162,657	Subsequent Collection	-	-
Ingrasys Technology Co., Ltd.	Hongfujin Precision Electronics (Tianjin) Co., Ltd.	Subsidiary	1,345,304	7	1,334,956	Subsequent Collection	-	-
Ingrasys Technology Co., Ltd.	Nanning Fugui Precision Industrial Co., Ltd.	Subsidiary	137,063	2	-	-	-	-
Ingrasys Technology Co., Ltd.	Ingrasys (Singapore) Pte. Ltd.	Subsidiary	11,248,457	3	9,517,609	Subsequent Collection	-	-
Ingrasys Technology Co., Ltd.	Ingrasys Technology Korea, Inc.	Subsidiary	321,739	3	103,839	Subsequent Collection	-	-

				_	Overdu	ue receivables	Amount collected	
Creditor	Counterparty	Relationship with the counterparty	Balance as at December 31, 2020	Turnover	<b>A4</b>	A -4: 4-1	subsequent to the balance sheet date	Allowance for
Ingrasys Technology Co., Ltd.	Shenzhen Fugui Precision	Subsidiary	\$ 242,272	10 S	Amount 575	Action taken Subsequent Collection	\$ -	\$ -
	Industrial Co., Ltd.							
Ingrasys Technology Co., Ltd.	Cloud Network Technology Singapore Pte. Ltd.	Subsidiary	297,627	5	10,065	Subsequent Collection	-	-
Ingrasys Technology Co., Ltd.	Yuzhang Precision Technology Japan Co., Ltd.	Subsidiary	429,923	2	21,079	Subsequent Collection	-	-
Ingrasys Technology Co., Ltd.	Cloud Network Technology Kft.	Subsidiary	239,756	7	150,089	Subsequent Collection	-	-
Ingrasys Technology Co., Ltd.	Cloud Network Technology USA Inc.	Subsidiary	332,320	3	117,615	Subsequent Collection	-	-
Foxnum Technology Co., Ltd.	Hong-Qi Mechatronics (Anhui) Co., Ltd.	Subsidiary	164,234	-	164,234	Subsequent Collection	-	-
Ingrasys Technology USA Inc.	eCMMS Precision Singapore Pte. Ltd.	Subsidiary	167,769	7	-	-	-	-
Socle Technology Corp.	Fitipower Integrated Technology Inc.	Affiliate	390,364	2	-	-	-	146
Hon-Ling Technology Co., Ltd.	Hongfujin Precision Electronics (Tianjin) Co., Ltd.	Subsidiary	572,608	1	-	-	-	-
Hon-Ling Technology Co., Ltd.	Mega Well Limited	Subsidiary	464,833	2	-	-	-	-
Foxconn Global Network Corporation	Asia Pacific Telecom Co., Ltd.	Subsidiary	166,736	1	2,745	Subsequent Collection	7,845	-
Shenzhen Fu Tai Hong Precision Industry Co., Ltd.	FIH (Hong Kong) Limited	Subsidiary	3,382,609	4	-	-	-	-
Shenzhen Fu Tai Hong Precision Industry Co., Ltd.	Hongfujin Precision Industry (Shenzhen) Co., Ltd.	Subsidiary	343,038	3	-	-	-	-
FIH Precision Component (Beijing) Co., Ltd.	Hon Fujin Precision Industry (Taiyuan) Co., Ltd.	Affiliate	130,811	2	-	-	-	49
Futaijing Precision Electronics (Beijing) Co., Ltd.	FIH Precision Electronics (Lang Fang) Co., Ltd.	Subsidiary	232,151	4	-	-	-	-
FIH Precision Electronics (Lang Fang) Co., Ltd.	Shenzhen Fu Tai Hong Precision Industry Co., Ltd.	Subsidiary	1,061,303	2	-	-	-	-
FIH (Hong Kong) Limited	Shenzhen Fu Tai Hong Precision Industry Co., Ltd.	Subsidiary	620,959	2	-	-	-	-
FIH (Hong Kong) Limited	Ensky Technology Pte. Ltd.	Subsidiary	19,094,358	2	-	-	-	-
FIH (Hong Kong) Limited	Sharp Corporation	Affiliate	689,301	10	-	-	-	258
FIH (Hong Kong) Limited	Yantai Xiaye Electrons Co., Ltd.	Affiliate	1,707,756	2	-	-	-	640
Futaijing Precision Electrons (Yantai) Co., Ltd.	FIH (Hong Kong) Limited	Subsidiary	3,517,741	6	-	-	-	-
Futaijing Precision Electrons (Yantai) Co., Ltd.	Yantai Xiaye Electrons Co., Ltd.	Affiliate	763,430	3	-	-	-	286

					Overdu	ıe receivables	Amount collected	
G. P.		Relationship	Balance as at	Turnover			subsequent to the	Allowance for
Creditor Hengyang Futaihong Precision	Counterparty FIH (Hong Kong) Limited	with the counterparty Subsidiary	December 31, 2020 \$ 9,520,066	rate 2 \$	Amount -	Action taken	\$ -	doubtful accounts  \$ -
Industry Co., Ltd.	(	,	,,,,,,,,,,,,,,,,,,,,,,,,,,,,,,,,,,,,,,,				Ť	Ť
Foxconn (Far East) Limited	Oriental Dragon Holdings Limited	Subsidiary	136,704	-	-	-	-	-
Foxconn (Far East) Limited	Foxteq Holdings Inc.	Subsidiary	136,704	-	-	-	-	-
Foxconn (Far East) Limited	Foxconn (Far East) Holdings Limited	Subsidiary	136,704	-	-	-	-	-
Foxconn (Far East) Limited	Best Behaviour Holdings Limited	Subsidiary	136,704	-	-	-	-	-
Carston Limited	Smart Top International Limited	Subsidiary	108,226	1	-	-	-	-
Carston Limited	Best Leap Enterprises Limited	Subsidiary	260,932	-	-	-	-	-
Hongfujin Precision Industry (Shenzhen) Co., Ltd.	Shenzhen Fu Tai Hong Precision Industry Co., Ltd.	Subsidiary	284,537	-	7,589	Subsequent Collection	145,018	-
Hongfujin Precision Industry (Shenzhen) Co., Ltd.	Triple Win Technology (Shenzhen) Co., Ltd.	Subsidiary	119,596	-	56,489	Subsequent Collection	25,310	-
Hongfujin Precision Industry (Shenzhen) Co., Ltd.	Hongfujin Precision Electronics (Yantai) Co., Ltd.	Subsidiary	135,674	-	17,891	Subsequent Collection	132,453	-
Hongfujin Precision Industry (Shenzhen) Co., Ltd.	Foxconn Image & Printing Product Pte. Ltd.	Subsidiary	3,591,818	-	-	-	-	-
Hongfujin Precision Industry (Shenzhen) Co., Ltd.	Futaihua Industrial (Shenzhen) Co., Ltd.	Subsidiary	365,762	-	62,931	Subsequent Collection	296,086	-
Hongfujin Precision Industry (Shenzhen) Co., Ltd.	Falcon Precision Trading Pte. Ltd.	Subsidiary	706,971	1	153,582	Subsequent Collection	706,971	-
Hongfujin Precision Industry (Shenzhen) Co., Ltd.	Henan Yuzhan Precision Technology Co., Ltd.	Subsidiary	169,938	-	18,200	Subsequent Collection	24,451	-
Hongfujin Precision Industry (Shenzhen) Co., Ltd.	Ur Materials (ShenZhen) Co., Ltd.	Subsidiary	162,195	-	27,749	Subsequent Collection	99,271	-
Hongfujin Precision Industry (Shenzhen) Co., Ltd.	Shenzhenshi Yuzhan Precision Technology Co., Ltd.	Subsidiary	639,453	-	91,553	Subsequent Collection	271,977	-
Hongfujin Precision Industry (Shenzhen) Co., Ltd.	Shenzhen Fugui Precision Industrial Co., Ltd.	Subsidiary	210,730	-	7,267	Subsequent Collection	168,391	-
Hongfujin Precision Industry (Shenzhen) Co., Ltd.	Interface Optoelectronics (SZ) Co., Ltd	Affiliate	201,320	1	2,606	Subsequent Collection	149,891	75
Fu Ding Precision Component (Shenzhen) Co., Ltd.	New Beyond Maximum Industrial Limited	Subsidiary	5,625,625	1	-	-	-	-
Fuding Electronic Technology (Jiashan) Co., Ltd.	Fuxiang Precision Industrial (Kunshan) Co., Ltd.	Subsidiary	1,777,427	-	-	-	-	-
Fuding Electronic Technology (Jiashan) Co., Ltd.	Hongfujin Precision Electronics (Chengdu) Co., Ltd.	Subsidiary	2,506,774	1	-	-	-	-
Fuding Electronic Technology (Jiashan) Co., Ltd.	Fuzhun Precision Tooling (Jiashan) Co., Ltd.	Subsidiary	241,883	2	-	-	-	-

				_	Overdu	ue receivables	Amount collected	
Creditor	Counterparty	Relationship with the counterparty	Balance as at December 31, 2020	Turnover rate	Amount	Action taken	subsequent to the balance sheet date	Allowance for doubtful accounts
Triple Win Technology (Shenzhen) Co., Ltd.	Best Ever Industries Limited	Subsidiary	\$ 12,614,129	1 \$		-	\$ -	\$ -
Kangzhun Electronic Technology (Kunshan) Co., Ltd.	Foxconn Image & Printing Product Pte. Ltd.	Subsidiary	124,577	2	134,422	Subsequent Collection	114,298	-
Fuxiang Precision Industrial (Kunshan) Co., Ltd.	Fuding Electronic Technology (Jiashan) Co., Ltd.	Subsidiary	4,249,312	-	-	-	-	-
Fuxiang Precision Industrial (Kunshan) Co., Ltd.	Hongzhun Precision Tooling (Kunshan) Co., Ltd.	Subsidiary	182,657	-	63	Subsequent Collection	111,062	-
Fuxiang Precision Industrial (Kunshan) Co., Ltd.	Fusing International Inc. Pte. Ltd.	Subsidiary	124,991	-	25,174	Subsequent Collection	29,682	-
Fuxiang Precision Industrial (Kunshan) Co., Ltd.	Hongfujin Precision Electronics (Chengdu) Co., Ltd.	Subsidiary	2,574,584	-	2,112	Subsequent Collection	422,140	-
Fuxiang Precision Industrial (Kunshan) Co., Ltd.	Fuzhun Precision Tooling (Jiashan) Co., Ltd.	Subsidiary	103,116	1	-	-	-	-
Foxconn (KunShan) Computer Connector Co., Ltd.	New Beyond Maximum Industrial Limited	Subsidiary	10,238,787	2	-	-	-	-
Foxconn Electronic Industrial Development (Kunshan) Co.,Ltd.	Foxconn (KunShan) Computer Connector Co., Ltd.	Subsidiary	1,707,586	3	-	-	-	-
Competition Team Technologies Limited	Best Behaviour Holdings Limited	Subsidiary	21,929,094	1	-	-	-	-
Competition Team Technologies Limited	Best Behaviour Limited	Subsidiary	4,877,359	1	-	-	-	-
Competition Team Technologies Limited	Armadale Holdings Limited	Subsidiary	302,436	1	-	-	-	-
Best Leap Enterprises Limited	Best Behaviour Holdings Limited	Subsidiary	5,046,970	1	5,046,970	Subsequent Collection	-	-
Hongfutai Precision Electronics (YanTai) Co., Ltd.	Hongfujin Precision Electronics (Yantai) Co., Ltd.	Subsidiary	7,203,621	1	-	-	-	-
Hongfutai Precision Electronics (YanTai) Co., Ltd.	Guizhou Fuhuada Precision Electronics Co., Ltd.	Subsidiary	204,280	-	204,280	Subsequent Collection	-	-
Hongfutai Precision Electronics (YanTai) Co., Ltd.	Kunshan Fuchengke Precision Electronical Co., Ltd.	Subsidiary	313,011	1	-	-	-	-
Hongfutai Precision Electronics (YanTai) Co., Ltd.	Nanjing Sharp Electronics Co., Ltd.	Affiliate	128,822	1	-	-	-	48
Hongfutai Precision Electronics (YanTai) Co., Ltd.	Yantai Xiaye Electrons Co., Ltd.	Affiliate	630,142	1	912	Subsequent Collection	402,530	236
eCMMS S.A. De C.V.	Cloud Network Technology Singapore Pte. Ltd.	Subsidiary	660,902	1	145,191	Subsequent Collection	467,941	-
Futaijie Science & Technology Development (Shenzhen) Co., Ltd.	Futaihua Industrial (Shenzhen) Co., Ltd.	Subsidiary	189,879	1	1,034	Subsequent Collection	147,571	-

				_	Overdu	ue receivables	Amount collected	
Creditor	Counterparty	Relationship with the counterparty	Balance as at December 31, 2020	Turnover rate	Amount	Action taken	subsequent to the balance sheet date	Allowance for
Foxconn CZ S.R.O.	Cloud Network Technology Singapore Pte. Ltd.	Subsidiary	\$ 446,349	5 \$		Subsequent Collection	\$ -	\$ -
Fujin Precision Industrial (Jincheng) Co., Ltd.	Henan Yuzhan Precision Technology Co., Ltd.	Subsidiary	129,667	1	47,430	Subsequent Collection	93,977	-
Fujin Precision Industrial (Jincheng) Co., Ltd.	Shenzhenshi Yuzhan Precision Technology Co., Ltd.	Subsidiary	405,347	1	40,743	Subsequent Collection	207,512	-
Hongzhun Precision Tooling (Kunshan) Co., Ltd.	Fuding Electronic Technology (Jiashan) Co., Ltd.	Subsidiary	345,812	-	346,073	Subsequent Collection	191,525	-
Hongzhun Precision Tooling (Kunshan) Co., Ltd.	Fuxiang Precision Industrial (Kunshan) Co., Ltd.	Subsidiary	331,372	1	333,358	Subsequent Collection	209,196	-
Hongzhun Precision Tooling (Kunshan) Co., Ltd.	Fuzhun Precision Tooling (Jiashan) Co., Ltd.	Subsidiary	168,420	-	168,525	Subsequent Collection	164,123	-
Foxconn Assembly LLC	Cloud Network Technology USA Inc.	Subsidiary	613,458	3	323,603	Subsequent Collection	-	-
Shenzhen Fuhongjie Technology Service Co., Ltd.	FIH (Hong Kong) Limited	Subsidiary	121,493	1	33,743	Subsequent Collection	71,661	-
PCE Paragon Solutions (Mexico) S.A. de C.V.	Ingrasys (Singapore) Pte. Ltd.	Subsidiary	105,987	2	-	-	-	-
Shenzhen Fertile Plan International Logistics Co., Ltd.	Shenzhen Fu Tai Hong Precision Industry Co., Ltd.	Subsidiary	176,983	-	694	Subsequent Collection	53,356	-
Shenzhen Fertile Plan International Logistics Co., Ltd.	Hengyang Futaihong Precision Industry Co., Ltd.	Subsidiary	100,808	-	-	-	-	-
Shenzhen Fertile Plan International Logistics Co., Ltd.	Hongfujin Precision Industry (Shenzhen) Co., Ltd.	Subsidiary	119,237	-	-	-	-	-
Shenzhen Fertile Plan International Logistics Co., Ltd.	Hongfujin Precision Industry (Wuhan) Co., Ltd.	Subsidiary	104,461	-	-	-	-	-
Shenzhen Fertile Plan International Logistics Co., Ltd.	Futaihua Industrial (Shenzhen) Co., Ltd.	Subsidiary	195,838	-	-	-	-	-
Shenzhen Fertile Plan International Logistics Co., Ltd.	Hongfujin Precision Electronics (Tianjin) Co., Ltd.	Subsidiary	246,319	1	344	Subsequent Collection	-	-
Shenzhen Fertile Plan International Logistics Co., Ltd.	Hongfujin Precision Electronics (Chengdu) Co., Ltd.	Subsidiary	183,195	-	-	-	-	-
Shenzhen Fertile Plan International Logistics Co., Ltd.	Nanning Fugui Precision Industrial Co., Ltd.	Subsidiary	130,812	1	-	-	-	-
Shenzhen Fertile Plan International Logistics Co., Ltd.	Jusda International Limited	Subsidiary	564,427	-	25,278	Subsequent Collection	89,063	-
Shenzhen Fertile Plan International Logistics Co., Ltd.	Shenzhenshi Yuzhan Precision Technology Co., Ltd.	Subsidiary	175,106	-	-	-	-	-
Shenzhen Fertile Plan International Logistics Co., Ltd.	Shenzhen Fugui Precision Industrial Co., Ltd.	Subsidiary	170,456	-	-	-	-	-

					Overdu	ue receivables	Amount collected	
Creditor	Commission	Relationship	Balance as at December 31, 2020	Turnover			subsequent to the balance sheet date	Allowance for
Shenzhen Fertile Plan International Logistics Co., Ltd.	Counterparty  Beijing Topone Logistics Co., Ltd.	Subsidiary	\$ 115,113	rate - \$	Amount -	Action taken -	\$ -	\$ -
Fuyu Electronical Technology (Huaian) Co., Ltd.	New Beyond Maximum Industrial Limited	Subsidiary	6,596,597	2	1,012,227	Subsequent Collection	1,012,227	-
Funing Precision Component Co., Ltd.	Cloud Network Technology Singapore Pte. Ltd.	Subsidiary	13,365,847	5	645,692	Subsequent Collection	-	-
Foxconn Baja California S.A. De C.V.	eCMMS Precision Singapore Pte. Ltd.	Subsidiary	634,138	1	-	-	-	-
Hongfujin Precision Industry (Wuhan) Co., Ltd.	Top Step Enterprises Limited	Subsidiary	561,103	-	-	-	-	-
Hongfujin Precision Industry (Wuhan) Co., Ltd.	Wuhan Yuzhan Precision Technology Co., Ltd.	Subsidiary	294,608	-	75,571	Subsequent Collection	184,158	-
Hongfujin Precision Electronics (Yantai) Co., Ltd.	Hongfutai Precision Electronics (YanTai) Co., Ltd.	Subsidiary	322,967	1	-	-	-	-
Hongfujin Precision Electronics (Yantai) Co., Ltd.	Kunshan Fuchengke Precision Electronical Co., Ltd.	Subsidiary	109,723	1	109,723	Subsequent Collection	109,723	-
Hongfujin Precision Electronics (Yantai) Co., Ltd.	Foxconn Technology Co., Ltd	Affiliate	14,190,643	1	6	Subsequent Collection	8,815,781	5,321
Hongfujin Precision Electronics (Yantai) Co., Ltd.	Sharp Corporation	Affiliate	290,770	2	-	-	-	109
Foxconn Technology CZ S.R.O.	Foxconn CZ S.R.O.	Subsidiary	182,301	4	34	Subsequent Collection	-	-
Foxconn Technology CZ S.R.O.	Ingrasys (Singapore) Pte. Ltd.	Subsidiary	252,030	4	-	-	-	-
Huaian Fulitong Trading Co., Ltd.	Tekcon Huizhou Electronics Co., Ltd.	Affiliate	262,096	1	123,300	Subsequent Collection	10,111	98
PCE Technology de Juarez S.A. de C.V.	eCMMS Precision Singapore Pte. Ltd.	Subsidiary	263,792	1	-	-	-	-
PCE Technology de Juarez S.A. de C.V.	Cloud Network Technology Singapore Pte. Ltd.	Subsidiary	640,185	1	-	-	-	-
Futaihua Industrial (Shenzhen) Co., Ltd.	Shenzhen Fu Tai Hong Precision Industry Co., Ltd.	Subsidiary	199,036	1	11,030	Subsequent Collection	169,990	-
Futaihua Industrial (Shenzhen) Co., Ltd.	Hengyang Futaihong Precision Industry Co., Ltd.	Subsidiary	211,236	-	-	-	-	-
Futaihua Industrial (Shenzhen) Co., Ltd.	Hongfujin Precision Industry (Shenzhen) Co., Ltd.	Subsidiary	160,667	1	109,368	Subsequent Collection	155,854	-
Futaihua Industrial (Shenzhen) Co., Ltd.	Fu Ding Precision Component (Shenzhen) Co., Ltd.	Subsidiary	248,501	1	1,169	Subsequent Collection	143,800	-
Futaihua Industrial (Shenzhen) Co., Ltd.	Best Leap Enterprises Limited	Subsidiary	14,613,414	-	-	-	-	-
Futaihua Industrial (Shenzhen) Co., Ltd.	Foxconn Image & Printing Product Pte. Ltd.	Subsidiary	141,345,213	1	-	-	-	-

					Overdu	ue receivables	Amount collected	
G. F.		Relationship	Balance as at	Turnover			subsequent to the	Allowance for
Creditor Futaihua Industrial (Shenzhen)	Counterparty Hongfujin Precision Electronics	with the counterparty Subsidiary	December 31, 2020 \$ 270,438	rate 2 \$	Amount 7,322	Action taken Subsequent Collection	\$ 240,279	
Co., Ltd.	(Chengdu) Co., Ltd.	Subsidiary	\$ 270,436	2 \$	1,322	Subsequent Conection	\$ 240,279	Ф -
Futaihua Industrial (Shenzhen) Co., Ltd.	Simply Smart Limited	Subsidiary	10,093,819	1	-	-	-	-
Futaihua Industrial (Shenzhen) Co., Ltd.	Futaihua Precision Electronics (Jiyuan) Co., Ltd.	Subsidiary	233,023	1	225,222	Subsequent Collection	232,422	-
Futaihua Industrial (Shenzhen) Co., Ltd.	Shenzhenshi Yuzhan Precision Technology Co., Ltd.	Subsidiary	2,246,782	-	552,919	Subsequent Collection	1,064,823	-
Futaihua Industrial (Shenzhen) Co., Ltd.	Shanxi Yuding Precision Technology Co., Ltd.	Subsidiary	127,111	-	7,233	Subsequent Collection	120,234	-
Futaihua Industrial (Shenzhen) Co., Ltd.	Hongfu (Shenzhen) Equity Investment Fund Management Co., Ltd.	Subsidiary	444,169	-	-	-	-	-
Futaihua Industrial (Shenzhen) Co., Ltd.	G-Tech Optoelectronics Corporation	Affiliate	147,680	1	-	-	-	55
Futaihua Industrial (Shenzhen) Co., Ltd.	Nanjing Sharp Electronics Co., Ltd.	Affiliate	135,909	2	7,257	Subsequent Collection	24,834	51
Honfujin Precision Electronics (Chongqing) Co., Ltd.	Foxconn Image & Printing Product Pte. Ltd.	Subsidiary	434,693	8	11,769	Subsequent Collection	12,355	-
Honfujin Precision Electronics (Chongqing) Co., Ltd.	Fujun Precision Electronics (Chongqing) Co., Ltd.	Subsidiary	1,457,534	1	478,503	Subsequent Collection	478,503	-
Honfujin Precision Electronics (Chongqing) Co., Ltd.	Fusing International Inc.	Subsidiary	2,321,383	1	555,626	Subsequent Collection	584,048	-
Honfujin Precision Electronics (Chongqing) Co., Ltd.	Competition Team Ireland Limited	Subsidiary	1,972,090	3	-	-	-	-
Honfujin Precision Electronics (Chongqing) Co., Ltd.	Simply Smart Limited	Subsidiary	103,010	1	-	-	-	-
Honfujin Precision Electronics (Chongqing) Co., Ltd.	Innocom Technology (Chongqing) Co., Ltd.	Subsidiary	101,939	-	101,939	Subsequent Collection	-	-
Honfujin Precision Electronics (Chongqing) Co., Ltd.	Foxconn Japan Co., Limited	Subsidiary	110,488	1	-	-	-	-
Foxconn Precision Electronics (YanTai) Co., Ltd.	Futaijing Precision Electrons (Yantai) Co., Ltd.	Subsidiary	664,140	1	-	-	-	-
Foxconn Precision Electronics (YanTai) Co., Ltd.	Hongfujin Precision Electronics (Yantai) Co., Ltd.	Subsidiary	177,485	1	101	Subsequent Collection	137,256	-
Hongfujin Precision Electronics (Tianjin) Co., Ltd.	Ingrasys Technology Co., Ltd.	Subsidiary	140,597	6	4,701	Subsequent Collection	-	-
Hongfujin Precision Electronics (Tianjin) Co., Ltd.	Ingrasys Technology USA Inc.	Subsidiary	425,001	3	65,135	Subsequent Collection	-	-
Hongfujin Precision Electronics (Tianjin) Co., Ltd.	Profit New Limited	Subsidiary	27,172,088	3	567,329	Subsequent Collection	-	-

				_	Overdu	ne receivables	_ Amount collected	
Creditor	Counterparty	Relationship with the counterparty	Balance as at December 31, 2020	Turnover rate	Amount	Action taken	subsequent to the balance sheet date	Allowance for doubtful accounts
Hongfujin Precision Electronics (Tianjin) Co., Ltd.	Ingrasys (Singapore) Pte. Ltd.	Subsidiary	\$ 5,580,075	4 \$	-	Subsequent Collection	\$ -	\$ -
Hongfujin Precision Electronics (Tianjin) Co., Ltd.	Cloud Network Technology Singapore Pte. Ltd.	Subsidiary	134,916	3	3,896	Subsequent Collection	-	-
Hongfujin Precision Electronics (Chengdu) Co., Ltd.	Futaihua Industrial (Shenzhen) Co., Ltd.	Subsidiary	266,726	1	1,338	Subsequent Collection	201,679	-
Hongfujin Precision Electronics (Chengdu) Co., Ltd.	Falcon Precision Trading Pte. Ltd.	Subsidiary	220,682,488	1	104,065,498	Subsequent Collection	195,912,096	-
Futaihua Precision Electronics (Chengdu) Co., Ltd.	Hongfujin Precision Electronics (Chengdu) Co., Ltd.	Subsidiary	157,769	1	19,118	Subsequent Collection	20,256	-
Futaihua Precision Electronics (Chengdu) Co., Ltd.	Shenzhenshi Yuzhan Precision Technology Co., Ltd.	Subsidiary	113,992	-	39,806	Subsequent Collection	8,085	-
Fuding (Zhengzhou) Precision Industry Co., Ltd.	Foxconn Interconnect Technology Limited	Subsidiary	294,708	5	-	-	-	-
Fuding (Zhengzhou) Precision Industry Co., Ltd.	Henan Yuzhan Precision Technology Co., Ltd.	Subsidiary	209,482	4	31,831	Subsequent Collection	100,078	-
Yantai Fuhuada Precision Electronics Co., Ltd.	Chongqing Fuyusheng Electronics Technology Co., Ltd.	Subsidiary	267,861	-	267,861	Subsequent Collection	-	-
Yantai Fuhuada Precision Electronics Co., Ltd.	Sharp Universal Technology (Shenzhen) Co., Ltd.	Affiliate	117,862	1	-	-	-	44
AnPinDa Precision Industry (Huizhou) Co., Ltd.	Hongfujin Precision Electronics (Chengdu) Co., Ltd.	Subsidiary	278,193	1	-	-	-	-
Jusda Supply Chain Management International Co., Ltd.	Jusda Energy Technology (Shanghai) Co., Ltd.	Subsidiary	152,304	-	152,304	Subsequent Collection	-	-
System Integration Electronics (Hangzhou) Co., Ltd.	System Integration (Haining) Electronics Co., Ltd.	Subsidiary	786,546	10	-	-	-	-
Nanning Fugui Precision Industrial Co., Ltd.	Mega Well Limited	Subsidiary	27,510,904	2	10,777,769	Subsequent Collection	15,649,897	-
Futaihua Precision Electronics (Zhenzhou) Co., Ltd.	Cloud Network Technology (Samoa) Limited	Subsidiary	1,481,952	2	1,481,952	Subsequent Collection	-	-
Futaihua Precision Electronics (Zhenzhou) Co., Ltd.	IPL International Limited	Subsidiary	14,280,151	4	11,269,567	Subsequent Collection	2,251,259	-
Hongfujin Precision Electronics (Zhenzhou) Co., Ltd.	Foxconn Precision Electronics (Taiyuan) Co., Ltd.	Subsidiary	6,551,636	1	945,599	Subsequent Collection	52,311	-
Hongfujin Precision Electronics (Zhenzhou) Co., Ltd.	Henan Yuzhan Precision Technology Co., Ltd.	Subsidiary	258,651	-	9	Subsequent Collection	9	-
Hongfujin Precision Electronics (Zhenzhou) Co., Ltd.	Foxconn Singapore Pte. Ltd.	Subsidiary	519,791,184	1	-	-	-	-
Hongfujin Precision Electronics (Zhenzhou) Co., Ltd.	Foxconn Brasil Industria e Comercio Ltda.	Subsidiary	2,725,525	1	939,713	Subsequent Collection	-	-

					Overdu	ue receivables	Amount collected	
Creditor	Counterparty	Relationship with the counterparty	Balance as at December 31, 2020	Turnover rate	A	Action taken	subsequent to the balance sheet date	Allowance for doubtful accounts
Hongfujin Precision Electronics (Zhenzhou) Co., Ltd.	Foxconn Hon Hai Technology India Mega Development	Subsidiary	\$ 391,530	- \$	Amount 64,416	Subsequent Collection	\$ 30,039	
Profit New Limited	Ingrasys Technology Co., Ltd.	Subsidiary	22,591,004	2	-	-	-	-
Profit New Limited	Hongfujin Precision Electronics (Tianjin) Co., Ltd.	Subsidiary	6,367,459	2	-	-	-	-
Profit New Limited	Shenzhen Fugui Precision Industrial Co., Ltd.	Subsidiary	614,488	-	-	-	-	-
Profit New Limited	Cloud Network Technology Singapore Pte. Ltd.	Subsidiary	13,498,983	4	-	-	-	-
Mega Well Limited	Cloud Network Technology Singapore Pte. Ltd.	Subsidiary	73,605,543	2	-	-	-	-
Fast Victor Limited	Foxconn Precision Electronics (Taiyuan) Co., Ltd.	Subsidiary	381,171	2	-	-	-	-
Fast Victor Limited	Hon Fujin Precision Industry (Taiyuan) Co., Ltd.	Affiliate	4,250,224	1	-	-	-	1,594
Competition Team Ireland Limited	Foxconn European Manufacturing Services S.R.O.	Subsidiary	480,559	1	273,846	Subsequent Collection	462,689	-
Competition Team Ireland Limited	Honfujin Precision Electronics (Chongqing) Co., Ltd.	Subsidiary	549,645	4	166,621	Subsequent Collection	549,645	-
Competition Team Ireland Limited	Chongqing Jingmei Precision Electronic Co., Ltd.	Subsidiary	132,868	1	-	-	-	-
Foxconn Precision Electronics (Taiyuan) Co., Ltd.	Fast Victor Limited	Subsidiary	139,233,430	1	-	-	-	-
Foxconn Precision Electronics (Taiyuan) Co., Ltd.	Foxconn Brasil Industria e Comercio Ltda.	Subsidiary	1,696,219	1	178,799	Subsequent Collection	178,799	-
Simply Smart Limited	FIH (Hong Kong) Limited	Subsidiary	115,267	2	-	-	-	-
Simply Smart Limited	Foxconn (Far East) Limited	Subsidiary	415,071	1	391,314	Subsequent Collection	-	-
Simply Smart Limited	Futaihua Industrial (Shenzhen) Co., Ltd.	Subsidiary	10,117,620	1	-	-	-	-
Scientific-Atlanta de Mexico S. de R. L. de C. V.	Cloud Network Technology Singapore Pte. Ltd.	Subsidiary	209,900	8	-	-	-	-
Futaihua Precision Electronics (Jiyuan) Co., Ltd.	Jincheng Futaihua Precision Electronic Co., Ltd.	Subsidiary	106,765	1	-	-	-	-
Futaihua Precision Electronics (Jiyuan) Co., Ltd.	Shenzhenshi Yuzhan Precision Technology Co., Ltd.	Subsidiary	129,167	3	24,064	Subsequent Collection	-	-
Futaihua Precision Electronics (Jiyuan) Co., Ltd.	Cloud Network Technology (Samoa) Limited	Subsidiary	1,974,364	2	1,030,403	Subsequent Collection	-	-
Futaihua Precision Electronics (Jiyuan) Co., Ltd.	IPL International Limited	Subsidiary	20,456,185	2	-	-	-	-

				_	Overdu	ie receivables	Amount collected	
Creditor	Countywests	Relationship	Balance as at	Turnover		A 1	subsequent to the balance sheet date	Allowance for
Futaihua Precision Electronics	Counterparty Wuhan Yuzhan Precision Technology	with the counterparty Subsidiary	December 31, 2020 \$ 538,343	rate1 \$	Amount	Action taken	\$ -	\$ -
(Jiyuan) Co., Ltd.	Co., Ltd.	Subsidiary	Ψ 336,343	1 ψ			φ -	ψ -
Gold Charm Limited	Simply Smart Limited	Subsidiary	213,473	1	-	-	-	-
Hongfujin Precision Electrons (Hengyang) Co., Ltd.	FIH (Hong Kong) Limited	Subsidiary	375,830	-	188,349	Subsequent Collection	108,139	-
Hongfujin Precision Electrons (Hengyang) Co., Ltd.	Henan Yuzhan Precision Technology Co., Ltd.	Subsidiary	102,127	1	-	-	-	-
Hongfujin Precision Electrons (Hengyang) Co., Ltd.	Shenzhenshi Yuzhan Precision Technology Co., Ltd.	Subsidiary	409,511	1	49,650	Subsequent Collection	247,769	-
Foxconn Interconnect Technology Limited	Hongfujin Precision Industry (Shenzhen) Co., Ltd.	Subsidiary	103,116	1	26,632	Subsequent Collection	149	-
Foxconn Interconnect Technology Limited	Fu Ding Precision Component (Shenzhen) Co., Ltd.	Subsidiary	635,568	7	229,704	Subsequent Collection	-	-
Foxconn Interconnect Technology Limited	Foxconn (KunShan) Computer Connector Co., Ltd.	Subsidiary	730,866	3	-	-	-	-
Foxconn Interconnect Technology Limited	Hongfujin Precision Industry (Wuhan) Co., Ltd.	Subsidiary	272,898	4	-	-	-	-
Foxconn Interconnect Technology Limited	Hongfujin Precision Electronics (Yantai) Co., Ltd.	Subsidiary	130,073	3	485	Subsequent Collection	-	-
Foxconn Interconnect Technology Limited	Huaian Fulitong Trading Co., Ltd.	Subsidiary	206,558	6	58,547	Subsequent Collection	122,961	-
Foxconn Interconnect Technology Limited	Futaihua Industrial (Shenzhen) Co., Ltd.	Subsidiary	134,303	2	4,139	Subsequent Collection	28,662	-
Foxconn Interconnect Technology Limited	Hongfujin Precision Electronics (Tianjin) Co., Ltd.	Subsidiary	276,931	5	764	Subsequent Collection	84,545	-
Foxconn Interconnect Technology Limited	Foxconn Interconnect Technology Singapore Pte. Ltd.	Subsidiary	299,185	4	4,765	Subsequent Collection	-	-
Foxconn Interconnect Technology Limited	New Beyond Maximum Industrial Limited	Subsidiary	8,197,456	2	-	-	-	-
Foxconn Interconnect Technology Limited	FIT Electronics, Inc.	Subsidiary	1,710,879	3	730,997	Subsequent Collection	546,784	-
Foxconn Interconnect Technology Limited	New Wing Interconnect Technology (Bac Giang) Limited	Subsidiary	2,029,156	4	173,046	Subsequent Collection	581,621	-
Foxconn Interconnect Technology Limited	Shenzhen Fugui Precision Industrial Co., Ltd.	Subsidiary	141,638	5	920	Subsequent Collection	76,321	-
Foxconn Interconnect Technology Limited	Belkin International, Inc.	Subsidiary	2,062,051	2	541,921	Subsequent Collection	158,769	-
Foxconn Interconnect Technology Limited	Pan-International Industrial Corp.	Affiliate	486,629	3	-	-	-	182
Foxconn Interconnect Technology Limited	Tekcon Electronics Corp.	Affiliate	218,532	1	74,577	Subsequent Collection	25,315	82

					Overdu	ue receivables	_ Amount collected	
Creditor	Counterparty	Relationship with the counterparty	Balance as at December 31, 2020	Turnover rate	Amount	Action taken	subsequent to the balance sheet date	Allowance for
Foxconn Interconnect Technology Limited	Avary Holding (Shenzhen) Co., Ltd.	Affiliate	\$ 380,507	3 \$	Amount 1,478	Subsequent Collection	\$ 135,733	
Foxconn Interconnect Technology Limited	Cheng Uei Precision Industry Co., Ltd.	Affiliate	544,617	7	-	-	-	204
New Beyond Maximum Industrial Limited	Fu Ding Precision Component (Shenzhen) Co., Ltd.	Subsidiary	873,922	2	-	-	-	-
New Beyond Maximum Industrial Limited	Foxconn (KunShan) Computer Connector Co., Ltd.	Subsidiary	4,817,614	2	-	-	-	-
Jusda International Limited	Ingrasys Technology Co., Ltd.	Subsidiary	274,872	1	-	-	-	-
Jusda International Limited	Jusda Supply Chain Management International Co., Ltd.	Subsidiary	183,778	1	-	-	-	-
Jusda International Limited	Sharp Jusda Logistics Corp.	Subsidiary	600,617	1	-	-	-	-
Jusda International Limited	Cloud Network Technology Singapore Pte. Ltd.	Subsidiary	273,493	1	-	-	-	-
Jusda International Limited	Jusda Supply Chain Management Corporation	Subsidiary	167,359	-	-	-	-	-
Jusda International Limited	Innolux Corporation	Other related party	121,422	2	-	-	-	46
Big Innovation Holdings Limited	Falcon Precision Trading Limited	Subsidiary	188,055	1	-	-	-	-
Kunshan Fuchengke Precision Electronical Co., Ltd.	Hongfujin Precision Electronics (Yantai) Co., Ltd.	Subsidiary	543,116	1	-	-	-	-
Fushirui Zhengzhou Precision Industry Co., Ltd.	Henan Yuzhan Precision Technology Co., Ltd.	Subsidiary	173,432	-	-	-	-	-
Fushirui Zhengzhou Precision Industry Co., Ltd.	Shenzhenshi Yuzhan Precision Technology Co., Ltd.	Subsidiary	169,688	1	-	-	-	-
Fushirui Zhengzhou Precision Industry Co., Ltd.	IPL International Limited	Subsidiary	128,593	-	-	-	-	-
Hongfuzhun Precision Shenzhen Co., Ltd.	Shenzhenshi Yuzhan Precision Technology Co., Ltd.	Subsidiary	449,833	-	16,349	Subsequent Collection	153,477	-
Hongfuzhun Precision Shenzhen Co., Ltd.	IPL International Limited	Subsidiary	415,640	-	95,953	Subsequent Collection	175,333	-
eCMMS Precision Singapore Pte. Ltd.	Competition Team Technologies USA Inc.	Subsidiary	9,899,413	1	-	-	-	-
eCMMS Precision Singapore Pte. Ltd.	Competition Team Technologies Mexico S.A. De C.V.	Subsidiary	209,858	-	125,379	Subsequent Collection	103,409	-
eCMMS Precision Singapore Pte. Ltd.	Cloud Network Technology Singapore Pte. Ltd.	Subsidiary	2,645,590	-	-	-	-	-
eCMMS Precision Singapore Pte. Ltd.	Sharp Corporation Mexico, S.A. de C.V.	Affiliate	280,856	1	109,833	Subsequent Collection	208,230	105

					Overdu	ie receivables	Amount collected	
Creditor	Country	Relationship	Balance as at	Turnover			subsequent to the	Allowance for
Chengdu Zhunren Technology Co., Ltd.	Counterparty Hongfujin Precision Electronics	with the counterparty Subsidiary	December 31, 2020 \$ 141,006	7 rate 3 \$	Amount 38,740	Action taken Subsequent Collection	\$ -	doubtful accounts  \$ -
Chengua Zhamen Teenhology Co., Eta.	(Chengdu) Co., Ltd.	Subsidiary	Ψ 141,000	5 ψ	30,740	Subsequent Concetion	Ψ	Ψ
Jinchen Hongren Technology Co., Ltd.	Shenzhen Jingjiang Yunchuang Technology Co., Ltd.	Subsidiary	217,763	2	-	-	-	-
HongQing Precision machine Co., Ltd	Hong-Qi Mechatronics (Anhui) Co., Ltd.	Subsidiary	155,840	-	155,391	Subsequent Collection	-	-
New Wing Interconnect Technology (Bac Giang) Limited	Foxconn Interconnect Technology Limited	Subsidiary	6,081,271	6	-	-	-	-
First Special Material (Shenzhen) Limited	LanKao Yude Environment Material Technology Inc.	Subsidiary	117,518	-	-	-	-	-
Ingrasys (Singapore) Pte. Ltd.	Ingrasys Technology Co., Ltd.	Subsidiary	1,485,383	4	-	-	-	-
Ingrasys (Singapore) Pte. Ltd.	Ingrasys Technology USA Inc.	Subsidiary	17,109,444	5	-	-	-	-
Ingrasys (Singapore) Pte. Ltd.	Foxconn Technology CZ S.R.O.	Subsidiary	731,547	3	-	-	-	-
Ingrasys (Singapore) Pte. Ltd.	Ingrasys Technology Korea, Inc.	Subsidiary	737,676	3	-	-	-	-
Ingrasys (Singapore) Pte. Ltd.	Cloud Network Technology Singapore Pte. Ltd.	Subsidiary	115,801	10	-	-	-	-
Ingrasys (Singapore) Pte. Ltd.	Yuzhang Precision Technology Japan Co., Ltd.	Subsidiary	1,158,614	7	-	-	-	-
Ingrasys (Singapore) Pte. Ltd.	Cloud Network Technology Kft.	Subsidiary	367,363	6	-	-	-	-
Ingrasys (Singapore) Pte. Ltd.	Foxconn Brasil Industria e Comercio Ltda.	Subsidiary	492,608	3	-	-	-	-
Foxconn Industrial Internet Co., Ltd.	Shenzhenshi Yuzhan Precision Technology Co., Ltd.	Subsidiary	112,443	2	-	-	-	-
Foxconn OE Technologies Singapore Pte. Ltd.	Foxconn OE Technologies Inc.	Subsidiary	397,702	3	95,982	Subsequent Collection	76,624	-
Hongfujin Precision Electronics (Guiyang) Co., Ltd.	Cloud Network Technology Singapore Pte. Ltd.	Subsidiary	494,758	5	-	-	-	-
Henan Yuzhan Precision Technology Co., Ltd.	Futaihua Precision Electronics (Zhenzhou) Co., Ltd.	Subsidiary	349,070	5	-	-	-	-
Henan Yuzhan Precision Technology Co., Ltd.	Shenzhenshi Yuzhan Precision Technology Co., Ltd.	Subsidiary	2,904,640	2	10	Subsequent Collection	517,525	-
Henan Yuzhan Precision Technology Co., Ltd.	IPL International Limited	Subsidiary	45,515,377	2	3,374,377	Subsequent Collection	8,779,719	-
Jincheng Futaihua Precision Electronic Co., Ltd.	Futaihua Precision Electronics (Zhenzhou) Co., Ltd.	Subsidiary	226,711	2	63,948	Subsequent Collection	12,723	-
Jincheng Futaihua Precision Electronic Co., Ltd.	Cloud Network Technology (Samoa) Limited	Subsidiary	1,862,634	5	-	-	-	-
Jincheng Futaihua Precision Electronic Co., Ltd.	IPL International Limited	Subsidiary	10,690,632	2	931,994	Subsequent Collection	472,228	-

					Overdue receivables		Amount collected	
Creditor	Counterparty	Relationship with the counterparty	Balance as at December 31, 2020	Turnover rate	Amount	Action taken	subsequent to the balance sheet date	Allowance for
Lankao Yufu Precision Technology Co., Ltd.	Futaihua Precision Electronics (Jiyuan) Co., Ltd.	Subsidiary	\$ 147,863	- \$	Amount -	-	\$ -	\$ -
Lankao Yufu Precision Technology Co., Ltd.	Foxconn Singapore Pte. Ltd.	Subsidiary	1,088,832	1	-	-	-	-
LanKao Yude Environment Material Technology Inc.	Shenzhenshi Yuzhan Precision Technology Co., Ltd.	Subsidiary	105,584	1	-	-	-	-
Shenzhenshi Yuzhan Precision Technology Co., Ltd.	Shenzhen Fu Tai Hong Precision Industry Co., Ltd.	Subsidiary	136,285	9	115,070	Subsequent Collection	115,070	-
Shenzhenshi Yuzhan Precision Technology Co., Ltd.	Fujin Precision Industrial (Jincheng) Co., Ltd.	Subsidiary	363,142	2	-	-	-	-
Shenzhenshi Yuzhan Precision Technology Co., Ltd.	Shenzhen Fertile Plan International Logistics Co., Ltd.	Subsidiary	100,885	7	25,875	Subsequent Collection	25,875	-
Shenzhenshi Yuzhan Precision Technology Co., Ltd.	Futaihua Precision Electronics (Zhenzhou) Co., Ltd.	Subsidiary	967,636	2	463,821	Subsequent Collection	320,255	-
Shenzhenshi Yuzhan Precision Technology Co., Ltd.	Futaihua Precision Electronics (Jiyuan) Co., Ltd.	Subsidiary	1,636,082	1	1,551,513	Subsequent Collection	1,486,728	-
Shenzhenshi Yuzhan Precision Technology Co., Ltd.	Henan Yuzhan Precision Technology Co., Ltd.	Subsidiary	1,931,985	2	151,703	Subsequent Collection	151,610	-
Shenzhenshi Yuzhan Precision Technology Co., Ltd.	Jincheng Futaihua Precision Electronic Co., Ltd.	Subsidiary	1,970,100	1	1,018,135	Subsequent Collection	156,324	-
Shenzhenshi Yuzhan Precision Technology Co., Ltd.	Cloud Network Technology (Samoa) Limited	Subsidiary	31,829,797	1	24,578,019	Subsequent Collection	426,927	-
Shenzhenshi Yuzhan Precision Technology Co., Ltd.	Shanxi Yuding Precision Technology Co., Ltd.	Subsidiary	3,760,637	2	3,669,900	Subsequent Collection	1,798,521	-
Shenzhenshi Yuzhan Precision Technology Co., Ltd.	IPL International Limited	Subsidiary	118,138,817	2	38,218,935	Subsequent Collection	11,666,728	-
Shenzhenshi Yuzhan Precision Technology Co., Ltd.	Wuhan Yuzhan Precision Technology Co., Ltd.	Subsidiary	827,149	1	5	Subsequent Collection	5	-
Shenzhenshi Yuzhan Precision Technology Co., Ltd.	Hebi Yuzhan Precision Technology Co., Ltd.	Subsidiary	406,891	1	55	Subsequent Collection	55	-
Shenzhenshi Yuzhan Precision Technology Co., Ltd.	Hengyang Yuzhan Precision Technology Co.,Ltd	Subsidiary	166,252	2	162,156	Subsequent Collection	892	-
Shenzhenshi Yuzhan Precision Technology Co., Ltd.	Hon Fujin Precision Industry (Taiyuan) Co., Ltd.	Affiliate	1,114,914	1	261	Subsequent Collection	261	418
Fuzhun Precision Tooling (Jiashan) Co., Ltd.	Fuding Electronic Technology (Jiashan) Co., Ltd.	Subsidiary	886,749	1	913,279	Subsequent Collection	630,878	-
Nanjing Hongfusharp Precision Electronics Co., Ltd.	Nanjing Sharp Electronics Co., Ltd.	Affiliate	211,918	-	-	-	-	79
Sharp Jusda Logistics Corp.	Sharp Corporation	Affiliate	811,274	2	1,073	Subsequent Collection	1,056	304
Sharp Jusda Logistics Corp.	Sharp Marketing Japan Corporation	Affiliate	329,563	3	454	Subsequent Collection	454	124

				_	Overdue receivables		_ Amount collected	
G. III		Relationship	Balance as at	Turnover			subsequent to the	Allowance for
Creditor Chongqing Fugui Electronics	Counterparty  Mega Well Limited	with the counterparty Subsidiary	December 31, 2020 \$ 1,088,799	rate 8	Amount	Action taken	\$ -	\$ -
Co., Ltd.	wega wen Eminted	Subsidiary	φ 1,000,7 <i>99</i>	8 4	, -	-	<b>.</b>	ф -
Shenzhen Fugui Precision Industrial Co., Ltd.	Hongfujin Precision Electronics (Tianjin) Co., Ltd.	Subsidiary	251,207	2	44,550	Subsequent Collection	44,550	-
Shenzhen Fugui Precision Industrial Co., Ltd.	Nanning Fugui Precision Industrial Co., Ltd.	Subsidiary	609,667	2	-	-	-	-
Shenzhen Fugui Precision Industrial Co., Ltd.	Hongfujin Precision Electronics (Zhengzhou) Co., Ltd.	Subsidiary	101,710	2	-	-	-	-
Shenzhen Fugui Precision Industrial Co., Ltd.	Profit New Limited	Subsidiary	9,454,498	2	654,649	Subsequent Collection	-	-
Shenzhen Fugui Precision Industrial Co., Ltd.	Mega Well Limited	Subsidiary	45,579,915	2	7,447,240	Subsequent Collection	7,221,362	-
Cloud Network Technology Singapore Pte. Ltd.	Ingrasys Technology USA Inc.	Subsidiary	1,121,402	2	699,271	Subsequent Collection	-	-
Cloud Network Technology Singapore Pte. Ltd.	Foxconn CZ S.R.O.	Subsidiary	9,284,326	2	889,086	Subsequent Collection	-	-
Cloud Network Technology Singapore Pte. Ltd.	Funing Precision Component Co., Ltd.	Subsidiary	6,319,921	5	463,510	Subsequent Collection	-	-
Cloud Network Technology Singapore Pte. Ltd.	Hongfujin Precision Electronics (Yantai) Co., Ltd.	Subsidiary	288,234	5	-	-	-	-
Cloud Network Technology Singapore Pte. Ltd.	Hongfujin Precision Electronics (Tianjin) Co., Ltd.	Subsidiary	17,495,842	3	9,246,636	Subsequent Collection	-	-
Cloud Network Technology Singapore Pte. Ltd.	Nanning Fugui Precision Industrial Co., Ltd.	Subsidiary	1,142,396	7	160,580	Subsequent Collection	-	-
Cloud Network Technology Singapore Pte. Ltd.	Mega Well Limited	Subsidiary	182,472	8	35,138	Subsequent Collection	-	-
Cloud Network Technology Singapore Pte. Ltd.	Ingrasys (Singapore) Pte. Ltd.	Subsidiary	9,469,308	3	8,975,781	Subsequent Collection	-	-
Cloud Network Technology Singapore Pte. Ltd.	Hongfujin Precision Electronics (Guiyang) Co., Ltd.	Subsidiary	234,540	4	234,540	Subsequent Collection	-	-
Cloud Network Technology Singapore Pte. Ltd.	Shenzhen Fugui Precision Industrial Co., Ltd.	Subsidiary	840,772	6	-	-	-	-
Cloud Network Technology Singapore Pte. Ltd.	Cloud Network Technology USA Inc.	Subsidiary	15,518,226	2	56,658	Subsequent Collection	-	-
Cloud Network Technology Singapore Pte. Ltd.	IPL International Limited	Subsidiary	180,723	2	-	-	-	-
Cloud Network Technology Singapore Pte. Ltd.	Fuyu Precision Component Co., Ltd.	Subsidiary	513,167	2	-	-	-	-
Cloud Network Technology Singapore Pte. Ltd.	Fuhong Precision Component (Bac Giang) Limited	Subsidiary	4,936,697	8	1,939,884	Subsequent Collection	-	-

				_	Overdu	ue receivables	Amount collected	
		Relationship	Balance as at	Turnover			subsequent to the	Allowance for
Creditor	Counterparty	with the counterparty	December 31, 2020	rate	Amount	Action taken	balance sheet date	
Cloud Network Technology Singapore Pte. Ltd.	Sharp Corporation	Affiliate	\$ 154,134	10	-	-	\$ -	\$ 58
Cloud Network Technology Kft.	Ingrasys (Singapore) Pte. Ltd.	Subsidiary	285,877	8	-	-	-	-
Cloud Network Technology (Samoa) Limited	Foxconn Precision International Limited	Subsidiary	36,937,393	2	-	-	-	-
Shanxi Yuding Precision Technology Co., Ltd.	Jincheng Futaihua Precision Electronic Co., Ltd.	Subsidiary	4,746,462	2	-	-	-	-
Shanxi Yuding Precision Technology Co., Ltd.	Shenzhenshi Yuzhan Precision Technology Co., Ltd.	Subsidiary	317,845	2	-	-	-	-
Shanxi Yuding Precision Technology Co., Ltd.	IPL International Limited	Subsidiary	9,880,211	3	-	-	-	-
Shanxi Yuding Precision Technology Co., Ltd.	Hon Fujin Precision Industry (Taiyuan) Co., Ltd.	Affiliate	121,636	4	-	-	-	46
Cloud Network Technology USA Inc.	Cloud Network Technology Singapore Pte. Ltd.	Subsidiary	2,144,813	4	958,673	Subsequent Collection	-	-
IPL International Limited	Futaihua Precision Electronics (Jiyuan) Co., Ltd.	Subsidiary	369,154	2	-	-	-	-
IPL International Limited	Henan Yuzhan Precision Technology Co., Ltd.	Subsidiary	143,124	10	-	-	-	-
IPL International Limited	Jincheng Futaihua Precision Electronic Co., Ltd.	Subsidiary	205,568	3	-	-	-	-
IPL International Limited	Foxconn Precision International Limited	Subsidiary	168,862,290	3	-	-	-	-
IPL International Limited	Shenzhenshi Yuzhan Precision Technology Co., Ltd.	Subsidiary	189,749	1	-	-	-	-
IPL International Limited	Shanxi Yuding Precision Technology Co., Ltd.	Subsidiary	304,122	2	-	-	-	-
Jusda Supply Chain Management Corporation	Jusda International Limited	Subsidiary	127,242	-	-	-	-	-
Fu Sheng Optoelectronics Technology (Kunshan) Co., Ltd	Foxconn Interconnect Technology Limited	Subsidiary	128,758	7	-	-	-	-
Hon Fu Cheng Precision Electronics (Chengdu) Co., Ltd.	Falcon Precision Trading Pte. Ltd.	Subsidiary	42,390,872	1	-	-	-	-
Fortunebay Technology Pte Ltd.	FIH (Hong Kong) Limited	Subsidiary	363,141	1	-	-	-	-
Fortunebay Technology Pte Ltd.	Futaihua Industrial (Shenzhen) Co., Ltd.	Subsidiary	381,554	2	-	-	-	-
Fortunebay Technology Pte Ltd.	Hongfujin Precision Electronics (Chengdu) Co., Ltd.	Subsidiary	629,555	3	-	-	-	-
Fortunebay Technology Pte Ltd.	Nanning Fugui Precision Industrial Co., Ltd.	Subsidiary	110,580	1	-	-	-	-

				_	Overdue receivables		Amount collected	
G. P.		Relationship	Balance as at	Turnover			subsequent to the	Allowance for
Creditor	Counterparty	with the counterparty	December 31, 2020	rate	Amount	Action taken	balance sheet date	
Fortunebay Technology Pte Ltd.	Hongfujin Precision Electronics (Zhengzhou) Co., Ltd.	Subsidiary	\$ 1,675,658	1 5	-	-	\$ -	\$ -
Fortunebay Technology Pte Ltd.	Foxconn Precision Electronics (Taiyuan) Co., Ltd.	Subsidiary	202,460	3	-	-	-	-
Fortunebay Technology Pte Ltd.	Shenzhen Fugui Precision Industrial Co., Ltd.	Subsidiary	101,013	1	-	-	-	-
Fortunebay Technology Pte Ltd.	Cloud Network Technology Singapore Pte. Ltd.	Subsidiary	249,350	1	-	-	-	-
Wuhan Yuzhan Precision Technology Co., Ltd.	Futaihua Precision Electronics (Jiyuan) Co., Ltd.	Subsidiary	2,165,329	3	993,138	Subsequent Collection	-	-
Wuhan Yuzhan Precision Technology Co., Ltd.	IPL International Limited	Subsidiary	128,021	2	-	-	-	-
Hebi Yuzhan Precision Technology Co., Ltd.	Futaihua Precision Electronics (Zhenzhou) Co., Ltd.	Subsidiary	190,681	4	-	-	-	-
Hebi Yuzhan Precision Technology Co., Ltd.	Futaihua Precision Electronics (Jiyuan) Co., Ltd.	Subsidiary	203,664	3	93,883	Subsequent Collection	93,686	-
Hebi Yuzhan Precision Technology Co., Ltd.	Henan Yuzhan Precision Technology Co., Ltd.	Subsidiary	1,010,625	2	9,209	Subsequent Collection	9,209	-
Hebi Yuzhan Precision Technology Co., Ltd.	Jincheng Futaihua Precision Electronic Co., Ltd.	Subsidiary	213,161	2	156,411	Subsequent Collection	61,406	-
Hebi Yuzhan Precision Technology Co., Ltd.	Shenzhenshi Yuzhan Precision Technology Co., Ltd.	Subsidiary	140,397	2	19,967	Subsequent Collection	19,967	-
Hebi Yuzhan Precision Technology Co., Ltd.	Hon Fujin Precision Industry (Taiyuan) Co., Ltd.	Affiliate	122,028	4	-	-	-	46
Shenzhen Jingjiang Yunchuang Technology Co., Ltd.	Shenzhen Fu Tai Hong Precision Industry Co., Ltd.	Subsidiary	117,742	3	-	-	-	-
Shenzhen Jingjiang Yunchuang Technology Co., Ltd.	Jinchen Hongren Technology Co., Ltd.	Subsidiary	183,370	3	-	-	-	-
Triple Win Technology (JinCheng) Co., Ltd.	Triple Win Technology (Shenzhen) Co., Ltd.	Subsidiary	132,243	3	-	-	-	-
Triple Win Technology (JinCheng) Co., Ltd.	Best Ever Industries Limited	Subsidiary	237,751	2	-	-	-	-
Bang Tai International Logistics Co., Ltd.	Jusda International Limited	Subsidiary	188,572	-	77	Subsequent Collection	744	-
FII USA Inc.	Ingrasys Technology USA Inc.	Subsidiary	264,973	2	264,973	Subsequent Collection	-	-
Hengyang Yuzhan Precision Technology Co.,Ltd	Henan Yuzhan Precision Technology Co., Ltd.	Subsidiary	250,246	2	-	-	-	-
Hengyang Yuzhan Precision Technology Co.,Ltd	Shenzhenshi Yuzhan Precision Technology Co., Ltd.	Subsidiary	325,982	2	574	Subsequent Collection	574	-
NSG Technology Inc.	Cloud Network Technology USA Inc.	Subsidiary	348,505	4	-	-	-	-

						Overd	ie receivables	_ Amount co	ollected	
		Relationship	В	alance as at	Turnover			subsequen	t to the	Allowance for
Creditor	Counterparty	with the counterparty	Dece	mber 31, 2020	rate	Amount	Action taken	balance sh	eet date	doubtful accounts
Fuhong Precision Component (Bac Giang) Limited	Foxconn Interconnect Technology Limited	Subsidiary	\$	406,630	3 \$	298,412	Subsequent Collection	\$	59,544	\$ -
Fuhong Precision Component (Bac Giang) Limited	Cloud Network Technology Singapore Pte. Ltd.	Subsidiary		9,903,744	6	1,750,128	Subsequent Collection	1,3	309,295	-
Jusda International Supply Chain Management (Vietnam) Company Limited	Funing Precision Component Co., Ltd.	Subsidiary		130,391	1	-	-		-	-

Note: Receivables from purchases of materials on behalf of the counterparty.

## Hon Hai Precision Industry Co., Ltd. and Subsidiaries Significant inter-company transactions during the reporting period For the year ended December 31, 2020

Table 7

Expressed in thousands of TWD (Except as otherwise indicated)

							Transaction	
Number			Relationship					Percentage of consolidated total operating
(Note 1)	Company name	Counterparty	(Note 2)	General ledger account	Amo	ount	Transaction terms	revenues or total assets (Note 4)
0	Hon Hai Precision Industry Co., Ltd.	Foxconn (Far East) Limited and subsidiaries	Subsidiary	Accounts receivable \$	\$ 2	212,609,094	Note 3	6
0	Hon Hai Precision Industry Co., Ltd.	Foxconn (Far East) Limited and subsidiaries	Subsidiary	Other receivables		80,371,002	Note 3	2
0	Hon Hai Precision Industry Co., Ltd.	Hongfujin Precision Electronics (Zhenzhou) Co., Ltd.	Subsidiary	Other receivables	3	15,062,012	Note 3	9
0	Hon Hai Precision Industry Co., Ltd.	Futaihua Industrial (Shenzhen) Co., Ltd.	Subsidiary	Other receivables	1	23,416,745	Note 3	3
0	Hon Hai Precision Industry Co., Ltd.	Hongfujin Precision Electronics (Chengdu) Co., Ltd.	Subsidiary	Other receivables	1	64,757,798	Note 3	4
0	Hon Hai Precision Industry Co., Ltd.	Foxconn Precision Electronics (Taiyuan) Co., Ltd.	Subsidiary	Other receivables	1	21,703,410	Note 3	3
0	Hon Hai Precision Industry Co., Ltd.	Hongfujin Precision Electronics (Zhenzhou) Co., Ltd.	Subsidiary	Accounts receivable	1	82,896,630	Note 3	5
0	Hon Hai Precision Industry Co., Ltd.	Foxconn (Far East) Limited and subsidiaries	Subsidiary	Purchases	1,3	341,301,281	Note 3	25
0	Hon Hai Precision Industry Co., Ltd.	Foxconn (Far East) Limited and subsidiaries	Subsidiary	Accounts payable	4	85,919,793	Note 3	13
0	Hon Hai Precision Industry Co., Ltd.	Fast Victor Limited	Subsidiary	Purchases	2	244,876,314	Note 3	5
0	Hon Hai Precision Industry Co., Ltd.	Fast Victor Limited	Subsidiary	Accounts payable	1	42,103,340	Note 3	4
0	Hon Hai Precision Industry Co., Ltd.	Falcon Precision Trading Limited	Subsidiary	Purchases	1	63,042,265	Note 3	3
0	Hon Hai Precision Industry Co., Ltd.	Competition Team Technologies Limited	Subsidiary	Purchases	1	08,917,755	Note 3	2
0	Hon Hai Precision Industry Co., Ltd.	Best Leap Enterprises Limited	Subsidiary	Purchases		59,199,249	Note 3	1
0	Hon Hai Precision Industry Co., Ltd.	Foxconn European Manufacturing Services S.R.O.	Subsidiary	Purchases		56,538,012	Note 3	1
1	Funing Precision Component Co., Ltd.	Cloud Network Technology Singapore Pte. Ltd.	Subsidiary	Sales		64,705,866	Note 3	1
2	Futaihua Industrial (Shenzhen) Co., Ltd.	Foxconn Image & Printing Product Pte. Ltd.	Subsidiary	Accounts receivable	1	41,345,213	Note 3	4
2	Futaihua Industrial (Shenzhen) Co., Ltd.	Best Leap Enterprises Limited	Subsidiary	Sales		74,351,380	Note 3	1
2	Futaihua Industrial (Shenzhen) Co., Ltd.	Foxconn Image & Printing Product Pte. Ltd.	Subsidiary	Sales	3	17,067,631	Note 3	6
3	Hongfujin Precision Electronics (Tianjin) Co., Ltd.	Profit New Limited	Subsidiary	Sales	1	09,414,661	Note 3	2

Transaction Relationship Number Percentage of consolidated total operating (Note 2) (Note 1) Company name Counterparty General ledger account Transaction terms revenues or total assets (Note 4) Amount Hongfuiin Precision Electronics Falcon Precision Trading Pte. Ltd. \$ 6 4 Subsidiary Accounts receivable 220,682,488 Note 3 (Chengdu) Co., Ltd. Hongfujin Precision Electronics Falcon Precision Trading Limited 3 Subsidiary Sales 167,333,752 Note 3 (Chengdu) Co., Ltd. Hongfujin Precision Electronics Falcon Precision Trading Pte. Ltd. Subsidiary Sales 523,291,141 Note 3 10 (Chengdu) Co., Ltd. Nanning Fugui Precision Mega Well Limited 1 Subsidiary Sales 65.936.963 Note 3 Industrial Co., Ltd. 14 Hongfujin Precision Electronics Foxconn Singapore Pte. Ltd. Subsidiary 519,791,184 Accounts receivable Note 3 (Zhenzhou) Co., Ltd. Hongfujin Precision Electronics Competition Team Technologies Subsidiary Sales 184,482,545 Note 3 3 (Zhenzhou) Co., Ltd. Limited Hongfujin Precision Electronics Foxconn Singapore Pte. Ltd. Subsidiary Sales 1,098,043,400 Note 3 20 (Zhenzhou) Co., Ltd. Profit New Limited Cloud Network Technology Subsidiary Sales 54,247,417 Note 3 Singapore Pte. Ltd. Mega Well Limited Cloud Network Technology Subsidiary Accounts receivable 73,605,543 Note 3 2 Singapore Pte. Ltd. Mega Well Limited Cloud Network Technology Subsidiary Sales 3 181,156,056 Note 3 Singapore Pte. Ltd. Foxconn Precision Electronics Fast Victor Limited Subsidiary Accounts receivable 139,233,430 Note 3 4 (Taiyuan) Co., Ltd. Foxconn Precision Electronics Fast Victor Limited Sales 6 Subsidiary 315,839,440 Note 3 (Taiyuan) Co., Ltd. Ingrasys (Singapore) Pte. Ltd. Ingrasys Technology USA Inc. Subsidiary Sales 71,618,500 Note 3 Henan Yuzhan Precision Technology IPL International Limited Subsidiary Accounts receivable 45,515,377 Note 3 1 Co., Ltd. Henan Yuzhan Precision Technology IPL International Limited Subsidiary Sales 94,534,161 2 11 Note 3 Co., Ltd. 3 Shenzhenshi Yuzhan Precision IPL International Limited Subsidiary Accounts receivable 118,138,817 Note 3 Technology Co., Ltd. Shenzhenshi Yuzhan Precision 12 IPL International Limited Subsidiary Sales 178,305,468 Note 3 3 Technology Co., Ltd. Shenzhen Fugui Precision Mega Well Limited Subsidiary Accounts receivable 45,579,915 Note 3 Industrial Co., Ltd. Shenzhen Fugui Precision Mega Well Limited Subsidiary Sales 103,840,345 Note 3 2 13 Industrial Co., Ltd. Cloud Network Technology Hongfujin Precision Electronics Subsidiary Sales 56,695,905 Note 3 Singapore Pte. Ltd. (Tianjin) Co., Ltd. Cloud Network Technology Foxconn Precision International Subsidiary Accounts receivable 36,937,393 Note 3 15 (Samoa) Limited Limited 15 Cloud Network Technology Foxconn Precision International Subsidiary Sales 65,256,338 Note 3 (Samoa) Limited Limited 5 IPL International Limited Foxconn Precision International Subsidiary Accounts receivable 168,862,290 Note 3 16

Limited

						1141104441011	
Number			Relationship				Percentage of consolidated total operating
(Note 1)	Company name	Counterparty	(Note 2)	General ledger account	 Amount	Transaction terms	revenues or total assets (Note 4)
16	IPL International Limited	Foxconn Precision International Limited	Subsidiary	Sales	\$ 404,505,181	Note 3	8
17	Hon Fu Cheng Precision Electronics (Chengdu) Co., Ltd.	Falcon Precision Trading Pte. Ltd.	Subsidiary	Accounts receivable	42,390,872	Note 3	1
17	Hon Fu Cheng Precision Electronics (Chengdu) Co., Ltd.	Falcon Precision Trading Pte. Ltd.	Subsidiary	Sales	61,709,371	Note 3	1

Transaction

- Note 1: The information of transactions between the Company and the consolidated subsidiaries should be noted in "Number" column.
  - (1) Number 0 represents the Company.
  - (2) The consolidated subsidiaries are numbered in order from number 1.
- Note 2: The transaction relationships with the counterparties are as follows:
  - (1) The Company to the consolidated subsidiary.
  - (2) The consolidated subsidiary to the Company.
  - (3) The consolidated subsidiary to another consolidated subsidiary.
- Note 3: The prices and terms to related parties were not significantly different from transactions with third parties, except for particular transactions with no similar transactions to compare with. For these transactions, the prices and terms were determined in accordance with mutual agreements.
- Note 4: In calculating the ratio, the transaction amount is divided by consolidated total assets for balance sheet accounts and is divided by consolidated total revenues for income statement accounts.
- Note 5: For balance sheet accounts, transactions exceeding 1% of the consolidated total assets should be disclosed; for income statement accounts, transactions exceeding 1% of the consolidated total revenue should be disclosed.

  All the transactions had been eliminated when preparing consolidated financial statements.
- Note 6: Part of above transactions with related parties were based on the financial statements of the company for the same period which were not audited by independent accountants.

Expressed in thousands of TWD (Except as otherwise indicated)

				Initial investment amount		Shares held as at December 31, 2020						
Investor	Investee	Location	Main business activities	_	Balance December 31, as a 2020	2019	Number of shares	Ownership(%)	Book value		Investment income (loss) recognised by the Company for the year ended December 31, 2020	Footnote
Hon Hai Precision Industry Co., Ltd.	Foxconn (Far East) Limited	Cayman Islands	Investment holding	\$	230,694,843 \$	230,694,843	8,061,628,748	100 \$	1,242,109,242	\$ 55,175,150	\$ 55,379,703	Note 1
Hon Hai Precision Industry Co., Ltd.	Sharp Corporation	Japan	Manufacture and sale of digital intelligence appliances, communication systems, electronic equipment and display equipment and related parts		34,432,479	34,432,479	130,000,000	24	49,739,004	2,500,510	1,517,694	Note 6 · 9
Hon Hai Precision Industry Co., Ltd.	eCMMS Precision Singapore Pte. Ltd.	Singapore	Manufacture and sale of computer and data processing equipment		12,799,049	18,520,849	343,010,000	100	13,921,576	70,678	70,678	
Hon Hai Precision Industry Co., Ltd.	Hyield Venture Capital Co., Ltd.	Taiwan	Investment holding		7,399,903	7,399,903	1,174,960,419	98	24,369,250	207,070	195,473	Note 1
Hon Hai Precision Industry Co., Ltd.	Bao Shin International Investment Co., Ltd.	Taiwan	Investment holding		2,998,500	2,998,500	1,128,730,000	100	18,687,591	809,993	809,993	
Hon Hai Precision Industry Co., Ltd.	Margini Holdings Limited	British Virgin Islands	Investment holding		8,907,895	8,907,895	275,980,200	100	17,654,483	80,303	80,303	Note 1
Hon Hai Precision Industry Co., Ltd.	Ambit International Ltd.	British Virgin Islands	Investment holding		2,393,965	1,788,146	74,572,281	100	47,110,538	7,796,973	7,796,973	
Hon Hai Precision Industry Co., Ltd.	Foxconn Holdings B.VNetherland	Netherlands	Investment holding		6,486,934	6,486,934	108,355,209	100	10,392,297	( 207,452)	( 207,443)	Note 1
Hon Hai Precision Industry Co., Ltd.	Fenix Industria De Eletronicos Ltda.	Brazil	Manufacture of computer wifi card and wifi module		539,450	539,450	53,333,780	99	733,475	85,695	85,240	
Hon Hai Precision Industry Co., Ltd.	Foxconn Moebgindustria De Eletronicos Ltda-Brazil	Brazil	Products including FTV/DVR/Bluetooth module/set-top box and optical network terminals		348,977	348,977	24,315,201	100	239,291	( 2,892)	( 2,892)	
Hon Hai Precision Industry Co., Ltd.	Foxconn Technology Co., Ltd.	Taiwan	Design sales, and manufacturing of Mag/AI casing and mechanic parts		481,782	481,782	139,725,803	10	10,734,572	4,686,123	466,108	Note 1 \ 2

					Balance	Balance		0 1:		Net profit (loss) of the investee for	(loss) recognised by the Company	
Investor	Investee	Location	Main business activities	as at	December 31, as 2020	2019	Number of shares	Ownership (%)	Book value	December 31, 2020 I	for the year ended December 31, 2020	Footnote
Hon Hai Precision Industry Co., Ltd.	Foxconn Holding Ltd.	British Virgin Islands	Investment holding	\$	46,728,413 \$		1,521,951,926	100 \$	57,113,648	\$ 7,127,091	\$ 7,127,091	Note 1
Hon Hai Precision Industry Co., Ltd.	Hon Yuan International Investment Co., Ltd.	Taiwan	Investment holding		1,611,500	1,611,500	341,678,900	100	4,383,636	186,890	186,787	Note 1
Hon Hai Precision Industry Co., Ltd.	Hon Chi International Investment Co., Ltd.	Taiwan	Investment holding		1,500,500	1,500,500	300,280,000	100	3,951,508	167,408	167,394	Note 1
Hon Hai Precision Industry Co., Ltd.	Foxconn Singapore Pte. Ltd.	Singapore	Investment holding		12,416,394	9,259,474	403,837,543	100	12,820,196	104,907	104,907	Note 1
Hon Hai Precision Industry Co., Ltd.	Foxconn Sa B.V.	Netherlands	Investment holding		3,247,330	3,247,330	72,163,188	100	1,491,237	( 34,533) (	34,533)	
Hon Hai Precision Industry Co., Ltd.	Pan-International Industrial Corporation	Taiwan	Manufacture and marketing of cables		2,042,398	2,042,398	107,776,254	21	2,629,393	790,495	137,719	Note 1 \cdot 3
Hon Hai Precision Industry Co., Ltd.	Lin Yih International Investment Co., Ltd.	Taiwan	Investment holding		904,411	904,411	96,900,000	100	828,923	43,560	43,293	
Hon Hai Precision Industry Co., Ltd.	Syntrend Creative Park Co., Ltd.	Taiwan	Retail of office machinery and equipment and electronic appliances, and information software services		1,836,463	1,836,463	183,646,250	75	944,362	( 25,224) (	18,868)	
Hon Hai Precision Industry Co., Ltd.	Premier Image Technology (H.K) Ltd.	Hong Kong	Purchase and the sales of cameras and related parts		22,311	22,311	1,404,936	2	100,547	196,529	3,903	Note 4
Hon Hai Precision Industry Co., Ltd.	Altus Technology Inc.	Taiwan	Rental and leasing		1,444,555	1,444,555	65,810,751	65	461,965	( 29,460) (	19,028)	Note 5
Hon Hai Precision Industry Co., Ltd.	Asia Pacific Telecom Co., Ltd.	Taiwan	Special approval enterprise of type I telecommunications, manufacturing of wired (wireless) communication equipment and apparatus		16,821,609	16,821,609	1,253,026,812	33	11,304,979	( 5,819,980) (	1,885,421)	Note 7
Hon Hai Precision Industry Co., Ltd.	Ennoconn Corporation	Taiwan	Design and manufacture of single board computer, embedded board, industrial motherboard		166,927	166,927	484,860	1	177,991	3,155,383	3,383	Note 8 · 11

Investment income

				Balance	Balance				Net profit (loss) of the investee for	(loss) recognised by the Company	
				as at December 31,			Ownership			for the year ended	
Investor	Investee	Location	Main business activities	2020	2019	Number of shares	(%)	Book value	December 31, 2020 I	December 31, 2020	Footnote
Hon Hai Precision Industry Co., Ltd.	Foxtron Vehicle Technologies Co., Ltd.	Taiwan	Complete electric vehicles design and development, including technical authorisation and transfer. Also offering complete solutions for autonomous driving systems, new energy power and IoV systems	\$ 7,850,321	\$ -	785,032,075	51 \$	7,731,843	(\$ 223,010) (	\$ 113,738)	
Hon Hai Precision Industry Co., Ltd.	Socle Technology Corp	Taiwan	Design, manufacture and sale of electronic components and software	211,386	-	21,138,600	40	134,847	3,938	101	
Hon Hai Precision Industry Co., Ltd.	Others	Others		163,843	163,843	-	-	96,985	( 10,735) (	10,737)	Note 10
Foxconn (Far East) Limited and subsidiaries	Sharp Corporation	Japan	Manufacture and sale of digital intelligence appliances, communication systems, electronic equipment and display equipment and related parts	24,973,175	24,973,175	91,780,370	18	35,126,517	2,500,510	1,094,814	Note 6 · 9
Hyield, Hon Yuan, Bao Shin and Hon Chi	Foxconn Technology Co., Ltd.	Taiwan	Design sales, and manufacturing of Mag/AI casing and mechanic parts	1,992,567	1,992,567	277,194,573	20	21,512,964	4,686,123	924,872	Note 2 \ 11
Hon Yuan, Bao Shin, Hon Chi and Hon Yiing	Pan-International Industrial Corporation	Taiwan	Manufacture and marketing of cables	560,639	560,639	29,620,041	6	754,136	790,495	37,897	Note 3 \ 11
Hyield, Hon Yuan, Bao Shin, Lin Yih and Hon Chi	CyberTAN Technology, Inc.	Taiwan	Manufacture, design and marketing of wireless network equipment	357,397	357,397	35,122,013	11	576,928	23,575	4,047	Note 11
Hyield, Hon Yuan, Bao Shin and Hon Chi	G-TECH Optoelectronics Corporation	Taiwan	Manufacture of glass, glass products and electronics components	1,669,704	1,669,704	46,270,023	22	271,709	( 293,123) (	68,426)	Note 11
Hyield, Hon Yuan, Bao Shin and Hon Chi	Foxsemicon Integrated Technology Inc.	Taiwan	Manufacture of semiconductor machinery and sales of computer components	915,164	592,583	14,557,088	18	962,459	1,242,002	197,878	Note 11
Hyield, Hon Yuan, Bao Shin and Hon Chi	Ennoconn Corporation	Taiwan	Design and manufacture of single board computer, embedded board, industrial motherboard	1,017,326	1,017,326	34,889,116	38	3,638,871	3,155,383	248,812	Note 8 \ 11

Investment income

				Balance as at Decemb		Balance at December 31,		Ownership		of the investee for by	ss) recognised the Company the year ended	
Investor	Investee	Location	Main business activities	2020		2019	Number of shares	(%)	Book value	December 31, 2020 Dece	ember 31, 2020	Footnote
Hon Chi, Hon Yuan, Bao Shin, and Hyield	Foxnum Technology Co., Ltd.	Taiwan	Manufacture and sales of machinery, computer and peripheral devices	\$ 819	9,762 \$	614,762	40,528,316	100 \$	23,404	(\$ 43,847) (\$	40,088)	Note 11
Hyield	Antec Electronic System Co., Ltd.	Taiwan	Manufacture of cable, electronic equipment and electron component of motor vehicles	97	0,000	970,000	60,010,000	100	182,459	69,254	105,821	Note 11
Hyield	Burrage Capital Healthcare Offshore Fund II, Ltd.	Cayman Islands	s Investment holding	44	1,300	441,300	15,000,000	100	388,793	( 358,820) (	358,820)	Note 11
Bao Shin, Hyield, Hon Yuan and Hon Chi	Fitipower Integrated Technology Inc.	Taiwan	Manufacture of integrated circuit/semi-conductor machinery and sales of computer components	58.	5,000	585,000	45,450,167	27	1,286,020	731,828	179,322	Note 11
Hyield and Lin Yih	Taiwan Intelligent Fiber Optic Network Co., Ltd.	Taiwan	Leasing of FTTH wideband loop, FTTH wideband internet service, and ethernet leased circuit	80	8,158	808,158	56,601,286	21	576,445	( 135,626) (	27,928)	Note 11
Bao Shin and FIH Mobile Limited	Advanced Optoelectronic Technology Inc.	Taiwan	Development, test, manufacture, sales of SMD LEDs, imports, exports and sales of these material and semi-manufactured goods	35.	3,120	353,120	17,559,000	12	321,076	( 110,627) (	13,031)	Note 11
Bao Shin, Hyield, and Lin Yih	Healthconn Corporation	Taiwan	Consultancy of health checkup software, machine, and health care	27	6,170	276,170	24,637,025	55	585,904	118,033	56,420	Note 11
Bao Shin, Hon Chi and Hyield	Asia Pacific Telecom Co., Ltd.	Taiwan	Special approval enterprise of type I telecommunications, manufacturing of wired (wireless) communication equipment and apparatus	3,04.	5,178	3,045,178	302,022,004	8	2,525,458	( 5,819,980) (	453,577)	Note 7 × 11
Bao Shin	Aurora Telecom Corporation	Taiwan	Sales of mobile phones and its accessories and activate mobile number	27	3,444	273,444	12,777,765	30	241,006	( 74,310) (	21,929)	Note 11
Bao Shin, Hyield, Hon Yuan and Hon Chi	Zhong Yang Technology Co., Ltd.	Taiwan	Research and development, manufacturing and sales of mold, digital lens assembly and lens coating	90	6,334	906,334	18,486,687	27	526,731	123,054	29,331	Note 11

Investment income

										Investment income	
									Net profit (loss)	(loss) recognised	
				Balance	Balance				of the investee for	by the Company	
				as at December 31,	as at December 31,		Ownership		the year ended	for the year ended	
Investor	Investee	Location	Main business activities	2020	2019	Number of shares	(%)	Book value	December 31, 2020	December 31, 2020	Footnote
Hvield, Hon Yuan	Others	Others		\$ 2,425,981	\$ 1,953,798			\$ 2,153,476	\$ 621.263	\$ 186,944	Note 10

Shares held as at December 31, 2020

Initial investment amount

Bao Shin, Lin Yih and Hon Chi

- Note 1: The investment income recognised for this year had eliminated unrealised gain or loss on the transactions between the Company and its investees.
- Note 2: The Company and the direct and indirect investee companies own 29.48% of Foxconn Technology Co., Ltd.'s outstanding shares.
- Note 3: The Company and its subsidiaries, directly and indirectly, own 26.51% of Pan International Industrial Corporation's outstanding shares.
- Note 4: The Company and the direct and indirect investee companies own 99.96% of Premier Image Technology (H.K) Ltd.'s outstanding shares.
- Note 5: The Company and the direct and indirect investee companies own 100% of Altus Technology Inc.'s outstanding shares.
- Note 6: The Company and the direct and indirect investee companies own 41.74% of Sharp Corporation's outstanding shares.
- Note 7: The Company and the direct and indirect investee companies own 40.74% of Asia Pacific Telecom Co., Ltd.'s outstanding shares. The number of shares disclosed above is the number of shares after the conversion of Asia Pacific Telecom Co., Ltd.
- Note 8: The Company and the direct and indirect investee companies own 38.19% of Ennoconn Corporation's outstanding shares.
- Note 9: In August 2016, the Group purchased ordinary shares newly issued by Sharp Corporation with a total price of \$59,166,997 (¥194,968,461 thousand), amounting to approximately 44.55% of equity. The Group's gain or loss on investment recognised in current period includes estimated patent amortisation of \$696,100 arising from acquisition cost allocation and accounting principle exchange adjustment \$4,446,715.
- Note 10: Due to the amount is insignificant, combined disclosure is adopted.
- Note 11: Hyield Venture Capital Co., Ltd. is referred to as Hyield, Hon Chi International Investment Co., Ltd. is referred to as Hon Yuan International Investment Co., Ltd. is referred to as Bao Shin, Lin Yih International Investment Co., Ltd. is referred to as Hon Yiing.
- Note 12: Because the foreign holding investee companies prepare consolidated financial statements only, the disclosure of the company's investments over which the Company has significant influence or control, directly or indirectly, is only disclosed to the level of the holding company.

## Hon Hai Precision Industry Co., Ltd. and Subsidiaries Information on investments in Mainland China For the year ended December 31, 2020

Table 9

Ltd.

Expressed in thousands of TWD (Except as otherwise indicated)

Investee in Mainland China		Paid-in capital	method Note 1	Accumulated amount of remittance from Taiwan to Mainland China as of January 1, 2020	Amount remitted Mainland Amount rem to Taiwan for t December Remitted to Mainland China	d China/ nitted back the year ended 31, 2020 Remitted back to Taiwan	as of December 31, 2020	Net income of investee for the year ended December 31, 2020	held by the Company (direct or indirect)	for the year ended December 31, 2020	Book value of investments in Mainland China as of December 31, 2020	Accumulated amount of investment income remitted back to Taiwan as of December 31, 2020	Footnote
FIH Precision Component (Beijing) Co., Ltd.	Manufacturing of telecommunication cases	\$ 1,959,424	2	\$ -	\$ -	\$ -	\$ -	(\$ 110,338)	62.38	(\$ 68,424)	\$ 7,548,509	\$ -	Note 2
Industry	Manufacturing and processing of computer cases, computer peripherals, etc.	1,493,776	2	142,400	-	-	142,400	( 431,411)	100	( 431,411)	( 305,915)	124,173	Note 2
	Manufacturing and marketing of computer cases, micro ribbon connectors for terminals, etc.	5,084,250	2	-	-	-	-	( 1,930,827)	62.38	( 1,197,370)	11,438,837	-	Note 2
Foxconn Precision Component (Shenzhen) Co., Ltd.	Manufacturing of connectors, micro ribbon connectors for terminals, micro-computers, mouse cables, monitor cables, etc.	1,732,723	2	85,440	-	-	85,440	24,974	100	24,974	2,159,305	-	Note 2
Honxun Electrical Industry (Hangzhou) Co., Ltd.	Manufacturing and marketing of computer cases, micro ribbon connectors for terminals, etc.	3,611,264	2	-	-	-	-	321,546	62.38	199,401	6,115,115	-	Note 2
Hongzhun Precision Tooling (Shenzhen) Co.,	Manufacturing and marketing of computer cases and computer peripherals, etc.	427,200	2	-	-	-	-	44,624	100	44,624	700,159	-	Note 2

Investee in Mainland China	Main business activities	Paid-in capital	Investment method Note 1	Accumulated amount of remittance from Taiwan to Mainland China as of January 1, 2020	Amount remitted Mainland Amount remitted to Taiwan for December Remitted to Mainland China	d China/ nitted back the year ended	amount of remittance from Taiwan to Mainland China	Net income of investee for the year ended December 31, 2020	held by	Investment income (loss) recognised by the Company for the year ended December 31, 2020	Book value of investments in Mainland China as of December 31, 2020	Accumulated amount of investment income remitted back to Taiwan as of December 31, 2020	Footnote
Foxconn Computer Connectors (Kunshan) Co., Ltd.		\$ 1,270,208	_	\$ 142,400			\$ 142,400		·	(\$ 849,877)	-		Note 2
Fu Ding Precision Component (Shenzhen) Co., Ltd.	Manufacturing and marketing of connectors, micro ribbon connectors for terminals, etc.	1,367,040	2	-	-	-	-	760,124	75.15	581,077	7,367,366	-	Note 2
Hong Fujin Precision Industrial	Manufacturing and marketing of computer case and computer peripherals, etc.	4,813,120	2	-	-	-	-	9,974,636	100	9,974,636	125,556,134	997,370	Note 2
Foxconn Electronic Industrial Development (Kunshan) Co., Ltd.	Manufacturing and marketing of computer cases, micro ribbon connectors for terminals, etc.	3,531,520	2	1,594,880	-	-	1,594,880	42,885	75.15	32,783	3,616,715	-	Note 2
Futaijie Science & Technology Development (Shenzhen) Co., Ltd.	Manufacturing and design of computer components keyboards, etc.	341,760	2	-	-	-	-	34,385	100	34,385	784,031	-	Note 2
Fuhong Precision Component	Manufacturing and marketing of connectors, micro ribbon connectors for terminals, etc.	327,520	2	-	-	-	-	83,633	100	83,633	1,064,407	61,802	Note 2
Hongzhun Precision Tooling (Kunshan) Co., Ltd.	Manufacturing and marketing of computer cases and computer peripherals, etc.	2,449,280	2	-	-	-	-	( 99,585)	100	( 99,585)	8,309,667	77,466	Note 2
Kangzhun Electronic Technology (Kunshan) Co., Ltd.	Manufacturing and marketing of computer components, computer peripherals, etc.	4,158,080	2	825,920	-	-	825,920	257,801	100	257,801	6,510,945	-	Note 2 Note 14

			Investment	Accumulated amount of remittance from Taiwan to Mainland China	Amount remitted Mainland Amount rer to Taiwan for t December	d China/ nitted back he year ended	-	Net income of investee for the year			investments in Mainland China	Accumulated amount of investment income remitted back to Taiwan as of	
Investee in Mainland China	Main business activities	Paid-in capital	method Note 1	as of January 1, 2020	Remitted to Mainland China	Remitted back to Taiwan	as of December 31, 2020	ended December 31, 2020	(direct or indirect)	for the year ended December 31, 2020	as of December 31, 2020	December 31, 2020	Footnote
Futaikang Precision Component (Shenzhen) Co., Ltd.	Manufacturing and marketing of computer cases, micro ribbon	\$ 163,760			\$ -			\$ 34,952	100	\$ 34,952			Note 2
Fujin Precision Industrial (Jincheng) Co., Ltd.	Manufacturing and marketing of computer cases	18,996,160	2	9,996,480	-	-	9,996,480	( 34,168)	100	( 34,168)	34,529,889	-	Note 2
Honyeh Precision Component (Kunshan) Co., Ltd.	Manufacturing and marketing of computer components	165,184	2	-	-	-	-	13,548	100	13,548	434,684	41,296	Note 2
Triple Win Technology (Shenzhen) Co., Ltd.	Sales of plugs and micro ribbon connectors for terminals, computer casing and peripheral metal compressor modules, metal or metallic carbonised ejection module or compressor modules and rubber or plastic ejection modules or compressor modules	1,224,640	2	1,224,640	-	-	1,224,640	3,470,963	100	3,470,963	7,690,065		Note 2
Foxway Precision Industry (Hangzhou) Co., Ltd.	Manufacturing and marketing of router components	356,000	2	-	-	-	-	23,498	100	23,498	1,112,720	-	Note 2
Hongfutai Precision Electronics (Yantai) Co., Ltd.	Manufacturing and marketing of auto digital signal process device and components	6,506,256		-	-	-	-	2,878,492	100	2,878,492	12,820,300	-	Note 2
Shunsin Technology (Zhong Shan) Limited	Manufacturing and marketing of high frequency wireless communication module and integrated circuit (IC).	3,030,692	2	697,760	-	-	697,760	915,873	59.64	546,227	5,625,371	-	Note 2

			Investment	Accumulated amount of remittance from Taiwan to Mainland China	Amount remitted Mainlan Amount ret to Taiwan for December	d China/ mitted back the year ended	Accumulate amount of remittance Taiwan to Mainland Ch	from	Net income of vestee for the year	Ownership held by the Company	(loss) r	nent income recognised Company	Book value of investments in Mainland China	Accumulated amount of investment income remitted back to Taiwan as of	
Investee in			method	as of January 1,	Remitted to	Remitted back			ended December	(direct or		year ended	as of December	December 31,	
Mainland China Fuxiang Precision Industry (Kunshan) Co., Ltd.	·	Paid-in capital \$ 4,699,200	Note 1 2	\$\frac{2020}{\\$712,000}	Mainland China \$ -	to Taiwan -	\$ 31, 2020 \$ 712,	,000 \$	31, 2020 743,359	indirect) 100	\$	743,359	31, 2020 \$ 16,336,881	\$ -	Footnote Note 2
Dong Guan Hong Song Precision Component Co., Ltd.	Manufacturing and marketing of keypad and computer components	284,800	2	-	-	-		-	8,511	100		8,511	442,068	-	Note 2
FIH (Tian Jin) Precision Industry Co., Ltd.	Manufacturing and marketing of wireless phone and components	1,503,744	2	-	-	-		- (	229,749)	62.38	(	142,475)	( 1,941,086)	-	Note 2
Fugion Material Technology (Shenzhen) Co., Ltd.	Manufacturing and marketing of potassium aurous cyanide	378,851	2	-	-	-		-	66,131	70		46,292	364,962	-	Note 2
Antec Automotive Electric System (Kunshan) Co., Ltd.	Manufacturing and marketing of automobiles	270,702	2	142,400	-	-	142,	,400 (	90,629)	100	(	90,629)	11,245	-	Note 2
Foxconn Precision Electronics (Yantai) Co., Ltd.	Manufacturing and marketing of telecommunication peripherals	4,670,720	2	933,796	-	-	933,	,796	129,474	100		129,474	2,704,563	-	Note 2
Premier Image Technology (China) Co., Ltd.	Manufacturing and sale of cameras	4,322,240	2	18,512	-	-	18,	,512	117,700	100		117,700	5,753,405	-	Note 2
Fu Zhun Precision Tooling (Huaian) Co., Ltd.	Designing, manufacturing and ) marketing of computer components	2,825,216	2	-	-	-		-	219,049	100		219,049	4,856,556	-	Note 2
Fu Yu Electronical Technology (Huaian) Co., Ltd.	Designing and marketing of connectors and cables	7,581,376	2	4,841,600	-	-	4,841,	,600	676,013	75.15		516,778	8,505,869	-	Note 2

			Investment	Accumulated amount of remittance from Taiwan to Mainland China	Amount remitted Mainlan Amount red to Taiwan for December	d China/ mitted back the year ended	Accumulated amount of remittance from Taiwan to Mainland China	Net income of investee for the year	Ownership held by the Company	Investment income (loss) recognised by the Company	Book value of investments in Mainland China	Accumulated amount of investment income remitted back to Taiwan as of	
Investee in			method	as of January 1,	Remitted to	Remitted back		ended December	(direct or	for the year ended		December 31,	
	Main business activities	-	Note 1	2020	Mainland China		31, 2020	31, 2020	indirect)	December 31, 2020	31, 2020	2020	Footnote
CJ Electric System Co., Ltd.	marketing of automobiles	\$ 78,383	2		\$ -	\$ -		(\$ 2,932)		(\$ 1,466)		\$ -	Note 2
Foxconn Precision Electronics (Taiyuan) Co., Ltd.	Manufacturing and marketing of micro ribbon connectors for terminals, etc.	13,485,280	2	2,047,557	-	-	2,047,557	570,519	100	570,519	44,160,422	-	Note 2
Avary Holding (Shenzhen) Co., Limited	Manufacturing and marketing of rigid single (double) sided PCB, rigid multilayer PCB, flexible multilayer PCB and other PCB	10,117,146	2	-	-	-	-	12,583,711	27.71	3,487,047	26,051,482	-	Note 2
Futaijing Precision Electronics (Beijing) Co., Ltd.	Manufacturing and marketing of micro ribbon connectors for terminals, etc.	2,136,000	2	-	-	-	-	( 73,165)	62.38	( 45,372)	1,926,294	-	Note 2
FIH Precision Electronics (Lang Fang) Co., Ltd.	Manufacturing and marketing of cell phone and components	13,542,240	2	-	-	-	-	( 5,607,367)	62.38	( 3,477,315)	10,826,761	-	Note 2
Foxconn Good Field Precision Industry (Dalian) Co., Ltd.	Manufacturing and marketing of electronics calculator and components	76,727	2	-	-	-	-	4,877	40	1,951	6,621	-	Note 2
Fuyu Energy Technology (Kunshan) Co., Ltd.	Manufacturing and marketing of micro ribbon connectors for terminals	569,600	2	-	-	-	-	23,906	100	23,906	616,621	-	Note 2
Hongfujin Precision Industry (Wuhan) Co., Ltd.	Manufacturing and marketing of computer and digital camera components	8,338,944	2	5,493,792	-	-	5,493,792	934,968	100	934,968	20,043,318	-	Note 2
Hongfujin Precision Electronics (Yantai) Co., Ltd.	Manufacturing and marketing of computer components	2,016,384	2	-	-	-	-	2,609,178	100	2,609,178	42,975,427	-	Note 2

Investee in			Investment method	Accumulated amount of remittance from Taiwan to Mainland China as of January 1,	Amount remitted Mainlan Amount ret to Taiwan for December Remitted to	d China/ mitted back the year ended	Accumulated amount of remittance from Taiwan to Mainland China as of December	Net income of investee for the year ended December	Ownership held by the Company (direct or	Investment income (loss) recognised by the Company for the year ended	Book value of investments in Mainland China as of December	Accumulated amount of investment income remitted back to Taiwan as of December 31,	
	Main business activities	Paid-in capital	Note 1	2020	Mainland China	to Taiwan	31, 2020	31, 2020	indirect)	December 31, 2020	31, 2020	2020	Footnote
FIH (Nanjing) Communications Co., Ltd.	Manufacturing and s marketing of handset and components	\$ 498,400	2	\$ -	\$ -	\$ -	\$ -	\$ 62,509	62.38	\$ 38,764	\$ 229,369	\$ -	Note 2
Foxconn (Nanjing) Software Co., Ltd.	Computer software, hardware and other digital product	911,360	2	-	-	-	-	136,529	100	136,529	1,637,345	-	Note 2
Fu Tai Kang Electronics Development (Yantai) Ltd.	Marketing of computer chassis and metal stamping parts	1,708,800	2	1,708,800	-	-	1,708,800	( 1,140)	100	( 1,140)	782,731	-	Note 2
Foxconn (Shenyang) Precision Industry Co., Ltd.	Numeric control machine tool manufacturing	1,632,251	2	-	-	-	-	12,442	69.23	8,614	1,146,780	-	Note 2
Fu Ding Electronic Technology (Jiashan) Co., Ltd.	Manufacturing and marketing of computer components and molds	8,401,600	2	7,547,200	-	-	7,547,200	2,523,710	100	2,523,710	31,198,114	-	Note 2
Fuhuajie Industrial (Shenzhen) Co., Ltd.	Manufacturing and marketing of microcomputer and liquid crystal display	3,275,200	2	3,275,200	-	-	3,275,200	70,639	100	70,639	2,561,463	-	Note 2
GDS Software (Shenzhen) Co., Ltd.	Computer software, hardware and other digital product	327,520	2	284,800	-	-	284,800	11,747	100	11,747	348,929	-	Note 2
Futaihua Industrial (Shenzhen) Co., Ltd.	Manufacturing and marketing of microcomputer, cell phone and components	10,537,600	2	10,537,600	-	-	10,537,600	22,192,864	100	22,192,864	250,616,375		Note 2
Dongguan Yihong Precisio Tooling Co., Ltd	Design and manufacture n of precision molds	262,742	2	-	-	-	-	138	25.71	35	95,087	-	Note 2

Investee in			method	Accumulated amount of remittance from Taiwan to Mainland China as of January 1,	Amount remitted Mainland Amount remitted to Taiwan for the December Remitted to	d China/ nitted back the year ended : 31, 2020  Remitted back	amount of remittance from Taiwan to Mainland China as of December	Net income of investee for the year ended December	(direct or	for the year ended	Book value of investments in Mainland China as of December	Accumulated amount of investment income remitted back to Taiwan as of December 31,	
Mainland China Kunshan Eson	Main business activities  Design and manufacture	Paid-in capital \$ 1,678,176	Note 1 2	\$ -	Mainland China \$ -		\$ 31, 2020	\$ 31, 2020 \$ 30,628	25.71	December 31, 2020 \$ 7,874		\$ -	Footnote Note 2
Precision	of precision molds and mechanical parts for consumer electrical products	,,,,,,,,		•	•		•			,,,,		•	
	Design and manufacture of precision molds and mechanical parts for consumer electrical products	667,079	2	-	-	-	-	( 29,307)	25.71	( 7,535)	79,613	-	Note 2
Yantai Eson Precision Electronics Co., Ltd.	Manufacturing and marketing of monitoring device	306,602	2	-	-	-	-	( 8,221)	25.71	( 2,114)	94,662	-	Note 2
Guangzhou OED Technologies Co., Ltd.	Manufacturing and marketing of molding and tooling	353,556	2	56,960	-	-	56,960	160,516	5.76	-	56,960	-	Note 2
Hongfujin Precision Electronics (Chongqing) Co., Ltd.	Manufacturing and marketing of computer chassis and metal stamping parts	5,429,712	2	5,429,712	-	-	5,429,712	1,191,826	100	1,191,826	8,922,130	-	Note 2
Innovation (Beijing) Software Development Co., Ltd.	Design and publish of computer software	434,127	2	74,048	-	-	74,048	( 21,434)	8.88	-	74,048	-	Note 2
Hongfujin Precision Electronics (Zhengzhou) Co., Ltd.	Manufacturing and marketing of cell phone and components	56,960,000	2	48,416,000	-	-	48,416,000	6,072,886	100	6,072,886	122,308,889	-	Note 2
Hongfujin Precision Electronics (Chengdu) Co.,	Manufacturing and marketing of tablet PC	27,056,000	2	14,240,000	-	-	14,240,000	2,016,587	100	2,016,587	65,148,117	-	Note 2

Ltd.

			Investment	Accumulated amount of remittance from Taiwan to Mainland China	Amount remitted Mainland Amount ren to Taiwan for t December	d China/ nitted back he year ended	Accumulated amount of remittance from Taiwan to Mainland China	Net income of investee for the year	Ownership held by the Company	(loss) recognised	Book value of investments in Mainland China	Accumulated amount of investment income remitted back to Taiwan as of	
Investee in	No. 1 1 1 1 1 1 1 1 1 1 1 1 1 1 1 1 1 1 1	D.11	method	as of January 1,	Remitted to	Remitted back		ended December	(direct or	for the year ended	as of December	December 31,	F
Mainland China	Main business activities Manufacturing and	Paid-in capital \$ 1,139,200	Note 1	\$ 284,800	Mainland China \$ -	to Taiwan	\$ 284,800	\$ 118,705	75.15	December 31, 2020 \$ 90,744	\$ 1,592,864	\$ -	Footnote Note 2
Industry (Zhengzhou) Co., Ltd.	marketing of new electronic components	ų 1,137,200	2	ψ 201,000	<b>*</b>	Ţ	201,000	110,703	73.13	, , , , , , , , , , , , , , , , , , ,	ų 1,572,001	Ψ	11016 2
Precision	Manufacturing and marketing of new electronic components	484,160	2	484,160	-	-	484,160	149,754	100	149,754	( 2,778,629)	-	Note 2
Fujun Precision Electronics (Chongqing) Co., Ltd.	Manufacturing and marketing of switches and routers	427,200	2	427,200	-	-	427,200	8,348	100	8,348	371,247	-	Note 2
Futaihua Precision Electronics (Chengdu) Co., Ltd.	Manufacturing and marketing of compression molding plastic injection mold and metal	1,480,960	2	1,480,960	-	-	1,480,960	137,263	100	137,263	2,478,941	-	Note 2
Anpinda Precision Industry (Huizhou) Co., Ltd.	Manufacturing and marketing of computer components and microcomputers	1,424,000	2	1,139,200	-	-	1,139,200	207,976	100	207,976	1,361,616	-	Note 2
Nanning Futaihong Precision industry Co., Ltd.	Manufacturing and marketing of cell phone	1,424,000	2	-	-	-	-	163,084	62.38	101,134	883,935	-	Note 2
WWW (Jincheng) Co., Ltd.	Manufacturing and marketing of lens module	854,400	2	872,600	-	-	872,600	8,224	100	8,224	( 1,634,951)	-	Note 2
UER Technolog (Shenzhen) Corporation	y Manufacturing and marketing of lithium battery	164,804	2	-	-	-	-	42,952	43.79	18,809	10	-	Note 2
Tianjin Funayuanchuang Technology Co., Ltd.	Manufacturing and g marketing of liquid crystal display components	768,960	2	484,160	-	-	484,160	105,002	99.38	104,351	6,180	-	Note 2

			Investment	Accumulated amount of remittance from Taiwan to Mainland China	Amount remitted Mainland Amount rer to Taiwan for t December	d China/ nitted back he year ended	amount of remittance from Taiwan to Mainland China	Net income of investee for the year	held by the Company	Investment income (loss) recognised by the Company	investments in Mainland China	Accumulated amount of investment income remitted back to Taiwan as of	
Investee in Mainland China	Main business activities	Paid-in capital	method Note 1	as of January 1, 2020	Remitted to Mainland China	Remitted back to Taiwan	as of December 31, 2020	ended December 31, 2020	(direct or indirect)	for the year ended December 31, 2020	as of December 31, 2020	December 31, 2020 Footno	noto
Fuyu Energy Technology (Funing) Co., Ltd.	Engaged in the production and marketing of operating solar energy battery business	\$ 1,566,400		\$ 1,566,400				·	100	\$ 52,073			
Futaijing Precision Electronics (Yantai) Co., Ltd.	Manufacturing and marketing of handset component product	569,600	2	-	-	-	-	91,138	62.38	56,518	1,005,111	- Note	÷ 2
Hongfujin Precision Industry (Hengyang) Co., Ltd.	Manufacturing and marketing of holder, metal and plastic honing machines, hot melt machine, marking machine, laminating machine, laser	1,082,240	2	1,082,240	-	-	1,082,240	118,449	100	118,449	3,597,603	- Note	÷ 2
Innocom Technology (Chongqing) Co., Ltd.	Manufacturing of LCD related products, modules, components and systems	85,440	2	113,178	-	-	113,178	( 109)	100	( 109)	( 89,860)	- Note	≥ 2
Funeng New Energy Technology Service (Nanyang) Co., Ltd.	Electromechanical telecommunications and circuit equipment installation	170,880	2	-	-	-	-	( 592)	100	( 592)	215,067	- Note	÷ 2
Interface Technology (Chengdu) Co., Ltd.	Manufacturing and marketing of LCD modules and related materials	9,077,410	2	726,240	-	-	726,240	3,606,581	22.54	812,923	6,976,490	- Note	<b>≥</b> 2
Changchun Leiguan Environmental Plastic Products Co., Ltd.	Manufacturing and marketing of articles for the conveyance or packing of goods, of plastics	157,210	2	157,210		-	157,210	( 6,975)	100	( 6,975)	91,170	- Note	ė 2
Changchun Chentai Technology Co., Ltd.	Manufacturer of degradable plastic resin	456,250	2	387,812	-	-	387,812	( 9,936)	85	( 8,446)	316,549	- Note	≥ 2

Investee in			Investment method	Accumulated amount of remittance from Taiwan to Mainland China as of January 1,	Amount remitted Mainland Amount rer to Taiwan for t  December  Remitted to	d China/ nitted back the year ended	•	Net income of investee for the year ended December	Ownership held by the Company (direct or	Investment income (loss) recognised by the Company for the year ended	Book value of investments in Mainland China as of December	Accumulated amount of investment income remitted back to Taiwan as of December 31,	
Mainland China	Main business activities	Paid-in capital	Note 1	2020	Mainland China	to Taiwan	31, 2020	31, 2020	indirect)	December 31, 2020		2020	Footnote
Changchun Yongtai Technology Co., Ltd.	Manufacturer of degradable plastic resin	\$ 45,568	2	\$ 45,568		\$ -	\$ 45,568	(\$ 947)	85	(\$ 805)	\$ 50,116	\$ -	Note 2
Fu Hon Yuan (Shenzhen) Environmental Technology Ltd.	Environmental technology development and wholesale of pollution controlling equipments	5,696	2	-	-	-	-	6,237	87.98	5,487	232,358	-	Note 2
Scienbizip Consulting (Shenzhen) Co., Ltd.	Management and consulting services	125,312	2	-	-	-	-	( 61,903)	51	( 31,571)	432,646	-	Note 2
Guizhou Funayuan Chuang Technology Co., Ltd.	Manufacturing and marketing of liquid crystal display components	1,167,680	2	1,167,680	-	-	1,167,680	( 222,157)	99.38	( 220,780)	713,183	-	Note 2
Chongqing Hongteng Technology Co., Ltd.	Manufacturing and marketing of connectors for optical fibres, optical fibre bundles or cables	85,440	2	-	-	-	-	6,751	75.15	5,161	148,569	-	Note 2
Fujian 101 Education Technology Co., Ltd.	Online education and related application	-	2	-	-	-	-	( 483)	-	( 217)	-	-	Note 2
Fuguikang Precision Electronics (Guizhou) Co., Ltd.	Mobile phones, tablet computers and video game accessories for R&D	569,600	2	569,600	-	-	569,600	48,738	100	48,738	( 701,579)	-	Note 2
Ur Materials (Shenzhen) Co., Ltd.	Manufacturing and marketing of acrylonitrile-butadiene- styrene (ABS) copolymers in primary forms, waste, parings and scrap of polymers of styrene, other polystyrene in primary forms	341,760	2	341,760	-	-	341,760	83,415	100	83,415	1,096,235	-	Note 2

Investee in			method	Accumulated amount of remittance from Taiwan to Mainland China as of January 1,	Amount remitted Mainlan Amount rer to Taiwan for December Remitted to	d China/ nitted back the year ended 31, 2020 Remitted back		om Net in na investee er ended I	December	(direct or	(loss) to by the for the	nent income recognised Company year ended	investments in Mainland China as of December	Accumulated amount of investment income remitted back to Taiwan as of December 31,	
Mainland China Foxconn Industrial	Main business activities  Manufacture and sale of multifunctional		Note 1 2	\$ 24,505,037	Mainland China \$ -	to Taiwan	\$ 24,505,0	<u></u>	, 2020 74,980,558	indirect) 84.05		ber 31, 2020 63,277,288	\$ 383,020,033	\$ 11,947,749	Footnote Note 2
	. industrial robot														
Shenzhen Hongzhi Yunchuang Technology Co., Ltd.	Manufacture and sale of injection or compression moulds for metal or metal carbides	427,200	2	427,200	-	-	427,2	00 (	40,953)	100	(	40,953)	367,158	-	Note 2
Synergy Technology (Chengdu) Co., Ltd.	Manufacture and sale of TFT-LCD related products, display modules, components and systems	1,495,200	2	-	-	-		- (	25,901)	50.48	(	13,075)	-	-	Note 2
Fu Jin Ji Network Technology (Henan) Co., Ltd.	Wholesale, software design, machine leasing and maintenance services	435,460	2	78,222	-	-	78,2	22 (	88,872)	100	(	88,872)	648,726	-	Note 2
Jusda Supply Chain Management International Co., Ltd.	Truck freight transportation, cargo transportation, ocean freight transportation forwarding services, civil aviation transportation; warehousing and storage, computer and appliance and telecommunication facilities repair and maintenance	9,850,586	2	1,454,473	-	-	1,454,4	73	1,268,461	65.53		897,373	10,094,834	-	Note 2
Chongqing Yuanchuang Technology & Research Industrial Development Co., Ltd.	Design, development, and manufacturing of automotive molds, fixtures, and gauges.	452,007	2	-	-	-		- (	23,839)	31.11	(	7,416)	169,761	-	Note 2

				Accumulated amount of	Amount remitted Mainland	d China/	amount		0 1:		D 1 1 C	Accumulated amount of	
				remittance from Taiwan to	Amount rer		of remittance from Taiwan to	Net income of	Ownership held by	Investment income (loss) recognised	Book value of	investment income remitted back to	
			Investment	Mainland China	to Taiwan for to December		Mainland China		-		investments in Mainland China	Taiwan as of	
Investee in			method	as of January 1,	Remitted to	Remitted back	_	ended December	(direct or	for the year ended	as of December	December 31,	
Mainland China	Main business activities	Paid-in capital	Note 1	2020	Mainland China	to Taiwan	31, 2020	31, 2020	indirect)	December 31, 2020	31, 2020	2020	Footnote
Charming International Leasing Co., Ltd.	Financial leasing	\$ 854,400	2	\$ 213,600	\$ -	\$ -	\$ 213,600	\$ 27,426	100	\$ 27,426	\$ 1,376,072	\$ -	Note 2
Kunshan Nano New Material Technology Co., Ltd.	Other articles solely for industrial use, of plastics, sandpaper, cutting-oil, waxes, grease, lubricating	3,106	2	56,960	-	-	56,960	-	9.45	-	56,960	-	Note 2
Shenzhen Jing Huang Technology Co., Ltd.	Communication products technology development, import and export and wholesale of electronic equipment and components	10,404	2	18,651	-	-	18,651	1,340	40	536	8,289	-	Note 2 Note 3
Fushirui Precision Industry (Jiyuan) Co., Ltd.	Machining centres, other automatic data processing machines, presented in the form of systems	19,936	2	-	-	-	-	-	100	-	-	-	Note 2
Kunshan Fuchengke Precision Electronic Co., Ltd.	Design and manufacture of Surface Mount Technology	712,000	2	712,000	-	-	712,000	162,521	100	162,521	1,030,441	-	Note 2
Fu Cheng Ke Precision Electronics (Yantai) Co., Ltd.	Design and manufacture of Surface Mount Technology	-	2	213,600	-	-	213,600	-	-	-	-	-	Note 2
Fuhuake Precision Industry	Manufacture of audiovisual electric products, lighting equipment, wired communication equipment, electronic parts and components, computers and computing peripheral equipments, cars, optical instruments, bare printed circuit boards of recorded media	358,669	2	256,320	-	-	256,320		-	_	-	-	Note 2

Investee in	Main business activities	Paid in capital	Investment method Note 1	Accumulated amount of remittance from Taiwan to Mainland China as of January 1, 2020	Remitted to	d China/ mitted back the year ended r 31, 2020 Remitted back	amount of remittance from Taiwan to Mainland China	Net income of investee for the year ended December 31, 2020	Ownership held by the Company (direct or indirect)	Investment income (loss) recognised by the Company for the year ended December 31, 2020	Book value of investments in Mainland China as of December 31, 2020	Accumulated amount of investment income remitted back to Taiwan as of December 31, 2020	Footnote
Fushirui Chengdu Precision Industry Co., Ltd.	Manufacture and sale of automation equipment and other automatic data processing machines and customs			\$ 199,360	Mainland China \$ -	-	\$ 199,360	- — <u> </u>	100	(\$ 303)	·	. —	Note 2
Hongfuzhun Precision Shenzhen Co., Ltd.	Manufacture and sale of automation equipment and other automatic data processing machines and customs	341,760	2	341,760	-	-	341,760	( 149,784)	100	( 149,784)	360,245	-	Note 2
Hongqing Precision Machine Co., Ltd.	Manufacture and sales of comprehensive processors (automation equipment)	394,016	2	394,016	-	-	394,016	( 144,013)	100	( 144,013)	422,289	-	Note 2
Fushirui Precision Industry (Jincheng) Co., Ltd.	Machining centres, other automatic data processing machines, presented in the form of systems	116,768	2	116,768	-	-	116,768	18,932	100	18,932	166,631	-	Note 2
Fushirui Precision Industry (Zhengzhou) Co., Ltd.	Manufacture and sale of automation equipment and other automatic data processing machines and customs	213,104	2	227,840	-	-	227,840	13,940	100	13,940	299,619	-	Note 2
Fumeng Electronical Technology (Heze) Co., Ltd.	Manufacturer of Electric conductors for a voltage not exceeding 1000V	142,400	2	-	-	-	-	( 70,853)	75.15	( 54,164)	( 24,757)	-	Note 2
Hesheng Qin Electronic Technology (Shenzhen) Co.,	Design of computer, computer peripherals and molds	70,820	2	3,986	-	-	3,986	1,980	5	-	3,986	-	Note 2

Ltd.

Investee in			method	Accumulated amount of remittance from Taiwan to Mainland China as of January 1,	Amount remitted Mainland Amount removed to Taiwan for the December Remitted to	d China/ nitted back he year ended	amo of remitta Taiwa Mainland as of De	unt nce from an to d China cember	Net income of investee for the year ended December	Ownership held by the Company (direct or	for the year ended	Book value of investments in Mainland China as of December	Accumulated amount of investment income remitted back to Taiwan as of December 31,	
Mainland China		Paid-in capital	Note 1	2020	Mainland China	to Taiwan	31, 2		31, 2020	indirect)	December 31, 2020	31, 2020	2020	Footnote
First Special Material (Shenzhen) Limited	General merchandise wholesale, wholesale of chemical materials and products, technology development and sales of computer software, machinery and equipment rental and repair business	\$ 854,400	2	\$ 125,312	\$ -	\$ -	\$	125,312	(\$ 3,755)	96.23	(\$ 3,614)	\$ 209,043	\$ -	Note 2
Beijing Jide Network Technology Limited	Electronic shopping and mail order, computer software design, computer system integration services and other information providers services	561,481	2	85,440	-	-		85,440	-	6.38	-	85,440	-	Note 2
Rich Dreams Network Technology (Shenzhen) Limited	Electronic shopping and mail-order, commodity brokerage, information management and professional education services	45,568	2	45,568	-	-		45,568	103	100	103	46,601	-	Note 2
Interface Optoelectronics (SZ) Co., Ltd.	Production and sale of the touch monitors	2,739,776	2	-	-	-		-	2,815,356	22.54	634,581	2,587,048	-	Note 2
Shenzhen Nano Photoelectric Co., Ltd.	Research and development of optoelectronic products, technical services	591,904	2	9,850	-	-		9,850	-	9.45	-	9,850	-	Note 2
First Special Material (Henan) Limited	Chemical products, optical film, protection and development film, tape, glue, adhesives, inks, coatings, grinding fluid, cutting oil, plastic products, sandpaper, grinding wheel, design, manufacture, sale, leasing, warranty, service and abrasive of materials and its spare parts	299,040	2	299,040	-	-		299,040	3,031	96.23	2,917	298,871	-	Note 2

				Accumulated amount of remittance from Taiwan to Mainland China	Amount remitted Mainland Amount remitted to Taiwan for the December	d China/ mitted back the year ended	amount of remittance from Taiwan to Mainland China	Net income of investee for the year			investments in Mainland China	Accumulated amount of investment income remitted back to Taiwan as of	
Investee in Mainland China	Main business activities	Paid-in capital	method Note 1	as of January 1, 2020	Remitted to Mainland China	Remitted back to Taiwan	as of December 31, 2020	ended December 31, 2020	(direct or indirect)	for the year ended December 31, 2020	as of December 31, 2020	December 31, 2020	Footnote
_	n Metal cutting tools, industrial automatic control system device, CNC machine tools, automatic test equipment and vertical multi-joint robot, automated overhead dimensional storage equipment, portable microcomputers, digital player, and production and marketing business of mold standard parts	\$ 996,800		\$ 996,800			\$ 996,800	- <u>-                                    </u>		(\$ 130,354)	-0		Note 2
Jin Ji Full Precision Machinery (Wuhan) Co., Ltd.	Metal or metal carbides by injection molding, compression molding, rubber or plastic with mold	996,800	2	996,800	-	-	996,800	65,526	100	65,526	1,266,606	-	Note 2
Fuyu Properties (Shanghai) Co., Ltd.	Industrial design e- commerce business, other specialized design services, car rental, other general merchandise retail, computers and peripherals, software, retail communications equipment, audio-visual equipment retail, automobile spare parts and supplies retail	8,102,444	2	7,120,000		-	7,120,000	( 142,406)	83.13	( 118,382)	5,794,762	-	Note 2
Fuhuake Precision Industry (Guizhou) Co., Ltd.	Design, processing and manufacturing operations of surface- mount circuit board	854,400	2	854,400	-	-	854,400	14,379	100	14,379	920,283	-	Note 2
Lankao Yufu Precision	Development, manufacturing and marketing of optical lenses, glass product and metal fitting	10,701,203	2	10,537,600	-	-	10,537,600	( 477,745)	100	( 477,745)	8,549,343	-	Note 2

Investee in	M. in horizon anticiti	Deld in central	method	Accumulated amount of remittance from Taiwan to Mainland China as of January 1,	Amount remitted Mainlan Amount ret to Taiwan for December Remitted to	d China/ nitted back the year ended : 31, 2020  Remitted back	as of December	Net income of investee for the year ended December	(direct or	(loss) recognised by the Company for the year ended	investments in Mainland China as of December	Accumulated amount of investment income remitted back to Taiwan as of December 31,	Partner
Mainland China Lankao Yude Environment Material Technology Inc.	Main business activities  Manufacturing and marketing of carton, color boxes and packaging boxes	Paid-in capital \$ 1,281,600	Note 1 2	\$ 1,281,600	Mainland China \$ -	to Taiwan	\$ 1,281,600	\$ 31, 2020	indirect) 100	\$ 56,306	i	\$ -	Note 2
Jin Ji Full Precision Machinery (Huaian) Co., Ltd.	Manufacturing of metal moulds, metal processing, metal surface treatment and manufacturing of industrial plastic products	-	2	-	-	-	-	-	-	-	-	-	Note 4
Interface Optoelectronics (Wuxi) Co., Ltd.	Production and sale of the touch monitor	370,240	2	-	-	-	-	125,712	22.54	28,335	182,315	-	Note 2
Hongfusheng Precision Electronics (Zhengzhou) Co., Ltd.	Manufacturing of 3G or higher mobile communication cell phones as well as design and manufacturing of metal and non-metal moulds	422,449	2	106,800	-	-	106,800	17,076	100	17,076	994,529	-	Note 2
Nxera Information Technology (Shenzhen) Co., Ltd.	Computer software and hardware; technological development of communication products; internet platform; technological development, service and consultation of surveillance system; consultation of business management' market planning and marking; domestic trade and business in imports and exports	25,964	2					( 14,131)	37.88	( 5,353	) ( 13,610)	-	Note 2

Investee in Mainland China	Main husingas activities	Doid in comital	Investment method Note 1	Accumulated amount of remittance from Taiwan to Mainland China as of January 1, 2020	Amount remitted Mainland Amount remitted to Taiwan for the December Remitted to Taiwan for the Decembe	d China/ mitted back the year ended r 31, 2020 Remitted back	amount of remittance from Taiwan to Mainland China	Net income of investee for the year ended December 31, 2020	(direct or	(loss) recognised	Book value of investments in Mainland China as of December 31, 2020	Accumulated amount of investment income remitted back to Taiwan as of December 31, 2020	Costnote
Qi Ding Technology Qinhuangdao Co., Ltd.	Main business activities  Development, manufacturing and sales of large and medium electronic calculators, portable calculators, new electronic parts and components, electronic equipment, fine blanking dies, mould standard parts, other parts and accessories; house leasing; wholesale of electronic products; import and export of goods	\$ 2,087,946		\$ -	Mainland China \$ -	\$ -		\$ 118,400	37.96	\$ 44,945			Note 2
Fuyang Soleros Technology (Nanyang) Co., Ltd.	Investment, procurement, sales, management of new energy including PV, system integration and coordinative measures and equipment; application and consultation service of related technologies	3,915,351	2	-	-	-	-	( 51,362)	100	( 51,362)	3,775,902	-	Note 2
Efeihu (Yantai) Limited	Touring information service, ticket agent, warehousing, int'l trade and commission agent, retail of electronics, repair of electronic appliance and online retailing	87,092	2	58,054	-	-	58,054	23,505	70	16,454	110,540	-	Note 2
Kunshan Nano Environmental Protection Technology Co., Ltd.	Design and assembly of environment protection electronic devices and water processors; sale of self-produced products; wholesale of cosmetics	20,190	2	-	-	-	-	-	9.45	-	-	-	Note 2

Investee in Mainland China	Main business activities	Paid-in capital	Investment method Note 1	Accumulated amount of remittance from Taiwan to Mainland China as of January 1, 2020	Amount remitted Mainland Amount rer to Taiwan for t  December  Remitted to  Mainland China	d China/ mitted back the year ended	amount of remittance fro Taiwan to Mainland Chin	Net income of investee for the y	ear the Compan	(loss) ro y by the of	ent income ecognised Company year ended er 31, 2020	Book value of investments in Mainland China as of December 31, 2020	Accumulated amount of investment income remitted back to Taiwan as of December 31, 2020	Footnote
G-TECH	R&D, manufacturing of new panel displays,		2	\$ -			-	- (\$ 15,5.		(\$	15,530)			Note 2
Nanjing Hongfusharp Precision Electronics Co., Ltd.	R&D, manufacturing, sales, technology service, consultation and technology transfer of precise electronics, electro-optics technology and related equipment, medical equipment and devices and automated equipment; lease of selfowned buildings and equipment; int'l trade of own and distributed products and technologies	5,658,988	2	4,841,600			4,841,60	0 ( 1,561,0	36) 100	(	1,561,036)	2,442,495		Note 2
Qukuailian Information and Technology (Shenzhen) Ltd.	Development of computers, IoT products and software; consultation service of computers and IoT technologies; strategy planning of business operation; business information service	201,948	2	113,892		-	113,89	2 ( 22,7:	53.33	(	12,133)	36,168		Note 2
TNS Mobile (Beijing) Co., Ltd.	Wholesale of mobile telecommunication equipment and terminals, computer hardware and software, internet devices, commission agent and int'l trade	132,574	2	-	-	-		- ( 73,6	03) 62.38	(	45,644)	( 572,282)	-	Note 2

Investee in Mainland China	Main business activities Paid-in capital	Investment method Note 1	amou remittan Taiw Mainlan as of Jan	nulated ant of nce from van to nd China nuary 1,	Mai Amour to Taiwan	nland nt remind for the mber 3	from Taiwan to China/ itted back the year ended 31, 2020 Remitted back to Taiwan	of rer T Mai as o	ecumulated amount mittance from Γaiwan to inland China of December 31, 2020	Net income of investee for the year ended December 31, 2020	held by	Investment income (loss) recognised by the Company for the year ended December 31, 2020	Book value of investments in Mainland Chinas of December 31, 2020	remitted back to Taiwan as of	Footnote
	Technology development \$ 13,536,70	2	\$	37,562	\$	- 5	\$ -	\$	37,562	(\$ 786,587	3.3	\$ -	\$ 37,562	2 \$ -	Note 2
	of computer software,														
Ltd.	technology service,														
	computer system														
	integration, data														
	processing, computer														
	graphic design, wholesale of self-														
	developed products,														
	machinery and														
	equipment, electronics,														
	electric appliances,														
	computers, software and														
	auxiliary equipment														
Xun Pin Electronic Technology (Zhongshan) Co., Ltd.	Manufacture, research, development, and after- sale service of new electronic components, electronic manufacturing equipment, equipment spare parts, raw materials for self- produced products, machine, electrical equipment, electronic products and software, communication products and software.	2		-		-	-		-		-	-			Note 5
Polight Technology (Shenzhen) Co., Ltd.	Manufacturing and marketing of optoelectronic devices, sensitive components and sensors, new electronic components, digital cameras and their key components	2		-		-	-		-	-	-	-			Note 6

				Accumulated amount of remittance from Taiwan to Mainland China	to Taiwan for December	d China/ mitted back the year ended r 31, 2020	amount of remittance from Taiwan to Mainland China	Net income of investee for the year			Book value of investments in Mainland China	Accumulated amount of investment income remitted back to Taiwan as of	
Investee in Mainland China	Main business activities	Paid-in capital	method Note 1	as of January 1, 2020	Remitted to Mainland China	Remitted back to Taiwan	as of December 31, 2020	ended December 31, 2020	(direct or indirect)	for the year ended December 31, 2020	as of December 31, 2020	December 31, 2020	Footnote
Fu Sheng	Optoelectronics technology development, technology transfer, technical consulting, technical services, development and manufacturing of optical communication modules, highspeed connectors and cables; development and testing of new energy vehicle charging systems, sales of self- produced products and photovoltaic products	\$ 321,382						(\$ 38,986)	37.58	(\$ 14,901)			Note 2
FIH Electronics Technology (Nanjing) Co., Ltd.	Production and processing of mobile communication equipment (mobile phones) and their components and related modules, fixtures and inspection tools	-	2	-	-	-	-	-	62.38	-	-	-	Note 7
FIH (Nanjing) Intelligent Technology Co., Ltd.	Mobile phone-related software and hardware development testing, system integration, application services and related technical services	142,400	2	-	-	-	-	( 7,979)	62.38	( 4,948)	91,056	-	Note 2

Investee in Mainland China	Main business activities	Paid-in capital	Investment method Note 1	Accumulated amount of remittance from Taiwan to Mainland China as of January 1, 2020	Amount remitted Mainlan Amount ret to Taiwan for December Remitted to Mainland China	d China/ mitted back the year ended	amount of remittance from Taiwan to Mainland China	Net income of investee for the year ended December 31, 2020	Ownership held by the Company (direct or indirect)	Investment income (loss) recognised by the Company for the year ended December 31, 2020	Book value of investments in Mainland China as of December 31, 2020	Accumulated amount of investment income remitted back to Taiwan as of December 31, 2020	Footnote
Jin Ji Full Precision Machinery (Qinhuangdao) Co., Ltd.	Development and production of precision molds, metal and nonmetal mold components, machine components, electronic products spare parts; automation equipment and its key components, hardware products, sheet metal products, injection molding, plastic products development, design, production , heat treatment processing, metal material shear processing	\$ 42,720	2	\$ -			\$ -	\$ 2,651	100	\$ 2,651	\$ 38,753	\$ -	Note 2
Ji Zhi Precision Technology (Shenzhen) Co., Ltd.	Development, design, production and sales of display materials, precision glass components, photovoltaic glass, spare parts for mobile communication products, display screens and photovoltaic glass production equipment and raw materials	-	2	427,200	_	-	427,200	-	100	-	427,200	-	Note 2
Guangxi Hongzhiyi Investment Management Co., Ltd.	Management and consulting services, trust asset management, equity investment, financial consulting, corporate management consulting, investment information consulting services	9,776	5 2	4,401	-	-	4,401	( 2,083)	50	( 1,042)	1,318	-	Note 2

Investee in Mainland China	Main business activities	Paid-in capital	Investment method Note 1	Accumulated amount of remittance from Taiwan to Mainland China as of January 1, 2020	to Taiwan for December	d China/ mitted back the year ended r 31, 2020 Remitted back	amount of remittance from Taiwan to Mainland China	Net income of investee for the year ended December 31, 2020	Ownership held by the Company (direct or indirect)	Investment income (loss) recognised by the Company for the year ended December 31, 2020	Book value of investments in Mainland China as of December 31, 2020	Accumulated amount of investment income remitted back to Taiwan as of December 31, 2020	Footnote
Huai An Jiawei Industrial Development Co., Ltd.	Manufacture and sales of construction and building materials, furniture and hardware tools; business information consultancy; dining management; dining service						-	(\$ 2,623)	38	(\$ 996)			
Yuan Kang Agricultural Technology (Shenzhen) Co., Ltd.	Engaged in the development of pollution-free cultivation techniques and products for vegetables and fruits; agricultural cultivation technology equipment, craft gifts, health food, wholesale technical consultation, retail, import and export, and other related business	24,400	2	-		-	-	( 48,978)	50	( 24,489)	31,850	-	Note 2
Hong-Qi Mechatronics (Anhui) Co., Ltd	Engaged in business development, production, sales and trading of automated equipment and its key components, automation peripherals, automation fixtures, precision spindles, servo drive systems, bus control systems, injection molding machines, smart appliances; engaged in goods and technology import and export business	132,240	2	-	-	-	-	( 125,495)	100	( 125,495)	455,329	-	Note 2

Investee in Mainland China			method Note 1	Accumulated amount of remittance from Taiwan to Mainland China as of January 1, 2020	to Taiwan for December Remitted to Mainland China	d China/ nitted back the year ended 31, 2020  Remitted back to Taiwan	amount of remittance fron Taiwan to Mainland China as of December 31, 2020	Net income of investee for the year ended December 31, 2020	(direct or indirect)	for the year ended December 31, 2020	Book value of investments in Mainland China as of December 31, 2020	Accumulated amount of investment income remitted back to Taiwan as of December 31, 2020	Footnote
Hongfei Precision Technology (Shenzhen) Co., Ltd.	Engaged in the development, production and sales of video cameras and their accessories, multimedia recording and player and accessories, digital audio and video systems; leasing of electronic equipment; domestic trade; operating export business	\$ 281,032	2	\$ -	\$ -	\$ -	\$ -	\$ 41,230	100	\$ 41,230	\$ 195,476	\$ -	Note 2
Bisheng Technology (Chengdu) Co., Ltd.	Engaged in the operation of biometrics technology and key components, touch screens, touch screens, touch components), flat panel display modules, display materials, electronic materials and new electronic components, backlight molds, precision molds, product sales; Product testing and maintenance business, after-sales service, similar products wholesale business, engineering and management consulting and service business engaged in the above products		2										Note 8
Chengdu NUWA Robotics Corp.	Manufacturing and marketing of smart robot and auto digital signal process device and components	-	2	-	-	-	-	-	-	-	-	-	Note 9

Investee in Mainland China	Main business activities	Paid-in capital	Investment method Note 1	Accumulated amount of remittance from Taiwan to Mainland China as of January 1, 2020	Amount remitted Mainland Amount rer to Taiwan for t December Remitted to Mainland China	d China/ nitted back he year ended	amount of remittance from Taiwan to Mainland China	Net income of investee for the year ended December 31, 2020	Ownership held by the Company (direct or indirect)	Investment income (loss) recognised by the Company for the year ended December 31, 2020	Book value of investments in Mainland China as of December 31, 2020	Accumulated amount of investment income remitted back to Taiwan as of December 31, 2020	Footnote
Kunshan Kang Rui Packaging Materials Limited	Engaged in the production and processing of cartons, paper packaging supplies, hardware accessories, plastic products, sales of self-produced products and after-sales service	\$ 18,259	2	\$ -	\$ -	\$ -	\$ -	(\$ 2,071)	26.47	(\$ 548)	\$ 4,545	\$ -	Note 2
Li Ding Semiconductor Technology (Shenzhen) Co., Ltd.	R&D of IC packaging, ICspecific materials, system-level packaging, sales of self-manufacture products and relevant technologies and after sales services	1,496,039	2	-	-	-	-	( 69,792)	33.86	( 23,632)	482,401	-	Note 2
Zettmage Solutions, Inc.	Design of Integrated circuit, development of software, wholesale and retail of electronic product and service of intellectual property	168,523	2	-	-	-	-	( 128,838)	26.07	( 33,591)	53,259	-	Note 2
Pollux Technologies, Inc.	Design of Integrated circuit, development of software, wholesale and retail of electronic product and service of intellectual property	101,114	2	-	-	-	-	313	26.07	82	52,535	-	Note 2
Langyage Semiconductor, Inc.	Design of Integrated circuit, development of software, wholesale, retail and repair of electronic product and service of intellectual property	67,409	2	-	-	-	-	( 31,381)	26.07	( 8,182)	34,224	-	Note 2

				Accumulated amount of remittance from Taiwan to Mainland China	Amount remitted Mainland Amount rer to Taiwan for t December	d China/ nitted back he year ended 31, 2020	-	Net income of investee for the year			Book value of investments in Mainland China	Accumulated amount of investment income remitted back to Taiwan as of	
Investee in Mainland China	Main business activities	Paid-in capital	method Note 1	as of January 1, 2020	Remitted to Mainland China	Remitted back to Taiwan	as of December 31, 2020	ended December 31, 2020	(direct or indirect)	for the year ended December 31, 2020	as of December 31, 2020	December 31, 2020	Footnote
Foshan Pulida	Design and sale of camera, electronic laser manufacturing machine, projector, monitor, digital video system, multi-dimension anaglyph spectacles, electronic and optoelectronic control unit, LCD display unit, precision lens and stamping die	\$ 349,407	2		\$ -			(\$ 22,687)		(\$ 22,687)			Note 2
Kore Semiconductor, Inc.	Design of Integrated IC packaging and testing. Sale of IC, support plate, equipment and related technical service and consulting. Design packaging equipment, testing equipment, software and hardware. Wholesale, import and export of semiconductor materials. Other related supporting service business.	1,297,671	2	-	-	-	-	( 101)	20.13	( 20)	261,200	-	Note 2
Sharp FIT Automotive Technology (Wuxi) Co., Ltd.	Manufacture and sales of other cameras (automotive camera modules) and production of automotive parts and components (E-mirrors)	-	2	-	-	-	-	( 41,088)	-	( 31,410)	-	-	Note 2
	Computer software design, computer system integration services, other information providers and services, management consulting, computer software and peripheral equipment wholesale, computer peripheral equipment and software retail business	-	2	-	-	-	-	( 55,888)	-	-	-	-	Note 2

	Accumulated amount of	Investment amount approved by	
	remittance from Taiwan to	the Investment Commission of	Ceiling on investments in
	Mainland China	the Ministry of Economic	Mainland China imposed by the
Company name	as of December 31, 2020	Affairs (MOEA)	Investment Commission of MOEA
Hon Hai Precision Industry Co., Ltd.	\$ 188,962,377	\$ 339,404,021	\$ -

Note 1: Investment methods are classified into the following three categories:

- (1) Directly invest in a company in Mainland China.
- (2) Through investing in Foxconn (Far East) Limited in the third area, which then invested in the investee in Mainland China.
- (3) Others.
- Note 2: The basis for investment income (loss) recognition is from the financial statements which were based on the audited and attested by R.O.C. parent company's CPA, except FIH Precision Component (Beijing) Co., Ltd., Shenzhen Fu Tai Hong Precision Industry Co., Ltd., Honxun Electrical Industry (Hangzhou) Co., Ltd., FIH (Tian Jin) Precision Industry Co., Ltd., Futaijing Precision Electronics (Beijing) Co., Ltd., FIH Precision Electronics (Lang Fang) Co., Ltd., FIH (Nanjing) Communications Co., Ltd., Nanning Futaihong Precision industry Co., Ltd., Futaijing Precision Electronics (Yantai) Co., Ltd., TNS Mobile (Beijing) Co., Ltd., FIH Electronics Technology (Nanjing) Co., Ltd., FIH (Nanjing) Intelligent Technology Co., Ltd., which the financial statements are audited and attested by international accounting firm which has cooperative relationship with firm in R.O.C.
- Note 3: The Company has remitted US\$654,890 from own funds in 2014 to Foxteq Holdings Inc. in the British Virgin Islands to acquire 40% of the shares from Chinadragon Telecom Holding Co., Ltd., allowing the Company to indirectly hold 40% of its reinvestment in Shenzhen Jing Huang Technology Co., Ltd.
- Note 4: The Company was approved by Investment Commission, MOEA of an investment of US\$10,000,000 in Jin Ji Full Precision Machinery (Huaian) Co., Ltd., which has not been remitted as of December 31, 2020.
- Note 5: The Company was approved by Investment Commission, MOEA of an investment of US\$5,762,700 in Xun Pin Electronic Technology (Zhongshan) Co., Ltd., which has not yet been established as of December 31, 2020.
- Note 6: The Company was approved by Investment Commission, MOEA of an investment of US\$50,000,000 in Polight Technology (Shenzhen) Co., Ltd., which has not been remitted as of December 31, 2020.
- Note 7: The Company was approved by Investment Commission, MOEA of an investment of US\$156,950,000 in FIH Electronics Technology (Nanjing) Co., Ltd., which has not yet been established as of December 31, 2020.
- Note 8: The Company was approved by Investment Commission, MOEA of an investment of US\$3,831,800 in Bisheng Technology (Chengdu) Co., Ltd., which has not yet been established as of December 31, 2020.
- Note 9: The Company was approved by Investment Commission, MOEA of an investment of US\$13,441 in Chengdu NUWA Robotics Corp., which has not yet been established as of December 31, 2020.
- I. The following is a list of investments in Mainland China that have been liquidated, divested, or annulled, but the registered investment amounts have not yet been filed to the Investment Commission, MOEA:
- 1. The Company was approved by Investment Commission, MOEA of an investment of US\$3,000,000 in Guangxuhui Technology (Shenzhen) Co., Ltd., which had been liquidated in 2005.
- 2. The Company was approved by Investment Commission, MOEA of an investment of US\$625,000 in Shanghai Premier Image Trade Co., Ltd., which had been liquidated in April 2009.
- 3. The Company was approved by Investment Commission, MOEA of an investment of US\$684,091 in Dongfeng Antec (Wuhan) Automobile Electric System Co., Ltd. All of the shares had been transferred in 2009.
- 4. The Company was approved by Investment Commission, MOEA of an investment of US\$814,000 in Liuzhou Antec Fangshen Electric Sys tem Co., Ltd. All of the shares have been sold out in 2012.
- 5. The Company was approved by Investment Commission, MOEA of a total investment of US\$391,085 in Alibaba (China) Technology Co., Ltd., Alibaba (China) Software Co., Ltd., Alibaba (Shanghai) Technology Co., Ltd., and Beijing Sinya Online Information Technology Co., Ltd., which have been sold out in 2012.
- 6. The Company was approved by Investment Commission, MOEA of an investment of US\$2,500,000 in Hongfuqiang Precision Electronics (Yingkou) Co., Ltd., which had been liquidated in 2012.
- 7. The Company was approved by Investment Commission, MOEA of an investment of US\$12,000,000 in Hong Fujin Precision Industrial (Qinhuangdao) Co., Ltd., which had been liquidated in 2011.
- 8. The Company was approved by Investment Commission, MOEA of an investment of US\$8,000,000 in Foxconn Technology (Qinhuangdao) Co., Ltd., which had been liquidated in 2011.
- 9. Qunkang Precision Component (Kunshan) Co, Ltd. has been permitted by the Investment Commission, Ministry of Economic Affairs for the investment of US\$6,000,000 and completed the registration of business combination with Kangzhun Electronic Technology (Kunshan) Co., Ltd. at the competent authority. The surviving company is Kangzhun Electronic Technology (Kunshan) Co., Ltd.
- 10. The Company was approved by Investment Commission, MOEA of an investment of US\$18,000,000 in Foshan Fu Hua Ke Precision Electronics Co., Ltd., which had been liquidated in December 2017. On October 22, 2018, MOEA approved the withdrawal of the investment of US\$13,500,000.
- 11. The Company was approved by Investment Commission, MOEA of an investment of US\$690,139 in Yantai Jiray Electronic Technology Co., Ltd., which had been liquidated by the competent authority on January 18, 2018.
- 12. The Company was approved by Investment Commission, MOEA of an investment of US\$53,490,425 in Champ Tech Optical (Foshan) Corporation, which had been sold out in 2018. On April 26, 2019, MOEA approved the withdrawal of the investment of US\$53,490,425.
- 13. The Company was approved by Investment Commission, MOEA of an investment of US\$20,000 in Jin Ji Trading (Linyi) Co., Ltd., which had been liquidated in 2019.
- 14. Kangzhun Electronic Technology (Kunshan) Co., Ltd. has been permitted by the Investment Commission, Ministry of Economic Affairs for the investment of US\$112,689,109 and completed the registration of business combination with Fuyang Electronical Technology (Changshu) Co., Ltd. at the competent authority. The surviving company is Kangzhun Electronic Technology (Kunshan) Co., Ltd.
- 15. The Company was approved by Investment Commission, MOEA of an investment of US\$2,126,394 in Jiaxing Radioshack Trading Limited, which had been liquidated in 2019.
- 16. The Company was approved by Investment Commission, MOEA of an investment of US\$7,183,572 in FIH (Chengdu) Communication Technology Co., Ltd., which had been liquidated in 2019.
- 17. The Company was approved by Investment Commission, MOEA of an investment of US\$3,000,000 in Amlink (Shanghai) Ltd., which had been liquidated in 2019.
- 18. The Company was approved by Investment Commission, MOEA of an investment of US\$6,000,000 in Beijing Ainemo Network Technology Limited. All of the shares have been sold out in 2020.
- 19. The Company was approved by Investment Commission, MOEA of an investment of US\$20,000,000 in Fargan Technology Co., Ltd., which had been liquidated in 2020.
- 20. The Company was approved by Investment Commission, MOEA of an investment of US\$6,106,870 in SHARP FIT Automotive Technology (Wuxi) Co. Ltd., All of the shares had been transferred in 2020.
- 21. The Company was approved by Investment Commission, MOEA of an investment of US\$47,158 in Fujian 101 Education Technology Co., Ltd. All of the shares have been sold out in 2020.

- II. The following is a list of investments in Mainland China that have been reinvested by Chinese companies due to restructuring of investment structure, and whose investment amounts have been approved to be included in investments in Mainland China:
- 1. To the investees including Hongqunsheng Precision Electronics (Yingkou) Co., Ltd., Hongqisheng Precision Electronics (Qinhuangdao) Co., Ltd., Hong Heng Sheng Electronical Technology (Huaian) Co., Ltd., Fubo Industrial (Shenzhen) Co., Ltd., Qingding Precision Electronics (Huaian) Co., Ltd., the total investment of US\$216,509,695 has been approved by Investment Commission, MOEA.

  However, Avary Holding (Shenzhen) Co., Limited acquired the above mentioned investees in response to the adjustment in the investment structure. The Company was approved by Investment Commission, MOEA on September 20, 2017.
- 2. An investment proposal totaling US\$922,949,697 in the investees in Mainland China has been approved by Investment Commission of MOEA. The investees included Ambit Microsystem (Shanghai) Co., Ltd., Amworld Microsystems (Shanghai) Ltd., Jizhun Precision Industry (Huizhou) Co., Ltd., HongFuJing Precision Electronics (Tianjin) Co., Ltd., System Integration electronics(Hangzhou) Co., Ltd., Nanning Fugui Precision Industrial Co., Ltd., Futaihua Precision Electronics (Zhengzhou) Co., Ltd., Futaihua Precision Electronics (Jiyuan) Co., Ltd. and Henan Yuzhan Technology Limited. However, Foxconn Industrial Internet Co., Ltd. will acquire the aforementioned investees in Mainland China in response to changes in the Company's investment framework. The Company has reported to Investment Commission of MOEA about the investment adjustment on May 26, 2017.
- III. Pursuant to the newly amended "Review Principles of Investment and Engagement of Technological Cooperation in Mainland China" dated August 29, 2008, since the Company has obtained the certificate of being qualified for operating headquarters, which was issued by the Industrial Development Bureau, MOEA, the ceiling amount of the investment in Mainland China is not applicable to the Company.
- IV. The Company invests in the company via investee companies in Mainland China including Yantaishi Fulitong International Trading Co., Ltd., Yantai Hongfu Occupation Training School, Guizhou Yuguiqian Real Estate Co., Ltd., Hengyang Futaihong Precision Industry Co., Ltd., Guizhou Fuzhikang Precision Electronics Co., Ltd., Shenzhen Fuhongxun Technology Co., Ltd., Infocus Precision Industry (Shenzhen) Co., Ltd., Langfang Hui Ju Yin Qing Zhong Chuang Kong Jian Co., Ltd., Zhengzhou Jusda Logistics Co., Ltd., Wuhan Jusda Supply Chain Management Limited, Hangzhou Jusda Supply Chain Management Limited, Shandong Jusda Supply Chain Management Limited, Hangzhou Jusda Supply Chain Management Limited, Shandong Shan Shenzhen Qianhai Jusda Supply Chain Management Limited, Shenzhen Fertile Plan International Logistics Co., Ltd., Guangxi Jusda SCM Limited, Chongqingshi Futaitong Logistics Limited Co., Ltd., Yantai Futaitong International Logistics Co., Ltd., Shanghai Futaitong International Logistics Co., Ltd., Yantian Jusda Supply Chain Management Co., Ltd., Jiaxing Jusda Supply Chain Management Co., Ltd., Taibangjie Supply Chain Managemen Co., Ltd., Lang Fang Fertile Plan Logistics Co., Ltd., Jusda Supply Chain Management (Shanghai) Co., Ltd., Jusda SCM (Huaian) Co., Ltd., Taiyuan Jusda Supply Chain Management Co., Ltd., Hunan Jusda Supply Chain Management Co., Ltd., Vanjing Jusda Supply Chain Management Co., Ltd., Zhengzhou Jusda Industrial Park Development Co., Ltd., Zhengzhou Zhunxuntong technology Co., Ltd., Wuhan Peda International Logistics Co., Ltd., Shenzhen Zhuxuntong Technology Co., Ltd., Wuhan Zhuxuntong Enterprise Service Co., Ltd., Chongqing Zhuxuntong Customs Service Co., Ltd., Shanghai Zhuxuntong Import & Export Co., Ltd., Chengdu Zhuxuntong Import & Export Co., Ltd., Guangzhou Jusda Supply Chain Management Co., Ltd., Beijing Jusda Supply Chain Management Co., Ltd., Jusda Energy Technology (Shanghai) Co., Ltd., Shanghai Ganxing Logistics Co., Ltd., China ASEAN Supply Chain Management Co., Ltd., Zhenzhou GDS Information & Technology Co., Ltd., Shenzhen Fortune Fintech Co., Ltd., Talentek Microelectronics (Hefei) Limited, Shenzhen Dengmao Science & Technology Co., Ltd., Shenzhen Jingji Precision Machinery Trade Co., Ltd., Jin Ji Full Precision Machinery (Hengyang) Co., Ltd., Ur Industry Materials (Langfang) Co., Ltd., Ur Uy Material (Kunshan) Co., Ltd., Ur Hongxin Detection Technology (Shenzhen) Co., Ltd., Ur Material Technology (Guangzhou) Co., Ltd., Ur Material (Chongqing) Co., Ltd., Ur New Materials Technology (Wuhan) Co., Ltd., Jin Ji Precision Pneumatic (Shenzhen) Co., Ltd., Hong-Qi Mechatronics (Anhui) Co., Ltd., Mingyang Real Estate Development (Kunshan) Co., Ltd., Huaian Mingyang Real Estate Development Co., Ltd., Jinan Development Property Development Co., Ltd., Triple Win Technology (Jincheng) Co., Ltd., Huaian Fulitong Trading Co., Ltd., Teng Yi New Energy Technology (Kunshan) Co., Ltd., Huaian Hongyu Electronic Technology Co., Ltd., Huaian Tengyue Information Science & Technology Co., Ltd., Shenzhen Anya Trading Co., Ltd., Hongzhaoda Integrated Innovative Service (Kunshan) Co., Ltd., Yuanfu (Shenzhen) Technology Co., Ltd., Oyeze Internet Technology (Shenzhen) Co., Ltd., Candledino Network Security Technology (Shenzhen) Co., Ltd., Chongqing Hongfuzhun Trading Co., Ltd., Chongqing Guanzhuo Technology Co., Ltd., Hongqingxin Precision Electronics (Chongqing) Co., Ltd., Chongqing Jingmei Precision electronic Co., Ltd., Shenzhen Hochichuang Technology Co., Ltd., HCC Teletron (HK) Technology Co., Ltd., Fuyou Wande Trading Co., Ltd., Shenzhen Hochichuang Technology Co., Ltd., Shenzhen Foxtricity Co., Ltd., Fuyou Wande Trading Co., Ltd., Shenzhen Hochichuang Technology Co., Ltd., Shenzhen Foxtricity Co., Ltd., Fuyou Wande Trading Co., Ltd., Shenzhen Hochichuang Technology Co., Ltd., Shenzhen Foxtricity Co., Ltd., Fuyou Wande Trading Co., Ltd., Shenzhen Hochichuang Technology Co., Ltd., Shenzhen Foxtricity Co., Ltd., Fuyou Wande Trading Co., Ltd., Shenzhen Hochichuang Technology Co., Ltd., Shenzhen Foxtricity Co., Ltd., Fuyou Wande Trading Co., Ltd., Shenzhen Hochichuang Technology Co., Ltd., Shenzhen Foxtricity Co., Ltd., Fuyou Wande Trading Co., Ltd., Shenzhen Foxtricity Co., Ltd., Shenzhen Hong Jie Yu Technology Co., Ltd., Shanghai Fusharp Sales Co., Ltd., Foxon Technical (Dezhou) Co., Ltd., Eerduosi Honghan Precision Electronics Co., Ltd., Shenzhen Fu Neng New Energy Technology Co., Ltd., Ambit Microsystems (Jiashan) Co., Ltd., Hongfu Innovation (Hangzhou) Co., Ltd., Simaite Technology (Shenzhen) Co., Ltd., Innovative & Intelligent Factory Accelerator (Shenzhen) Co., Ltd., Hangzhou Jiangyu Innovation Medical Technology Co., Ltd., Jiangyu Innovation Medical Technology Chengdu Co., Ltd., Shenzhen Futaile Trade Co., Ltd., Guizhou Qianyu Electric Vehicle Service Co., Ltd., Lanzhou Futaihua Industrial Limited, Shenzhen Jinchangzhi Technology Co., Ltd., Shenzhen Galane Robotics Co., Ltd., Shenzhen Hong Jie Fei Technology Service Co., Ltd., Haina Cognitive Connections Co., Ltd., Fu Ming Tuo Property Management (Shenzhen) Co., Ltd., Shenzhen Fuhongcai Technology Service Co., Ltd., Hon Fu Cheng Precision Electronics (Chengdu) Co., Ltd., Chengdu Chengfu Future Technology Co., Ltd., Fuxiang Private Equity Investment Fund Joint Ventur, Hong Fu Cheng Technology (Tianjin) Co., Ltd., Tanghe Fuyang Soleros Technology Co., Ltd., Dongying PV Technology Co., Ltd., Langfang City Fuyang New Energy Technology Co., Ltd., Jiashan PV Technology Co., Ltd., Huaian Fuyang New Energy Technology Co., Ltd., Tanghe Fuyang Ne Soleros Technology Co., Ltd., Danjiangkou Fusheng Soleros Technology Co., Ltd., Inner Mongolia Xin Jing Photovoltaic Power Generation Co., Ltd., Beijing Fuyang New Energy Technology Co., Ltd., Shanghai Fusheng New Energy Technology Co., Ltd., Henan Fuchi Technology Co., Ltd., Zhengzhou Yu Teng Precision Technology Co., Ltd., Henan Zhongyuan Financial Leasing Co., Ltd., Zhengzhou Fuyucheng Agricultural Biotechnology Co., Ltd., Henan Zhongyuan Finance & Fund Management Co., Ltd., Zhengzhou Fuyusheng Energy Technology Co., Ltd., Zhengzhou Fulianwang Electronic Technology Co., Ltd., Wefix Electronics Technology (Shenzhen) Co., Ltd., Guangxi Fulianwang Electronic Technology Co., Ltd., Beijing Fusharp Electronic Commerce Limited, Chengdu Fulianwang Trading Co., Ltd., Shanxi Fulianwang Electronic Technology Co., Ltd., Hunan Fulianwang Trading Co., Ltd., Guizhou Fuxuntong Trading Co., Ltd., Langfang Fulianwang Trading Co., Ltd., Xian Wanmayun Electronic Technology Co., Ltd., Huaian Flnet Electronics and Technology Co., Ltd., Henyang Fulianwang Commerce & Trade Co., Ltd., Rich Dreams Network Technology (Hangzhou) Limited, Henan Zhongyuan Financial Guarantee Co., Ltd., Jiyuan Jizhun Precision Electronics Limited, Henan Yupin Real Estate Co., Ltd., Henan Jiagang Industrial Limited, Shenzhen Fulianwang Internet Of Things Intelligent Home Furnishing Co., Ltd., Shanghai Fuhong Electronic Technology Co., Ltd., Shenzhen Fulianwang Technology Co., Ltd., Flnet Smartech (Shenzhen) Co., Ltd., Fu Shi Jie Shenzhen, Shenzhen Love Pocket Technology Co., Ltd., Zhengzhou Wanmayun Electronic Technology Co., Ltd., Nanning Fugui Precision Industry Co., Ltd., Chongqing Fugui Electronics Co., Ltd., Guangxi Fumeng Innovation Technology Co., Ltd., Futaihua Precision Electronics (Zhenzhou) Co., Ltd., Shanxi Yuding Precision Technology Co., Ltd., Henan Fujiang Precision Technology Co., Ltd., Wuhan Yuzhan Precision Technology Co., Ltd., Hebi Yuzhan Precision Technology Co., Ltd., Amworld Microsystems (Shanghai) Limited, Ingrasys Info-Tech Corporation, System Integration Electronics (Hangzhou) Co., Ltd., Ambit Microsystems (Shanghai) Co., Ltd., Jizhun Precision Industry (Huizhou) Co., Ltd., Shenzhen Jingjiang Yunchuang Technology Co., Ltd., Chengdu Zhunren Technology Co., Ltd., Zhengzhou Hongren Cutting Tool Limited, Jinchen Hongren Technology Co., Ltd., Futaihua Precision Electronics (Jiyuan) Co., Ltd., Hongfujing Precision Electronics (Guiyang) Co., Ltd., Baichang Technology Service (Tianjin) Co., Ltd., Jincheng Futaihua Precision Electronics (Guiyang) Co., Ltd., Baichang Technology Service (Tianjin) Co., Ltd., Jincheng Futaihua Precision Electronics (Guiyang) Co., Ltd., Baichang Technology Service (Tianjin) Co., Ltd., Jincheng Futaihua Precision Electronics (Guiyang) Co., Ltd., Baichang Technology Service (Tianjin) Co., Ltd., Jincheng Futaihua Precision Electronics (Guiyang) Co., Ltd., Baichang Technology Service (Tianjin) Co., Ltd., Jincheng Futaihua Precision Electronics (Guiyang) Co., Ltd., Baichang Technology Service (Tianjin) Co., Ltd., Jincheng Futaihua Precision Electronics (Guiyang) Co., Ltd., Baichang Technology Service (Tianjin) Co., Ltd., Jincheng Futaihua Precision Electronics (Guiyang) Co., Ltd., Baichang Technology Service (Tianjin) Co., Ltd., Baichang Techn Co., Ltd., Henan Yuzhan Technology Limited, Langfang Yuzhan Technology Limited, Qianhai Yuzhan (Shenzhen) Consulting Management Co., Ltd., Shenzhenshi Yuzhan Precision Technology Co., Ltd., Fulian Intelligent Workshop (Shenzhen) Co., Ltd., Zhengzhou Fulian Intelligent Workshop Co., Ltd., Lankao Yuzhan Intelligent Creation Technology Co., Ltd., Shenzhen Fugui Precision Industry Co., Ltd., Flow Vision Technology Co., Ltd., Dong Guan Fu Yi

Precision Industry Co., Ltd., Shenzhen Fu Lian Intelligent Manufacturing Industry Innovation Center Co., Ltd., Fu Jia Zhichuang (Shenzhen) Technology Co., Ltd., Fu Jia Yun (Shenzhen) Technology Co., Ltd., System Integration (Hai Ning) Electronics Co., Ltd., Chongqing Fuyusheng Electronics Technology Co., Ltd., Hong Ding Management Consultants (Shenzhen) Co., Ltd., Hongfu (Shenzhen) Equity Investment Fund Management Co., Ltd., Hong Chi Consultant (Shenzhen) Co., Ltd., Hongfui Precision Technology (Shenzhen) Co., Ltd., Jiaxing Zhixie Trading Co., Ltd., Wang Hui Trading (Shanghai) Co., Ltd., Jiaxing Aifengpai Trading Co., Ltd., Suzhou Fumingxing Trading Co., Ltd., Shanghai Fujingtong Business Factoring Limited, Shanghai Pengzhan Investment Co., Ltd., Foshan Shunde Jishun Precision Industry Co., Ltd., Fuxuntong Trading (Shenzhen) Co., Ltd., Efeihu (Chengdu) E-commerce Limited, Henyang Fuxiangyun Culture Co., Ltd., Shanghai Foxconn Co., Ltd., Zhongyuan Micro-credit Co., Ltd., Shenzhen Foxconn Advanced Manufacturing Capacity Training University, Fujintong Financial Information Services (Shanghai) Co., Ltd., Shenzhen Fuhongjie Technology Service Co., Ltd., Shenzhen Fux Rong Inclusive Finance Co., Ltd., Shenzhen Eux Display Co., Ltd., Jin Ji Tiger Investment Holding Co., Ltd., Shenzhen Jinjihu Information Consulting Co., Ltd., Fux Meng (Shenzhen) Consulting Service Co., Ltd., Shenzhen Zhanggongzhi Technology Service Co., Ltd., Shenzhen Hyper Power Information Technology Co., Ltd., Fux Hongfujing Precision Electronic Co., Ltd., Nanyang Hongfujing Precision electronic Co., Ltd., Nanyang Hongfujing Precision electronic Co., Ltd., Hongfujing Precision Electronic (Wenshan) Co., Ltd., Kaili Fultiong International Trading Co., Ltd., Hengyang Hengzhifu Finance & Accounting Services Co., Ltd., Hongfujing Precision Electronic (Wenshan) Co., Ltd., Chengdu NUWA Robotics Corp., Kunshan Kang Rui Packaging Materials Limited, Li Ding Semiconductor Technology (Shenzhen) Co., Ltd., Zettmage Solutions, Inc., Pollux Technologies, Inc., La

#### Hon Hai Precision Industry Co., Ltd. and Subsidiaries Bonds Payable December 31, 2020

Table 10

Expressed in thousands of TWD (Except as otherwise indicated)

							=					
				Date of interest	Interest			Balance as at	Amortisation		Status of	
Name of Security	Trustee	Issued on	Maturity	payment	rate (%)	Issued Amount	Issued Amount	December 31, 2020	for the period	Book value	guarantee	Footnote
Second debenture issue of 2011	Bank SinoPac											
Bond C		2011/06/14	10 years	Note 1	1.82	\$ 1,400,000	\$ -	\$ 1,400,000	\$ - \$	1,400,000	None	
Third debenture issue of 2013	"											
Bond C		2013/12/17	7 years	"	1.85	2,200,000	( 2,200,000)	-	-	-	"	
First debenture issue of 2014	"											
Bond C		2014/03/18	7 years	"	1.75	350,000	-	350,000	-	350,000	"	
Bond D		"	10 years	"	2.00	2,500,000	-	2,500,000	-	2,500,000	"	
Second debenture issue of 2014	"											
Bond C		2014/05/21	7 years	"	1.70	3,350,000	-	3,350,000	-	3,350,000	"	
Bond D		"	10 years	"	1.95	4,200,000	-	4,200,000	-	4,200,000	"	
Third debenture issue of 2014	"											
Bond A		2014/07/08	7 years	"	1.70	6,000,000	-	6,000,000	-	6,000,000	"	
Bond B		"	10 years	"	1.95	6,000,000	-	6,000,000	-	6,000,000	"	
Fourth debenture issue of 2014	"											
Bond C		2014/10/08	7 years	"	1.80	3,200,000	-	3,200,000	-	3,200,000	"	
Bond D		"	10 years	"	2.02	2,200,000	-	2,200,000	-	2,200,000	"	
Bond E		"	12 years	"	2.15	200,000	-	200,000	-	200,000	"	
Fifth debenture issue of 2014	"											
Bond C		2015/01/14	7 years	"	1.80	2,800,000	-	2,800,000	-	2,800,000	"	
First debenture issue of 2015	"											
Bond E		2015/04/14	7 years	"	1.75	1,000,000	-	1,000,000	-	1,000,000	"	
Second debenture issue of 2015	"											
Bond E		2015/06/24	6 years	"	1.55	400,000	-	400,000	-	400,000	"	
Bond F		"	7 years	"	1.70	2,300,000	-	2,300,000	-	2,300,000	"	
Bond G		"	10 years	"	1.90	500,000	-	500,000	-	500,000	"	

Amount												
Name of Security	Trustee	Issued on	Maturity	Date of interest payment	Interest rate (%)	Issued Amount	Issued Amount	Balance as at December 31, 2020	Amortisation for the period	Book value	Status of guarantee	Footnote
Third debenture issue of 2015	Bank SinoPac							·				
Bond E		2015/09/29	5.5 years	Note 1	1.27	\$ 200,000	\$ -	\$ 200,000	\$ - \$	200,000	None	
Bond F		"	6 years	"	1.33	400,000	-	400,000	-	400,000	"	
Bond G		"	7 years	"	1.45	1,000,000	-	1,000,000	-	1,000,000	"	
Bond H		"	12 years	"	2.00	300,000	-	300,000	-	300,000	"	
Fourth debenture issue of 2015	"											
Bond D		2015/11/30	5 years	"	1.20	3,900,000	( 3,900,000)	-	-	-	"	
Bond E		"	6 years	"	1.28	100,000	-	100,000	-	100,000	"	
Bond F		"	7 years	"	1.40	1,400,000	-	1,400,000	-	1,400,000	"	
Bond G		"	10 years	"	1.75	100,000	-	100,000	-	100,000	"	
Bond H		"	12 years	"	1.95	200,000	-	200,000	-	200,000	"	
First debenture issue of 2016	"											
Bond C		2016/06/07	4.5 years	"	0.75	300,000	( 300,000)	-	-	-	"	
Bond D		"	5 years	"	0.80	2,100,000	-	2,100,000	-	2,100,000	"	
Bond E		"	6 years	"	0.88	1,300,000	-	1,300,000	-	1,300,000	"	
Bond F		"	7 years	"	0.95	1,800,000	-	1,800,000	-	1,800,000	"	
Bond G		"	10 years	"	1.20	1,800,000	-	1,800,000	-	1,800,000	"	
Second debenture issue of 2016	"											
Bond C		2016/08/08	4.75 years	"	0.70	500,000	-	500,000	-	500,000	"	
Bond D		"	5 years	"	0.73	2,300,000	-	2,300,000	-	2,300,000	"	
Bond E		"	6 years	"	0.83	1,700,000	-	1,700,000	-	1,700,000	"	
Bond F		"	7 years	"	0.90	2,900,000	-	2,900,000	-	2,900,000	"	
Third debenture issue of 2016	"											
Bond C		2016/11/07	5 years	"	0.83	900,000	-	900,000	-	900,000	"	
First debenture issue of 2017	"											
Bond C		2017/05/17	5 years	"	1.12	4,000,000	-	4,000,000	-	4,000,000	"	
Bond D		"	7 years	"	1.36	900,000	-	900,000	-	900,000	"	
Bond E		"	10 years	"	1.53	400,000	-	400,000	-	400,000	"	

Amount Date of interest Interest Balance as at Amortisation Status of Name of Security payment rate (%) Issued Amount Issued Amount December 31, 2020 for the period Trustee Issued on Maturity Book value guarantee Footnote Bank Second debenture issue of 2017 SinoPac - \$ - \$ 2017/08/08 0.98 \$ 800.000 \$ 800,000 \$ Bond C 4 years Note 1 800,000 None Bond D 5 years 1.04 3,100,000 3,100,000 3,100,000 Bond E 200,000 200,000 200,000 6 years 1.18 Bond F 1.30 2,000,000 2,000,000 2,000,000 7 years -Bond G 10 years 1.52 700,000 700,000 700,000 Third debenture issue of 2017 Bond A 2017/11/16 3 years 0.84 3.100.000 -3,100,000 Bond B 1.00 2,950,000 2,950,000 2,950,000 5 years Bond C 1,950,000 7 years 1.18 1,950,000 1,950,000 Bond D 10 years 1.40 1,000,000 1,000,000 1,000,000 First debenture issue of 2018 Bond A 2018/05/09 3 years 0.76 1,000,000 1,000,000 1,000,000 Bond B 5 years 0.89 3,100,000 3,100,000 3,100,000 -Bond C 6 years 0.96 200,000 200,000 200,000 Bond D 7 years 1.05 3,200,000 3,200,000 3,200,000 Bond E 10 years 1.35 1,500,000 1,500,000 1,500,000 Second debenture issue of 2018 Bond A 2018/07/27 0.73 700,000 700,000 700,000 3 years Bond B 0.80 200,000 200,000 200,000 4 years Bond C 0.87 3,900,000 3,900,000 3,900,000 5 years Bond D 6 years 0.92 500,000 500,000 500,000 Bond E 1.00 2,300,000 2,300,000 2,300,000 7 years Bond F 10 years 1.30 1,400,000 1,400,000 1,400,000 First debenture issue of 2019 Bond A 2019/10/22 0.68 100,000 100,000 100,000 3 years Bond B 5 years 0.80 1,900,000 1,900,000 1,900,000 Bond C 6 years 0.86 500,000 500,000 500,000 Bond D 0.90 2,500,000 2,500,000 2,500,000 7 years Bond E 950,000 950,000 950,000 10 years 1.10

Amount Date of interest Interest Balance as at Amortisation Status of Name of Security payment rate (%) Issued Amount Issued Amount December 31, 2020 for the period Trustee Issued on Maturity Book value guarantee Footnote Bank Second debenture issue of 2019 SinoPac - \$ - \$ 2020/01/09 0.81 \$ 1.700.000 \$ 1.700.000 \$ Bond A 5 years Note 1 1,700,000 None Bond B 6 years 0.85 500,000 500,000 500,000 Bond C 0.92 2,350,000 2,350,000 2,350,000 7 years Bond D 10 years 1.12 1,650,000 1,650,000 1,650,000 First debenture issue of 2020 Bond A 2020/05/14 0.80 1,900,000 1,900,000 5 years 1,900,000 Bond B 0.90 4,100,000 4,100,000 4,100,000 7 years Bond C 10 years 1.00 600,000 600,000 600,000 Second debenture issue of 2020 Bond A 2020/9/9 0.69 2,850,000 2,850,000 5 years 2,850,000 Bond B 7 years 0.79 3,700,000 3,700,000 \_ 3,700,000 Bond C 0.90 1,400,000 1,400,000 1,400,000 10 years Bond D 300,000 300,000 300,000 12 years 1.00 Third debenture issue of 2020 Bond A 2020/12/28 5 years 0.53 1,800,000 1,800,000 1,800,000 Bond B 7 years 0.63 6,600,000 6,600,000 \_ 6,600,000 Bond C 10 years 0.68 3,400,000 3,400,000 3,400,000 Bond D 15 years 0.90 200,000 200,000 200,000 Issued Foreign unsecured USD 600,000 USD 600,000 USD 600,000 corporate bonds in the 2016/09/23 5 years Note 2 2.25 thousand thousand thousand amount of USD Issued Foreign unsecured

USD 400,000

JPY 6,000,000

JPY 2.500,000

thousand

thousand

thousand

3.00

0.52

0.70

2016/09/23

2017/09/20

2017/09/20

10 years

5 years

7 years

corporate bonds in the

Issued Foreign unsecured

corporate bonds in the

Issued Foreign unsecured

corporate bonds in the

amount of USD

amount of JPY

amount of JPY

USD 400,000

JPY 6,000,000

JPY 2.500,000

thousand

thousand

thousand

USD 400,000

JPY 6,000,000

JPY 2,500,000

thousand

thousand

thousand

						Amount						
Name of Security	Trustee	Issued on	Maturity	Date of interest payment	Interest rate (%)	Issued Amount	Issued Amount	Balance as at December 31, 2020	Amortisation for the period	Book value	Status of guarantee	Footnote
Issued Foreign unsecured corporate bonds in the amount of USD	-	2019/03/12	5 years	Note 2	3.75	USD 700,000 thousand	\$ -	USD 700,000 thousand	\$ -	USD 700,000 thousand	None	
Issued Foreign unsecured corporate bonds in the amount of USD	-	2019/03/12	10 years	"	4.25	USD 300,000 thousand	-	USD 300,000 thousand	-	USD 300,000 thousand	"	
Issued Foreign unsecured corporate bonds in the amount of USD	-	2020/10/28	5 years	"	1.63	USD 800,000 thousand	-	USD 800,000 thousand	-	USD 800,000 thousand	"	
Issued Foreign unsecured corporate bonds in the amount of USD	-	2020/10/28	10 years	"	2.50	USD 600,000 thousand	-	USD 600,000 thousand	-	USD 600,000 thousand	"	
First overseas convertible debenture issue of 2017	-	2017/11/06	5 years	Note 1	0.00	\$ 15,096,000	( 1,817,558)	\$ 13,278,442	( 379,055)	\$ 12,899,387	"	
First convertible debenture issue of 2018	-	2018/02/12	5 years	"	0.00	1,500,000	-	1,500,000	( 56,044)	1,443,956	"	

Note 1:Principal is due at maturity. Interest is paid semi-annually at simple interest rate.

Note 2:Principal is due at maturity. Interest is paid annually at simple interest rate.

#### Hon Hai Precision Industry Co., Ltd. and Subsidiaries

#### Major Shareholders Information

December 31, 2020

Table 11

			Shareholding					
	Major Shareholders	Number of	Shares Held	Shareholding Ratio				
Terry Gou			1,342,198,518		9.68%			

### Cash and cash equivalents December 31, 2020

Form 1

Item		Amount					
Cash on hand and petty cash Bank deposits					_	\$	7,435
Checking deposits							62,173
Demand deposits							20,111,414
Foreign currency deposits	USD	7,742,053	In Thousands	Exchange rate	28.48		220,493,669
	JPY	210,984	In Thousands	Exchange rate	0.2763		58,295
	CZK	1,487	In Thousands	Exchange rate	1.33		1,978
	GBP	491	In Thousands	Exchange rate	38.9		19,100
	RMB	20,248	In Thousands	Exchange rate	4.3546		88,172
	Other						10,004
	currency						10,004
Cash equivalents							
Time deposits	USD	712,767	In Thousands	Exchange rate	28.48		20,299,597
	NTD	13,500,000	In Thousands	Exchange rate	1		13,500,000
Repo bonds							8,495,933
						\$	283,147,770

# Notes receivables and accounts receivables December 31, 2020

Form 2

Name of clients	Description		Amount	Note		
Notes receivable		\$	13,867			
Accounts receivable						
Client F			151,368,317			
Client B			150,661,018			
Client N			35,250,565			
Client I			16,184,646			
				None of other clients		
				individually has a		
				balance exceeding		
				2% of the value of		
Others			3,285,142	this financial		
			356,749,688			
Less: Allowance for doubtful account	unts	(	2,965,075			
			353,784,613			
		\$	353,798,480			
Accounts receivable - related parties						
Hongfujin Precision Electronics		_				
(Zhengzhou) Co., Ltd.		\$	182,896,630			
Futaihua Industry (Shenzhen)						
Co., Ltd.			14,851,826			
FOXCONN HON HAI						
TECHNOLOGY INDIA MEGA						
DEVELOPMENT PRIVATE						
LIMITED			11,549,969			
FOXCONN (FAR EAST)						
LIMITED and its subsidiaries			21,297,316			
				None of other clients		
				individually has a		
				balance exceeding		
0.1			<b>-</b> • • • • • • • • • • • • • • • • • • •	5% of the value of		
Others			7,366,882	this financial		
T A11 0 1 1:01		(	237,962,623			
Less: Allowance for doubtful account	ınts	(	2,549			
		<b>3</b>	237,960,074			

# Other receivables (including related parties) December 31, 2020

Unit: Expressed in thousands of New Taiwan Dollars

Form 3

Item	Description	Amount	Note
Receivables arising from purchase		_	
of raw materials on behalf of			
another party - Affiliated		\$ 806,565,658	
Receivables from disposal of		5,172,696	
Proceeds receivable arising from			
sale of equipment		50,363	
Tax refund receivable		903,645	
Others		60,794	
Less: Allowance for doubtful accord	ints (	1,293,174)	
		\$ 811,459,982	

### Inventory December 31, 2020

Unit: Expressed in thousands of New Taiwan Dollars

Form 4

		Amo				
Item	Description	 Cost		Realizable Value	Note	
Raw materials Work in process Finished goods Inventory in transit Less: Allowance for inventory valuation	•	\$ 2,105,142 5,829,403 75,445,396 660,820 84,040,761 1,715,176	\$	2,656,309 6,139,093 75,299,315 660,820 84,755,537	Net realizable value of raw material is determined at replacement cost. Goods in progress and finished goods	
loss		\$ 82,325,585			are valuated at their net realizable value.	

### HON HAI PRECISION INDUSTRY CO., LTD. Changes in financial assets measured at fair value through other comprehensive income January 1, 2020 to December 31, 2020

Unit: Expressed in thousands of New Taiwan Dollars

Form 5

	Beginning balance		Increase		Decrease		Balance - End of per	riod			
Name	Number of shares (In thousands)	Fair value	Number of shares (In thousands)	Amount	Number of shares (In thousands)	Amount	Number of shares (In thousands)	Shareholding %	Fair value	Collateral or Pledge	Note
Innolux Photoelectric USUN TECHNOLOGY	147,965	\$ 1,232,551	- \$	868,557	- (\$	14,796 )	147,965	1.52 \$	2,086,312	None	Note
CO,. LTD. GLOBAL STRATEGIC	5,180	135,457	-	86,247	- (	62,210 )	5,180	8.16	221,704	"	"
INVESTMENT Wk Technology C-ONE	2,450 1,377	62,210	-	- -	-	1,508	2,450 1,377	12.58 3.23	-	"	"
TECHNOLOGY CORPORATION Taitai Technology	87	1,720	-	-	-	-	87	1.25	212		
Co., Ltd. Hsieh-Yung	1,900	-	-	-	-	-	1,900	19.00	-	"	"
Investment Co., Ltd.	11,562	73,131 \$ 1,505,069	\$	127,472 1,082,276	- ( \$	78,514	11,562	1.52	200,603 2,508,831	"	"

Note: Except for Innolux Photoelectric Corporation's decrease, which was attributable to the distribution of cash dividends from capital reserve, the increase and the decrease for the period were attributable to valuation.

Unit: Expressed in thousands of New Taiwan Dollars

Form 6

	Beginning	balance	Increase (No	te 1)	Decrease (N	ote 2)	D	alance - End of period		Market value/Ne	Collateral		
Name	Number of shares	Amount	Number of shares Amount		Number of	Amount	Number of shares	Ownership	Amount	Unit price (in	Total price	or Pledge	Note
rume							rumber of shares	Ownership					11010
FOXCONN (FAR													
EAST) LIMITED SHARP	8,061,628,748		- \$	86,328,506	- (\$	24,257,661 )	8,061,628,748	100 \$	1,242,109,242	\$ - \$	, ,,,,,,,,,	None	
CORPORATION Hyield Venture	130,000,000	49,776,106	-	1,517,694	- (	1,554,796 )	1,300,000,000	24	43,739,004	-	43,307,462	"	Note 3
Capital Co., Ltd. Bao Shin	1,174,960,419	25,481,338	-	1,397,734	- (	2,509,822 )	1,174,960,419	98	24,369,250	-	24,389,150	"	
International MARGINI	1,098,730,000	18,417,292	30,000,000	1,380,583	- (	1,110,284 )	1,128,730,000	100	18,687,591	-	18,687,408	"	
HOLDINGS AMBIT	275,980,200	18,129,294	-	80,302	- (	555,113 )	275,980,200	100	17,654,483	-	17,645,483	"	
INTERNATIONAL LTD. FOXCONN HOLDINGS B.V	53,100,000	39,472,347	21,472,281	8,661,350	- (	1,023,160 )	74,572,281	100	47,110,537	-	47,110,537	"	
NETHERLAND FOXCONN	108,355,209	10,294,145	-	308,210	- (	210,058 )	108,355,209	100	10,392,297	-	10,392,296	"	
HOLDINGS LTD. ECMMS	1,453,568,486	55,546,344	68,383,440	9,186,071	- (	7,618,766 )	1,521,951,926	100	57,113,649	-	57,113,649	"	
PRECISION SINGAPORE PTE. Foxconn	543,010,000	20,579,099	=	70,678 (	200,000,000 ) (	6,728,201 )	343,010,000	100	13,921,576	-	13,921,576	"	
Technology Co., Hon Yuan	139,725,803	10,770,211	-	485,159	- (	520,798 )	139,725,803	10	10,734,573	-	10,694,068	"	
International Hon Chi	341,678,900	4,270,161	-	321,382	- (	207,907 )	341,678,900	100	4,383,636	-	4,386,989	"	
International FOXCONN SINGAPORE PTE.	300,280,000	3,761,366	-	309,279	- (	119,137 )	300,280,000	100	3,951,508	-	3,952,644	"	
LTD.	299,837,543	9,909,000	104,000,000	3,261,827	- (	350,631 )	403,837,543	100	12,820,196	-	12,820,196	"	
FOXCONN SA B.V. Pan-International	72,163,188	1,530,473	=	=	- (	39,236 )	72,163,188	100	1,491,237	-	1,477,888	"	
Industrial Syntrend Creative	107,776,254	2,470,948	-	287,267	- (	128,822 )	107,776,254	21	2,629,393	-	2,421,819	"	
Park Co., Ltd. Lin Yih	183,646,250	963,231	-	-	- (	18,869 )	183,646,250	75	944,362	-	944,362	"	
International Premier Technology	96,900,000	835,459	-	43,293	- (	49,829 )	96,900,000	100	828,923	-	823,171	"	
Co ., LTD (Hong	1,404,936	100,239	-	35,425	- (	35,117 )	1,404,936	2	100,547	-	100,547	"	
Altus Technology Asia Pacific	65,810,751	480,993	-	-	- (	19,028 )	65,810,751	65	461,965	-	461,965	"	
Telecom Co., Ltd.	1,253,026,812	13,186,491	-	287	- (	1,881,799 )	1,253,026,812	20	11,304,979	-	9,762,395	"	
Ennoconn Foxtron Vehicle	441,451	177,041	43,409	5,039	- (	4,089 )	484,860	1	177,991	-	46,506	"	
Technologies Co., SOCLE TECHNOLOGY	-	-	785,032,075	7,850,321	(	118,477 )	785,032,075	51	7,731,844	-	7,731,844		
CORP. FENIX	-	-	21,138,600	211,499	(	76,652 )	21,138,600	100	134,847	-	134,847		
INDUSTRIA DE ELETRONICOS FOXCONN MOEBG	53,333,780	888,085	-	85,240	- (	239,850 )	53,333,780	99	733,475	-	733,475	"	
INDUSTRIA DE ELETRONICOS	24,315,201	329,291	_	=	- (	90,000 )	24,315,201	100	239,291	-	239,291	"	
Others		107,832	- <u> </u>		- (	10,848			96,984	- <u> </u>	96,984	"	
	-	\$ 1,467,515,183	\$	121,827,146	( \$	49,478,950		\$	1,539,863,379	\$	1,535,296,437		

Note 1: The amount increased in the period comprises investment gains, changes in equity of investees, cumulative translation adjustments, unrealized gains or losses on financial assets, stock dividends received, and investment increment. The amount increased for the period comprised investment gains, changes in equity of investees, cumulative translation adjustments, unrealized gains or losses on financial assets, stock dividends received, and investment increment.

Note 2: The amount decreased comprises investment losses, cash dividends received, changes in equity of investees, cumulative translation adjustments, unrealized gains or losses on financial assets.

The amount decreased for the period comprised investment losses, cash dividends received, changes in equity of investees, cumulative translation adjustments, cash refunds from capital reduction, and unrealized gains or losses on financial assets. Note 3: Equity is calculated based on ordinary share, excluding SHARP CORPORATION preferred C stock.

### Other non-current assets December 31, 2020

Unit: Expressed in thousands of New Taiwan Dollars

#### Form 7

Item	Description	Amount	Note
Computer software cost	\$	496,422	
Refundable deposits		442,539	
Others		29,312	
	\$	968,273	

### Short-term loans December 31, 2020

Form 8

Type of Loan	Descriptions	Balance - end of period	Contract period	Interest rate range	Credit lines	Collateral or pledge	Note
Credit loans	China Construction	¢ 12.917.000	2020.12.10-2021.01.04	0.25%	¢ 14.240.000	None	
"	Bank	\$ 12,816,000	2020 10 17 2021 01 14	0.600/	\$ 14,240,000	"	
"	Bank of Taiwan	4,000,000	2020.10.16-2021.01.14	0.68%	5,000,000	"	
"	E.SUN		2020 10 15 2021 01 15	0.000/		"	
"	COMMERCIAL	2.562.200	2020.10.15-2021.01.15	0.90%	2 000 000	"	
	BANK, LTD.	2,563,200			3,000,000		
"	Agricultural Bank of	1 201 600	2020.12.08-2021.01.08	0.50%	1 770 000	"	
	Taiwan	1,281,600			1,550,000		
"	Taishin International		2020.12.14-2021.01.14	0.54%		"	
	Bank	4,272,000			5,000,000		
"	HSBC	14,292,000	2020.08.28-2021.02.24	0.49%-0.56%	14,380,000	"	
"	ANZ Institutional		2020.12.28-2021.01.28	0.45%		"	
	Banking	8,544,000			8,544,000		
"	Mizuho Bank	2,848,000	2020.12.31-2021.01.07	0.70%	17,088,000	"	
	Crédit Agricole						
"	Corporate &		2020.02.14-2021.02.05	0.69%		"	
	Investment Bank	7,700,000			14,240,000		
"	MUFG Bank	7,832,000	2020.12.08-2021.01.08	0.55%-0.56%	9,968,000	"	
"	Citibank	4,243,520	2020.12.08-2021.01.08	0.49%	4,272,000		
"	ING Bank N.V.	7,412,660	2020.06.12-2021.03.12	0.60%-1.05%	43,432,000	"	
"	DBS Bank	8,544,000	2020.12.09-2021.01.08	0.50%	8,544,000	"	
"	Bank of America	5,696,000	2020.12.09-2021.01.08	0.56%	5,696,000	"	
"	United Overseas	5,696,000	2020.12.29-2021.01.05	0.47%	5,696,000	"	
"	Standard Chartered		2020 02 10 2021 02 10	0.000/.000/		,,	
"	Bank	8,382,875	2020.03.19-2021.03.19	0.08%-0.8%	11,392,000	"	
"	BBVA (Banco	, ,	2020 11 12 2021 22 26	0.4007	, ,	"	
"	Bilbao Vizcaya	7,000,000	2020.11.13-2021.02.26	0.48%	8,544,000	"	
	•	\$ 113,123,855			\$ 180,586,000	-	

### Accounts payable December 31, 2020

Form 9

Name of clients	Description		Amount	Note
Accounts payable		·		
Company U		\$	93,882,759	
				None of other clients
				individually has a
				balance exceeding
				5% of the value of
Others			10,592,996	this financial
		\$	104,475,755	
A 1.1.				
Accounts payable				
FOXCONN SINGAPORE		ф	520 070 721	
(PTE) LIMITED		\$	528,078,731	
FALCON PRECISION			202 172 272	
TRADING (PTE) LTD. FOXCONN IMAGE AND			282,162,273	
PRINTING PRODUCT				
			140 257 710	
(PTE) LIMITED			149,257,710	
FAST VICTOR LIMITED			142,103,340	
Foxconn (Far East) Limited and			50 ((4.022	
subsidiaries			58,664,033	NT C 1 1' 1
				None of other clients
				individually has a
				balance exceeding
0.1			15 55 605	5% of the value of
Others		Φ.	15,755,885	this financial
		\$	1,176,021,972	

# Other payables (include related parties) December 31, 2020

Unit: Expressed in thousands of New Taiwan Dollars

#### Form 10

Item	Description	 Amount	Note
Payables arising from purchase			
made by another party on behalf of		\$ 362,279,967	
Processing fee payables		12,842,453	
Compensation payable to		18,849,462	
Royalty fees payable		977,694	
Compensation payable and salary			
and wages payable		415,440	
Freight expense payable		460,691	
Accrued interest payable		771,868	
Equipment expenses payable		123,216	
Others		2,441,845	
		\$ 399,162,636	
		· · · · · · · · · · · · · · · · · · ·	

### Other current liabilities December 31, 2020

Unit: Expressed in thousands of New Taiwan Dollars

Form 11

Form 12

											Amount						
Name of security	Trustee	Issued on	Maturity	Date of interest payment	Issued on	Issue	ed amount	R	epaid amount	Ва	nlance - end of period	namortized ndiscounted) price		Во	ook value	Status of guarantee	Note
Second debenture issue of 2011	Bank SinoPac										<u> </u>						
Bond C		2011.06.14	10 years	Note	1.82	\$	1,400,000	\$	-	\$	1,400,000	\$	-	\$	1,400,000	None	
Third debenture issue of 2013	"																
Bond C		2013.12.17	7 years	"	1.85		2,200,000	(	2,200,000)		-		-		-	"	
First debenture issue of 2014	"																
Bond C		2014.03.18	7 years	"	1.75		350,000		-		350,000		-		350,000	"	
Bond D		"	10 years	"	2.00		2,500,000		-		2,500,000		-		2,500,000	"	
Second debenture issue of 2014	"																
Bond C		2014.05.21	7 years	"	1.70		3,350,000		-		3,350,000		-		3,350,000	"	
Bond D		"	10 years	"	1.95		4,200,000		-		4,200,000		-		4,200,000	"	
Third debenture issue of 2014	"																
Bond A		2014.07.08	7 years	"	1.70		6,000,000		-		6,000,000		-		6,000,000	"	
Bond B		"	10 years	"	1.95		6,000,000		-		6,000,000		-		6,000,000	"	
Fourth debenture issue of 2014	"																
Bond C		2014.10.08	7 years	"	1.80		3,200,000		-		3,200,000		-		3,200,000	"	
Bond D		"	10 years	"	2.02		2,200,000		-		2,200,000		-		2,200,000	"	
Bond E		"	12 years	"	2.15		200,000		-		200,000		-		200,000	"	
Fifth debenture issue of 2014	"																
Bond C		2015.01.14	7 years	"	1.80		2,800,000		-		2,800,000		-		2,800,000	"	
First debenture issue of 2015	"																
Bond E		2015.04.14	7 years	"	1.75		1,000,000		-		1,000,000		-		1,000,000	"	
Second debenture issue of 2015	"																
Bond E		2015.06.24	6 years	"	1.55		400,000		-		400,000		-		400,000	"	
Bond F		"	7 years	"	1.70		2,300,000		-		2,300,000		-		2,300,000	"	
Bond G		"	10 years	"	1.90		500,000		-		500,000		-		500,000	"	
																(Continue)	

Form 12

										Amount					
Name of security	Trustee	Issued on	Maturity	Date of interest payment	Issued on	Issued amount		Repaid amount		alance - end of period	Unamortized (undiscounted) price		Book value	Status of guarantee	Note
Third debenture issue of 2015	Bank SinoPac														
Bond E		2015.09.29	5.5 years	"	1.27	\$ 200,000	\$	-	\$	200,000	\$ -	\$	200,000	None	
Bond F		"	6 years	"	1.33	400,000		-		400,000	-		400,000	"	
Bond G		"	7 years	"	1.45	1,000,000		-		1,000,000	-		1,000,000	"	
Bond H		"	12 years	"	2.00	300,000		-		300,000	-		300,000	"	
Fourth debenture issue of 2015	"														
Bond D		2015.11.30	5 years	"	1.20	3,900,000	(	3,900,000)		-	-		-	"	
Bond E		"	6 years	"	1.28	100,000		-		100,000	-		100,000	"	
Bond F		"	7 years	"	1.40	1,400,000		-		1,400,000	-		1,400,000	"	
Bond G		"	10 years	"	1.75	100,000		-		100,000	-		100,000	"	
Bond H		"	12 years	"	1.95	200,000		-		200,000	-		200,000	"	
First debenture issue of 2016	"		-												
Bond C		2016.06.07	4.5 years	"	0.75	300,000	(	300,000)		-	-		_	"	
Bond D		"	5 years	"	0.80	2,100,000		-		2,100,000	-		2,100,000	"	
Bond E		"	6 years	"	0.88	1,300,000		_		1,300,000	-		1,300,000	"	
Bond F		"	7 years	"	0.95	1,800,000		-		1,800,000	-		1,800,000	"	
Bond G		"	10 years	"	1.20	1,800,000		-		1,800,000	-		1,800,000	"	
Second debenture issue of 2016	"		-												
Bond C		2016.08.08	4.75	"	0.70	500,000		-		500,000	-		500,000	"	
Bond D		"	5 years	"	0.73	2,300,000		-		2,300,000	-		2,300,000	"	
Bond E		"	6 years	"	0.83	1,700,000		-		1,700,000	-		1,700,000	"	
Bond F		"	7 years	"	0.90	2,900,000		_		2,900,000	-		2,900,000	"	
Third debenture issue of 2016	"		,			, ,				,,			2 2		
Bond C		2016.11.07	5 years	"	0.83	900,000		_		900,000	_		900,000	"	
			-			,				ŕ			,	(Continue)	

Form 12

										Amount				
Name of security	Trustee	Issued on	Maturity	Date of interest payment	Issued on	Issued amount	R	epaid amount	Ba	lance - end of period	Unamortized (undiscounted) price	Book value	Status of guarantee	Note
First debenture issue of 2017	Bank SinoPac													
Bond C		2017.05.17	5 years	Note	1.12	\$ 4,000,000	\$	-	\$	4,000,000	\$ -	\$ 4,000,000	None	
Bond D		"	7 years	"	1.36	900,000		-		900,000	-	900,000	"	
Bond E		"	10 years	"	1.53	400,000		-		400,000	-	400,000	"	
Second debenture issue of 2017	"													
Bond C		2017.08.08	4 years	"	0.98	800,000		-		800,000	-	800,000	"	
Bond D		"	5 years	"	1.04	3,100,000		-		3,100,000	-	3,100,000	"	
Bond E		"	6 years	"	1.18	200,000		-		200,000	_	200,000	"	
Bond F		"	7 years	"	1.30	2,000,000		-		2,000,000	-	2,000,000	"	
Bond G		"	10 years	"	1.52	700,000		-		700,000	_	700,000	"	
Third debenture issue of 2017	"		-											
Bond A		2017.11.16	3 years	"	0.84	3,100,000	(	3,100,000)		_	-	_	"	
Bond B		"	5 years	"	1.00	2,950,000		-		2,950,000	-	2,950,000	"	
Bond C		"	7 years	"	1.18	1,950,000		_		1,950,000	-	1,950,000	"	
Bond D		"	10 years	"	1.40	1,000,000		_		1,000,000	-	1,000,000	"	
First debenture issue of 2018	"		,									, ,		
Bond A		2018.05.09	3 years	"	0.76	1,000,000		_		1,000,000	_	1,000,000	"	
Bond B		"	5 years	"	0.89	3,100,000		_		3,100,000	_	3,100,000	"	
Bond C		"	6 years	"	0.96	200,000		_		200,000	_	200,000	"	
Bond D		"	7 years	"	1.05	3,200,000		_		3,200,000	_	3,200,000	"	
Bond E		"	10 years	"	1.35	1,500,000		_		1,500,000	_	1,500,000	"	
			. ,			-,,				,,		,=,	(Continue)	

Form 12

									Amount				
Name of security	Trustee	Issued on	Maturity	Date of interest payment Issued on		Issued amount	Repaid amount	В	alance - end of period	Unamortized (undiscounted) price	Book value	Status of guarantee	Note
Second debenture issue of 2018	Bank SinoPac												
Bond A		2018.07.27	3 years	Note	0.73	\$ 700,000	\$ -	\$	700,000	\$ -	\$ 700,000	Note	
Bond B		"	4 years	"	0.80	200,000	-		200,000	-	200,000	"	
Bond C		"	5 years	"	0.87	3,900,000	-		3,900,000	-	3,900,000	"	
Bond D		"	6 years	"	0.92	500,000	-		500,000	-	500,000	"	
Bond E		"	7 years	"	1.00	2,300,000	-		2,300,000	-	2,300,000	"	
Bond F		"	10 years	"	1.30	1,400,000	-		1,400,000	-	1,400,000	"	
First debenture issue of 2019	"												
Bond A		2019.10.22	3 years	"	0.68	100,000	-		100,000	-	100,000	"	
Bond B		"	5 years	"	0.80	1,900,000	-		1,900,000	-	1,900,000	"	
Bond C		"	6 years	"	0.86	500,000	-		500,000	-	500,000	"	
Bond D		"	7 years	"	0.90	2,500,000	-		2,500,000	-	2,500,000	"	
Bond E		"	10 years	"	1.10	950,000	-		950,000	-	950,000	"	
Second debenture issue of 2019	"												
Bond A		2020.01.09	5 years	"	0.81	1,700,000	-		1,700,000	-	1,700,000	"	
Bond B		"	6 years	"	0.85	500,000	-		500,000	-	500,000	"	
Bond C		"	7 years	"	0.92	2,350,000	-		2,350,000	-	2,350,000	"	
Bond D		"	10 years	"	1.12	1,650,000	-		1,650,000	-	1,650,000	"	
First debenture issue of 2020	"												
Bond A		2020.05.14	5 years	"	0.80	1,900,000	-		1,900,000	-	1,900,000	"	
Bond B		"	7 years	"	0.90	4,100,000	-		4,100,000	-	4,100,000	"	
Bond C		"	10 years	"	1.00	600,000	-		600,000	-	600,000	"	
												(Continue)	

Form 12

Unit: Expressed in thousands of New Taiwan Dollars

											Amount						
Name of security	Trustee	Issued on	Maturity	Date of interest payment	Issued on	Iss	sued amount	R	epaid amount	В	alance - end of period		Unamortized (undiscounted) price		Book value	Status of guarantee	Note
Second debenture issue of 2020	Bank SinoPac																
Bond A		2020.09.09	5 years	Note	0.69	\$	2,850,000	\$	-	\$	2,850,000	\$	-	\$	2,850,000	Note	
Bond B		"	7 years	"	0.79		3,700,000		-		3,700,000		-		3,700,000	"	
Bond C		"	10 years	"	0.90		1,400,000		-		1,400,000		-		1,400,000	"	
Bond D		"	12 years	"	1.00		300,000		-		300,000		-		300,000	"	
Third debenture issue of 2020	"																
Bond A		2020.12.28	5 years	"	0.53		1,800,000		-		1,800,000		-		1,800,000	"	
Bond B		"	7 years	"	0.63		6,600,000		-		6,600,000		-		6,600,000	"	
Bond C		"	10 years	"	0.68		3,400,000		-		3,400,000		-		3,400,000	"	
Bond D		"	15 years	"	0.90		200,000		-		200,000		-		200,000	"	
First overseas debenture issue of 2017	7 "	2017.11.06	5 years	"	0.00		15,096,000	(	1,817,558)		13,278,442	(	379,054 )		12,899,388	"	
Total						\$	154,996,000	( \$	11,317,558 )	\$	143,678,442	(\$	379,054 )		143,299,388		
Less: Those mature within one														(	23,700,000 )		
Total														\$	119,599,388		

Note 1: Nominal amount of loan principal to be repaid in one lump sum payment at maturation; interest rate calculated as a single payment on an annual basis since the date of issurance based on icoupon rate.

Note 2: The nominal amount of loan principal is repaid in one lump sum payment at maturation; the interest rate is calculated as a single payment on an annual basis since the date of issuance based on the coupon rate.

### Operating revenue 2020

Unit: Expressed in thousands of New Taiwan Dollars

Form 13

Item	Quantities	 Amount	Note
Electronic products (including electronics parts and components)	Note	\$ 3,018,510,421	
Revenue from services rendered and administration service	-	42,435,245	
		\$ 3,060,945,666	

Note: Due to the complexity of product types, they are difficult to be kept statistics and classified.

# Operating costs 2020

Unit: Expressed in thousands of New Taiwan Dollars

#### Form 14

Item		Amount
Raw materials - beginning of	\$	1,085,033
Add: Raw material purchase		71,709,332
Less: Raw materials - end of period	(	2,105,142
Materials consumed		70,689,223
Direct labor		3,526
Manufacturing overheads		5,500,513
Manufacturing costs		76,193,262
Add: Goods-in-process - beginning of period		7,957,212
Purchase		30,847,958
Work in process - ending	(	5,829,403
Cost of finished goods		109,169,029
Add: Finished goods - beginning of period		90,394,789
Purchase		2,840,501,315
Cost of after-sales service		36,411,836
Less: Finished goods - end of period	(	75,445,396
Cost of manufacturing and sales		3,001,031,573
Less: Loss on inventory valuation	(	416,761 )
Less: Income from sales of scraps	(	94,934 )
Operating costs	\$	3,000,519,878

### Manufacturing overheads 2020

Unit: Expressed in thousands of New Taiwan Dollars

Form 15

Item	Description	 Amount	Note
Processing fee		\$ 1,232,295	
Processing fee		1,023,898	
Indirect labor		915,906	
Indirect material		523,434	
			None of other
			financial accounts
Other expenses			contained within
Other expenses			individually has a
			balance exceeding
		1,804,980	5% of the value of
		\$ 5,500,513	

### Selling expense 2020

Unit: Expressed in thousands of New Taiwan Dollars

#### Form 16

Item	Description	 Amount	Note
Freight expense		\$ 939,717	
Salaries and wages		514,087	
Storage fee		401,755	
			None of other
			financial accounts
Other expenses			contained within
Other expenses			individually has a
			balance exceeding
		 341,542	5% of the value of
		\$ 2,197,101	

### General and administrative expenses 2020

Unit: Expressed in thousands of New Taiwan Dollars

Form 17

Item	Description	Amount		Note
Salaries and wages		\$	3,535,392	
Professional service fee			358,707	
Employee benefits/welfare			439,054	
Loss on expected credit			1,017,112	
				None of other
				financial accounts
Other expenses				contained within
Other expenses				individually has a
				balance exceeding
			1,424,076	5% of the value of
		\$	6,774,341	

# Research and development expenses 2020

Unit: Expressed in thousands of New Taiwan Dollars

#### Form 18

Item	Description	Amount		Note
Salaries and wages		\$	5,054,062	
Employee benefits/welfare			798,679	
				None of other
				financial accounts
Other areas				contained within
Other expenses				individually has a
				balance exceeding
			1,764,698	5% of the value of
		\$	7,617,439	

# Summary of employee benefits, depreciation, depletion and amortization expenses by function for the current period 2020

Unit: Expressed in thousands of New Taiwan Dollars

Form 19

2019

	Op	erating costs	Operating expenses		Total	
Employee benefit expenses						
Wages and salaries	\$	929,312	\$	10,408,374	\$	11,337,686
Labor and health insurance fees		48,075		410,155		458,230
Pension costs		26,116		227,249		253,365
Remuneration to directors		-		20,637		20,637
Other personnel expenses		8,891		151,465		160,356
	\$	1,012,394	\$	11,217,880	\$	12,230,274
Depreciation	\$	88,036	\$	448,637	\$	536,673
Amortization	\$	1,461	\$	359,128	\$	360,589

2020

	Operating costs		Ope	rating expenses	Total	
Employee benefit						
expenses						
Wages and salaries	\$	895,387	\$	8,882,539	\$	9,777,962
Labor and health insurance fees		45,740		389,980		435,720
Pension costs		24,044		221,003		245,047
Remuneration to directors		-		19,494		19,494
Other personnel expenses		12,800		182,522		195,322
	\$	977,971	\$	9,695,538	\$	10,673,509
Depreciation	\$	62,869	\$	396,030	\$	458,899
Amortization	\$	-	\$	347,786	\$	347,786

(Continue)

### Bonds Payable December 31, 2020

Unit: Expressed in thousands of New Taiwan Dollars

#### Form 19

- 1. The average number of employees at the end of each month for the current year and the previous year was 4,114 and 4,111, respectively. Among them, there were 7 and 6 directors, respectively, who did not concurrently serve as employees.
- 2. The Company's average employee benefit expenses for 2020 and 2019 were \$2,594 and \$2,974, respectively.
- 3. The Company's average employee salary expenses for 2020 and 2019 were \$2,381 and \$2,762, respectively.
- 4. The average employee salary expenses decreased by 14% from the previous year.
- 5. The Company has an Audit Committee established. Therefore, there were no supervisors.
- 6. The Company's remuneration policy:

#### Directors and managerial officers:

- (1) The Company's Articles of Incorporation do not provide for remuneration for directors. No remuneration was paid to any director.
- (2) The remuneration and attendance fees for directors (including independent directors) were distributed in accordance with the "Regulations for the Distribution of Remuneration for Directors" adopted by the Board of Directors.
- (3) Directors (including independent directors) received fixed remuneration and attendance fees. No variable remuneration was paid by the Company.
- (4) For directors or their representatives who were employees of the Company or its affiliates or employees who have investor relations with the Company, no remuneration and attendance fees were paid to them.
- (5) Composed of fixed salaries, performance bonuses, and employee remuneration, remuneration for managerial officers is determined based on industry standards and managerial officers' positions, ranks, education (work experience), expertise, and duties; bonuses are distributed based on each business unit's contribution to the Company's profit; employee remuneration is set based on the business performance of individual managerial managers.
- (6) According to Article 28 of the Articles of Incorporation, if the Company makes a profit for a year, 5% to 7% of the profit shall be set aside for employee remuneration. The remuneration for managerial officers is evaluated on a regular basis in accordance with the "Regulations for the Distribution of Remuneration for Managerial Officers," which specify that the remuneration for managerial officers shall be distributed based on each business unit's contribution to the Company's profit presented in the income statement. The remuneration policy for managerial officers is adjusted from time to time according to the actual management conditions and relevant laws and regulations.

#### Employees:

(1) Sticking to the principles of legality, fairness, justice, and equality, the Company offers employees the best work environment and remuneration packages in a voluntary, honest, and reliable manner.

In addition to meeting statutory requirements, employee salaries as a whole are better than the industry standards.

(2) The Company has established a compensation system that includes performance bonuses and employee bonuses. As the Company grows, the compensation system allows the Company to share its operating profits with employees based on their performances.

### F.Up to the Printing Date of this Annual Report, has the Company or Related Companies Experienced Financial Turnover Difficulties:

None

#### VII. Analysis of Financial Position, Performance and Risk related Issues

#### A. Comparative Analysis of Financial Position

Unit: NT\$000

Year				nt: N1\$000	
10	2020	2019	Differ	Ratio change	
	2020	2019	Amount	%	analysis and explanation
Item					onpiumuon
Current assets	2,884,649,302	2,706,482,746	310,956,379	12.08%	
Fund and Long-term equity investments	175,199,441	160,316,664	6,567,799	3.89%	
Fixed assets	287,091,978	277,860,012	(431,275)	(0.15%)	
Other assets	327,334,869	236,696,005	36,240,989	12.45%	
Total assets	3,674,275,590	3,381,355,427	353,333,892	10.64%	
Current liabilities	1,961,257,311	1,809,861,556	303,795,950	18.33%	
Other liabilities	283,871,870	239,059,983	20,016,950	7.59%	
Total liabilities	2,200,129,181	2,048,921,539	278,812,900	14.51%	
Common stock	138,629,906	138,629,906	0	0.00%	
Capital surplus	202,645,942	190,018,456	3,262,571	1.64%	
Retained earnings	1,043,331,848	943,555,228	38,893,865	3.87%	
Other Equity	(87,315,126)	(60,309,927)	15,136,594	(14.77%)	
Treasury Stock	(15,194)	(15,194)	0	0.00%	
Equity attributable to owners of the parent	1,297,277,376	1,211,878,469	57,293,030	4.62%	
Non-controlling Equity	176,869,033	120,555,419	17,227,962	10.79%	
Total stockholders' equity	1,474,146,409	1,332,433,888	74,520,992	5.32%	

Note: Analysis and description will be given only if the increase/decrease in ratio reaches 20% or exceeds NT\$10mn.

# **B.** Comparative Analysis of Financial Performance

Year Item	2020	2019	Amount changed	Change percentage (%)	Variance analysis
Revenues	5,358,023,065	5,342,810,995	15,212,070	0.28%	
Cost of revenues	(5,055,104,342)	(5,026,942,570)	(28,161,772v	0.56%	
Gross profit	302,918,723	315,868,425	(12,949,702)	(4.10%)	
Operating expenses	(192,091,275)	(200,971,539)	8,880,264	(4.42%)	
Operating income	110,827,448	114,896,886	(4,069,438)	(3.54%)	
Non-operating income	34,644,786	48,981,061	(14,336,275)	(29.27%)	Note 1
Income (loss) before income taxes	145,472,234	163,877,947	(18,405,713)	(11.23%)	
Income tax benefit (expense)	(31,146,647)	(31,692,859)	546,212	(1.72%)	
Net income (loss)	114,325,587	132,185,088	(17,859,501)	(13.51%)	
Other comprehensive income	7,172,540	(44,620,309)	51,792,849	(116.07%)	Note 2
Total comprehensive income	121,498,127	87,564,779	33,933,348	38.75%	Note 2

#### Note:

- 1. Mainly due to the following reasons:
  - (1) Decrease in banks savings interest relative to last period.
  - (2) Institutional investors using the equity method decrease in profits.
- 2. Mainly due to exchange benefits caused by exchange rate fluctuations of conversion from USD and RMB to NTD statements.

# C. Cash Flow Analysis

# (1) Liquidity Analysis of Recent 2 Years

Year Item	2020	2018	Ratio Change (%)
Cash flow ratio (%)	19.71%	14.96%	32%
Cash flow adequacy Ratio (%)	61.71%	50.74%	22%
Cash reinvestment ratio (%)	14.46%	9.24%	57%

#### Variance Analysis:

- 1. Cash flow ratio: Due to the impact of the pandemic, the increase in shipments at the end of the year led to an increase in the balance of accounts payable to suppliers, resulting in net cash inflows from operations, so the cash flow ratio was relatively high. As a result, the cash flow adequacy ratio continues to increase.
- 2. Cash reinvestment ratio: mainly due to significant increase of the closing balance of accounts payable last year compared with the previous year, resulting in net cash inflow from operating activities, while the closing balance of inventory in this period was slightly higher than the year prior, resulting in net cash outflow from operating activities. The net cash flow from operating activities in this period was significantly higher than that of last year, hence a relatively high reinvestment ratio.

# (2) Cash Flow Forecast for the Coming Year

Unit: NT\$000 Plan for cash ending balance shortage Cash beginning Cash flow from Cash ending Cash flow balance operating balance/(shortage) in/(out) (3) Investment (1) activities (2) (1)+(2)-(3)Financing activities activities 283,147,770 3,161,158,690 3,188,149,238 256,157,222

#### Cash flow variance analysis for year 2021:

- Operating activities: The Company expects revenue and profit to continue to grow.
- 2. Investment activities: The Company expects expansion of production facilities to meet business demand.
- 3. Financing activities: This year, the Company expects to distribute cash dividends, borrow short-term loans, and propose to issue unsecured bonds.

606

## D. Major Capital Expenditures

## (1) Major Capital Expenditures and its Sources of Capital:

Unit: NT\$000

Project	Actual or Planned Source of Capital	Actual or Planned Date	Total Capital	Actual or Expected Capital Expenditure	
Troject		of Completion		2020 (Actual)	2021 (Expected)
Equipment Purchases	Retained Earnings and Revenue	Dec. 31, 2021	883,808	(283,385)	883,808

#### (2) Expected Benefits:

The abovementioned major capital expenditures are needed for the business and operation growth of the company, development of 5G, IoT, artificial intelligence, big data, and electric vehicle related equipment and technologies. Furthermore, the project hopes to increase overall efficiency and reduce costs by increasing manufacturing capacity and efficiency, assists in R&D; design; electronic equipment manufacturing and the optimization of processes, to strive for stability whilst maintaining innovation.

## E. Investment Policy, Cause of Profit/Loss and Future Investment Plans:

#### (1) Policy for Recent Investments:

Investment Policies are aligned to increase manufacturing capacity, and to aid in the Company's revenues and profits.

#### (2) Cause of Profit/Loss for Investments:

The Company's 2020 investment income accounted for under the equity method was NT\$71,884,083,000 mainly due favorable operations in invested overseas companies.

### (3) Future Investment Plans for the Coming Year:

The Company's long-term investment strategy is one of prudence, and will be in correlation with market and capacity needs. The Company will continue our commitment to strengthening global competitiveness.

#### F.Risk Assessment

# (1) Effect of Changes in Interest Rate, Foreign Exchange and Inflation on Corporate Finance, and our Countermeasures.

#### (a) Interest Rates

#### **Interest Rate Changes 2020**

USD:

Due to the outbreak of the COVID-19 pandemic in 2020, the United States initiated an loose monetary and fiscal policy. The Fed cut interest rates by 1.5% in March 2020, the base interest rate fell from 1.5% to 0%, and launched an unlimited QE in March. Moreover, Trump's nearly USD\$2.8 trillion bailout plan has markedly lowered the yield on the 10-year US Treasury bond. In August 2020, as the U.S. pandemic abated, the yield of Treasury bonds began to gradually rise. Later, as the U.S. election was settled, Trump passed the USD\$892 billion bailout proposal in December 2020. With effective vaccines, and Biden's expected USD\$1.9 trillion stimulus plan, the market's expectations for economic recovery and inflation have risen, and the yield on the 10-year US Treasury bond rose to 0.9348% at the end of the year.

JPY:

To continue to boost the Japanese economy and correct long-term deflation, the Bank of Japan has maintained a portion of the excess reserve deposit interest rate at -0.1% (negative interest rate) unchanged since January 29, 2016; and the yield rate of 10-year government bonds is controlled within the controlled curve framework of 0%±0.2%. After the pandemic, the monetary policy has not been significantly adjusted. The yield rate of Japanese 10-year government bonds rebounded from the low of -0.192% in March to -0.021%.

NTD:

In 2020, the Central Bank of Taiwan cut interest rates by 0.25% in March, and the re-discount rate fell from 1.375% to 1.125%. Affected by the COVID-19 pandemic, major central banks around the world initiated a fiscal and monetary easing policy. Yield rates of 10-year government bonds fell from early-2020 highs of 1.2322% to around 0.0901%, the lowest point during the year. As the global pandemic situation improved, the economy gradually recovered. Since October, interest rates have rebounded and rose to about 0.6% at the end of the year.

RMB:

China experienced the outbreak of the COVID-19 pandemic the earliest. In the first quarter of 2020, the People's Bank of China lowered the deposit reserve ratio from 13% to 12.5%, the 1-year MLF interest rate was reduced from 3.25% to 2.95%, and the 1-year LPR

interest rate was reduced from 4.15% to 3.85%. The 10-year government bond yield had dropped to around 2.5%, and with the improving pandemic situation around April 2020, China's situation has improved significantly and gradually eased restrictions, posting an outstanding economic. The monetary policy is gradually returning to neutral, and the 10-year government bond has rounded, and rates rose gradually reaching 3.150% at the end of the year.

#### Effect of the Company's Finances

Debt: A. The aforementioned currencies' short-term interest rates

have fallen overall, and is beneficial for short-term loans

with floating interest rates.

B. Previous fixed-interest financings for ordinary corporate

loans are not affected by interest rate fluctuations.

Asset: Interest rate decreases are not beneficial for income from

the Company's short-term funds.

Net Result: Under proper control, the "Net Interest Income" from the

last two years are as follows: +NT\$ 9.219 billion for 2019

and +NT\$ 7.617 billion for 2020.

#### Countermeasures

2021 is the year of economic adjustment and recovery after pandemics effects, central banks of major countries continue to loosen fiscal policies to stimulate economy and react to the pandemic. The interest rates of the USD, NTD and JPY have bottomed out. Therefore, the Company will arrange various suitable financing tools as soon as possible to raise medium to long term funds with low interest rates in USD, NTD, or JPY to utilize the benefits of low-interest financing.

#### (b) Foreign Exchange:

#### Foreign Exchange Changes 2020

USD-JPY: Due to the panic caused by the pandemic, the international

US dollar strengthened, and the USD/JPY rose to 111.71.

Later, under the backdrop of the weak US dollar of the US dual easing policy, the USD/JPY experienced a continuous

fall, reaching 103.25 at the end of the year.

USD-NTD: With the effects of the pandemic, sentiments for global risk aversion has risen, with USD/NTD reaching a high in March 2020 of 30.463. In March, the world's major central banks led by the Federal Reserve opened monetary floodgates, while Taiwan's central bank was relatively restrained and benefited from long-distance business opportunities. Taiwan's electronics industry performed well, and major institutions raised their economic growth forecasts for Taiwan. Funds poured into Taiwan. USD/ND fell all the way from March to a low of 28.094 at the end of the year.

USD-CNY: Due to the panic caused by the pandemic, the USD/CNY once rose to 7.1778. Later, as the Chinese pandemic gained a level of control, the economy continued to recover, and the currency gradually returned to neutral. Externally, the US dual easing policy led to a weak US dollar overall. From the end-May, USD/CNY started a downward spiral and reached 6.5272 at the end of the year.

#### Effect of the Company's Finances

- 1. Attributed Profit/Loss:
- (A) Pursuant to "IFRS 9 (Financial Instruments)", profit and loss attributed to interest rates' fluctuations should be categorized into the two following categories:
  - a. Profit and Loss attributed to Exchange:

Foreign Exchange related assets or debt (such as operational accounts receivable, accounts payable, financial activities related to demand [time] deposits, short [long] term loans) and the discrepancy caused by exchange are attributed to this category.

b. Financial Assets (Liabilities) Profit and Loss Valuation:

Foreign exchange related assets or liabilities generated from risk avoidance mechanisms (such as Long-term foreign exchange trading), and the profit and loss generated at fair value are listed in this category.

(B) In order to review the Profit and Loss generated from exchange-related fluctuations, the two factors listed above should be consolidated to provide a fuller picture.

#### 2. Profit/Loss status:

(Note: +Profit, -Loss)

Unit: NT\$100Million

Item	2019			2020		
Туре	Profit/Loss attributed to Exchange	Financial Asset (Liability) Profit/Loss Valuation	Total	Profit/Loss attributed to Exchange	Financial Asset (Liability) Profit/Loss Valuation	Total
Consolidated Statement	-45.09	+109.96	+64.87	-16.72	+137.28	+120.56

#### 3. Profit/Loss Description:

The Company has always maintained a conservative approach to risk avoidance, and stringent internal monitoring of trends and changes in foreign exchange and external financial markets. Therefore, the Company can execute risk aversion strategies accordingly, and generate profits attributed to exchange.

#### Countermeasures

#### 1. Fundamental Strategy:

To cater for the complicated external factors at play, the Company attempts to offset liabilities with assets, and reduce the exposure exchange-related fluctuations.

#### 2. Risk Avoidance:

The underlying principle is to square-off the aforementioned net positions.

#### (c) Inflation

#### **Developments in Inflation**

In 109, Taiwan's inflation was generally moderate. Affected by the pandemic, crude oil prices fell sharply. During the pandemic period, foreign tourists were prohibited from entering, and domestic demand was weak. The annual average CPI (YOY%) was -0.24%.

#### **Effect of the Company's Finances**

A. Fundamentally, the Company is an electronics foundry, and products have a tendency to depreciate over long periods of time. However, with a unified corporate strategy, the Company has reduced costs in various processes to offset the effects of inflation.

#### Countermeasures

- A. The Company will continue to its commitment to various cost-reducing initiatives as a policy, and will be more risk-averse to inflation and deflation related factors.
- B. After a period of decline, commodity prices are in a period of decline. The current commodity prices are relatively low, and the Company will keep a close eye on key commodities and adjust procurement strategies accordingly.

# (2) Policies, Main Causes of Profit/Loss and Action Plans with Respect to High-risk, High-leveraged Investment, Lending or Endorsement Guarantee, and Derivatives Transactions

#### (a) High-risk, High-leveraged Investments

None

#### (b) Procedures for Lending Funds to Others and Countermeasures

#### (1) Policy:

Regarding related procedures mentioned in the Company's consolidated financial reports, please refer to the related companies' "Operational Procedures for Lending Funds to Others".

#### (2) Main Reasons:

The Company's lending to legal entities listed in the consolidated financial report have short-term financing needs.

#### (3) Countermeasures:

Depending on the nature of the loan and target's procedures, the Company will undertake necessary countermeasures.

#### (c) Procedures for Endorsement & Guarantees and Future Countermeasures

#### (1) Policy:

Regarding related procedures mentioned in the Company's consolidated financial reports, please refer to the related companies' "Procedures for Endorsement & Guarantees".

#### (2) Main Reasons:

The Company's endorsement and guarantees to legal entities listed in the consolidated financial report are parent/subsidiary companies, and endorsements and guarantees are mainly financing related.

#### (3) Countermeasures:

Implement countermeasure according to the endorsement and guarantee process.

#### (d) Derivatives Transactions

#### (1) Policy:

- A. The Company and the legal entities listed in the consolidated financial report that partake in derivatives transactions will all be in accordance with FSC's "Regulations Governing the Acquisition and Disposal of Assets by Public Companies" and TWSE's "Taiwan Stock Exchange Corporation Directions for Auditing Internal Control Systems of Listed Companies".
- B. As a risk avoidance principle, positions of the Company's asset or liabilities that are in actual possession or expected to be in possession will be closed. This offsets market price fluctuations as risks and risk-avoidance transactions will counteract each other, achieving stable operations.

#### (2) Causes for Profit/Loss

#### A. Externally:

Political game theory, black swan theory, and the state of the economy has placed various governments in different predicaments. Different countries have undertaken either tightening or relaxing monetary policies, creating a turbulent and unpredictable foreign exchange market.

#### B. Internally:

As a principle, derivatives trading will aim to "close the underlying net positions of related hedges", therefore when the net position incurs a loss, the derivative transaction will be counter to and gain valuation from the asset (or liability).

### (3) Countermeasures:

#### A. Stance:

- 1. Derivative products are a financial tool and should be judge on how the tool is utilized, to achieve what ends, and the mentality in making such decisions.
- 2. The Company is committed to internal controls regarding financial derivative transactions, and has implemented various principals to reduce to the risks to a minimum.
- 3. Domestically, IFRS has implemented strict accounting regulations and guidelines regarding financial derivatives trading. The Company's procedures are in compliance and even more rigorous than related regulations.

#### B. Policy:

- 1. With the recent events, the impacts to the financial markets have been exacerbated. The financial market has been speculative and opportunistic, viciously fueling the outcome of these events. Various price fluctuations are neither based on fundamentals or logic, Additionally, with the hype driven by various financial institutions and media, the risk in the market has risen greatly.
- 2. Under these conditions, the financial derivatives and its leverage will be used more conservatively and stringently by the Company. Strategically, the Company will not be following the herd or be intimidated by external factors, and actions shall be judge on its "risk avoidance" merits.

#### (3) Future Research and Development Projects and Corresponding Budget

The Company focuses on leading the mass production of high-tech technology products, and its method is to effectively gather outstanding R&D talents, and invest the best R&D technologies and processes related to the Company's core competencies. With an estimated NT\$90 Billion R&D expenses in 2020.

# (4) Effects of Changes in Policies and Regulations on Corporate Finance and Sales and our Countermeasures

None

# (5) Effects of Technology and Industrial Changes on Corporate Finance and Sales and our Countermeasures

In recent years, the Company is actively committed to the research and development of the deployment of technology and always maintain a firm grasp of the changes in the industry. In the future, it will continue to conduct research and development in line with market trends and customer needs.

# (6) The Impact of the Changes of Corporate Image on Corporate Risk Management and our Action Plan

The Company not only focuses on developing sales operations worldwide, but at the same time actively participates in developing and refining corporate social responsibilities globally. The Company will continue to simulate various large-scale events, and formulate response strategies accordingly, to protect and maximize value for all shareholders and clients.

#### (7) Anticipated Results and Risks of Acquisition

As of the printing of the annual report, the Company has no applicable acquisition.

#### (8) Anticipated Results and Risks of Expansion of Factory Buildings

The main clients of the Company are leading brands of the industry, in an effort to more promptly and better serve these customers, the Company has established foundations in key strategic positions around the globe.

#### (9) Risks during Concentrated Stock Replenishment and Sale

Collaborating on a global scale with like-minded group of quality suppliers, the Company effectively mitigate risks prone to a particular market, product, or sale, but also offsets risks for suppliers against the industry.

# (10) Effects and Risks of the Large Amount of Share Transfers or Changes by Directors, Supervisors, or Major Shareholders

As of the printing of the annual report, the Company has no applicable risks.

#### (11) Effects and Risks of Change in Operating Right

As of the printing of the annual report, the Company has no changes in operating rights.

# (12) Litigation or Non-litigation Matters

# (a) Major Ongoing Lawsuits, Non-lawsuit or Administrative Lawsuit:

Court Department (Institution) and Case Number	Party(s) Involved	Start Date of Litigation	Claims, Amount	Current Situation and Processes	Manager's Views and Plans
Kong Special Administrative Region No.2114 of 2007	Plaintiff: ShenZhen FuTaiHong Precision Industrial Co., Ltd / Hongfujin Precision Industry (Shenzhen) Co., Ltd., Foxconn Precision Components (Beijing) Co., Ltd.  Defendant: BYD Company Limited / BYD (H.K.) Co., Ltd. / Golden Link Worldwide Ltd. / BYD Electronic Company Ltd. / Lead Wealth International Limited / BYD (Tianjin) Co.,Ltd. / BYD Precision Manufacture Co. Ltd.		Plaintiff accuses the Defendant of violating confidentiality obligations, conspiracy, and inducing employees to breach of contract. The Plaintiff appeals to the court to issue an injunction, and for the Defendant to surrender all infringing documents, and to pay for damages caused and for punitive damages.	The case has entered trial (discovery phase)	Claim rights according to the Law
Court for the Northern District of California	Plaintiff: Microsoft Corp., and Microsoft Licensing, GP.  Defendant: The Company	Mar. 8, 2019	Plaintiff Microsoft claims the Company owes royalty payments though patent authorization contracts.	The case was settled after negotiation between the two parties, and the case was withdrawn by the United States District Court for the Northern District of California on August 31, 2020.	

# (b) Major Ongoing Lawsuits, Non-lawsuit or Administrative Lawsuit caused by Directors, Supervisors or Major Stockholders with Holdings over 10%:

None

#### (13) Data Security

#### (a) Data Security Committee

The Company has established a Data Security Committee organizational structure, and are served by the top executives of business groups; the top executive of IT as a standing committee member; IT managers in business groups as committee members. The committee routinely convenes review meetings, to formulate and inspect data security management targets and policy. In order to effectively implement data security policies, the data security organization has set up functional subgroups consisting of: process/operation; audit; education and training; emergency response; and is assumed by various departmental senior managers. This implementation effectively ensures the steady operation of data security management, and related committee meetings, through to execution.

#### (b) Data Security Policy

The Company's data security policy is "Maintaining the confidentiality; integrity; usability; and legality of the Company's information, and to avoid human error; sabotage; and natural disasters that may cause assets to be used improperly; leaked; manipulated; destroyed or lost, which may impact the Company's operations or interests."

Throughout the years, the Company has adhered to the Data Security Policy, and conducted regular data security education and employee data security training sessions. Furthermore, in response to the trends in global data security and in catering to customer's needs, the Company has implemented the ISO27001 data security standard in 2011, and in June of the same year passed the same certification on major information systems within the Company, the certification is valid though to January 2022. Through the implementation of the ISO27001 certification and policies of the Company, the Company effectively protects clients' data and the Company's intellectual property, and is more responsive and capable, both in metric and proficiency to deal with data security issues that may arise.

The Company is committed to actively handling of exposures to potential data security issues through implementing the Data Security Policy; Response Mechanisms; and Soft and Hardware technologies. However, considering data insurance is a new field, the Company have employed professional insurance brokerage companies to assess the Group's exposure to risk and degrees of aversion, and review relevant insurance claims institutions for matters regarding claims. After the review and relevant assessments, the Company will implement data insurance, and ensure the Group's data security risk is optimally secure, protected and insured.

#### (c) Data Risk Control

Cyber-attacks are evolving by the day, data security systems are incapable of completely blocking out every single type of cyber-attack, which can be in forms of e-mails, phishing, or brute force attacks such as DDoS. Some methods can inject malicious programs into the intranet to either destroy or steal information. Destructive methods can interrupt the Company's operations, while theft can lead to valuable operational, staff, or client information to be exposed.

The Company vigorously strategizes and implements data security countermeasures, and is committed to the continual improvement of data security environment, and lowering of related risks. The Company have formulated and implemented management policies for our data security policies; organizational duties; access control; physical environment; system development and maintenance; operational continuity; security incident management; and regulatory compliance. From a technical standpoint, the Company has deployed systems such as firewalls; intrusion detection; mail security; operation system automatic detection and updating; antivirus; internet access control; security monitoring; and weakness detection. To ensure the betterment of data security, the Company hosts half-yearly internal and external inspections conducted by professional and institutions, with aims to assess the Company's data security management systems and provide insight for areas for improvement. This report is provided directly to the Data Security Committee.

#### (d) Employee Data Security Training:

The Company provides basic data security education for new employee upon orientation, this includes education training, posters and videos to promote awareness for the issues at hand. Issues that arise from internal data security inspections are rectified by correction procedures immediately, this minimizes the risk of employees leaking company and clients' data. When external data security threats occur, the incident is to be reported immediately. These procedures create a nurturing environment for employees' data security awareness, and increases the Company's data security.

#### (e) Major Cyber Attacks:

The cyber-attacked experienced by the Company in 2020 had no major impacts on the Company's overall operations.

#### (14) Other Important Risks and Countermeasures:

As of the printing of the annual report, the Company has no applicable risks and countermeasures.

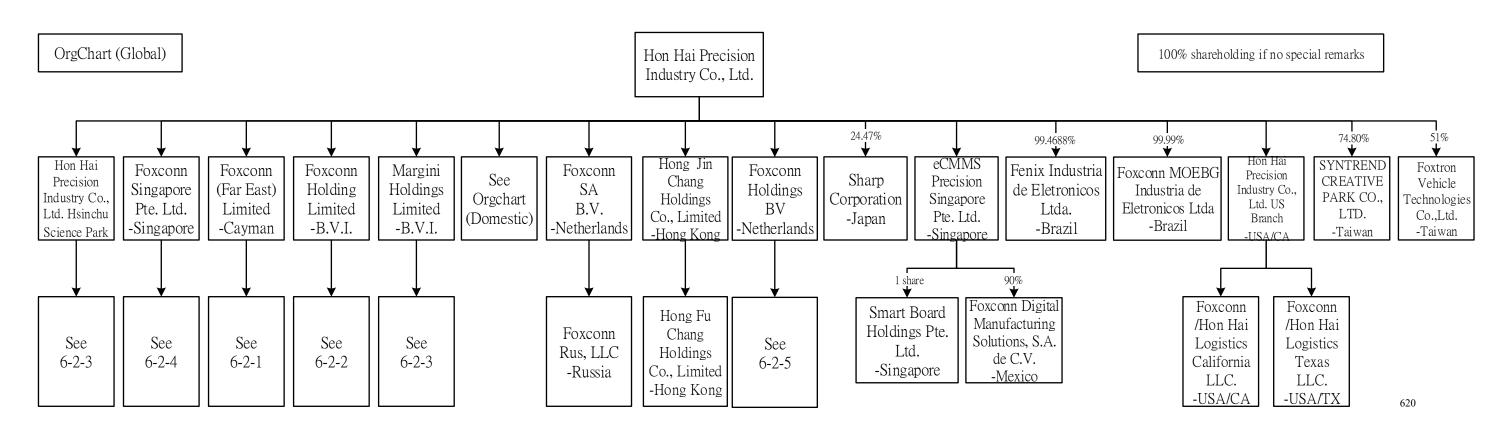
# **G.** Other Important Matters:

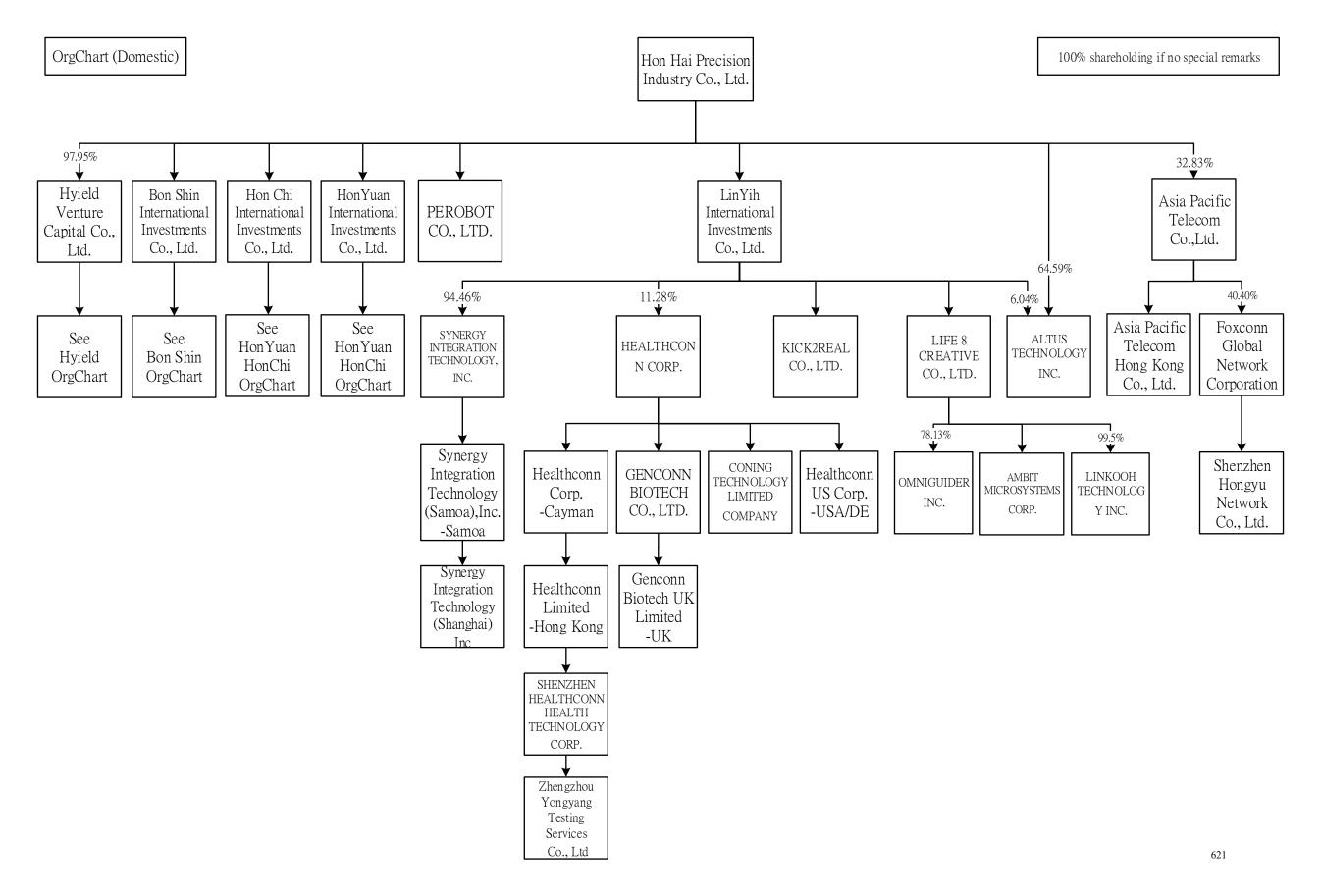
None

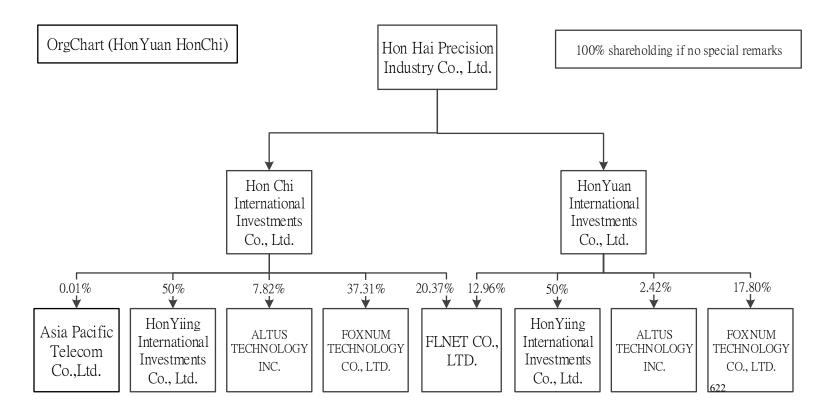
# VIII. Special Notes

### **A.Summary of Affiliated Companies**

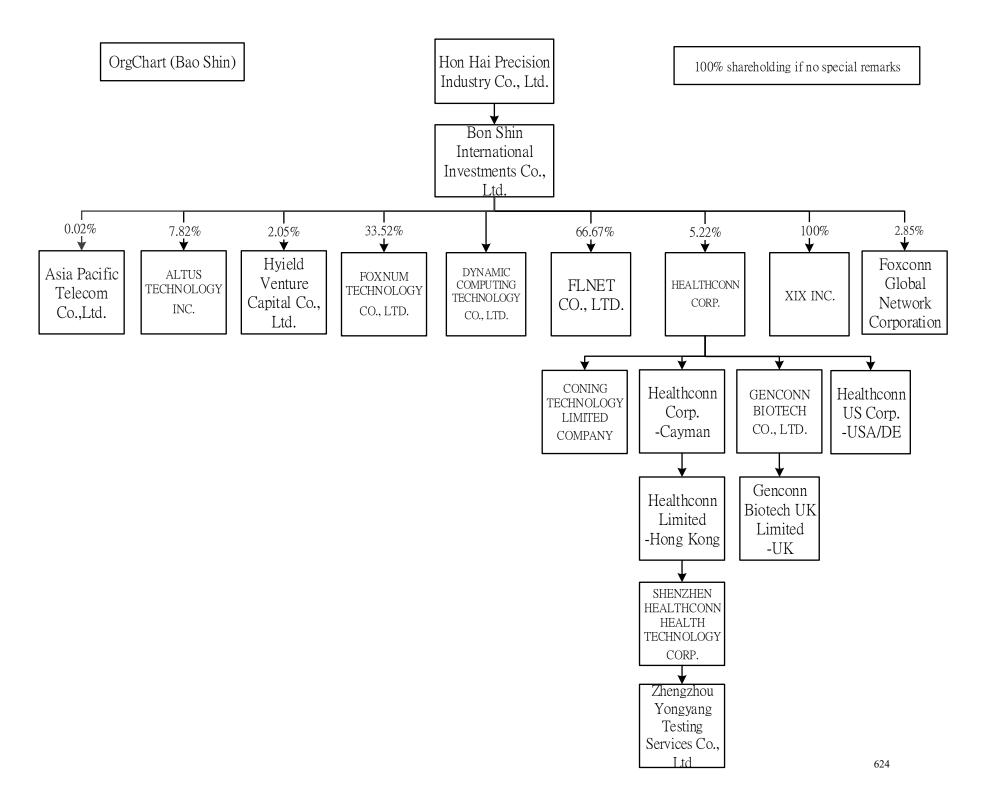
- (1) Consolidated Operational Reports of Affiliated Companies
  - (a) Affiliated Companies Organizational Chart

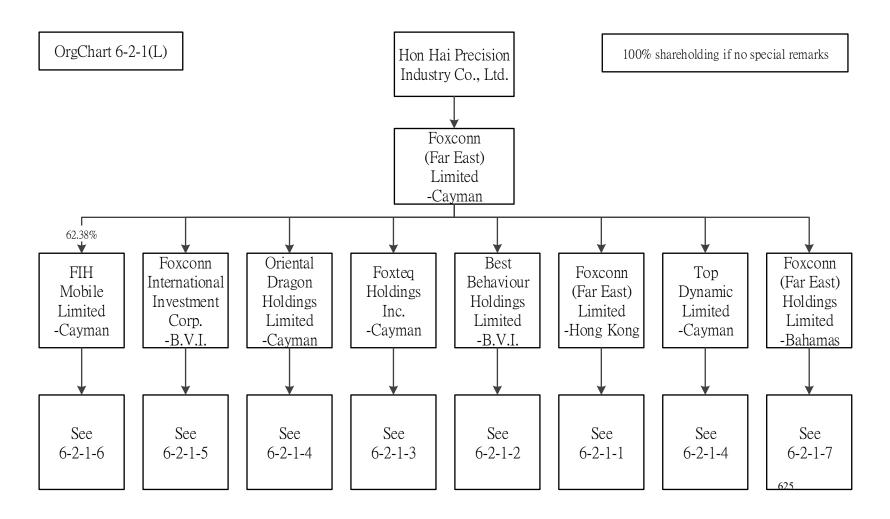


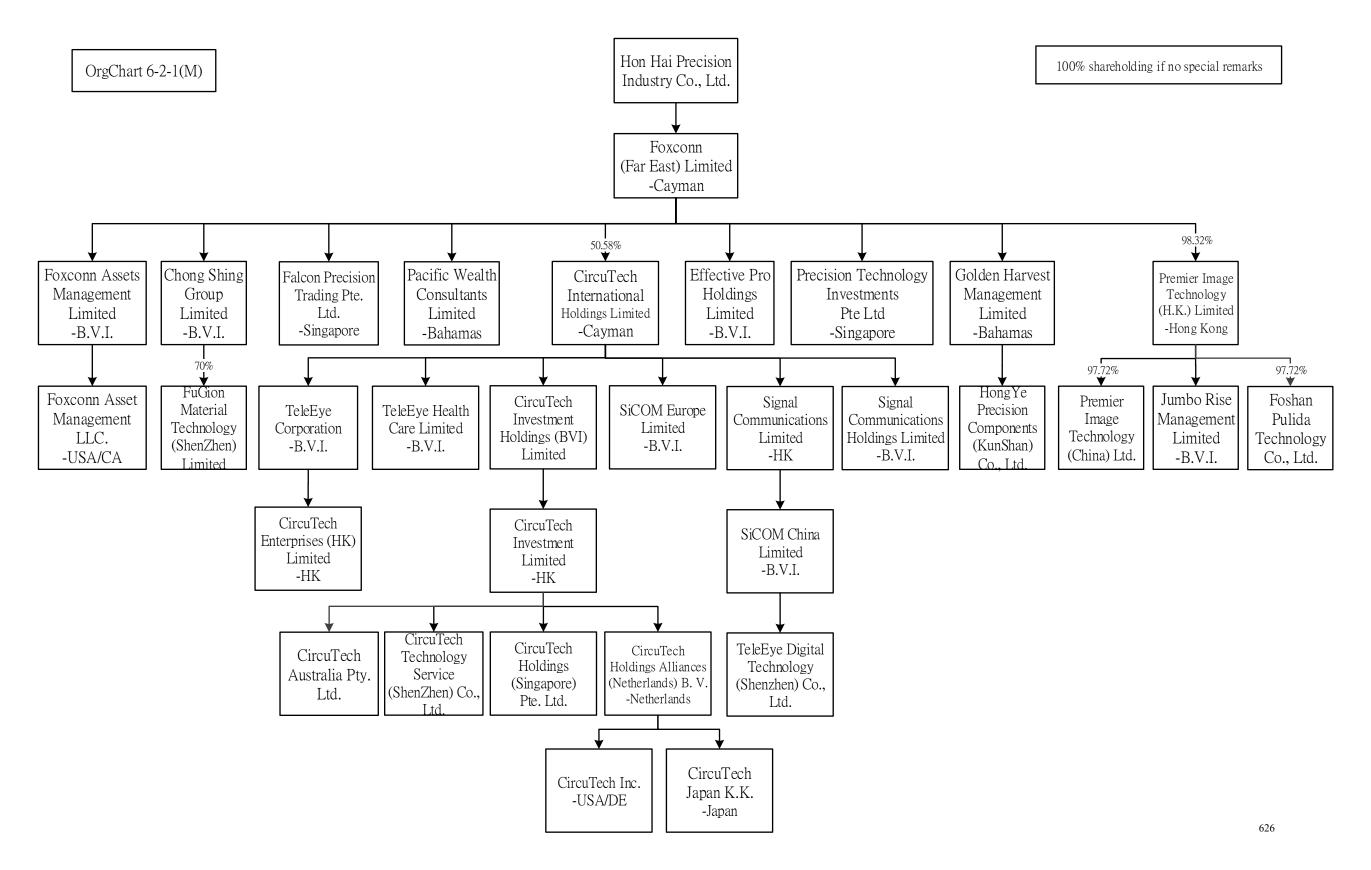


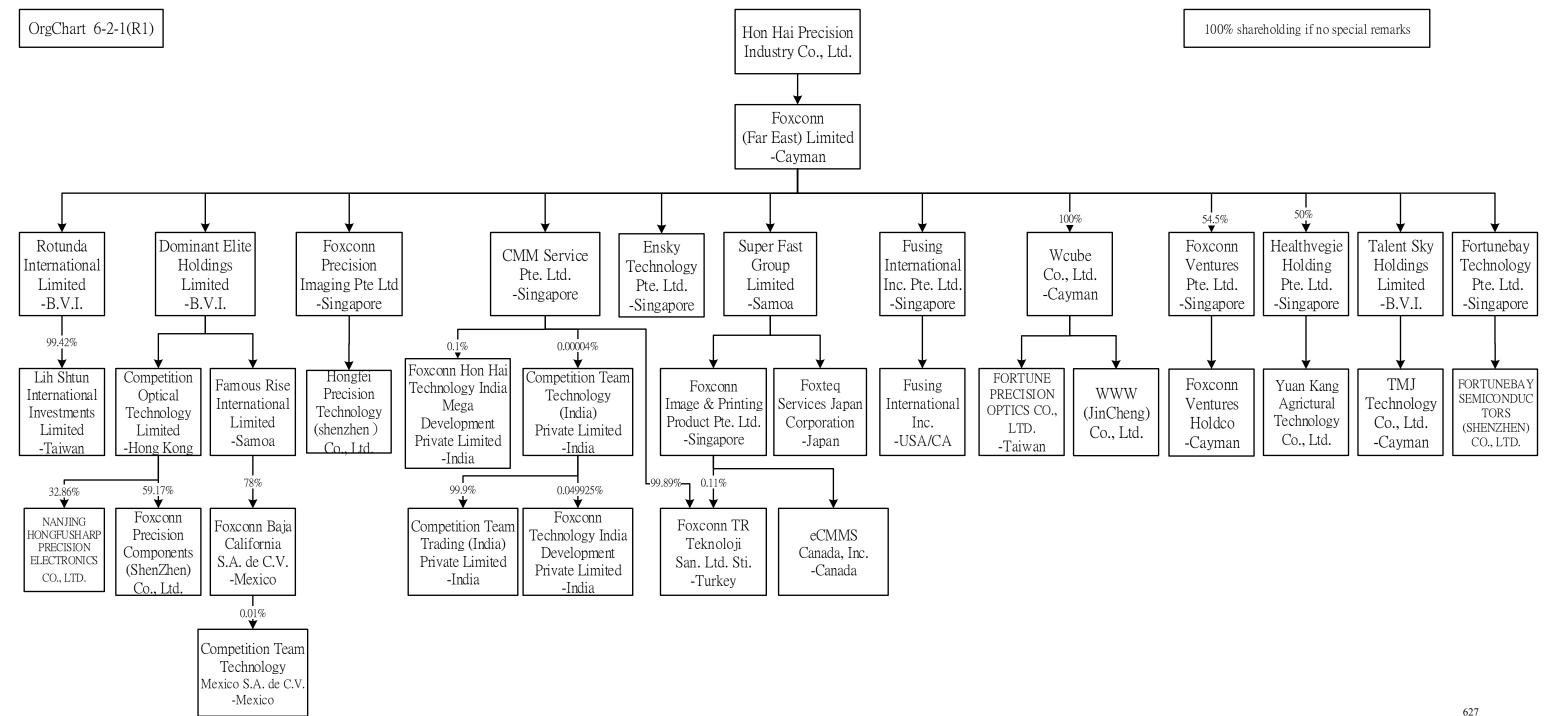


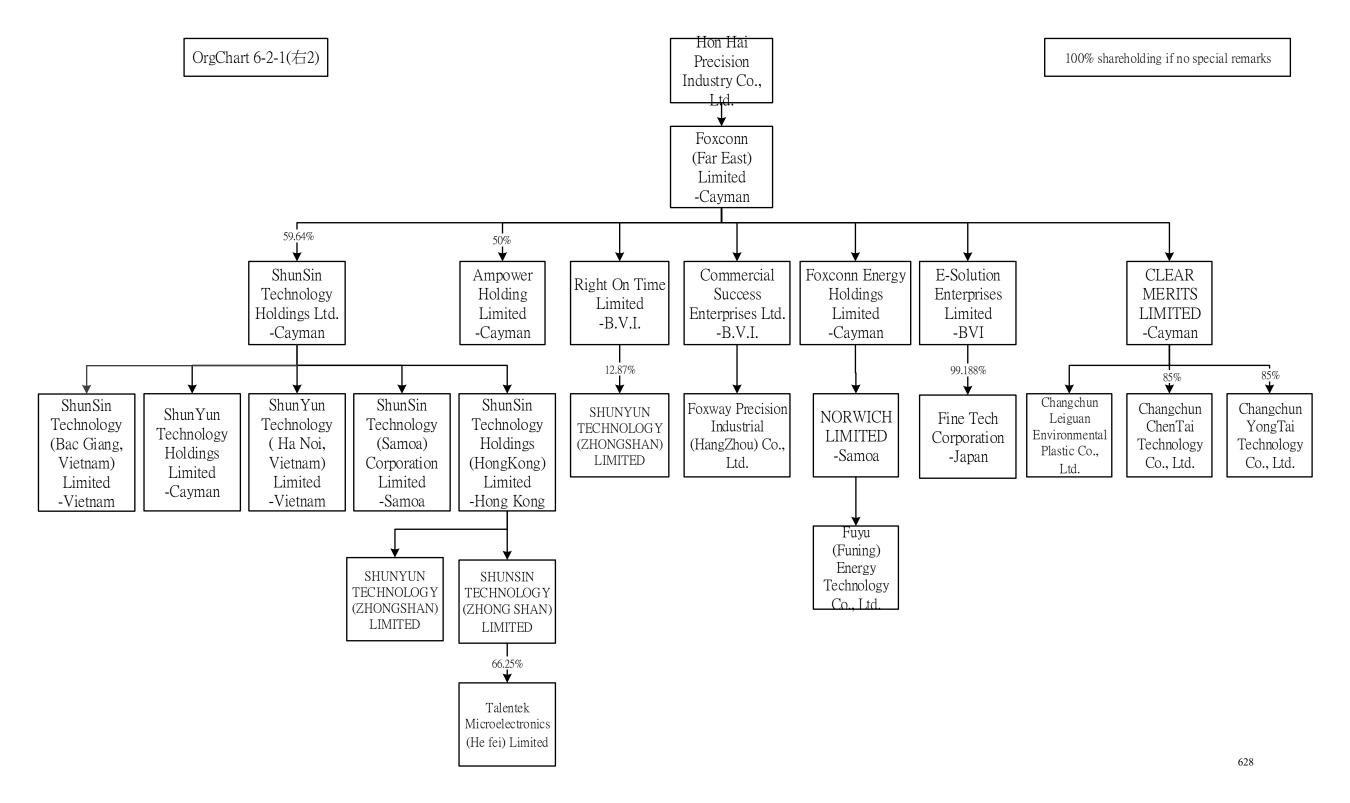
Hon Hai OrgChart (Hyield) 100% shareholding if no special remarks Precision Industry Co., Ltd. 97.95% Hyield Venture Capital Co., Ltd. 39.78% 11.31% 7.88% 60.22% 6.25% 11.37% 28.71% 51% 97.14% 38.32% KING Burrage Capital Hampden Foxconn ANTEC JUSDA Asia Pacific ALTUS Syntrend SOCLE HON LIN **GIANTS** FOXNUM INTERNATIONAL ELECTRIC Global FAROBOT Healthcare Offshore HEALTHCO OMNIGUIDER Spectacular Investments TECHNOLOG TECHNOLOGY LOGISTICS TECHNOLOGY Telecom **PRECISION** Technology Lifestyle SYSTEM Fund II, Ltd. NN CORP. INC. Network Co., Ltd. INC. Limited (TAIWAN) CO., IND. CO., CORP. Y INC. Co.,Ltd. CO., LTD. Co., Ltd. Co. CO., LTD. -Cayman -Samoa LTD. Corporation LTD. 0.0464% Socle Foxconn **CONING** Healthconn Healthconn GENCONN Technology Industrial TECHNOLOGY US Corp. Corp. BIOTECH LIMITED (BVI) Ltd. Internet CO., LTD. -Cayman -USA/DE COMPANY -B.V.I. Co., Ltd. Socle Genconn Healthconn Technology Biotech UK Limited (Samoa) Ltd. Limited -Hong Kong -Samoa -UK SHENZHEN SOCLE HEALTHCONN TECHNOLOGY HEALTH (Shanghai) LTD TECHNOLOGY CORP. Zhengzhou Yongyang Testing Services Co., 623

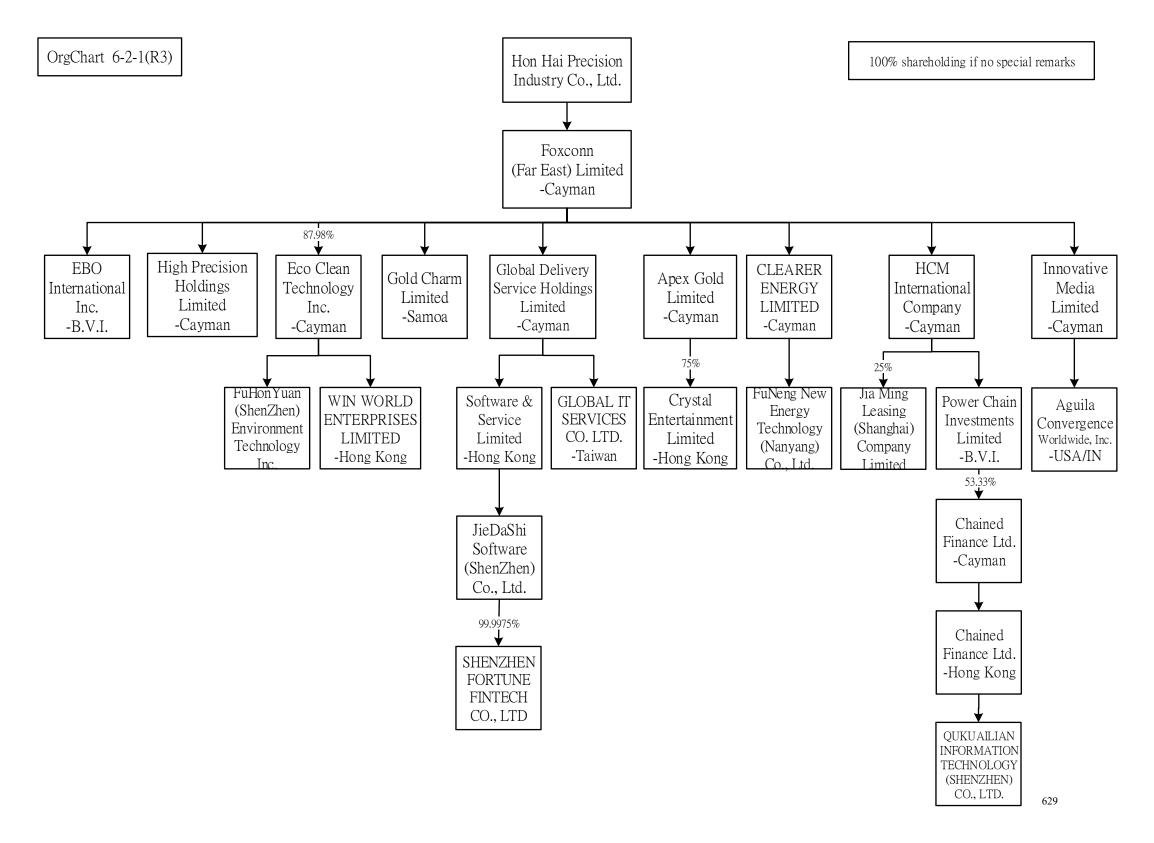


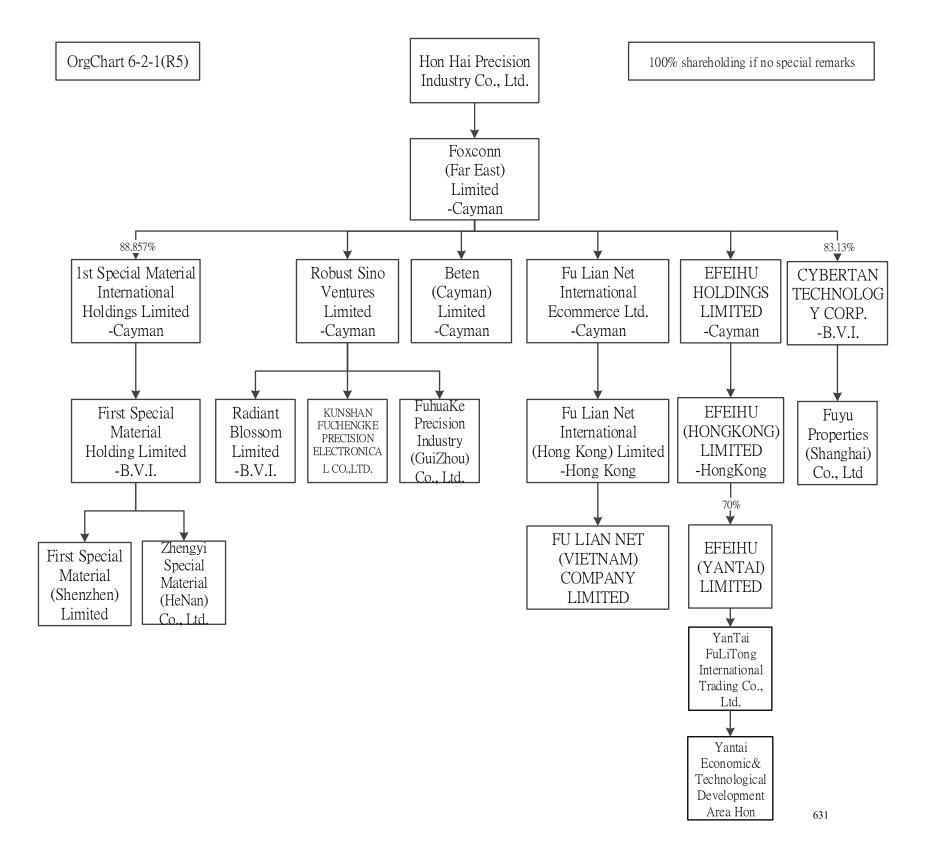


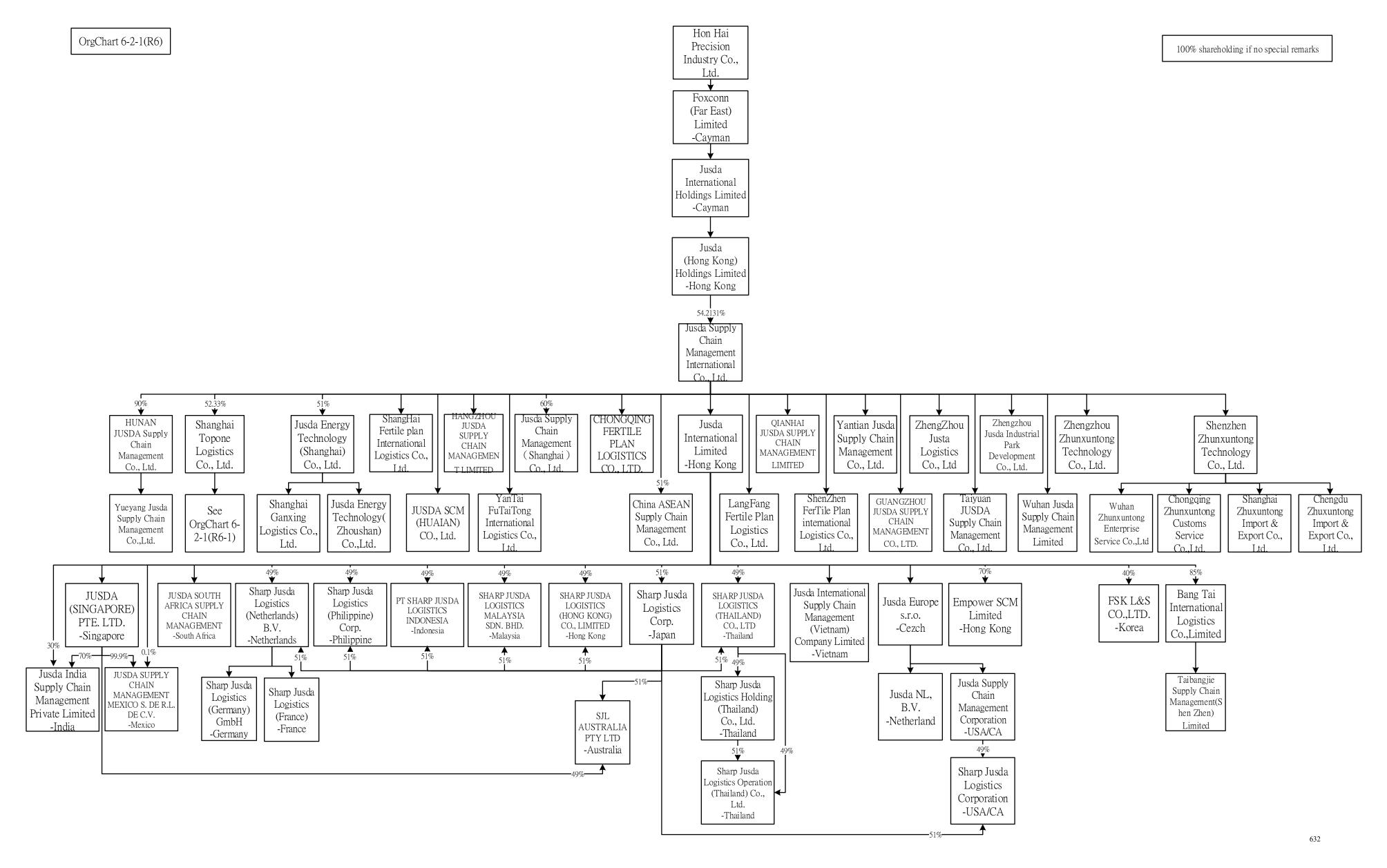


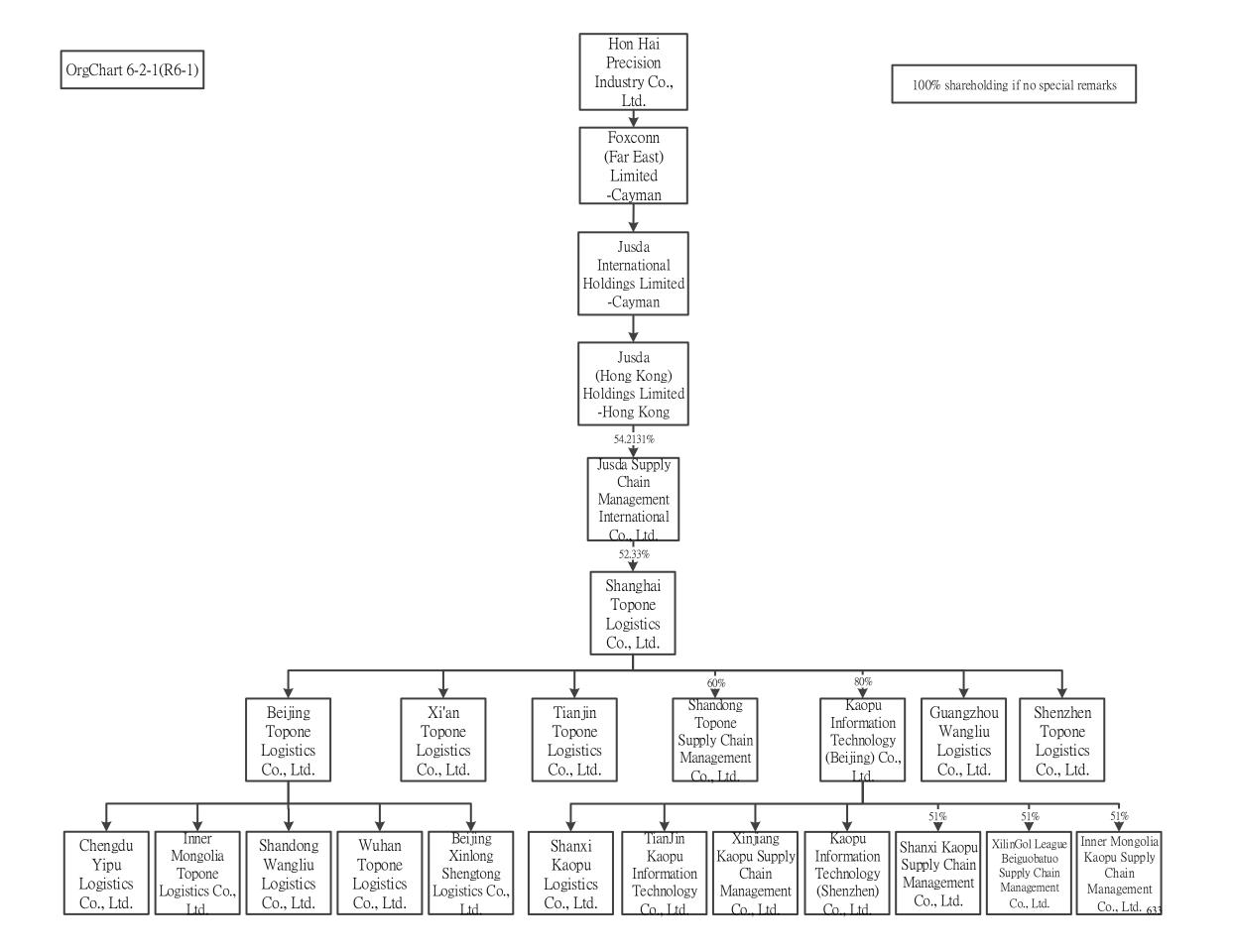


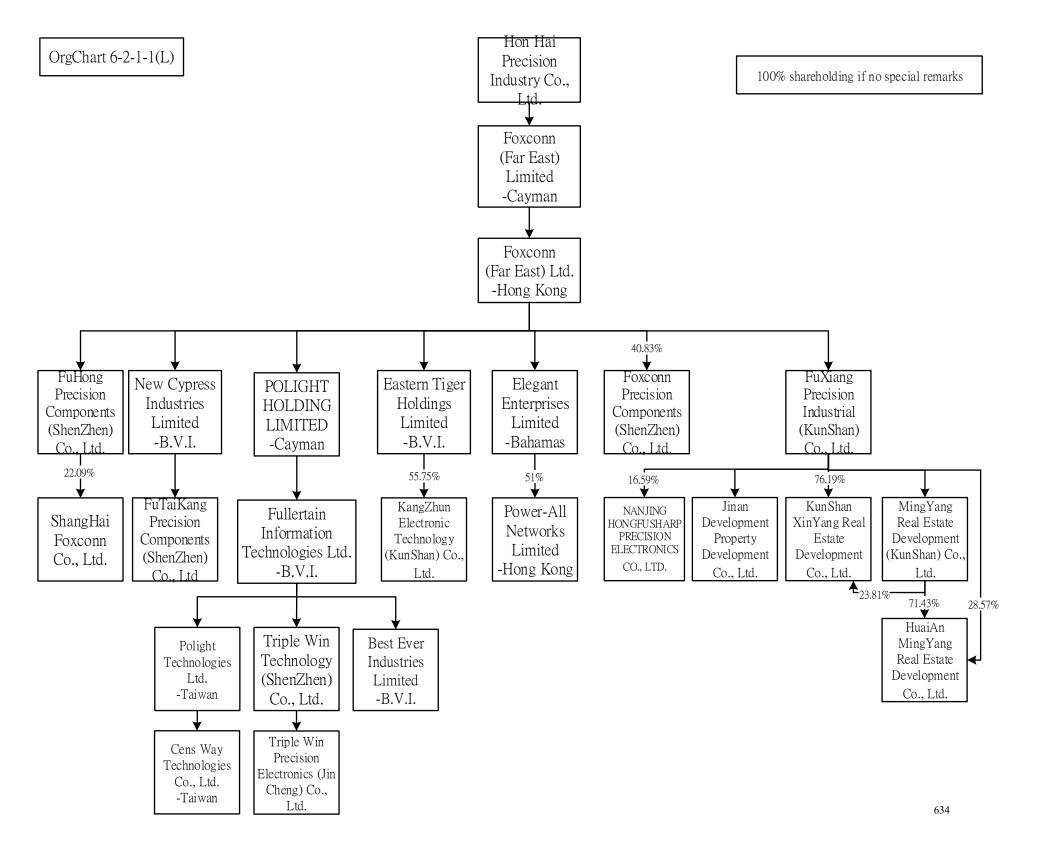


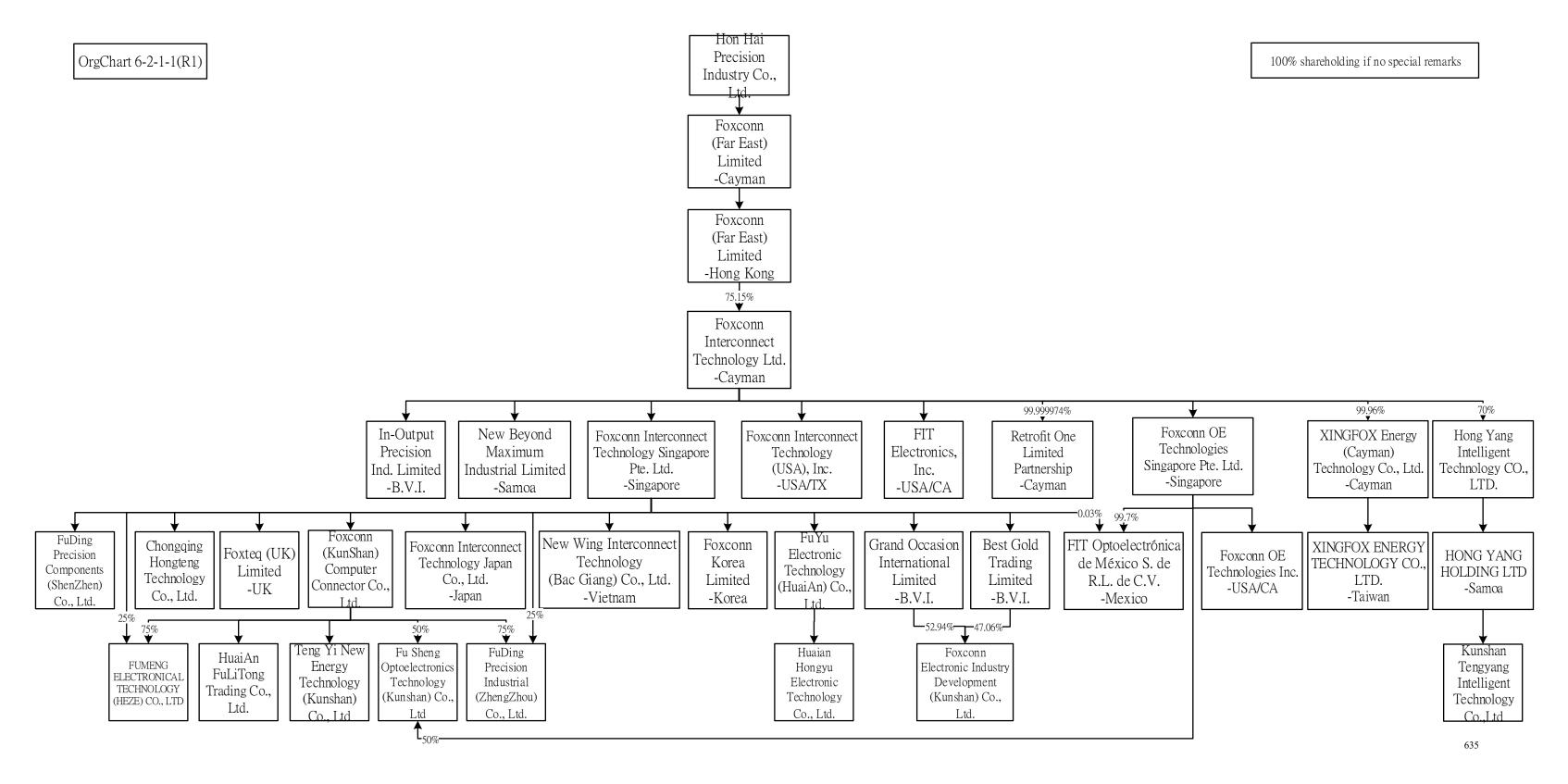


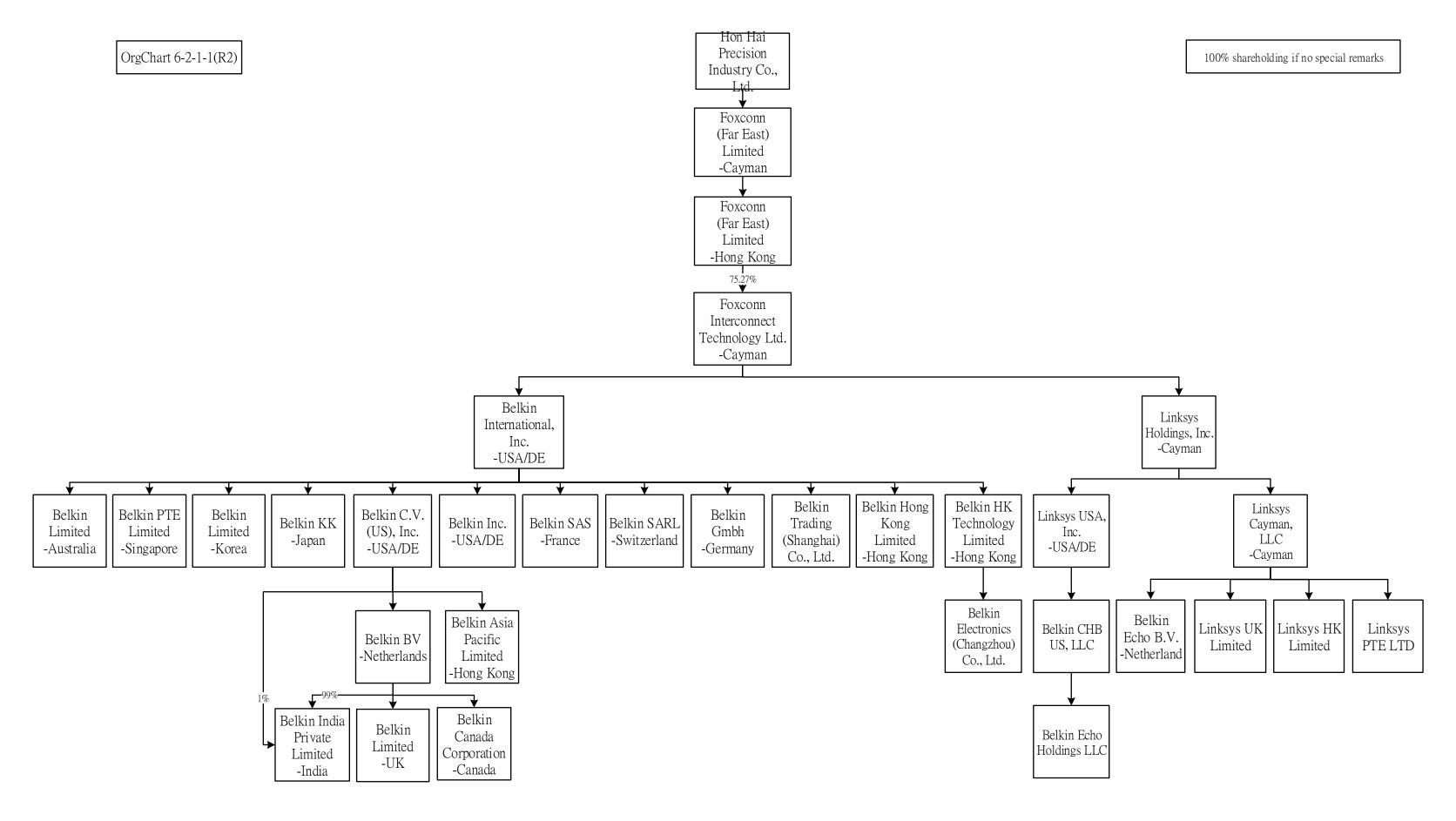


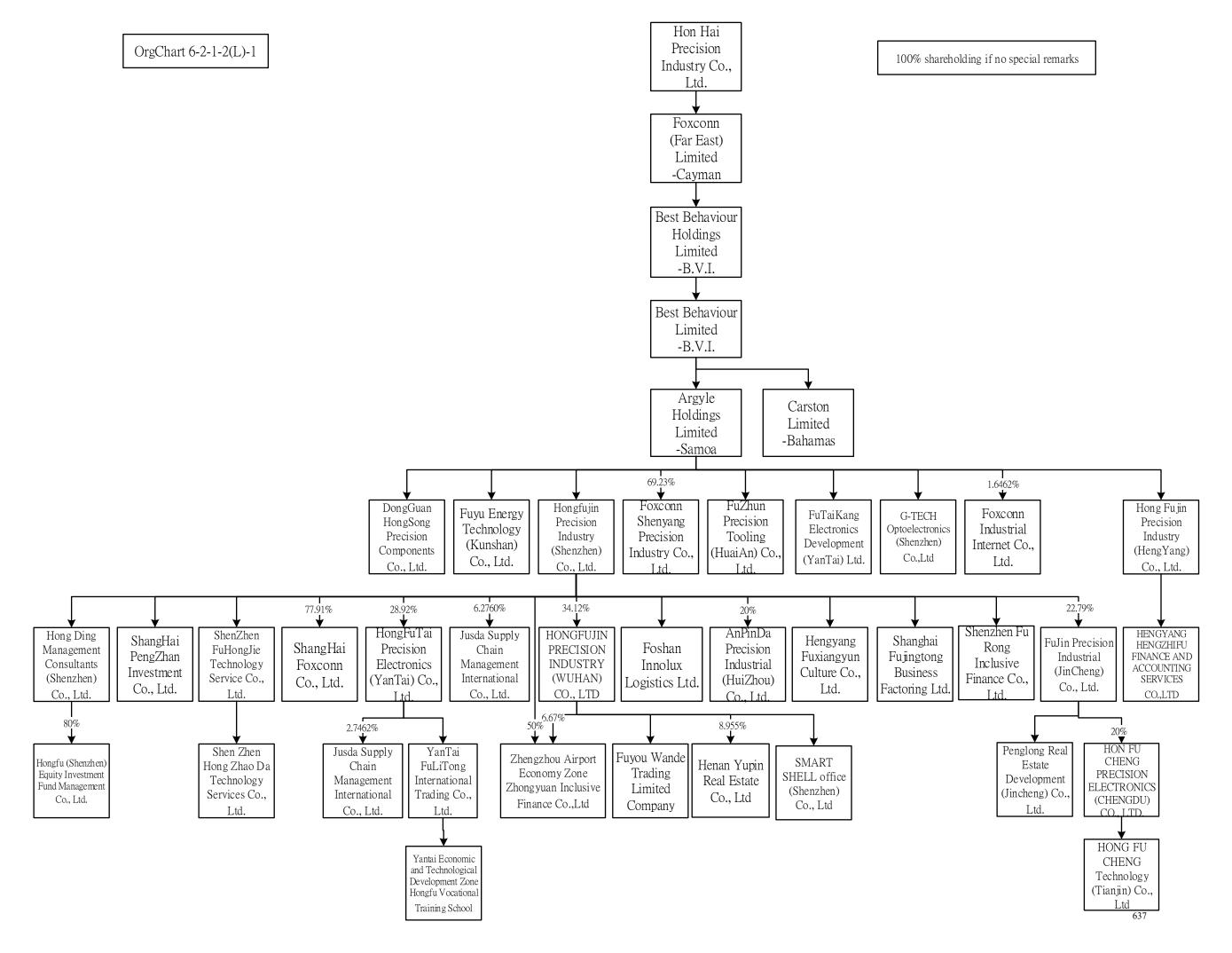


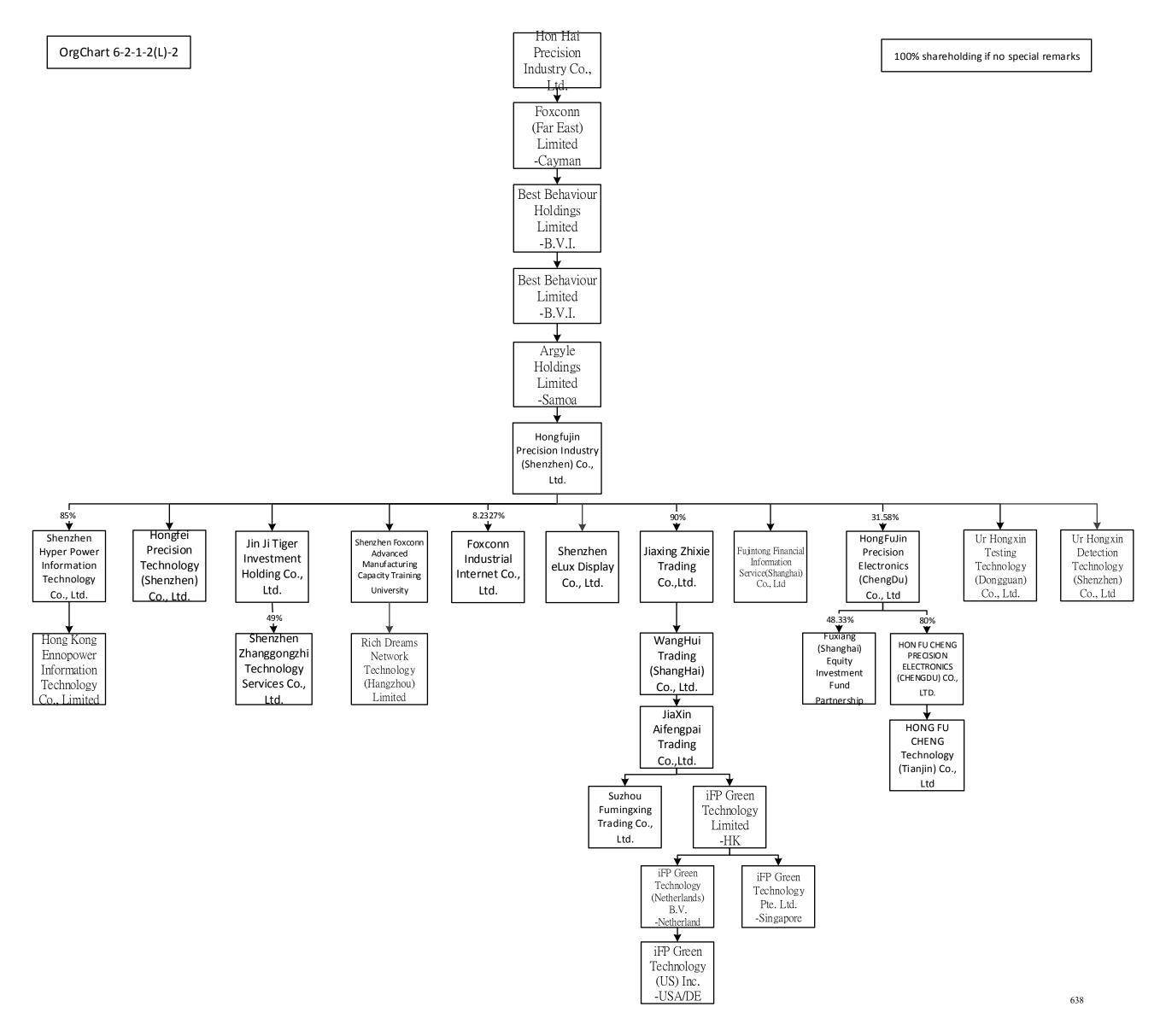


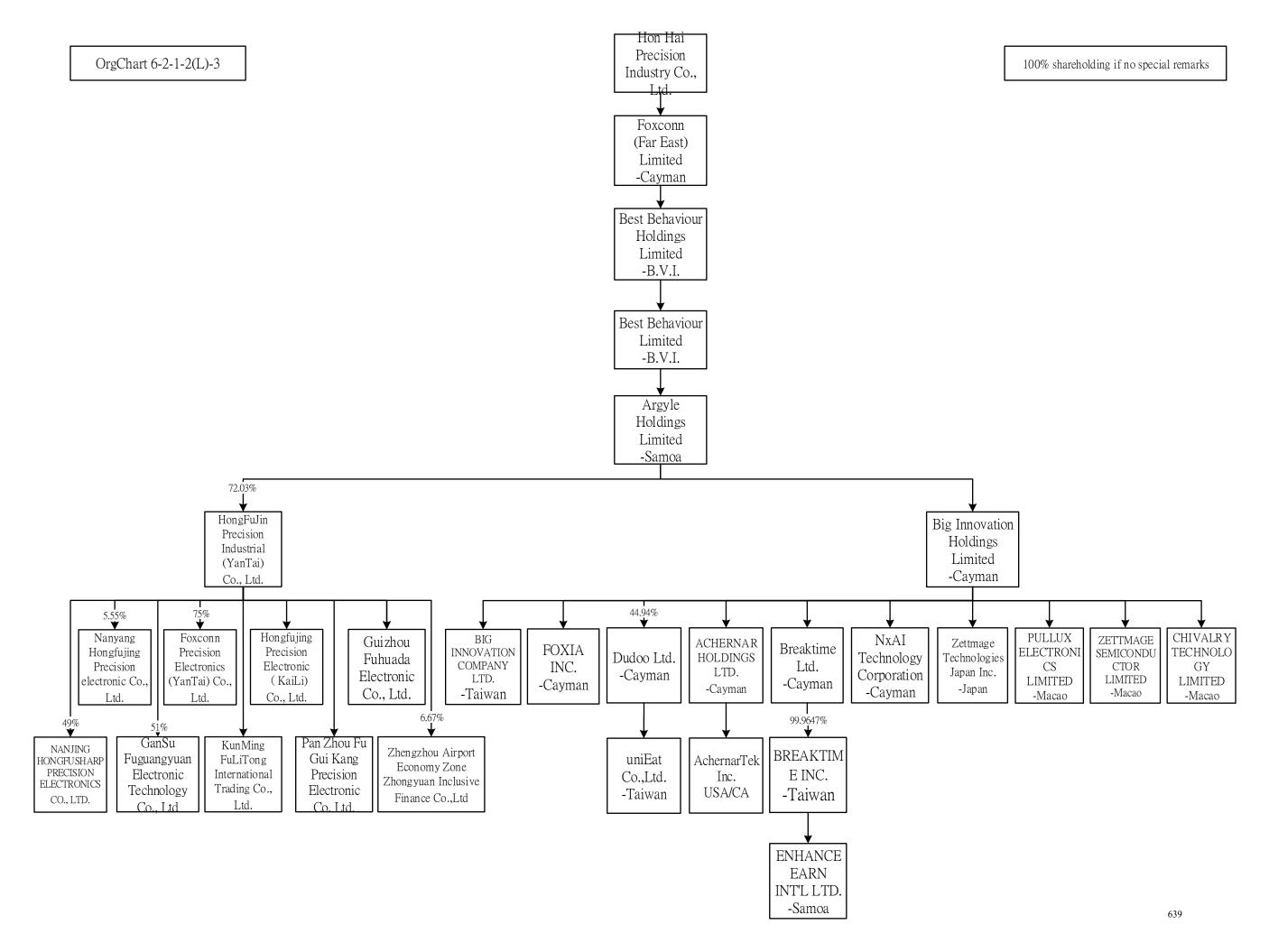


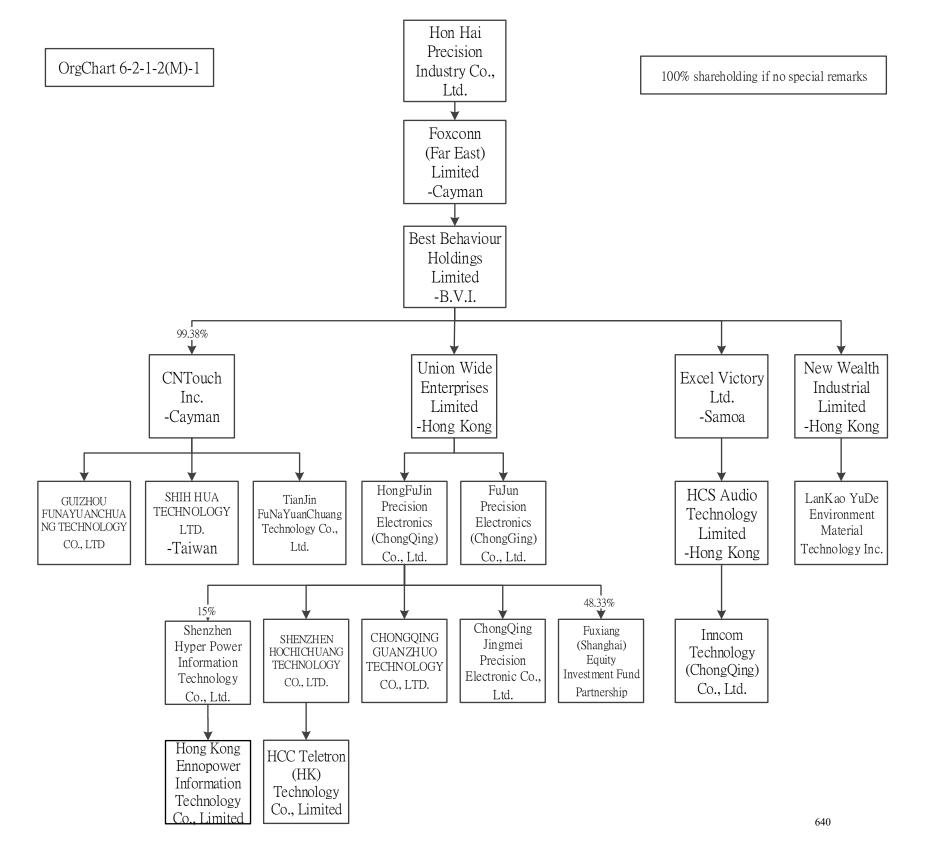


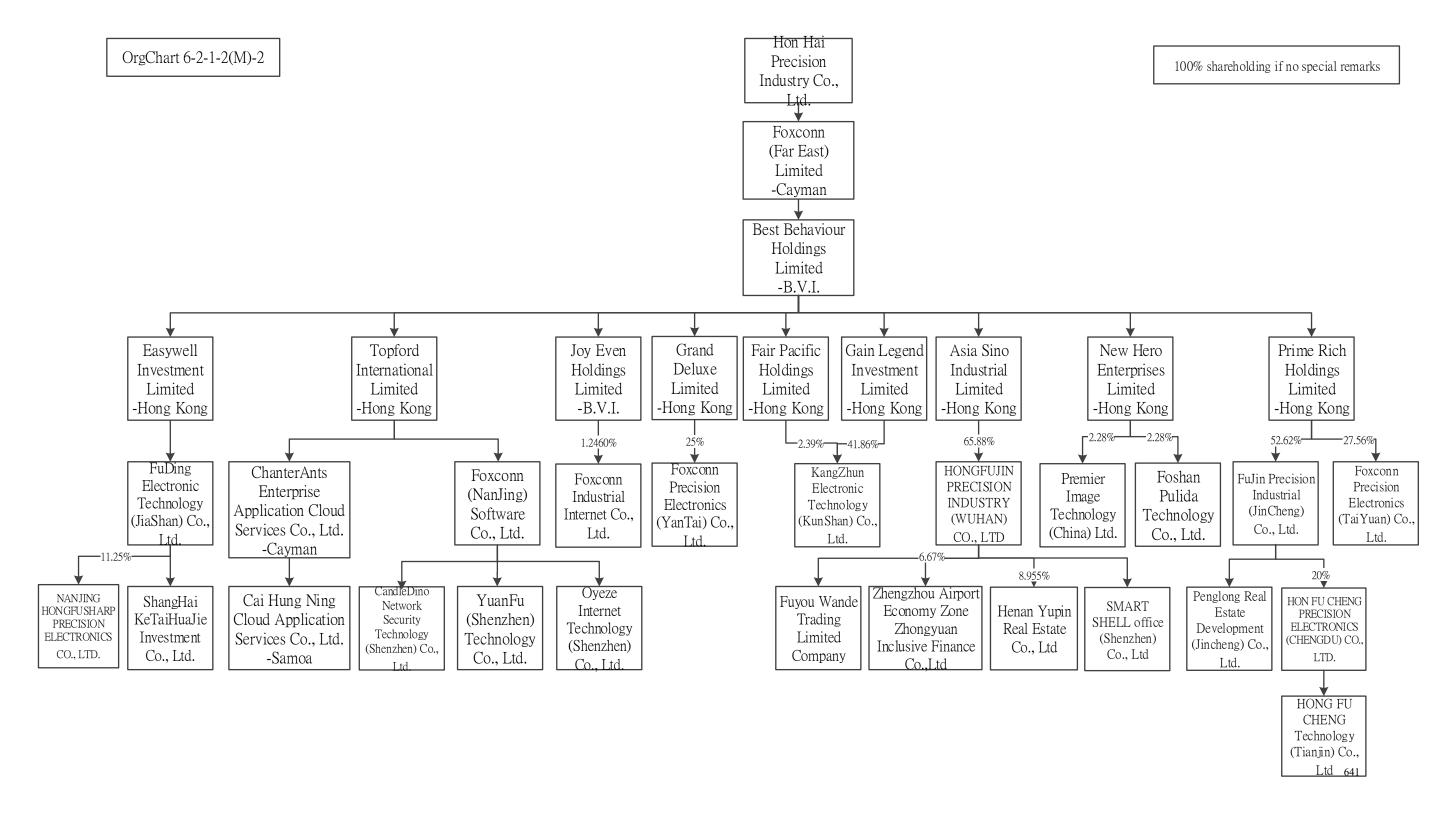


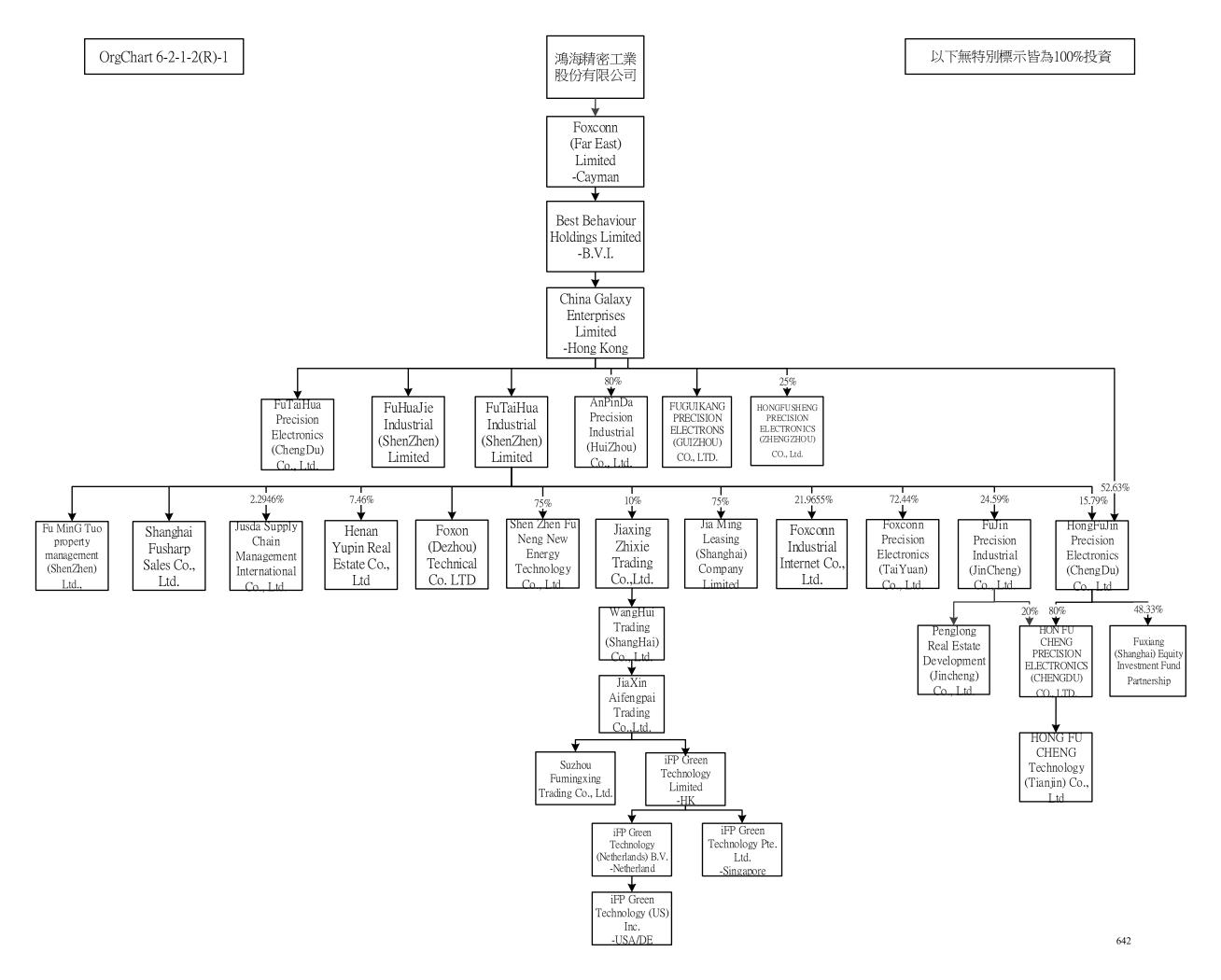


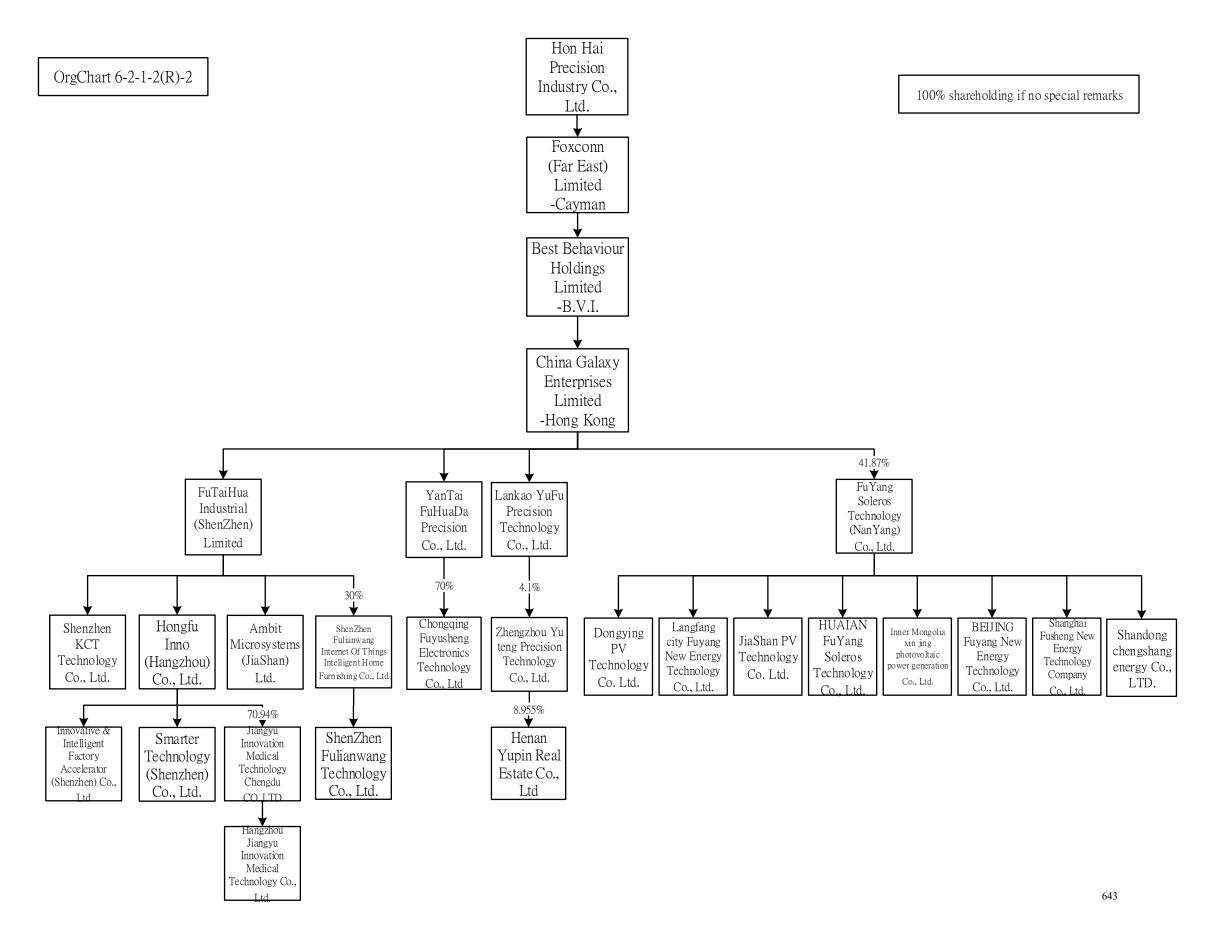


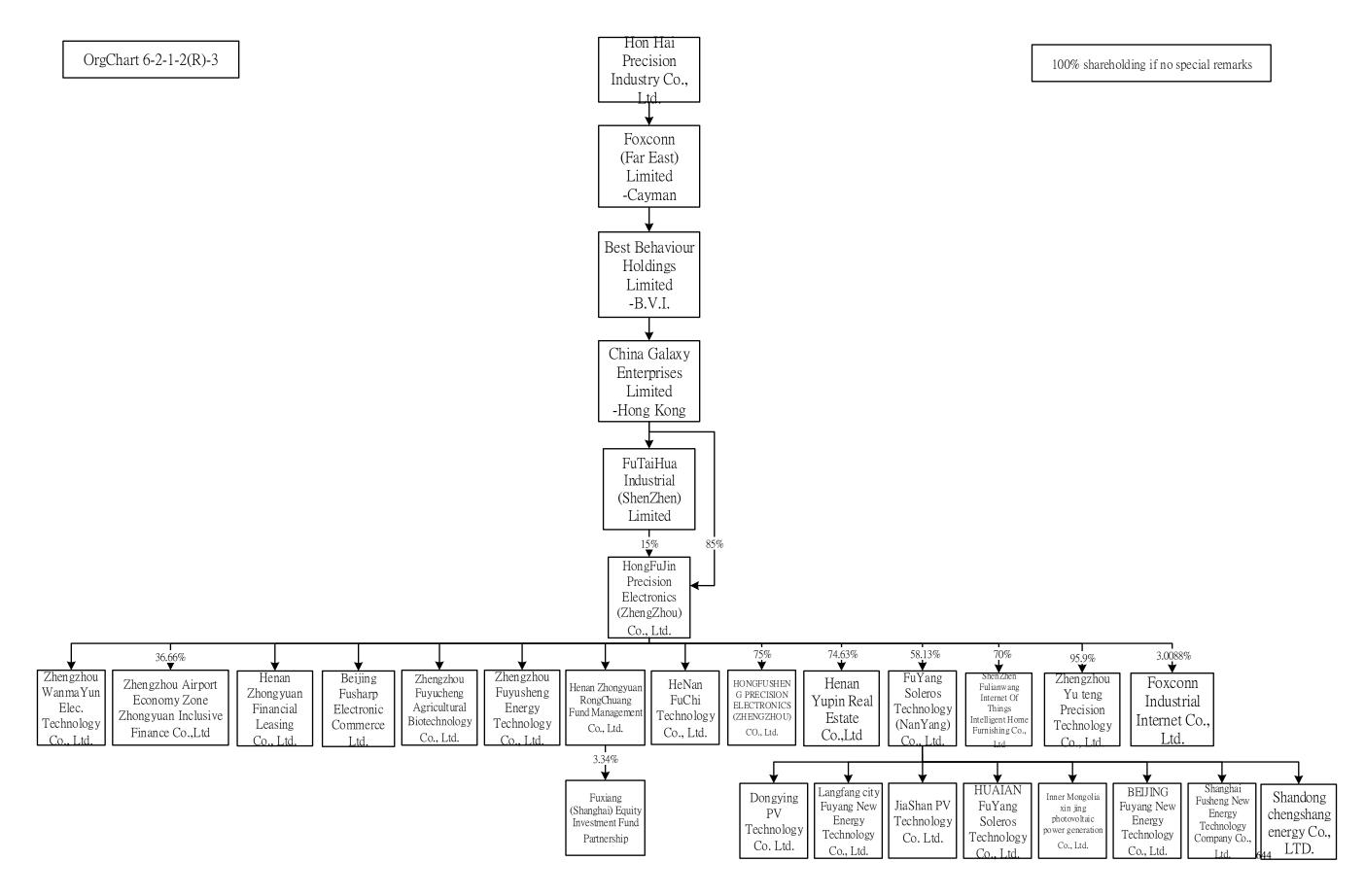


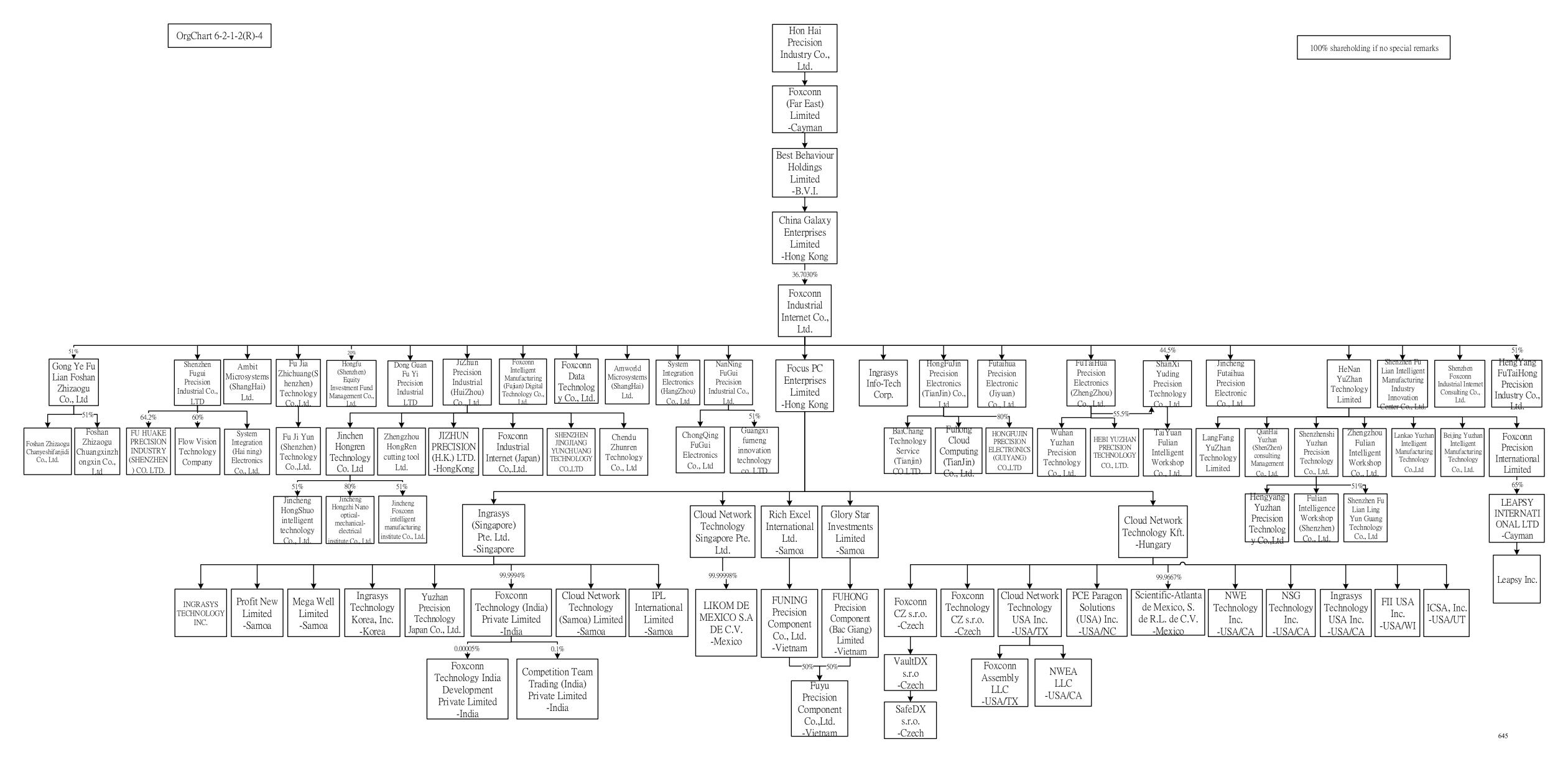


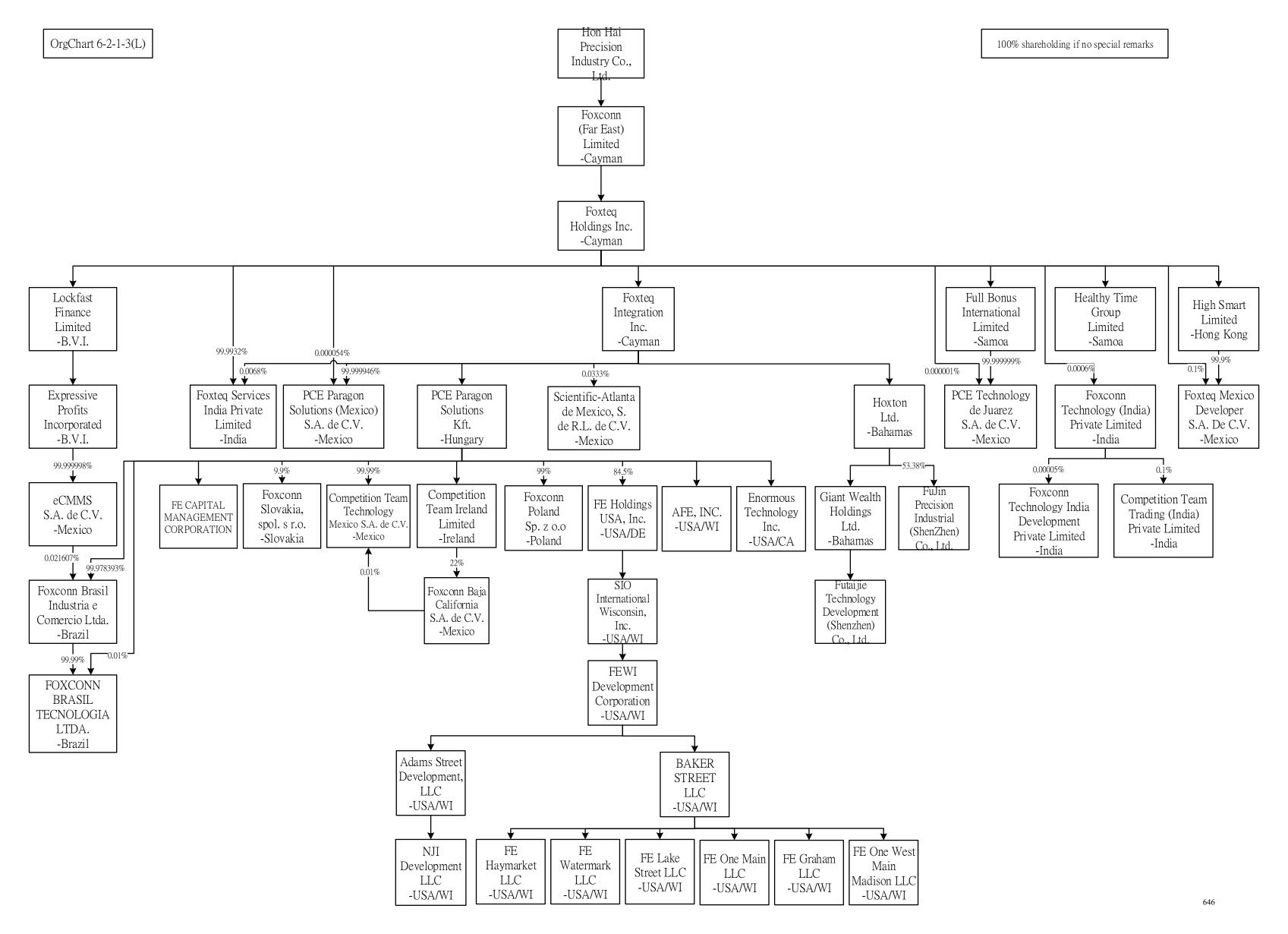


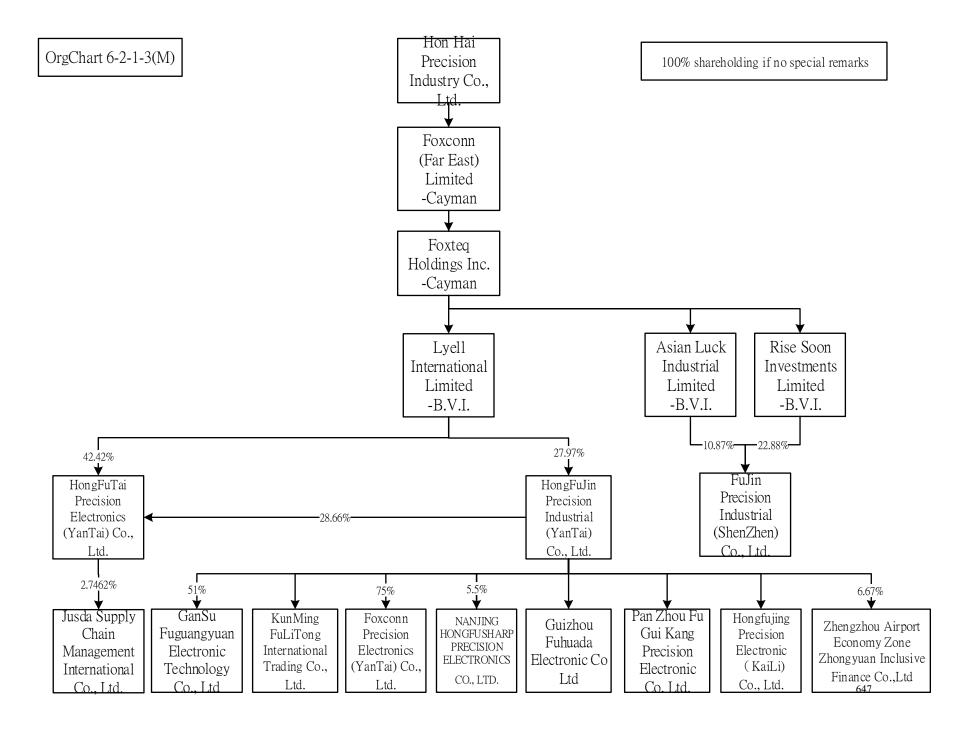


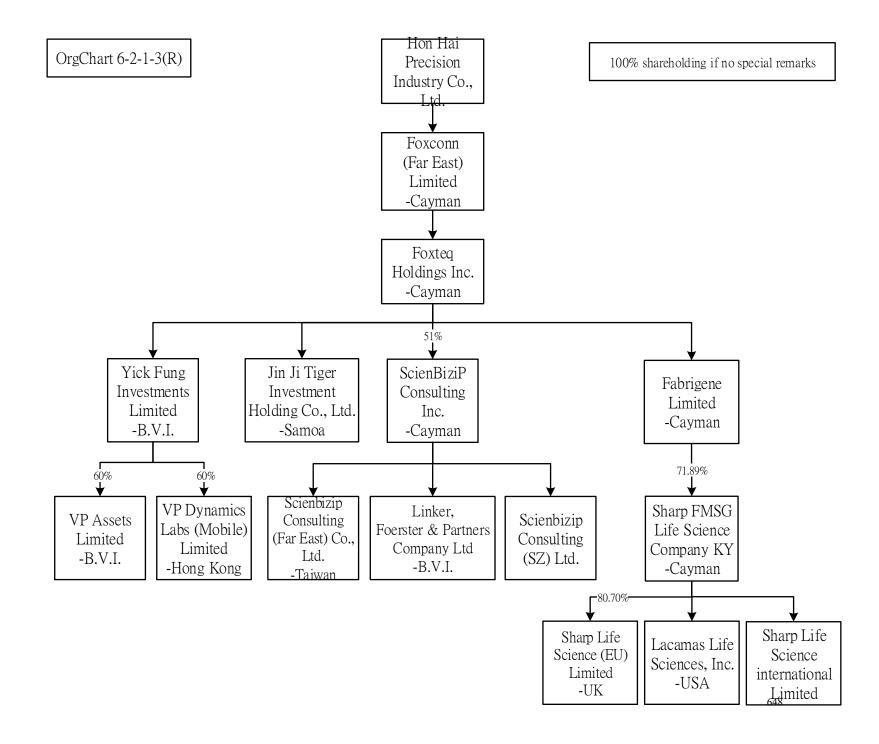


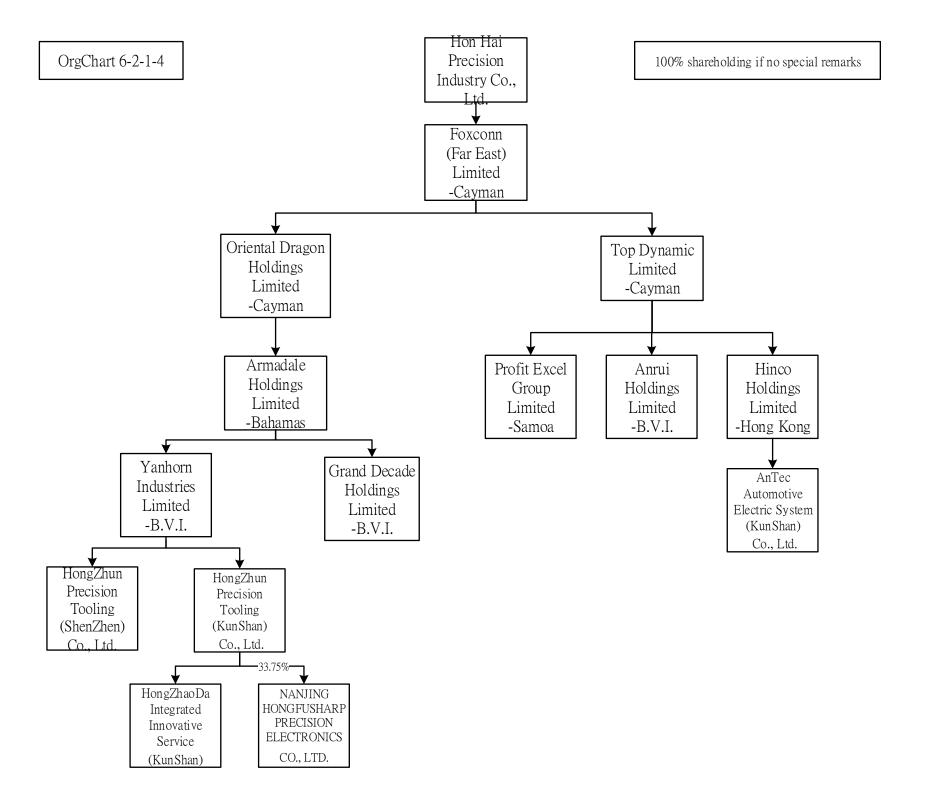


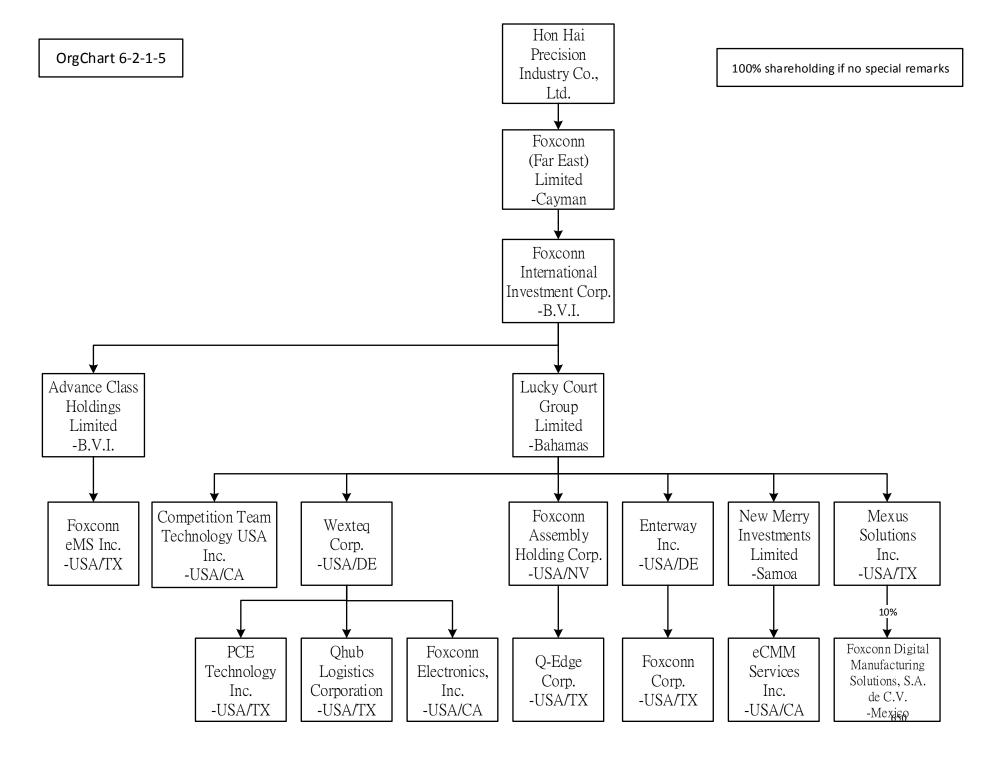


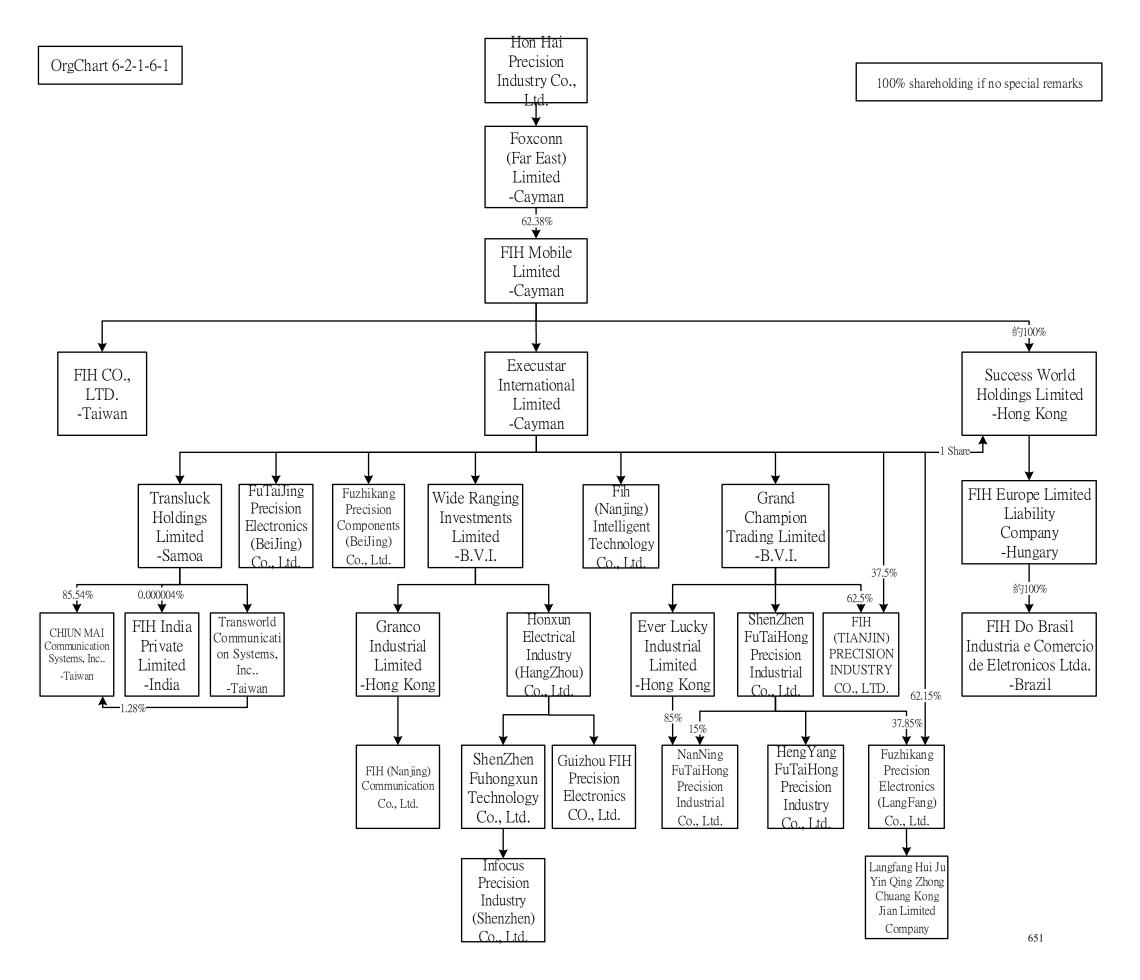


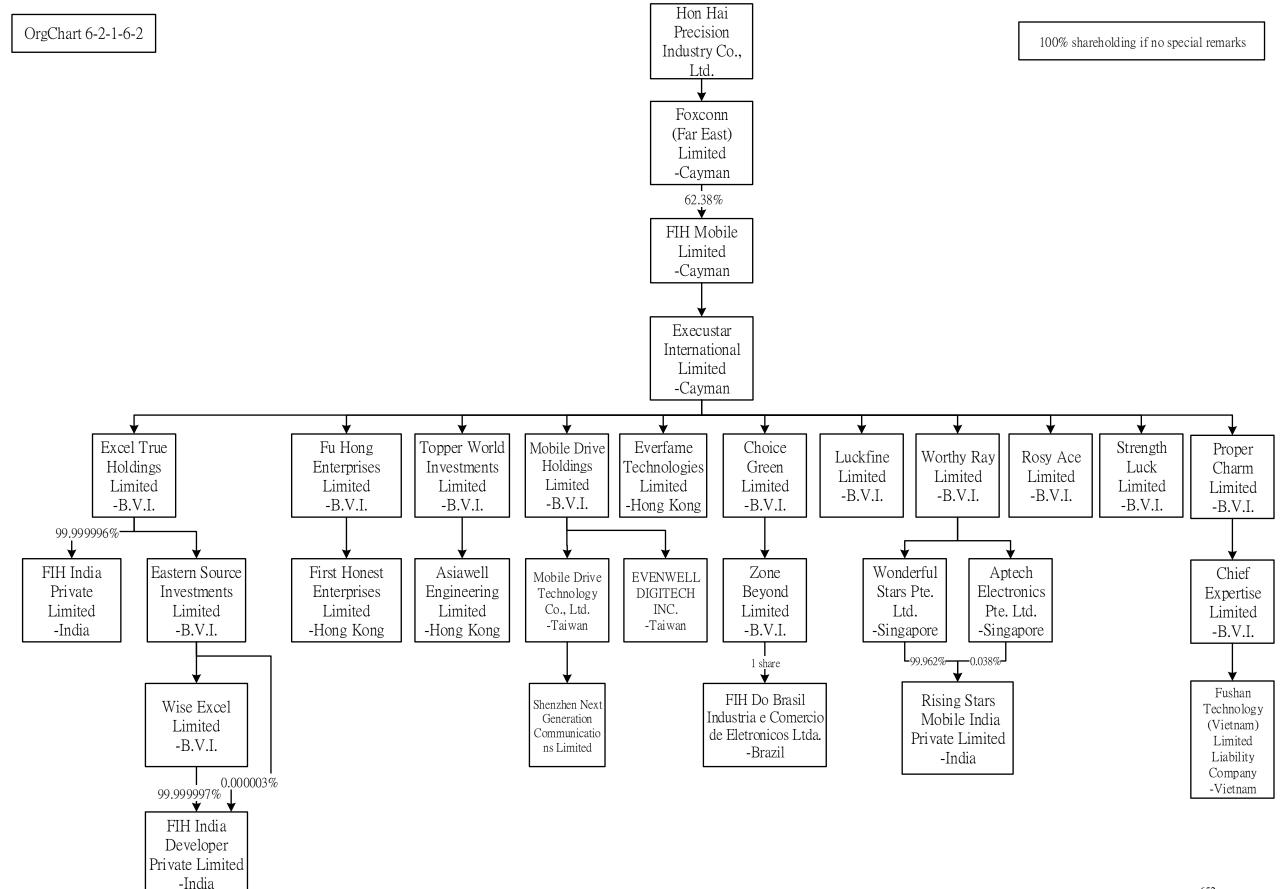


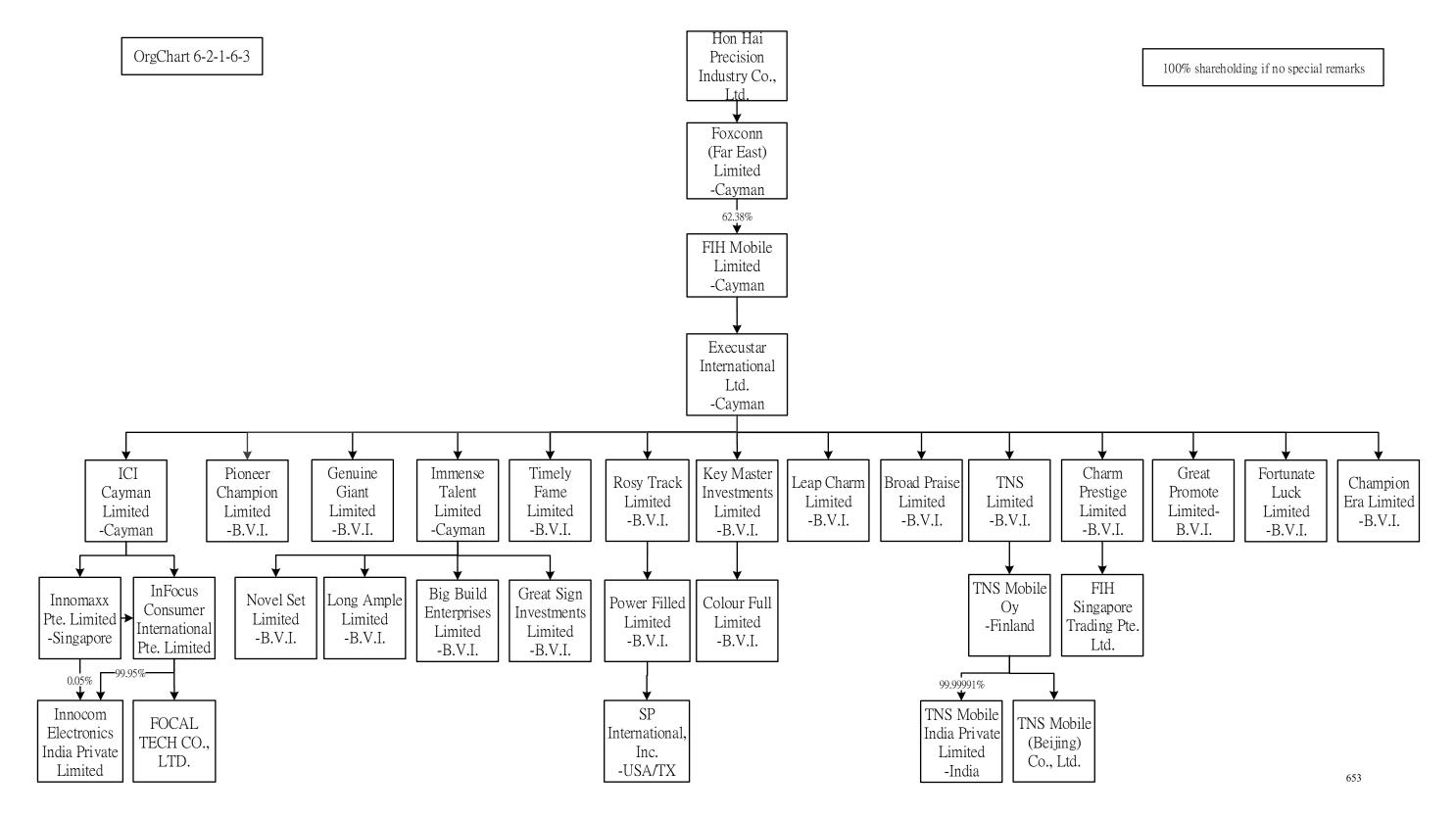


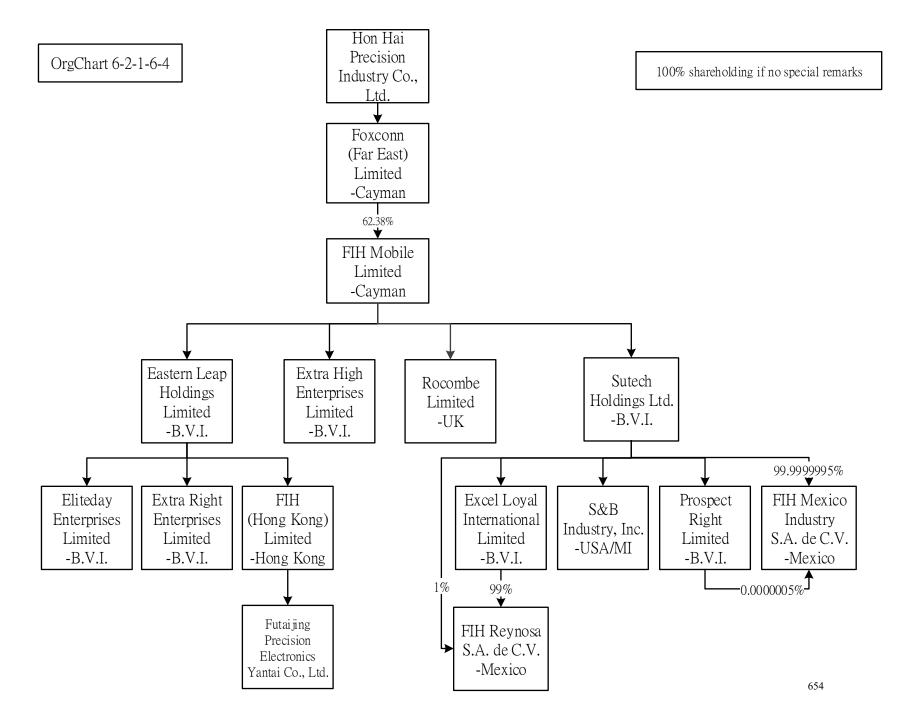


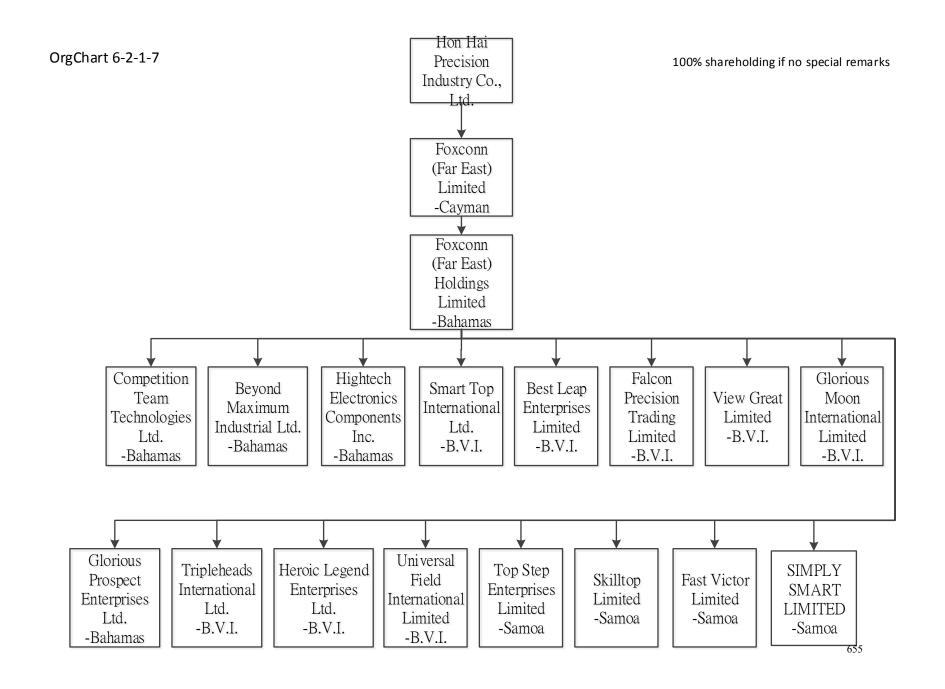


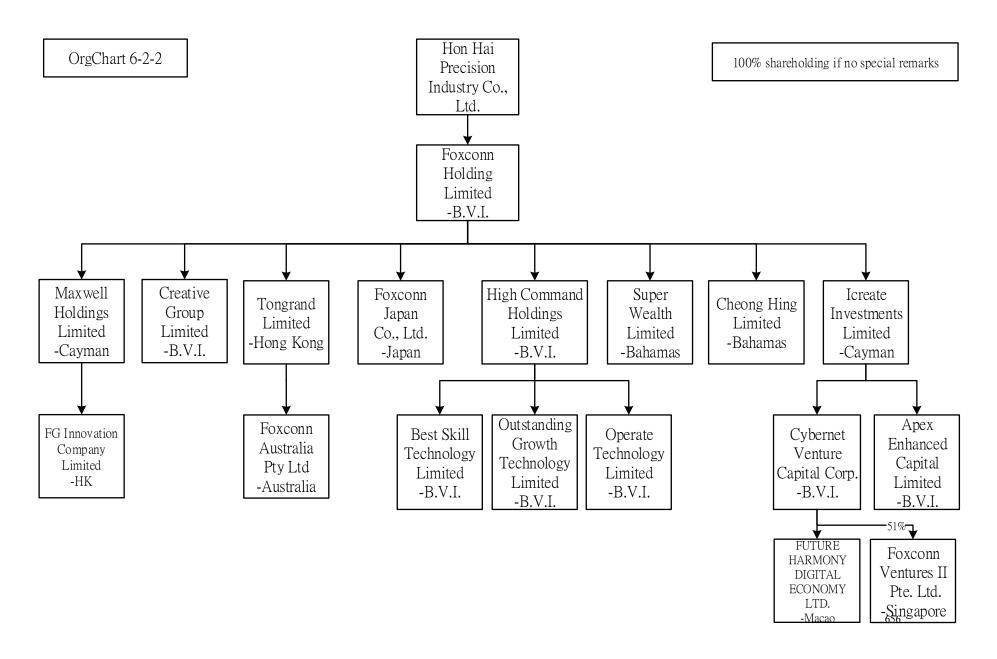


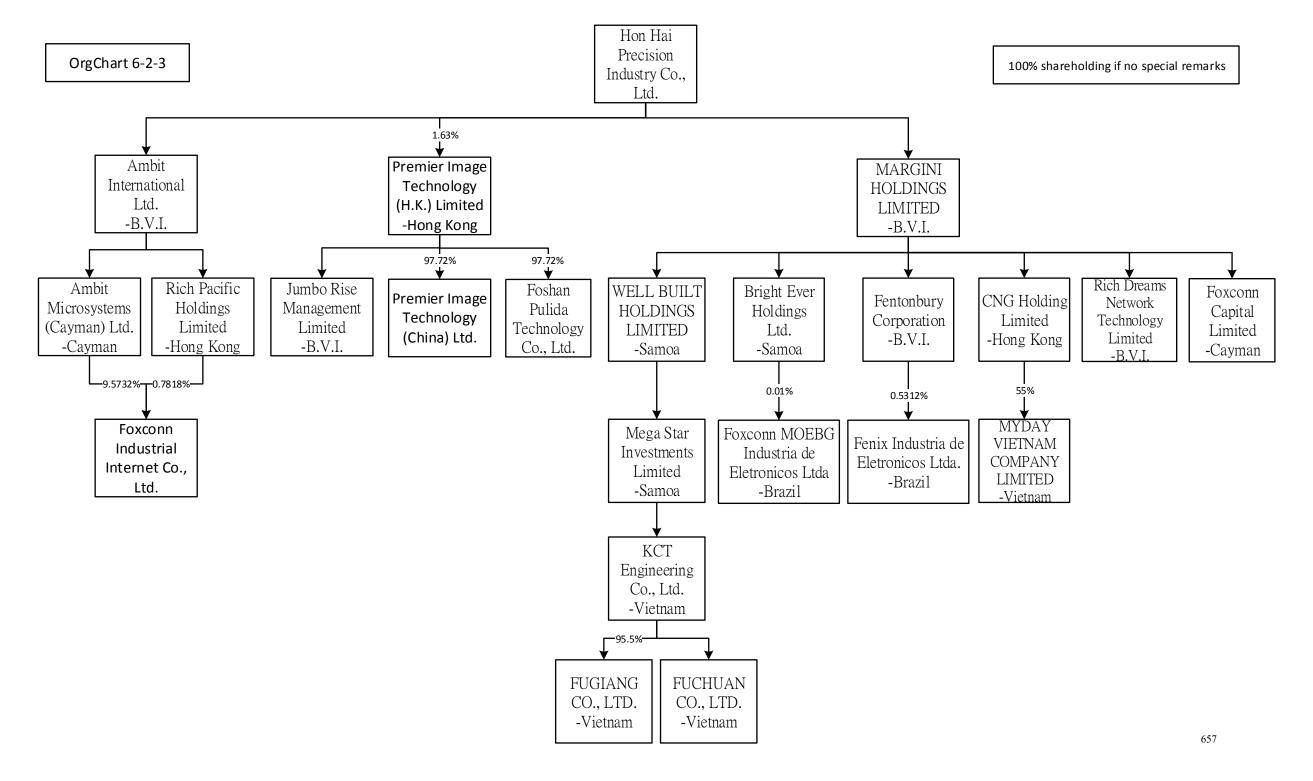


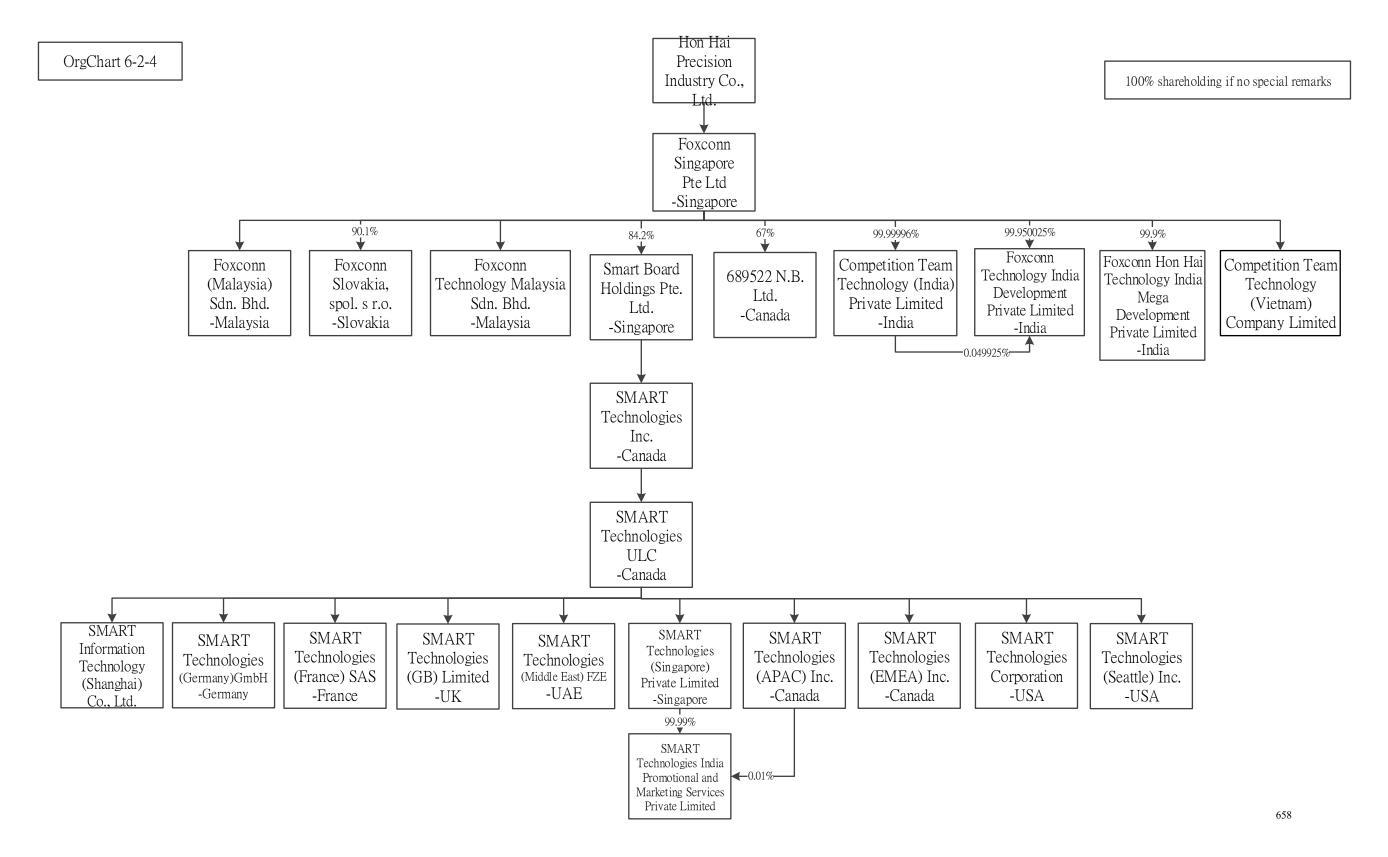


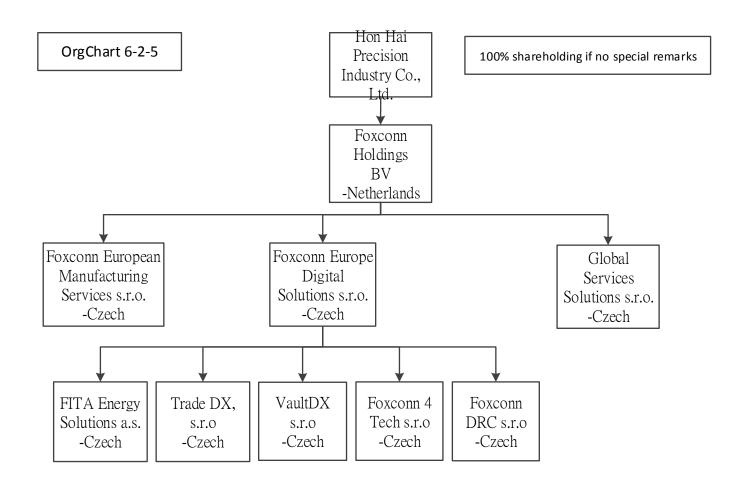












## (b) Affiliated Companies Information

Company Name	Date of Establishment	Address	Paid in Capital
1st Special Material International Holdings Limited	2013/4/26	P.O. Box 31119 Grand Pavilion, Hibiscus Way, 802 West Bay Road, Grand Cayman, KY1-1205 Cayman Islands	US\$20,336,000
689522 N.B. Ltd.	2016/3/18	44 Chipman Hill Suite 1000, Saint John, New Brunswick, Canada, E2L 2A9	CAD100
ACHERNAR HOLDINGS LTD.	2017/5/26	P.O. Box 31119 Grand Pavilion, Hibiscus Way, 802 West Bay Road, Grand Cayman, KY1-1205 Cayman Islands	US\$19,000,000
AchernarTek Inc.	2020/10/16	9920 Pacific Heights Blvd, Suite 468, San Diego, CA 92121	US\$19,000,000
Adams Street Development, LLC	2017/8/31	1 S. Pinckney St. Ste. 700 Madison, WI 53703, United States of America	US\$20,000,000
Advance Automation Holding Co., Ltd.	2014/2/10	P.O. Box 31119 Grand Pavilion, Hibiscus Way, 802 West Bay Road, Grand Cayman, KY1-1205 Cayman Islands	US\$16,931,520.11
Advance Class Holdings Limited	1999/1/8	Vistra Corporate Services Centre, Wickhams Cay II, Road Town, Tortola, VG1110, British Virgin Islands	US\$6,105,211
AFE, INC.	2017/7/25	901 S. Whitney Way, Madisofn, WI 53711, United States of America	US\$116,500,000
Aguila Convergence Worldwide, Inc.	2017/5/11	1581 S. Perry Road, Plainfield, IN, 46168, USA	US\$100,000
Ambit International Limited	2003/1/30	Clarence Thomas Building, P.O. Box 4649, Road Town, Tortola, British Virgin Islands.	US\$74,572,281
Ambit Microsystems (Cayman) Limited	2003/1/30	Suite 102, Cannon Place, P.O. Box 712, North Sound Rd., George Town, Grand Cayman, KY1-9006, Cayman Islands	US\$70,867,141.32
Anrui Holdings Limited	2004/8/31	Vistra Corporate Services Centre, Wickhams Cay II, Road Town, Tortola, VG1110, British Virgin Islands	US\$1,500,000
Apex Enhanced Capital Limited	2000/3/24	Vistra Corporate Services Centre, Wickhams Cay II, Road Town, Tortola, VG1110, British Virgin Islands	US\$8,034,615.3
Apex Gold Limited	2012/6/19	P.O. Box 31119 Grand Pavilion, Hibiscus Way, 802 West Bay Road, Grand Cayman, KY1-1205 Cayman Islands	US\$1,500,000
Aptech Electronics Pte. Ltd.	2015/4/21	54 Genting Lane #03-05, Ruby Lane Complex Singapore (349562)	US\$325,006
Argyle Holdings Limited	1998/4/23	Vistra Corporate Services Centre, Ground Floor NPF Building, Beach Road, Apia, Samoa	US\$426,489,070.73
Armadale Holdings Limited	1997/5/7	Vistra Corporate Services Centre, Marlborough & Queen Street, Nassau, New Providence, Bahamas	US\$68,747,075
Asia Pacific Telecom Hong Kong Co., Ltd.	2000/11/17	29th Floor, Edinburgh Tower,The Landmark, 15 Queen's Road Central, Central, Hong Kong	HK\$7,800,002
Asia Sino Industrial Limited	2007/10/18	Level 54, Hopewell Centre, 183 Queen's Road East, Hong Kong.	HK\$1,382,244,482
Asian Luck Industrial Limited	1998/10/22	Vistra Corporate Services Centre, Wickhams Cay II, Road Town, Tortola, VG1110, British Virgin Islands	US\$5,700,000
Asiawell Engineering Limited	2009/8/3	8/F., Peninsula Tower, 538 Castle Peak Road, Cheung Sha Wan, Kowloon, Hong Kong	HK\$56,468,107

Company Name	Date of Establishment	Address	Paid in Capital
BAKER STREET LLC	2018/6/25	901 S. Whitney Way, Madison, WI 53711, United States of America	US\$52,000,000
Bang Tai International Logistics Co.,Limited	2014/6/5	10 SIU HUM TSUEN,SAN TIN,YUEN LONG,NEW TERRITORIES,HONG KONG	HK\$10,000,000
Belkin Asia Pacific Limited	2005/7/21	Room 2601, 26th Floor, Octa Tower, 8 Lam Chak Street, Kowloon Bay, Kowloon, Hong Kong	HK\$775,000
Belkin B.V.	1998/11/6	Herikerbergweg 106, 1101 CM Amsterdam, Netherlands	EUR20,000
Belkin C.V. (US), Inc.	2008/9/5	160 Greentree Drive Suite 101, Dover Delaware 19904 (Country of Kent)	US\$0
Belkin Canada Corporation	2001/12/17	1959 UPPER WATER STREET, SUITE 900, HALIFAX NS B3J 3N2, Canada	CAD75,000
Belkin CHB US, LLC	2018/8/14	1209 Orange Street, Wilmington, New Castle County, Delaware 19801	US\$0
Belkin Echo B.V.	2016/6/7	Tupolevlaan 1, 1119NW Schiphol-Rijk	EUR1
Belkin Echo Holdings LLC	2016/4/22	160 Greentree Drive Suite 101, Dover Delaware 19904 (Country of Kent)	US\$0
Belkin Gmbh (Germany)	2000/8/25	Otto-Hahn-Str. 20, 85609 Ascheim	EUR25,000
Belkin HK Technology Limited	2006/12/15	Room 2601, 26th Floor, Octa Tower, 8 Lam Chak Street, Kowloon Bay, Kowloon, Hong Kong	HK\$11,458,778.95
Belkin Hong Kong Limited	2005/4/20	Room 2601, 26th Floor, Octa Tower, 8 Lam Chak Street, Kowloon Bay, Kowloon, Hong Kong	HK\$2,400,000
Belkin Inc.	2003/7/1	160 Greentree Drive Suite 101, Dover Delaware 19904 (Country of Kent)	US\$1
Belkin India Private Limited	2009/4/16	27, First Floor, Babar Lane, Bengali Market New Delhi, Central Delhi, Delhi, 110001, India	INR7,750,000
Belkin International, Inc	2002/6/14	The Corporation Trust Company, 1209 Orange St. Wilmington, DE 19801	US\$0
Belkin KK	2006/6/30	1-27-11, Taitou, Taitou-ku, Tokyo, 110 0016, Japan	JPY10,000,000
Belkin Limited -Australia	2000/12/15	4 Pioneer Ave Tuggerah Business Park Tuggerah NSW 2259	AUD7,100,000
Belkin Limited -Korea	2008/7/2	8 Floor, 601, Yeoksam-ro, Gangnam-gu, Seoul	KRW75,000,000
Belkin Limited -UK	1996/3/6	c/o Bryan Cave Leighton Paisner LLP Adelaide House London Bridge London EC4R 9HA	GBP2,010,000
Belkin PTE Limited	2003/8/28	80 Robinson Road #02-00 Singapore 068898	SGD200,000
Belkin SARL	2001/12/17	c/o Accounting & Management Services SA route de Pré-Bois 20 1215 Genève 15 Aéroport	CHF20,000
Belkin SAS	2001/5/28	165 Avenue du Bois de la Pie, ZAC de Paris Nord 2, Parc des Reflets, 95700 Roissy-en-France	EUR38,200
Best Behaviour Holdings Limited	1998/11/20	Vistra Corporate Services Centre, Wickhams Cay II, Road Town, Tortola, VG1110, British Virgin Islands	US\$6,194,713,256.56

Company Name	Date of Establishment	Address	Paid in Capital
Best Behaviour Limited	1998/5/18	Vistra Corporate Services Centre, Wickhams Cay II, Road Town, Tortola, VG1110, British Virgin Islands	US\$426,489,070.73
Best Ever Industries Limited	1999/7/2	Vistra Corporate Services Centre, Wickhams Cay II, Road Town, Tortola, VG1110, British Virgin Islands	US\$5,000,001
Best Gold Trading Limited	1999/1/8	Vistra Corporate Services Centre, Wickhams Cay II, Road Town, Tortola, VG1110, British Virgin Islands	US\$55,588,000
Best Leap Enterprises Limited	2007/11/29	Vistra Corporate Services Centre, Wickhams Cay II, Road Town, Tortola, VG1110, British Virgin Islands	US\$1
Best Skill Technology Limited	2000/3/31	Vistra Corporate Services Centre, Wickhams Cay II, Road Town, Tortola, VG1110, British Virgin Islands	US\$1
Beten (Cayman) Limited	2015/1/2	P.O. Box 31119 Grand Pavilion, Hibiscus Way, 802 West Bay Road, Grand Cayman, KY1-1205 Cayman Islands	US\$1,750,000
Beyond Maximum Industrial Limited	1997/5/13	Vistra Corporate Services Centre, Marlborough & Queen Street, Nassau, New Providence, Bahamas	US\$5,000
Big Build Enterprises Limited	2014/1/6	Vistra Corporate Services Centre, Wickhams Cay II, Road Town, Tortola, VG1110, British Virgin Islands	US\$1
Big Innovation Holdings Limited	2014/5/5	P.O. Box 31119 Grand Pavilion, Hibiscus Way, 802 West Bay Road, Grand Cayman, KY1-1205 Cayman Islands	US\$31,444,797
Breaktime Ltd.	2017/5/31	P.O. Box 31119 Grand Pavilion, Hibiscus Way, 802 West Bay Road, Grand Cayman, KY1-1205 Cayman Islands	US\$2,413,800
Bright Ever Holdings Limited	2006/1/9	Vistra Corporate Services Centre, Ground Floor NPF Building, Beach Road, Apia, Samoa	US\$247,095,842
Broad Praise Limited	2015/8/12	Vistra Corporate Services Centre, Wickhams Cay II, Road Town, Tortola, VG1110, British Virgin Islands	US\$1
Burrage Capital Healthcare Offshore Fund II, Ltd.	2010/10/1	P.O. Box 31119 Grand Pavilion, Hibiscus Way, 802 West Bay Road, Grand Cayman, KY1-1205 Cayman Islands	US\$15,000,000
Cai Hung Ning Cloud Application Services Co., Ltd.	2015/1/21	Vistra Corporate Services Centre, Ground Floor NPF Building, Beach Road, Apia, Samoa	US\$30,960
Carston Limited	1998/6/29	Vistra Corporate Services Centre, Marlborough & Queen Street, Nassau, New Providence, Bahamas	US\$155,187,001
Chained Finance Limited (Cayman)	2017/1/18	4th Floor, Harbour Place, 103 South Church Street, P.O. Box 10240, Grand Cayman KY1-1002.	US\$3,749.5
Chained Finance Limited (HK)	2017/4/11	10/F HONGKONG OFFSHORE CTR NO 28 AUSTIN AVENUE TST KLN HONG KONG	HKD1
Champion Era Limited	2017/5/23	Vistra Corporate Services Centre, Wickhams Cay II, Road Town, Tortola, VG1110, British Virgin Islands	US\$1,340,001
ChanterAnts Enterprise Application Cloud Services Co., Ltd.	2015/1/2	P.O. Box 31119 Grand Pavilion, Hibiscus Way, 802 West Bay Road, Grand Cayman, KY1-1205 Cayman Islands	US\$30,960
Charm Prestige Limited	2016/2/1	Vistra Corporate Services Centre, Wickhams Cay II, Road Town, Tortola, VG1110, British Virgin Islands	US\$1
Cheong Hing Limited	1997/5/21	Vistra Corporate Services Centre, Marlborough & Queen Street, Nassau, New Providence, Bahamas	US\$125,000
Chief Expertise Limited	2015/8/12	Vistra Corporate Services Centre, Wickhams Cay II, Road Town, Tortola, VG1110, British Virgin Islands	US\$1

Company Name	Date of Establishment	Address	Paid in Capital
China Galaxy Enterprises Limited	2007/11/29	Level 54, Hopewell Centre, 183 Queen's Road East, Hong Kong.	HK\$32,263,250,179
Choice Green Limited	2014/9/29	Vistra Corporate Services Centre, Wickhams Cay II, Road Town, Tortola, VG1110, British Virgin Islands	US\$1
Chong Shing Group Limited	1997/8/22	Vistra Corporate Services Centre, Wickhams Cay II, Road Town, Tortola, VG1110, British Virgin Islands	US\$7,840,000
Ci Fu Technology Holding Limited	2012/10/16	P.O. Box 31119 Grand Pavilion, Hibiscus Way, 802 West Bay Road, Grand Cayman, KY1-1205 Cayman Islands	US\$70,779,922.1
CircuTech Australia Pty. Ltd.	2020/12/15	Unit 1, 40 Brodie Street, Rydalmere, NSW 2116	AUD1
CircuTech Enterprises (HK) Limited	2014/6/24	Flat 1001, 10/F, Houston Centre, 63 Mody Road, Tsim Sha Tsui East, Hong Kong	HK\$1,000
CircuTech Holdings (Singapore) Pte. Ltd.	2016/10/5	1 SCOTTS ROAD #24-10 SHAW CENTRE SINGAAPORE(228208)	SGD1
CircuTech Holdings Alliances (Netherlands) B. V.	2016/8/30	Muskushouwsestraat 42, 6666MC Heteren	HK\$0.1
CircuTech Inc.	2016/11/17	3500 S DuPont Highway, Dover, Kent County, DE 19901	US\$1,000
CircuTech International Holdings Limited	2000/8/24	P.O. Box 2681GT, Zephyr House, George Town, Grand Cayman, British West Indies	HK\$2,370,561.49
CircuTech Investment Holdings (BVI) Limited	2016/8/19	Palm Grove House, P.O. Box 438, Road Town, Tortola, B.V.I.	US\$1
CircuTech Investment Limited	2016/8/26	Flat 1001, 10/F, Houston Centre, 63 Mody Road, Tsim Sha Tsui East, Hong Kong	HK\$1
CircuTech Japan K.K.	2017/4/14	Tokyo Club Building 11F, 3-2-6 Kasumigaseki, Chiyoda-ku, Tokyo	JPY100,000
Clear Merits Limited	2013/5/13	P.O. Box 31119 Grand Pavilion, Hibiscus Way, 802 West Bay Road, Grand Cayman, KY1-1205 Cayman Islands	US\$20,737,000
Clearer Energy Limited	2012/4/13	P.O. Box 31119 Grand Pavilion, Hibiscus Way, 802 West Bay Road, Grand Cayman, KY1-1205 Cayman Islands	US\$6,000,000
Cloud Network Technology (Samoa) Limited	2017/5/29	Vistra Corporate Services Centre, Ground Floor NPF Building, Beach Road, Apia, Samoa	US\$10,000
Cloud Network Technology Kft.	2017/5/30	2900 Komarom Banki Donatu.1. Hungary	US\$135,000,000
Cloud Network Technology Singapore Pte. Ltd.	2017/5/4	54 Genting Lane #03-05, Ruby Lane Complex Singapore (349562)	US\$127,000,000
Cloud Network Technology USA Inc.	2017/5/10	8801 Fallbrook Drive Houston, TX 77064	US\$10,000
CMM Service Pte. Ltd.	2005/2/4	54 Genting Lane #03-05, Ruby Lane Complex Singapore (349562)	SGD14,906,805
CNG Holding Limited	2015/9/17	Level 54, Hopewell Centre, 183 Queen's Road East, Hong Kong.	HK\$699,050
CNTouch Inc.	2013/4/26	P.O. Box 31119 Grand Pavilion, Hibiscus Way, 802 West Bay Road, Grand Cayman, KY1-1205 Cayman Islands	US\$61,745,871

Company Name	Date of Establishment	Address	Paid in Capital
Colour Full Limited	2015/12/16	Vistra Corporate Services Centre, Wickhams Cay II, Road Town, Tortola, VG1110, British Virgin Islands	US\$1,505,422
Commercial Success Enterprises Limited	1999/6/18	Vistra Corporate Services Centre, Wickhams Cay II, Road Town, Tortola, VG1110, British Virgin Islands	US\$30,765,553.12
Competition Optical Technology Limited	1998/9/14	Units 23, 26/F Tuen Mun Central Square 22 Hoi Wing Road, Tuen Mun, New Territories, Hong Kong.	USD180,800,000
Competition Team Ireland Limited	2011/6/10	Unit H, Building 2100, Cork Airport Business Park, Cork, Ireland – T12 NOK	US\$2,709,200
Competition Team Technologies Limited	1997/5/13	Vistra Corporate Services Centre, Marlborough & Queen Street, Nassau, New Providence, Bahamas	US\$5,000
Competition Team Technology (India) Private Limited	2014/12/16	600B, 800B,900,IndoSpace Industrial Park Oragadam, Block B,Panrutti Village,Oragadam Wallajabad Road, Sriperumbudur Taluk Kancheepuram TN 631604 IN	Rs254,814,900
Competition Team Technology (Vietnam) Company Limited	2019/10/7	Lot CN-05, Dong Mai Industrial Zone, Dong Mai Ward, Quang Yen town, Quang Ninh Province, Vietnam	US\$25,100,000
Competition Team Technology Mexico S.A. de C.V.	2016/9/27	Av. Dr. Atl. No 2031-402, Colonia Zona Urbana Rio Tijuana, Tijuana, Baja California, C.P. 22010	MXN600,000
Competition Team Technology USA Inc.	2015/6/2	1320 Valley Vista Drive, STE 204, Diamond Bar, CA 91765	US\$10,000
COMPETITION TEAM TRADING (INDIA) LLP	2016/3/11	606/C, D Block, 6th Floor, Simla House, 51/B.L., N.S Road, Malabar Hill, Mumbai - 400036, Maharashtra, India	INR100,000
Creative Group Limited	1995/5/3	Vistra Corporate Services Centre, Wickhams Cay II, Road Town, Tortola, VG1110, British Virgin Islands	US\$6,100,000
Crystal Entertainment Limited	2012/8/21	Suite 1222, 12/F., Leighton Centre, 77 Leighton Road, Causeway Bay, HongKong.	US\$1,500,000
Cybernet Venture Capital Corporation	2000/11/1	Vistra Corporate Services Centre, Wickhams Cay II, Road Town, Tortola, VG1110, British Virgin Islands	US\$942,385,936
Cybertan Technology Corp.	2002/6/2	Vistra Corporate Services Centre, Wickhams Cay II, Road Town, Tortola, VG1110, British Virgin Islands	US\$272,519,097
Dominant Elite Holdings Limited	2004/2/18	Vistra Corporate Services Centre, Wickhams Cay II, Road Town, Tortola, VG1110, British Virgin Islands	US\$185,715,482
Dudoo Ltd.	2017/5/16	P.O. Box 31119 Grand Pavilion, Hibiscus Way, 802 West Bay Road, Grand Cayman, KY1-1205 Cayman Islands	US\$3,474,367
Eastern Leap Holdings Limited	2007/10/29	Vistra Corporate Services Centre, Wickhams Cay II, Road Town, Tortola, VG1110, British Virgin Islands	US\$20,000,001
Eastern Source Investments Limited	2006/4/6	Vistra Corporate Services Centre, Wickhams Cay II, Road Town, Tortola, VG1110, British Virgin Islands	US\$52,602,500
Eastern Tiger Holdings Limited	1998/3/18	Vistra Corporate Services Centre, Wickhams Cay II, Road Town, Tortola, VG1110, British Virgin Islands	US\$117,110,300
Easywell Investment Limited	2007/12/19	Level 54, Hopewell Centre, 183 Queen's Road East, Hong Kong.	HK\$2,842,007,750
EBO International Inc.	2012/9/17	Vistra Corporate Services Centre, Wickhams Cay II, Road Town, Tortola, VG1110, British Virgin Islands	US\$25,909,995
eCMM Services Inc.	2010/9/1	1320 Valley Vista Drive, STE 204, Diamond Bar, CA 91765	US\$6,000,000

Company Name	Date of Establishment	Address	Paid in Capital
eCMMS Canada, Inc.	2017/3/17	44 Chipman Hill Suite 1000, Saint John, New Brunswick, Canada, E2L 2A9	CAD3,552,690
eCMMS Precision Singapore Pte. Ltd.	2015/2/6	54 Genting Lane #03-05, Ruby Lane Complex Singapore (349562)	US\$343,010,000
eCMMS S.A. de C.V.	2004/1/26	Blvd. Oscar Flores No. 8951, Col. Puente Alto., Cd. Juarez Chihuahua. Mexico C.P. 32690	MXN112,334,845
Eco Clean Technology Inc.	2012/5/25	P.O. Box 31119 Grand Pavilion, Hibiscus Way, 802 West Bay Road, Grand Cayman, KY1-1205 Cayman Islands	US\$1,001,000
EFEIHU (HONGKONG) LIMITED	2015/10/12	Level 54, Hopewell Centre, 183 Queen's Road East, Hong Kong.	US\$2,038,400
EFEIHU HOLDINGS LIMITED	2015/8/10	P.O. Box 31119 Grand Pavilion, Hibiscus Way, 802 West Bay Road, Grand Cayman, KY1-1205 Cayman Islands	US\$2,038,400
Effective Pro Holdings Limited	2000/3/31	Vistra Corporate Services Centre, Wickhams Cay II, Road Town, Tortola, VG1110, British Virgin Islands	US\$9,000,001
Elegant Enterprises Limited	1995/8/10	Vistra Corporate Services Centre, Marlborough & Queen Street, Nassau, New Providence, Bahamas	US\$25,710,654
Eliteday Enterprises Limited	2007/10/29	Vistra Corporate Services Centre, Wickhams Cay II, Road Town, Tortola, VG1110, British Virgin Islands	US\$1
Empower SCM Limited	2017/2/17	10 Siu Hum Tsuen, San Tin Yuen Long, NT	HK\$15,000,000
ENHANCE EARN INT'L LTD.	2017/5/1	2nd Floor, Building B, SNPF Plaza, Savalalo, Apia, Samoa	US\$100,000
Enormous Technology Inc.	2020/5/27	10121 Miller Ave. Suite 205 Cupertino, CA 95014	US\$10,000
Ensky Technology Pte. Ltd.	2006/10/9	79 Anson Road #07-03 Singapore (079906)	US\$2,000,000
Enterway, Inc.	1995/9/7	Corporation Trust Center, 1209 Orange Street, New Castle County, Wilmington, Delaware 19801	US\$13,372,740
E-Solution Enterprises Limited	2000/5/2	Vistra Corporate Services Centre, Wickhams Cay II, Road Town, Tortola, VG1110, British Virgin Islands	US\$25,726,818
Ever Lucky Industrial Limited	2007/9/4	8/F., Peninsula Tower, 538 Castle Peak Road, Cheung Sha Wan, Kowloon, Hong Kong	HK\$532,019,203
Everfame Technologies Limited	2009/8/3	8/F., Peninsula Tower, 538 Castle Peak Road, Cheung Sha Wan, Kowloon, Hong Kong	HK\$1
Excel Loyal International Limited	2006/8/10	Vistra Corporate Services Centre, Wickhams Cay II, Road Town, Tortola, VG1110, British Virgin Islands	US\$4,005,000
Excel True Holdings Limited	2005/10/18	Vistra Corporate Services Centre, Wickhams Cay II, Road Town, Tortola, VG1110, British Virgin Islands	US\$94,474,500
Excel Victory Limited	2009/8/18	Vistra Corporate Services Centre, Ground Floor NPF Building, Beach Road, Apia, Samoa	US\$9,000,000
Execustar International Limited	2000/3/13	P.O. Box 31119 Grand Pavilion, Hibiscus Way, 802 West Bay Road, Grand Cayman, KY1-1205 Cayman Islands	US\$1,357,810,567
Expressive Profits Incorporated	1999/2/2	Vistra Corporate Services Centre, Wickhams Cay II, Road Town, Tortola, VG1110, British Virgin Islands	US\$34,899,905

Company Name	Date of Establishment	Address	Paid in Capital
Extra High Enterprises Limited	2007/12/3	Vistra Corporate Services Centre, Wickhams Cay II, Road Town, Tortola, VG1110, British Virgin Islands	US\$6,150,001
Extra Right Enterprises Limited	2007/10/26	Vistra Corporate Services Centre, Wickhams Cay II, Road Town, Tortola, VG1110, British Virgin Islands	US\$1
Fabrigene Limited	2016/10/18	P.O. Box 31119 Grand Pavilion, Hibiscus Way, 802 West Bay Road, Grand Cayman, KY1-1205 Cayman Islands	US\$94,000,894
Fair Pacific Holdings Limited	2007/11/22	Level 54, Hopewell Centre, 183 Queen's Road East, Hong Kong.	HK\$166,888,300
Falcon Precision Trading Limited	2006/12/13	Vistra Corporate Services Centre, Wickhams Cay II, Road Town, Tortola, VG1110, British Virgin Islands	US\$1
Falcon Precision Trading Pte. Ltd.	2015/5/6	54 Genting Lane #03-05, Ruby Lane Complex Singapore (349562)	US\$1
Famous Rise International Limited	2006/12/12	Vistra Corporate Services Centre, Ground Floor NPF Building, Beach Road, Apia, Samoa	US\$13,384,163
Fast Victor Limited	2011/2/3	Vistra Corporate Services Centre, Ground Floor NPF Building, Beach Road, Apia, Samoa	US\$1
FE CAPITAL MANAGEMENT CORPORATION	2018/8/10	611 E. WISCONSIN AVE. MILWAUKEE, WI 53202, United States of America	US\$2,011,850
FE Graham LLC	2018/11/27	611 E. WISCONSIN AVE. MILWAUKEE, WI 53202, United States of America	US\$0
FE Haymarket LLC	2018/10/27	611 E. WISCONSIN AVE. MILWAUKEE, WI 53202, United States of America	US\$0
FE HOLDINGS USA, INC.	2017/6/30	Corporation Trust Center, 1209 Orange Street, New Castle County, Wilmington, Delaware 19801	US\$673,700,000
FE Lake Street LLC	2018/11/14	901 S. Whitney Way, Madison, WI 53711, United States of America	US\$0
FE One Main LLC	2018/11/14	901 S. Whitney Way, Madison, WI 53711, United States of America	US\$0
FE One West Main Madison LLC	2019/2/14	611 E. WISCONSIN AVE. MILWAUKEE, WI 53202, United States of America	US\$0
FE Watermark LLC	2018/10/27	611 E. WISCONSIN AVE. MILWAUKEE, WI 53202, United States of America	US\$0
Fenix Industria de Eletronicos Ltda.	2010/5/10	Rua JOSÉ PALMA RENNÓ, 238, Santa Rita do Sapucaí, Minas Gerais	BRL53,618,580
Fentonbury Corporation	1997/4/22	Vistra Corporate Services Centre, Wickhams Cay II, Road Town, Tortola, VG1110, British Virgin Islands	US\$17,527,541
FEWI Development Corporation	2017/8/16	901 S. Whitney Way, Madison, WI 53711, United States of America	US\$192,200,000
FG Innovation Company Limited	2018/2/14	Units 23, 26/F Tuen Mun Central Square 22 Hoi Wing Road, Tuen Mun, New Territories, Hong Kong.	US\$19,884,027
FIH (Hong Kong) Limited	2008/1/31	8/F., Peninsula Tower, 538 Castle Peak Road, Cheung Sha Wan, Kowloon, Hong Kong	HK\$155,146,001
FIH Do Brasil Indústria e Comércio de Eletrônicos Ltda.	2005/3/16	Avenida Açaí, nº 1580, Distrito Industrial, Manaus, Estado do Amazonas, CEP: 69075-020	BRL550,532,590

Company Name	Date of Establishment	Address	Paid in Capital
FIH Europe Limited Liability Company	2003/6/13	2900 Komarom Banki Donatu.1. Hungary	HUF2,000,210,000
FIH India Developer Private Limited	2006/7/7	Sipcot High-Tech Sez, Plot No.M2A & M2B, Sipcot Industrial Park, Sunguvarchatram - 602105, Sriperumbudur Taluk, Kanchipuram, Kancheepuram District, Tamil Nadu	Rs3,747,500,000
FIH India Private Limited	2005/12/6	FLAT No.F3 First Floor Door No. 4/750, St. Xaviers Street, Pannur, Thiruvallur Tamil Nadu- 602108, India	Rs3,069,681,000
FIH Mexico Industry S.A. de C.V.	2003/9/19	Avenida Cristobal Colon #20301, Colonia Las Aldabas, Chihuahua, Chih CP31170, Mexico	MXN 2,007,283,685
FIH Mobile Limited	2000/2/8	P.O. Box 31119 Grand Pavilion, Hibiscus Way, 802 West Bay Road, Grand Cayman, KY1-1205 Cayman Islands	US\$324,785,440.00
FIH Reynosa S.A. de C.V.	2006/10/24	Vía Lombardía, No. 604, Código Postal 31110, Colonia Saucito, Chihuahua, Chihuahua	MXN889,588,000
FIH Singapore Trading Pte. Ltd.	2017/6/1	79 Anson Road, #07-03 Singapore 079906	US\$19,000,000
FII USA Inc	2018/11/14	901 S. Whitney Way, Madison, WI 53711, United States of America	US\$6,000,000
Fine Mechanical Co., Ltd.	2014/6/13	Vistra Corporate Services Centre, Wickhams Cay II, Road Town, Tortola, VG1110, British Virgin Islands	US\$1
Fine Tech Corporation	2000/10/6	4-9-7 Higashi-kojiya, Ota-ku Tokyo, 144-0033 Japan	JPY2,218,000,000
First Honest Enterprises Limited	2011/7/29	Suite 1222, 12/F., Leighton Centre, 77 Leighton Road, Causeway Bay, HongKong.	HK\$23,745,600
First Special Material Holding Limited	2014/10/27	Vistra Corporate Services Centre, Wickhams Cay II, Road Town, Tortola, VG1110, British Virgin Islands	US\$18,500,000
FIT Electronics, Inc.	2013/12/20	2580 Orchard Pkwy #100, San Jose, CA 95131	US\$1,332,610.50
FIT Optoelectrónica de México S. de R.L. de C.V.	2016/1/7	Oriente 2 # 40 Ciudad Industrial, Matamoros, Tamaulipas, México C.P. 87494	MXN3,000
FITA Energy Solutions a.s.	2018/4/27	K Zizkovu 851/4, Vysocany, 190 00 Praha 9, Czech Republic	CZK 2,000,000
Flying Tiger Holdings Co., Ltd.	2014/3/3	P.O. Box 31119 Grand Pavilion, Hibiscus Way, 802 West Bay Road, Grand Cayman, KY1-1205 Cayman Islands	US\$208,238,552
Focus PC Enterprises Limited	1996/5/28	Units 23, 26/F Tuen Mun Central Square 22 Hoi Wing Road, Tuen Mun, New Territories, Hong Kong.	HK\$10,000
Fortunate Luck Limited	2016/1/20	Vistra Corporate Services Centre, Wickhams Cay II, Road Town, Tortola, VG1110, British Virgin Islands	US\$1
FORTUNEBAY TECHNOLOGY PTE. LTD.	2017/11/27	54 Genting Lane #03-05, Ruby Lane Complex Singapore (349562)	US\$1,716,667
Foxconn (Far East) Holdings Limited	1997/3/6	Vistra Corporate Services Centre, Marlborough & Queen Street, Nassau, New Providence, Bahamas	US\$3,759
Foxconn (Far East) Limited(Cayman)	1996/1/25	P.O. Box 31119 Grand Pavilion, Hibiscus Way, 802 West Bay Road, Grand Cayman, KY1-1205 Cayman Islands	US\$8,061,628,745

Company Name	Date of Establishment	Address	Paid in Capital
Foxconn (Far East) Limited(HK)	1988/12/29	Units 23, 26/F Tuen Mun Central Square 22 Hoi Wing Road, Tuen Mun, New Territories, Hong Kong.	HK\$4,262,974,370
Foxconn (Malaysia) Sdn. Bhd.	1989/8/15	Suite 18.01,18th Floor,MWE Plaza,No.8,Lebuh Farquhar,10200 Penang.	MYR100,000
Foxconn 4 Tech s.r.o	2015/8/27	U Zámečku 27, 530 03 Pardubice, Czech Republic	CZK 200,000
Foxconn Assembly Holding Corporation	2001/2/23	4625 WEST NEVSO DR. STE 2 & 3, Las Vegas, NV, 89103, USA	US\$9,330,000
Foxconn Assembly LLC	2001/2/23	8801 Fallbrook Drive Houston, TX 77064	US\$8,830,000
Foxconn Asset Mamagement LLC.	2000/8/24	1688 Richard Avenue Santa Clara, CA 95050 USA	US\$35,007,693.69
Foxconn Assets Management Limited	2000/6/13	Vistra Corporate Services Centre, Wickhams Cay II, Road Town, Tortola, VG1110, British Virgin Islands	US\$34,287,713.69
Foxconn Australia Ptv Ltd	2005/5/17	Unit 6, 40 Brodie Street, Rydalmere NSW 2116, Australia	US\$2,238,066.46
Foxconn Baja California S.A. de C.V.	1985/10/29	Laguna Mainar 5520, Col El Lago, Tijuana Baja California C.P. 22210	MXN44,180,612
Foxconn Brasil Industria e Comercio Ltda.	2006/8/10	Avenida Marginal Rodovia dos Bandeirantes No. 800, lot area 1, Bairro Engordadouro, city of Jundiaí, state of São Paulo, postal code: 13213-008	BRL234,108,849
FOXCONN BRASIL TECNOLOGIA LTDA.	2015/3/20	Marginal da Rodovia dos Bandeirantes, 800, blocos 7/8, Engordadouro, Jundiai, SP, CEP: 13.213-008	BRL10,000,000
Foxconn Capital Limited	2019/1/21	P.O. Box 31119 Grand Pavilion, Hibiscus Way, 802 West Bay Road, Grand Cayman, KY1-1205 Cayman Islands	US\$1
Foxconn Corporation	1997/1/1	8801 Fallbrook Drive Houston, TX 77064	US\$12,136,000
Foxconn CZ s.r.o.	2000/5/18	U Zámečku 27, 530 03 Pardubice, Czech Republic	CZK2,831,440,000
Foxconn Digital Manufacturing Solutions, S.A. de C.V.	2011/9/1	Blvd. Oscar Flores No. 8951, Col. Puente Alto., Cd. Juarez Chihuahua. Mexico C.P. 32690	MXN 100,000
Foxconn DRC s.r.o	2015/8/27	U Zámečku 27, 530 03 Pardubice, Czech Republic	CZK 200,000
Foxconn Electronics, Inc.	1997/11/26	1688 Richard Avenue Santa Clara, CA 95050 USA	US\$900,000
Foxconn eMS, Inc.	1996/5/9	8807 Fallbrook Dr Houston, TX 77064	US\$5,885,011
Foxconn Energy Holdings Limited	2011/7/29	P.O. Box 31119 Grand Pavilion, Hibiscus Way, 802 West Bay Road, Grand Cayman, KY1-1205 Cayman Islands	US\$55,035,000
Foxconn Europe Digital Solutions s.r.o.	2015/9/10	U Zámečku 27, 530 03 Pardubice, Czech Republic	CZK 200,000
Foxconn European Manufacturing Services s.r.o.	2002/2/21	U Zámečku 27, 530 03 Pardubice, Czech Republic	CZK81,200,000
Foxconn Holding Limited	1994/10/4	Vistra Corporate Services Centre, Wickhams Cay II, Road Town, Tortola, VG1110, British Virgin Islands	US\$1,521,951,919

Company Name	Date of Establishment	Address	Paid in Capital
Foxconn Holdings B.V.	1989/7/14	Prins Bernhardplein 200, 1097JB Amsterdam, the Netherlands	EUR18,151.21
Foxconn Hon Hai Technology India Mega Development Private Limited	2015/11/12	Flat No.1202, B WING, BUILDING NO.43, VENUS TOWER, VEERA DESAI ROAD, AZAD NAGAR, ANDHERI WEST MUMBAI, Mumbai City, Maharashtra, 400053 IN	Rs15,561,107,000
Foxconn Image & Printing Product Pte. Ltd.	2008/10/6	54 Genting Lane #03-05, Ruby Lane Complex Singapore (349562)	US\$6,000,000
Foxconn Industrial Internet (Japan) Co,.Ltd.	2016/5/12	4-9-7 Higashi-kojiya, Ota-ku Tokyo, 144-0033 Japan	JPY19,000,000
Foxconn Interconnect Technology Japan Co., Ltd.	2014/9/17	3-ch me-9-5 Shinyokohama, Kohoku Ward, Yokohama, Kanagawa, Japan	JPY10,000,000
Foxconn Interconnect Technology Limited	2013/4/8	Cricket Square Hutchins Drive P.O. Box 2681 Grand Cayman KY1-1111 Cayman Islands	US\$109,282,928
Foxconn Interconnect Technology Singapore Pte. Ltd.	2013/6/17	54 Genting Lane #03-05, Ruby Lane Complex Singapore (349562)	US\$1,126,509,441
Foxconn International Investment Corporation	1999/1/6	Vistra Corporate Services Centre, Wickhams Cay II, Road Town, Tortola, VG1110, British Virgin Islands	US\$62,056,339
Foxconn Japan Co., Limited	1996/12/10	3-ch me-9-5 Shinyokohama, Kohoku Ward, Yokohama, Kanagawa, Japan	JPY10,000,000
Foxconn Korea Limited	2010/6/25	#303, Lemon Sporex B/D 1276, Matan 3 dong, Young Tong Gu, Suwon-City, Kyunggin-do, Korea.	KRW900,000,000
Foxconn OE Technologies Inc.	2015/8/28	2580 Orchard Pkwy #100, San Jose, CA 95131	US\$11,076,618.41
Foxconn OE Technologies Singapore Pte. Ltd.	2015/8/25	54 Genting Lane #03-05, Ruby Lane Complex Singapore (349562)	US\$88,282,390
Foxconn Poland Sp. z o.o	2017/3/29	Ostaszewo 57B, 87-148 Lysomice, Poland	USD1,091,414
Foxconn Precision Imaging Pte Ltd	2017/10/16	79 Anson Road #07-03 Singapore (079906)	US\$50,000,000
Foxconn Precision International Limited	2016/4/8	Level 54, Hopewell Centre, 183 Queen's Road East, Hong Kong.	US\$1
Foxconn Rus, LLC	2007/7/18	22, ulitsa Moiseyenko Street, St. Petersburg, Russia	RU\$863,913,996
Foxconn SA B.V.	2008/4/9	Prins Bernhardplein 200, 1097JB Amsterdam, the Netherlands	EUR72,163,188
Foxconn Singapore Pte Ltd	1992/2/19	54 Genting Lane #03-05, Ruby Lane Complex Singapore (349562)	SGD558,536,755
Foxconn Slovakia, spol. s r.o.	1996/2/9	Dolné Hony 29, 949 01 Nitra, Slovak Republic	EUR42,129,723
Foxconn Technology (India) Private Limited	2007/4/7	Sipcot High-Tech Sez, Sipcot Indl Park Phase Ii, Chennai-Bangalore Highway (Nh4), Sunguvarchatram, Sriperam Pudur, Chennai, Taimi Nadu-Tn 602106	Rs852,623,580
Foxconn Technology CZ s.r.o.	2007/5/16	Karlov 245, 284 01 Kutná Hora, Czech Republic	CZK2,729,000,000
Foxconn Technology India Development Private Limited	2015/8/6	32nd Floor, Centre 1 Building, World Trade Centre Complex, Cuffe Parade, Mumbai, 400 005 INDIA	Rs200,100,000

Company Name	Date of Establishment	Address	Paid in Capital
Foxconn Technology Malaysia Sdn. Bhd.	2010/9/27	Lot 58802,58803 & 58806, Jalan Pekeliling Tanjung 27, Indahpura, Kulai, 81000 Johor	MYR7,704,500
Foxconn TR Teknoloji San. Ltd. Şti.	2009/11/5	Avrupa Serbest Bolgesi 113 Ada 1 Parsel No: 24 Kat: 3 Corlu/TEKIRDAG	TRY16,977,175
Foxconn Ventures Holdco	2016/7/6	PO Box 1350, Clifton House, 75 Fort Street, Grand Cayman KY1-1108, Cayman Islands	US\$386,698,120
Foxconn Ventures II Pte. Ltd.	2001/2/17	80 Robinson Road #02-00 Singapore 068898	US\$1,317,772
Foxconn Ventures Pte. Ltd.	2000/1/22	80 Robinson Road #02-00 Singapore (068898)	SGD1,030,314,551.4
Foxconn MOEBG Industria de Eletronicos Ltda	2007/8/10	Avenida Açaí, 1.580 -A - Distrito Industrial, Manaus - Amazonas CEP: 69075-020.	BRL25,960,385
Foxconn/HonHai Logistics Califonia LLC	2000/8/4	1320 Valley Vista Drive, STE 204, Diamond Bar, CA 91765	US\$20,000
Foxconn/HonHai Logistics Texas LLC	2000/8/22	10515 Okanella St. #800, Houston, TX77041	US\$50,000
FOXIA INC.	2017/5/9	P.O. Box 31119 Grand Pavilion, Hibiscus Way, 802 West Bay Road, Grand Cayman, KY1-1205 Cayman Islands	US\$1
Foxteq (UK) Limited	1998/7/1	Unit 3, Deanside Road, Hillington, Glasgow, G52 4XB	GBP100,000
Foxteq Holdings Inc.	1997/1/9	P.O. Box 31119 Grand Pavilion, Hibiscus Way, 802 West Bay Road, Grand Cayman, KY1-1205 Cayman Islands	US\$1,634,578,835
Foxteq Integration Inc.	1996/12/2	P.O. Box 31119 Grand Pavilion, Hibiscus Way, 802 West Bay Road, Grand Cayman, KY1-1205 Cayman Islands	US\$848,134,598.70
Foxteq Mexico Developer S.A. de C.V.	2010/1/15	Boulevard International NO. 888 San Jeronimo, Cd. Juarez, Chihuahua CP 32505	MXN 7,081,000
Foxteq Services India Private Limited	2005/7/7	No. 28 (North Phase), Thiru-Vi-Ka Industrial Estate, Ekkaduthangal, Guindy. Chennai600 097	INR8,690,000
Foxteq Services Japan Corporation	2007/7/23	17-9,Shinoda Togane Chiba 283-0013 Japan	JPY49,000,000
Fu Hong Enterprises Limited	2012/7/23	Vistra Corporate Services Centre, Wickhams Cay II, Road Town, Tortola, VG1110, British Virgin Islands	US\$3,060,001
Fu Jin Ji Co., Ltd.	2014/4/23	P.O. Box 31119 Grand Pavilion, Hibiscus Way, 802 West Bay Road, Grand Cayman, KY1-1205 Cayman Islands	US\$14,855,747
FU JIN JI NETWORK SCIENCE TECHNOLOGY (VIETNAM) COMPANY LIMITED	2017/6/29	2nd Floor, 25T2 Tower Building, Lot N05, Tran Duy Hung Street, Trung Hoa Commune, Cau Giay District, Ha Noi City, Viet Nam	VND23,197,000,000
FU LIAN NET (VIETNAM) COMPANY LIMITED	2015/11/17	Phòng 209, nhà N09B2 khu đô thị dịch vọng, phường Dịch Vọng, Quận Cầu giấy, Thành phố Hà Nội, Việt Nam	US\$300,000
Fu Lian Net International (Hong Kong) Limited	2015/2/9	Level 54, Hopewell Centre, 183 Queen's Road East, Hong Kong.	US\$17,352,500
Fu Lian Net International Ecommerce Limited	2014/11/24	P.O. Box 31119 Grand Pavilion, Hibiscus Way, 802 West Bay Road, Grand Cayman, KY1-1205 Cayman Islands	US\$17,352,500

Company Name	Date of Establishment	Address	Paid in Capital
FUCHUAN CO., LTD.	2008/7/18	Binh Xuyen Industrial District 2, Binh Xuyen County, Vinh Phuc Province, Vietnam	VND211,600,000,000
FUGIANG CO., LTD	2007/12/6	Khu cong nghiep Van Trung, huyen Viet Yen, tinh Bac Giang.	VND344,320,050,253
FUHONG Precision Component (Bac Giang) Limited	2007/2/12	Dinh Tram Industrial Park, Viet Yen District, Bac Giang Provice, Vietnam	US\$70,000,000
Full Bonus International Limited	2006/8/29	Vistra Corporate Services Centre, Ground Floor NPF Building, Beach Road, Apia, Samoa	US\$120,365,775
Fullertain Information Technologies Limited	1999/10/19	Vistra Corporate Services Centre, Wickhams Cay II, Road Town, Tortola, VG1110, British Virgin Islands	US\$43,000,000
FUNING Precision Component Co., LTD.	2007/1/31	Lot No. C3, Que Vo Industrial Park,Que Vo district, Bacninh Province,Vietnam	US\$80,000,000
Fushan Technology (Vietnam) Limited Liability Company	2011/11/15	No. 8, Street 6, VSIP Bac Ninh Industrial Park, Phu Chan Commune, Tu Son Town, Bac Ninh Province, Vietnam	US\$0
FUSING International Inc.	2010/2/12	500 South Kraemer Boulevard, Suite 100, Brea, CA 92821	US\$28,000,001
FUSING International Inc. Pte. Ltd.	2008/7/18	54 Genting Lane #03-05, Ruby Lane Complex Singapore (349562)	US\$28,000,001
Fuyu Precision Component Co.,Ltd.	2019/12/20	Lot M1 & lot F, Quang Chau Industrial Park, Van Trung Commune, Viet Yen District, Bac Giang Province, Vietnam	US\$90,000,000
Gain Legend Investment Limited	2007/11/29	Level 54, Hopewell Centre, 183 Queen's Road East, Hong Kong.	HK\$814,565,129
GENCONN BIOTECH UK LIMITED	2017/4/21	C/O SHARP MICROFLUIDIC SOLUTIONS EDMUND HALLEY ROAD OXFORD SCIENCE PARK, OXFORD, UNITED KINGDOM OX4 4GB	GBP50,000
Genuine Giant Limited	2014/8/13	Vistra Corporate Services Centre, Wickhams Cay II, Road Town, Tortola, VG1110, British Virgin Islands	US\$1
Giant Wealth Holdings Limited	1998/3/18	Vistra Corporate Services Centre, Marlborough & Queen Street, Nassau, New Providence, Bahamas	US\$12,000,000
Global Delivery Service Holdings Limited	2008/1/24	P.O. Box 31119 Grand Pavilion, Hibiscus Way, 802 West Bay Road, Grand Cayman, KY1-1205 Cayman Islands	US\$13,000,100
GLOBAL SERVICES SOLUTIONS s.r.o.	2007/10/19	U Zámečku 27, 530 03 Pardubice, Czech Republic	CZK16,000,000
Glorious Moon International Limited	2014/9/16	Vistra Corporate Services Centre, Wickhams Cay II, Road Town, Tortola, VG1110, British Virgin Islands	US\$1
Glorious Prospect Enterprises Limited	1998/1/2	Vistra Corporate Services Centre, Marlborough & Queen Street, Nassau, New Providence, Bahamas	US\$2
Glory Star Investments Limited	2007/1/3	Vistra Corporate Services Centre, Ground Floor NPF Building, Beach Road, Apia, Samoa	US\$70,000,000
Gold Charm Limited	2012/7/11	Vistra Corporate Services Centre, Ground Floor NPF Building, Beach Road, Apia, Samoa	US\$122,645,965
Golden Harvest Management Limited	1998/1/8	Vistra Corporate Services Centre, Marlborough & Queen Street, Nassau, New Providence, Bahamas	US\$40,798,519
Golden Tiger Precision Inc.	2015/5/14	1600 Memorex Drive,Santa Clara,CA 95050	US\$3,000,000

Company Name	Date of Establishment	Address	Paid in Capital
Granco Industrial Limited	2007/11/29	8/F., Peninsula Tower, 538 Castle Peak Road, Cheung Sha Wan, Kowloon, Hong Kong	HK\$58,449,751
Grand Champion Trading Limited	1998/12/8	Vistra Corporate Services Centre, Wickhams Cay II, Road Town, Tortola, VG1110, British Virgin Islands	US\$305,701,954
Grand Decade Holdings Limited	2006/12/6	Vistra Corporate Services Centre, Wickhams Cay II, Road Town, Tortola, VG1110, British Virgin Islands	US\$940,000
Grand Deluxe Limited	2007/11/29	Level 54, Hopewell Centre, 183 Queen's Road East, Hong Kong.	HK\$255,744,801
Grand Occasion International Limited	1999/6/2	Vistra Corporate Services Centre, Wickhams Cay II, Road Town, Tortola, VG1110, British Virgin Islands	US\$65,200,400
Great Promote Limited	2016/2/1	Vistra Corporate Services Centre, Wickhams Cay II, Road Town, Tortola, VG1110, British Virgin Islands	US\$1
Great Sign Investments Limited	2014/1/6	Vistra Corporate Services Centre, Wickhams Cay II, Road Town, Tortola, VG1110, British Virgin Islands	US\$1,001,048
Hampden Investments Limited	1999/1/8	Vistra Corporate Services Centre, Ground Floor NPF Building, Beach Road, Apia, Samoa	US\$230,000
HCC Teletron (HK) Technology Co., Limited	2018/6/21	Room 1003, 10/F, Tower 1, Lippo Centre, 89 Queensway, Admiralty, Hong Kong	HK\$10,000
HCM International Company	2012/11/28	P.O. Box 31119 Grand Pavilion, Hibiscus Way, 802 West Bay Road, Grand Cayman, KY1-1205 Cayman Islands	US\$54,102,294
HCS Audio Technology Limited	2009/8/24	FLAT/RM LMN BLK 1 15/F KINGS WING PLAZA 3 ON KWAN STREET SHATIN NT	HK\$69,750,000
Healthconn Corp.	2015/3/26	P.O. Box 31119 Grand Pavilion, Hibiscus Way, 802 West Bay Road, Grand Cayman, KY1-1205 Cayman Islands	US\$400,000
Healthconn Limited	2015/4/20	Suite 1222, 12/F., Leighton Centre, 77 Leighton Road, Causeway Bay, HongKong.	HK\$2,700,000
Healthconn US Corp.	2019/2/26	251 Little Falls Drive, Wilmington, New Castle County, Delaware 19808	US\$2,200,000.0
Healthvegie Holding Pte. Ltd.	2017/10/19	54 Genting Lane #03-05, Ruby Lane Complex Singapore (349562)	US\$5,697,388
Healthy Time Group Limited	2006/10/5	Vistra Corporate Services Centre, Ground Floor NPF Building, Beach Road, Apia, Samoa	US\$3,902,277
Heroic Legend Enterprises Limited	2006/4/27	Vistra Corporate Services Centre, Wickhams Cay II, Road Town, Tortola, VG1110, British Virgin Islands	US\$117,000,000
High Command Holdings Limited	1999/7/2	Vistra Corporate Services Centre, Wickhams Cay II, Road Town, Tortola, VG1110, British Virgin Islands	US\$1
High Precision Holdings Limited	2011/5/26	P.O. Box 31119 Grand Pavilion, Hibiscus Way, 802 West Bay Road, Grand Cayman, KY1-1205 Cayman Islands	US\$25,500,000
High Smart Limited	2007/11/15	Level 54, Hopewell Centre, 183 Queen's Road East, Hong Kong.	HK\$4,718,337
Hightech Electronics Components Inc.	1997/5/13	Vistra Corporate Services Centre, Marlborough & Queen Street, Nassau, New Providence, Bahamas	US\$5,000
Hinco Holdings Limited	2007/11/22	Level 54, Hopewell Centre, 183 Queen's Road East, Hong Kong.	HK\$39,000,000

Company Name	Date of Establishment	Address	Paid in Capital
Hong Fu Chang Holdings Co., Limited	2014/5/15	Level 54, Hopewell Centre, 183 Queen's Road East, Hong Kong.	HK\$1
Hong Jin Chang Holdings Co., Limited	2014/3/3	Level 54, Hopewell Centre, 183 Queen's Road East, Hong Kong.	HK\$155,000
Hong Kong Ennopower Information Technology Co., Limited	2018/6/21	Room 1003, 10/F, Tower 1, Lippo Centre, 89 Queensway, Admiralty, Hong Kong	HK\$10,000
HONG YANG HOLDING LTD	2017/3/8	Level 2, Central Bamk of Samoa Building, Beach Road, Apia, Samoa	US\$500,000
Hong Yang Intelligent Technology CO., LTD.	2016/7/26	The Grand Pavilion Commercial Centre, Oleander Way, 802 West Bay Road, P.O. Box 32052, Grand Cayman KY1-1208, Cayman Islands	US\$800,000
Hoxton Limited	1995/8/10	Vistra Corporate Services Centre, Marlborough & Queen Street, Nassau, New Providence, Bahamas	US\$40,704,737
ICI Cayman Limited	2014/6/6	P.O. Box 31119 Grand Pavilion, Hibiscus Way, 802 West Bay Road, Grand Cayman, KY1-1205 Cayman Islands	US\$14,302,001
Icreate Investments Limited	2000/3/13	P.O. Box 31119 Grand Pavilion, Hibiscus Way, 802 West Bay Road, Grand Cayman, KY1-1205 Cayman Islands	US\$1,569,674,544.19
ICSA, Inc.	2019/6/25	5420 West John Cannon Dr N Suite 500 Salt Lake City, UT 84122	US\$500,000.00
iFP Green Technology (Netherlands) B.V.	2018/11/8	Zekeringstraat 17A, 1014BM Amsterdam, The Netherlands	EUR1.00
iFP Green Technology (US) Inc.	2018/11/14	251 Little Falls Drive, County of New Castle, Wilmington, DE 19808, USA	US\$1,000
iFP Green Technology Limited	2017/6/8	7F, Room A2, Hong Kong Industrial Centre Block A, Castle Peak Rd, Cheung Sha Wan, Hong	HK\$10,000,000
iFP Green Technology Pte. Ltd.	2018/11/16	1 Scotts Road #24-10 Shaw Centre, Singapore 228208	SG\$1
Immense Talent Limited	2013/6/28	P.O. Box 31119 Grand Pavilion, Hibiscus Way, 802 West Bay Road, Grand Cayman, KY1-1205 Cayman Islands	US\$1,048
InFocus Consumer International Pte. Limited	2017/3/7	79 Anson Road, #07-03 Singapore 079906	SGD28,586,786
Ingrasys (Singapore) Pte. Ltd.	2015/3/25	54 Genting Lane #03-05, Ruby Lane Complex Singapore (349562)	US\$75,000,000
Ingrasys Technology Korea, Inc.	2015/4/28	Rm 303, 400 Hyowon-ro, Yeongtong-gu, Suwon-si, Gyeonggi-do, Korea	KRW1,076,000,000
Ingrasys Technology USA Inc.	2009/3/27	2025 GATEWAY PLACE STE 190, SAN JOSE, CA 95110	US\$2,350,000
Innocom Electronics India Private Limited	2014/12/13	#27 Kamarajar Colony, 3rd Street, Arcot Road Kodambakkam Chennai Tamil Nadu 600024	INR878,120,000
Innomaxx Pte. Limited	2015/2/4	79 Anson Road, #07-03 Singapore 079906	US\$107,600
INNOVATIVE MEDIA LIMITED	2012/4/13	P.O. Box 31119 Grand Pavilion, Hibiscus Way, 802 West Bay Road, Grand Cayman, KY1-1205 Cayman Islands	US\$1
In-Output Precision Industrial Limited	1998/8/19	Vistra Corporate Services Centre, Wickhams Cay II, Road Town, Tortola, VG1110, British Virgin Islands	US\$1

Company Name	Date of Establishment	Address	Paid in Capital
IPL International Limited	2017/6/15	Vistra Corporate Services Centre, Ground Floor NPF Building, Beach Road, Apia, Samoa	US\$10,000
Ji Zhi International Holdings Co., Ltd.	2014/8/14	P.O. Box 31119 Grand Pavilion, Hibiscus Way, 802 West Bay Road, Grand Cayman, KY1-1205 Cayman Islands	US\$15,000,000
Jin Ji Full Internet Of Things Security Data Co., Ltd.	2014/8/14	P.O. Box 31119 Grand Pavilion, Hibiscus Way, 802 West Bay Road, Grand Cayman, KY1-1205 Cayman Islands	US\$172,882,461.47
Jin Ji Full Precision Co., Ltd.	2014/4/23	P.O. Box 31119 Grand Pavilion, Hibiscus Way, 802 West Bay Road, Grand Cayman, KY1-1205 Cayman Islands	US\$32,868,682
Jin Ji Full Precision Machinery Co., Ltd.	2014/6/26	P.O. Box 31119 Grand Pavilion, Hibiscus Way, 802 West Bay Road, Grand Cayman, KY1-1205 Cayman Islands	US\$133,514,123.00
Jin Ji Tiger Investment Holding Co., Ltd.	2014/6/18	Vistra Corporate Services Centre, Ground Floor NPF Building, Beach Road, Apia, Samoa	US\$2,000,000
JIZHUN PRECISION (H.K.) LIMITED	2015/12/15	Level 54, Hopewell Centre, 183 Queen's Road East, Hong Kong.	US\$100
Joy Even Holdings Limited	2005/10/18	Vistra Corporate Services Centre, Wickhams Cay II, Road Town, Tortola, VG1110, British Virgin Islands	US\$35,346,918.33
Jumbo Rise Management Limited	2007/2/2	Vistra Corporate Services Centre, Wickhams Cay II, Road Town, Tortola, VG1110, British Virgin Islands	US\$1
Jusda (Hong Kong) Holdings Limited	2014/7/14	Level 54, Hopewell Centre, 183 Queen's Road East, Hong Kong.	HK\$395,792,469
JUSDA (SINGAPORE) PTE. LTD.	2015/9/15	54 Genting Lane #03-05, Ruby Lane Complex Singapore (349562)	US\$6,750,001
Jusda Europe s.r.o.	2001/7/30	U Zámečku 27, 530 03 Pardubice, Czech Republic	CZK200,000
Jusda India Supply Chain Management Private Limited	2017/1/20	No 11/3, Krishna Kuteera Apartments, Harrington Road, Chennai, Chennai, Tamil Nadu, India, 600031	INR26,012,000
Jusda International Holdings Limited	2014/5/16	P.O. Box 31119 Grand Pavilion, Hibiscus Way, 802 West Bay Road, Grand Cayman, KY1-1205 Cayman Islands	US\$51,069,996
Jusda International Limited	2014/3/27	10 Siu Hum Tsuen, Ka Lung Road, San Tin, Yuen Long, N.T., HongKong	HK\$116,748,000
Jusda International Supply Chain Management (Vietnam) Company Limited	2008/3/11	At Lot 6, Tan Hong – Hoan Son Zoning, Tien Son Industrial Park, Tan Hong Ward, Tu Son Town, Bac Ninh Province, Viet Nam.	US\$6,000,000
Jusda NL, B.V.	2017/5/31	Prins Bernhardplein 200, 1097JB Amsterdam, Netherland	EUR1,000,000
JUSDA SOUTH AFRICA SUPPLY CHAIN MANAGEMENT	2018/1/30	Ground Floor, Block A, West, Clearwater Office Park, Atlas Road, Parkhaven Boksburg Gauteng 1459	ZAR250,000
JUSDA SUPPLY CHAIN MANAGEMENT CORPORATION	2017/7/11	21700 COPLEY DR STE 100 DIAMOND BAR, CA 91765	US\$1,000,000
JUSDA SUPPLY CHAIN MANAGEMENT MEXICO S. DE R.L. DE C.V.	2018/1/11	Blvd. Independencia #1451-3, Parque,, Industrial Intermex Oriente, Ciudad Juarez, Chihuahua C.P. 32599, Mexico	US\$1,500,000
KCT Engineering Co., Ltd.	2007/5/16	Golden Pack zone, Phuong Mao Commune, Que Vo District, Bacninh Province, Vietnam	VND812,610,000,000

Company Name	Date of Establishment	Address	Paid in Capital
Key Master Investments Limited	2015/5/29	Vistra Corporate Services Centre, Wickhams Cay II, Road Town, Tortola, VG1110, British Virgin Islands	US\$1,505,422
Kick2real Holdings Corporation Ltd.	2014/6/26	P.O. Box 31119 Grand Pavilion, Hibiscus Way, 802 West Bay Road, Grand Cayman, KY1-1205 Cayman Islands	US\$1,600,000
Lacamas Life Sciences, Inc.	2016/12/28	5700 NW PACIFIC RIM BLVD, CAMAS, WA, 98607, UNITED STATES	US\$2,779,560
Leap Charm Limited	2014/6/23	Vistra Corporate Services Centre, Wickhams Cay II, Road Town, Tortola, VG1110, British Virgin Islands	US\$3,199,655
LEAPSY INTERNATIONAL LTD	2019/10/16	PO Box 309, Ugland House, Grand Cayman, KY1-1104, Cayman Islands	US\$40,000
LIKOM DE MEXICO S.A DE C.V.	1997/10/9	CALLE BUFALO # 351., Col. PARQUE INDUSTRIAL SALVARCAR, CIUDAD JUAREZ, Chihuahua, CP 32575	MXN5,764,483
Linker, Foerster & Partners Company Ltd	2013/5/23	30 de Castro Street, Wickhams Cay 1, P.O.Box 4519, Road Town, Tortola, British Virgin Islands	US\$30,000
Linksys Cayman, LLC	2018/9/10	PO Box 2681 George Town, Grand Cayman, Cayman Islands KY1-1111	US\$1
Linksys HK Limited	2018/9/21	31/F., Tower Two, Times Square, 1 Matheson Street, Causeway Bay, Hong Kong	US\$0
Linksys Holdings, Inc.	2018/8/6	Cricket Square, Hutchins Drive, PO Box 2681, Grand Cayman, KY1-1111, Cayman Islands	US\$120,000,000
Linksys PTE LTD	2001/9/13	16 Collyer Quay, #11-01, Income At Raffles, Singapore, 049318	US\$23,416,810
Linksys UK Limited	2018/9/11	35 Greate St.Helen's London,UK EC3A 6AP	US\$0
Linksys USA, Inc.	2018/8/22	The Corporation Trust Company, 1209 Orange St. Wilmington, DE 19801	US\$1
Lockfast Finance Limited	1999/6/8	Vistra Corporate Services Centre, Wickhams Cay II, Road Town, Tortola, VG1110, British Virgin Islands	US\$35,404,431
Long Ample Limited	2015/3/23	Vistra Corporate Services Centre, Wickhams Cay II, Road Town, Tortola, VG1110, British Virgin Islands	US\$1
Luckfine Limited	2014/11/20	Vistra Corporate Services Centre, Wickhams Cay II, Road Town, Tortola, VG1110, British Virgin Islands	US\$1
Lucky Court Group Limited	1996/8/8	Vistra Corporate Services Centre, Marlborough & Queen Street, Nassau, New Providence, Bahamas	US\$30,354,880
Lyell International Limited	1997/4/22	Vistra Corporate Services Centre, Wickhams Cay II, Road Town, Tortola, VG1110, British Virgin Islands	US\$139,018,500
Margini Holdings Limited	2007/1/30	Vistra Corporate Services Centre, Wickhams Cay II, Road Town, Tortola, VG1110, British Virgin Islands	US\$275,980,200
Maxwell Holdings Limited	1995/2/28	P.O. Box 31119 Grand Pavilion, Hibiscus Way, 802 West Bay Road, Grand Cayman, KY1-1205 Cayman Islands	US\$14,884,027.41
Mega Star Investments Limited	2007/1/8	Vistra Corporate Services Centre, Ground Floor NPF Building, Beach Road, Apia, Samoa	US\$50,441,265
Mega Well Limited	2011/1/6	Vistra Corporate Services Centre, Ground Floor NPF Building, Beach Road, Apia, Samoa	US\$1

Company Name	Date of Establishment	Address	Paid in Capital
Metro Victory Limited	2011/2/25	Vistra Corporate Services Centre, Ground Floor NPF Building, Beach Road, Apia, Samoa	US\$70,779,922.10
Mexus Solutions Inc.	2011/7/25	8801 Fallbrook Drive Houston, TX 77064	US\$500,000
Mobile Drive Holdings Limited	2008/7/3	Vistra Corporate Services Centre, Wickhams Cay II, Road Town, Tortola, VG1110, British Virgin Islands	US\$43,366,421
MYDAY VIETNAM COMPANY LIMITED	2016/3/18	210 no, N09B2 Dich Vong urban area , Dich Vong ward, Cau Giay district, Ha Noi city, Viet Nam	VND3,665,400,000
New Beyond Maximum Industrial Limited	2013/6/18	Vistra Corporate Services Centre, Ground Floor NPF Building, Beach Road, Apia, Samoa	US\$1
New Cypress Industries Limited	1998/11/25	Vistra Corporate Services Centre, Wickhams Cay II, Road Town, Tortola, VG1110, British Virgin Islands	US\$5,750,000
New Hero Enterprises Limited	2007/12/6	Level 54, Hopewell Centre, 183 Queen's Road East, Hong Kong.	HK\$30,189,447
New Merry Investments Limited	2007/12/21	Vistra Corporate Services Centre, Ground Floor NPF Building, Beach Road, Apia, Samoa	US\$1
New Wealth Industrial Limited	2014/2/7	Level 54, Hopewell Centre, 183 Queen's Road East, Hong Kong.	HK\$348,750,000
New Wing Interconnect Technology (Bac Giang) Co., Limited	2015/1/30	Van Trung Industrial Park, Viet Yen District, Bac Giang Provice, Vietnam.	US\$80,000,000
NJI Development LLC	2018/5/1	1108 56th St Kenosha, WI 53140, United States of America	US\$0
Norwich Limited	2011/6/16	Vistra Corporate Services Centre, Ground Floor NPF Building, Beach Road, Apia, Samoa	US\$55,000,000
Novel Set Limited	2015/2/3	Vistra Corporate Services Centre, Wickhams Cay II, Road Town, Tortola, VG1110, British Virgin Islands	US\$1
NSG Technology Inc.	1995/11/30	1705 Juction court,Suite 200,San Jose,CA 95112 USA	US\$5,000,000
NWE Technology,Inc.	1998/9/17	1688 Richard Avenue Santa Clara, CA 95050 USA	US\$950,000
NWEA LLC	2001/11/21	1688 Richard Avenue Santa Clara, CA 95050 USA	US\$0
NxAI Technology Corporation	2017/6/2	P.O. Box 31119 Grand Pavilion, Hibiscus Way, 802 West Bay Road, Grand Cayman, KY1-1205 Cayman Islands	US\$1
Operate Technology Limited	2000/3/28	Vistra Corporate Services Centre, Wickhams Cay II, Road Town, Tortola, VG1110, British Virgin Islands	US\$1
Oriental Dragon Holdings Limited	1996/11/8	P.O. Box 31119 Grand Pavilion, Hibiscus Way, 802 West Bay Road, Grand Cayman, KY1-1205 Cayman Islands	US\$68,067,075
Outstanding Growth Technology Limited	2000/3/29	Vistra Corporate Services Centre, Wickhams Cay II, Road Town, Tortola, VG1110, British Virgin Islands	US\$1
Pacific Wealth Consultants Limited	1997/4/29	Vistra Corporate Services Centre, Marlborough & Queen Street, Nassau, New Providence, Bahamas	US\$29,265,342
PCE Paragon Solutions (Mexico) S.A de C.V.	2008/1/14	Avenida Del Bosque # 1170. Las Pintas Tlaquepaque Jalisco 45619, Mexico	MXN18,435,950

Company Name	Date of Establishment	Address	Paid in Capital
PCE Paragon Solutions (USA) Inc.	2008/2/11	225 Hillsborough Street, Suite 470, Raleigh, NC 27603	US\$3,500,000
PCE Paragon Solutions Kft.	2007/12/28	2900 Komarom Banki Donatu.1. Hungary	US\$150,196,424
PCE Technology de Juárez S.A. de C.V.	2008/4/15	Blvd. Internacional NO.888, San Jeronimo, Cd. Juarez, Chih. CP. 32505 Mexico	MXN495,503,521.40
PCE Technology Inc.	1999/2/16	2525 Brockton Dr. Austin, TX 78758	US\$10,000
Pioneer Champion Limited	2017/5/23	Vistra Corporate Services Centre, Wickhams Cay II, Road Town, Tortola, VG1110, British Virgin Islands	US\$1,000,001
POLIGHT HOLDING LIMITED	2019/10/25	P.O. Box 31119 Grand Pavilion, Hibiscus Way, 802 West Bay Road, Grand Cayman, KY1-1205 Cayman Islands	US\$43,000,000
Power Chain Investments Limited	2017/1/9	Vistra Corporate Services Centre, Wickhams Cay II, Road Town, Tortola, VG1110, British Virgin Islands	US\$3,999,000
Power Filled Limited	2014/6/6	Vistra Corporate Services Centre, Wickhams Cay II, Road Town, Tortola, VG1110, British Virgin Islands	US\$1
Power-All Networks Limited	2003/7/2	Rm. 540, 5/F, Phase 1 Enterprise Place, Hong Kong Science Park, Tai Po, New Territories, Hong Kong.	HK\$194,935,841
Precision Technology Investments Pte Ltd	1996/6/8	54 Genting Lane #03-05, Ruby Lane Complex Singapore (349562)	SGD124,854
Premier Image Technology (H.K.) Limited	1990/9/14	8/F., Whole Floor, Peninsula Tower, 538 Castle Peak Road, Kowloon	HK\$86,192,389
Prime Rich Holdings Limited	2007/11/28	Level 54, Hopewell Centre, 183 Queen's Road East, Hong Kong.	HK\$3,250,101,105
Profit Excel Group Limited	2006/1/9	Vistra Corporate Services Centre, Ground Floor NPF Building, Beach Road, Apia, Samoa	US\$1
Profit New Limited	2010/11/8	Vistra Corporate Services Centre, Ground Floor NPF Building, Beach Road, Apia, Samoa	US\$1
Proper Charm Limited	2015/9/1	Vistra Corporate Services Centre, Wickhams Cay II, Road Town, Tortola, VG1110, British Virgin Islands	US\$1
Prospect Right Limited	2014/10/3	Vistra Corporate Services Centre, Wickhams Cay II, Road Town, Tortola, VG1110, British Virgin Islands	US\$1
PT SHARP JUSDA LOGISTICS INDONESIA	2018/7/11	Gedung Multivision Tower, Lt. 25, NO. 21,Jl. Kuningan Mulia Lot. 9B,Jakarta Selatan,INDONESIA	US\$200,000
Q-Edge Corporation	2000/5/5	8801 Fallbrook Drive Houston, TX 77064	US\$2,200,000
Qhub Logistics Corporation	2001/4/4	8801 Fallbrook Drive Houston, TX 77064	US\$7,410,000
Radiant Blossom Limited	2014/8/8	Vistra Corporate Services Centre, Wickhams Cay II, Road Town, Tortola, VG1110, British Virgin Islands	US\$1
Retrofit One Limited Partnership	2017/5/4	P.O. Box 31119 Grand Pavilion, Hibiscus Way, 802 West Bay Road, Grand Cayman, KY1-1205 Cayman Islands	US\$8,300,000
Rich Dreams Network Technology Limited	2015/3/24	Vistra Corporate Services Centre, Wickhams Cay II, Road Town, Tortola, VG1110, British Virgin Islands	US\$3,480,001

Company Name	Date of Establishment	Address	Paid in Capital
Rich Excel International Limited	2006/1/3	Vistra Corporate Services Centre, Ground Floor NPF Building, Beach Road, Apia, Samoa	US\$80,000,000
Rich Pacific Holdings Limtied	2007/11/15	Level 54, Hopewell Centre, 183 Queen's Road East, Hong Kong.	HK\$157,196,026
Right On Time Limited	1999/3/18	Vistra Corporate Services Centre, Wickhams Cay II, Road Town, Tortola, VG1110, British Virgin Islands	US\$6,750,000
Rise Soon Investments Limited	1998/10/22	Vistra Corporate Services Centre, Wickhams Cay II, Road Town, Tortola, VG1110, British Virgin Islands	US\$12,000,000
Rising Stars Mobile India Private Limited	2015/5/1	No. 380, Belerica Road, Sri City, Siddam Agraharam Village, Varadaiah Palem Mandal, Chittor, Andhra Pradesh, India, Pin-517541	INR23,809,449,800
Robot Holding Co., Limited	2014/5/2	Level 54, Hopewell Centre, 183 Queen's Road East, Hong Kong.	HK\$131,363,615
Robust Sino Ventures Limited	2014/5/12	P.O. Box 31119 Grand Pavilion, Hibiscus Way, 802 West Bay Road, Grand Cayman, KY1-1205 Cayman Islands	US\$76,000,000
Rocombe Limited	2006/5/10	1 Bartholomew Lane, London, EC2N 2AX	GBP4,100,001
Rosy Ace Limited	2015/1/6	Vistra Corporate Services Centre, Wickhams Cay II, Road Town, Tortola, VG1110, British Virgin Islands	US\$1
Rosy Track Limited	2014/5/8	Vistra Corporate Services Centre, Wickhams Cay II, Road Town, Tortola, VG1110, British Virgin Islands	US\$1
Rotunda International Limited	2002/4/10	Commence Chambers, Road Town, Tortola, British Virgin Islands	US\$2,547,500
S&B Industry, Inc.	1969/7/11	13301 Park Vista Boulevard, Suite 100, Fort Worth, TX 76177, USA	US\$31,817,356
SafeDX s.r.o.	2015/11/24	K Zizkovu 851/4, Vysocany, 190 00 Praha 9, Czech Republic	CZK2,000,000
ScienBiziP Consulting Inc.	2013/4/8	Oleander Way, 802 West Bay Road, P.O. Box 32052, Grand Cayman KY1-1208, Cayman Islands	US\$196,078.44
Scientific-Atlanta de Mexico S. de R. L. de C. V.	2011/10/11	Intermex 1680, Parque Industrial Intermex, Cd. Juarez, Chih. CP. 32690 Mexico	MXN 3,000
Sharp FMSG Life Science Company KY	2016/12/28	Office of Walkers Corporate Limited, Cayman Corporate Centre, 27 Hospital Road, George Town, Grand Cayman KY	US\$7,076,083
Sharp Jusda Logistics (France)	2020/2/13	route de Bollwiller 68360 Soultz haut Rhin	EUR50,000
Sharp Jusda Logistics (Germany) GmbH	2019/9/19	Nagelsweg 33-35,20097 Hamburg Germany	EUR50,000
SHARP JUSDA LOGISTICS (HONG KONG) CO., LIMITED	2018/2/23	ROOM 4521-25,METROPLAZA TOWER 1, 223 HING FONG ROAD,KWAI FONG, NEW TERRITORIES, HONGKONG	HK\$1,000,000
Sharp Jusda Logistics (Netherlands) B.V.	2019/4/12	Bijsterhuizen 2025, 6604 LH Wijchen The Netherland	EUR1,000,000
Sharp Jusda Logistics (Philippine) Corp.	2018/8/31	9/F Filinvest One Building, Northgate Cyberzone, Filinvest City, Alabang-Zapote Road, Alabang,City of Muntinlupa, NCR, FOURTH DISTRICT, Philippines	PHP11,000,000
SHARP JUSDA LOGISTICS (THAILAND) CO., LTD.	2018/1/24	6/10 Pipatanasin Building 19th-20th Floor, Soi Patanasin, Naradhiwas Rajanagarindra Road, Thungmahamek, Sathorn, Bangkok 10120,Thailand	THB35,000,000

Company Name	Date of Establishment	Address	Paid in Capital
Sharp Jusda Logistics Corp.	2016/10/3	1 TakumichōSakai Ward, Sakai, Osaka 590-0908, Japan	JPY160,000,000
SHARP JUSDA LOGISTICS CORPORATION(US)	2019/11/27	211 E. 7TH STREET SUITE 620 AUSTIN, TX 78701	US\$1,000
Sharp Jusda Logistics Holding (Thailand) Co., Ltd.	2019/10/22	6/10 Pipatanasin Building 19th-20th Floor,Soi Patanasin,Naradhiwas Rajanagarindra Road,Thungmahamek,Sathorn,Bangkok Metropolis,Thailand	THB5,100,000
SHARP JUSDA LOGISTICS MALAYSIA SDN. BHD.	2018/1/9	No. 1b, Persiaran Kuala Langat, Section 27, 40400 Shah Alam Selangor Malaysia	US\$780,000
Sharp Jusda Logistics Operation (Thailand) Co., Ltd.	2019/12/19	6/10 Pipatanasin Building 19th-20th Floor,Soi Patanasin,Naradhiwas Rajanagarindra Road,Thungmahamek,Sathorn,Bangkok Metropolis,Thailand	THB10,000,000
Sharp Life Science (EU) Limited	2016/12/29	Edmud Halley Road Oxford Science Park Oxford OX4 4GB, U.K.	GBP27,430,610
ShunSin Technology (Bac Giang, Vietnam) Limited	2020/5/8	Lot H-02, Quang Chau IP, Nenh town, Viet Yen District, Bac Giang Province	US\$40,000,000
ShunSin Technology (Samoa) Corporation Limited	2015/2/5	Vistra Corporate Services Centre, Ground Floor NPF Building, Beach Road, Apia, Samoa	US\$9,510,000
ShunSin Technology Holdings (Hong Kong) Limited	2008/2/15	Suite 1222, 12/F., Leighton Centre, 77 Leighton Road, Causeway Bay, HongKong.	HK\$826,635,627
ShunSin Technology Holdings Limited	2008/1/8	P.O. Box 31119 Grand Pavilion, Hibiscus Way, 802 West Bay Road, Grand Cayman, KY1-1205 Cayman Islands	NT\$1,065,248,000
ShunYun Technology (Ha Noi, Vietnam) Limited	2019/12/26	Lot CN8, Thach That – Quoc Oai Industrial Zone, Phung Xa commune, Thach That district, Hanoi, Vietnam	US\$6,000,000
ShunYun Technology Holdings Limited	2020/7/13	Vistra (Cayman) Limited, P. O. Box 31119 Grand Pavilion, Hibiscus Way, 802 West Bay Road, Grand Cayman, KY1 - 1205 Cayman Islands	US\$230,000
SiCOM China Limited	2002/4/19	Akara Bldg., 24 De Castro Street, Wickhams Cay I, Road Town, Tortola, British Virgin Islands	US\$1
SiCOM Europe Limited	2000/10/26	Akara Bldg., 24 De Castro Street, Wickhams Cay I, Road Town, Tortola, British Virgin Islands	US\$1
Signal Communications Holdings Limited	2000/6/13	P.O. Box 957, Offshore Incorporations Centre, Road Town, Tortola, British Virgin Islands	HK\$15,000,000
Signal Communications Limited	1994/7/5	UNITS 1905-06, 19/F, TINS ENTERPRISES CENTRE, 777 LAI CHI KOK ROAD, KOWLOON, HONG KONG	HK\$1,000
Simply Smart Limited	2011/7/13	Vistra Corporate Services Centre, Ground Floor NPF Building, Beach Road, Apia, Samoa	US\$1
SIO International Wisconsin, Inc.	2017/7/25	901 S. Whitney Way, Madison, WI 53711, United States of America	US\$673,300,000
SJL AUSTRALIA PTY LTD	2020/8/11	2 JULIUS AV NORTH RYDE NSW 2113	US\$0
Skilltop Limited	2008/8/8	Vistra Corporate Services Centre, Ground Floor NPF Building, Beach Road, Apia, Samoa	US\$1
Smart Board Holdings Pte. Ltd.	2017/3/31	54 Genting Lane #03-05, Ruby Lane Complex Singapore (349562)	US\$115,093,463

Company Name	Date of Establishment	Address	Paid in Capital
SMART Technologies (APAC) Inc.	2009/11/30	3636 Research Road NW Calgary, AB T2L 1Y1 CANADA	CAD0
SMART Technologies (EMEA) Inc.	2009/11/16	3636 Research Road NW Calgary, AB T2L 1Y1 CANADA	CAD0
SMART Technologies (France) SAS	2009/1/30	43-47 Avenue de la Grande, Armee, 75116 Paris, France	EUR0
SMART Technologies (GB) Limited	2008/6/30	Scott House, Suite 1, The Concourse Waterloo Station, London, UK, SE1 7LY	GBP0
SMART Technologies (Germany) GmbH	2001/2/7	Gustav-Heinemann-Ufer 72c, D-50968 Koln, Deutschland	EUR0
SMART Technologies (Middle East) FZE	2009/8/3	4th Floor, Jafza View Tower 19, Jebel Ali, Dubai, UAE, PO Box 263017	AED0
SMART Technologies (Seattle) Inc.	2004/5/10	2401 4th Ave, 3rd Floor,Seattle, Washington 98121, United States	US\$537,715
SMART Technologies (Singapore) Private Limited	2009/1/16	36 Robinson Rd, #13-01 City House, Singapore, 068877	SGD0
SMART Technologies Corporation	1995/10/18	1655 North Fort Myer Drive, Suite 900, Arlington, Virginia 22209-3108, United States	US\$919,090
SMART Technologies Inc.	2010/6/8	3636 Research Road NW Calgary, AB T2L 1Y1 CANADA	CAD46,626,663
SMART Technologies India Promotional and Marketing Services Private Limited	2010/12/28	Level 2, Elegance Tower, Jasola District Centre, Old Mathura Road, New Delhi, India, 110025	INR0
SMART Technologies ULC	2007/8/28	3636 Research Road NW Calgary, AB T2L 1Y1 CANADA	CAD24,513,136
Smart Top International Limited	1996/12/19	Vistra Corporate Services Centre, Wickhams Cay II, Road Town, Tortola, VG1110, British Virgin Islands	US\$50,000
Socle Technology (BVI) Ltd.	2010/7/12	Vistra Corporate Services Centre, Wickhams Cay II, Road Town, Tortola, VG1110, British Virgin Islands	US\$1,500,000
Socle Technology (Samoa) Ltd.	2010/7/13	Vistra Corporate Services Centre, Ground Floor NPF Building, Beach Road, Apia, Samoa	US\$1,500,000
Software & Service Limited	2008/3/17	Level 54, Hopewell Centre, 183 Queen's Road East, Hong Kong.	HK\$89,700,000
SP International, Inc.	2014/3/6	13301 Park Vista Boulevard, Suite 100, Fort Worth, TX 76177, USA	US\$9,900,001
Star Vision Precision Limited	2016/3/18	P.O. Box 31119 Grand Pavilion, Hibiscus Way, 802 West Bay Road, Grand Cayman, KY1-1205 Cayman Islands	US\$7,300,606.68
Star Vision Technology Limited	2016/5/23	Level 54, Hopewell Centre, 183 Queen's Road East, Hong Kong.	US\$7,300,606.68
Strength Luck Limited	2015/3/11	Vistra Corporate Services Centre, Wickhams Cay II, Road Town, Tortola, VG1110, British Virgin Islands	US\$4,000,001
Success World Holdings Limited	2003/1/10	8/F., Peninsula Tower, 538 Castle Peak Road, Cheung Sha Wan, Kowloon, Hong Kong	HK\$1,049,044,500
Super Fast Group Limited	2007/2/2	Vistra Corporate Services Centre, Ground Floor NPF Building, Beach Road, Apia, Samoa	US\$6,650,982

Company Name	Date of Establishment	Address	Paid in Capital
Super Wealth Limited	1997/5/7	Vistra Corporate Services Centre, Marlborough & Queen Street, Nassau, New Providence, Bahamas	US\$9,605,000
Sutech Holdings Limited	2003/2/21	Vistra Corporate Services Centre, Wickhams Cay II, Road Town, Tortola, VG1110, British Virgin Islands	US\$4,000,001
Synergy Integration Technology (SAMOA), Inc.	2001/8/13	Vistra Corporate Services Centre, Ground Floor NPF Building, Beach Road, Apia, Samoa	US\$220,000
Talent Sky Holdings Limited	2006/12/6	Vistra Corporate Services Centre, Wickhams Cay II, Road Town, Tortola, VG1110, British Virgin Islands	US\$189,108,559
TeleEye Corporation	2000/9/20	Palm Grove House, P.O. Box 438, Road Town, Tortola, B.V.I.	US\$1
TeleEye Health Care Limited	2015/5/8	Palm Grove House, P.O. Box 438, Road Town, Tortola, B.V.I.	US\$1
Timely Fame Limited	2014/5/8	Vistra Corporate Services Centre, Wickhams Cay II, Road Town, Tortola, VG1110, British Virgin Islands	US\$1
TMJ Technology Co., Ltd.	2013/1/15	P.O. Box 31119 Grand Pavilion, Hibiscus Way, 802 West Bay Road, Grand Cayman, KY1-1205 Cayman Islands	US\$187,108,560
TNS Limited	2015/7/10	Vistra Corporate Services Centre, Wickhams Cay II, Road Town, Tortola, VG1110, British Virgin Islands	US\$19,000,001
TNS Mobile India Private Limited	2016/9/29	Flat No 820 A (8th Floor), Naurang House, 21 Kasturba Gandhi Marg New Delhi-110001, India	INR1,456,631,300
TNS Mobile Oy	2016/1/21	Bertel Jungin aukio 9 02600 Espoo Finland	EUR2,500
Tongrand Limited	1993/1/7	Level 54, Hopewell Centre, 183 Queen's Road East, Hong Kong.	HK\$124,904,000
Top Dynamic Limited	2003/1/3	P.O. Box 31119 Grand Pavilion, Hibiscus Way, 802 West Bay Road, Grand Cayman, KY1-1205 Cayman Islands	US\$11,625,094
TOP STEP ENTERPRISES LIMITED	2007/2/28	Vistra Corporate Services Centre, Ground Floor NPF Building, Beach Road, Apia, Samoa	US\$1
Topford International Limited	2007/11/26	Level 54, Hopewell Centre, 183 Queen's Road East, Hong Kong.	HK\$252,418,237
Topper World Investments Limited	2006/4/3	Vistra Corporate Services Centre, Wickhams Cay II, Road Town, Tortola, VG1110, British Virgin Islands	US\$7,060,000
TradeDX, s.r.o.	2017/3/17	Karlov 245, 284 01 Kutná Hora, Czech Republic	CZK 200,000
Transluck Holding Limited	2003/1/28	Vistra Corporate Services Centre, Ground Floor NPF Building, Beach Road, Apia, Samoa	US\$138,525,951
Tripleheads International Limited	1999/2/18	Vistra Corporate Services Centre, Wickhams Cay II, Road Town, Tortola, VG1110, British Virgin Islands	US\$1
Union Wide Enterprises Limited	2007/10/30	Level 54, Hopewell Centre, 183 Queen's Road East, Hong Kong.	HK\$1,604,070,000
Universal Field International Limited	2006/12/13	Vistra Corporate Services Centre, Wickhams Cay II, Road Town, Tortola, VG1110, British Virgin Islands	US\$1
Ur Materials Co., Ltd.	2014/7/8	P.O. Box 31119 Grand Pavilion, Hibiscus Way, 802 West Bay Road, Grand Cayman, KY1-1205 Cayman Islands	US\$12,000,000

Company Name	Date of Establishment	Address	Paid in Capital
VaultDX s.r.o	2015/8/26	Karlov 245, 284 01 Kutná Hora, Czech Republic	CZK 200,000
View Great Limited	2013/1/18	Vistra Corporate Services Centre, Wickhams Cay II, Road Town, Tortola, VG1110, British Virgin Islands	US\$1
VP Assets Limited	2004/5/3	Vistra Corporate Services Centre, Wickhams Cay II, Road Town, Tortola, VG1110, British Virgin Islands	US\$200
VP Dynamics Labs (Mobile) Limited	2004/4/28	Unit 2406, 24/F., Strand 50, 50 Bonham Strand, Sheung Wan, Hong Kong	HK\$38,000.00
Wcube Co.,Ltd.	2006/12/15	P.O. Box 31119 Grand Pavilion, Hibiscus Way, 802 West Bay Road, Grand Cayman, KY1-1205 Cayman Islands	US\$47,137,716
WELL BUILT HOLDINGS LIMITED	2007/1/3	Vistra Corporate Services Centre, Ground Floor NPF Building, Beach Road, Apia, Samoa	US\$50,441,265
Wexteq Corporation	1997/10/6	Trust Centre 1209 Orange Street,New Castle County,Wilmington Delaware 19801 USA	US\$10,960,134
Wide Ranging Investments Limited	1998/12/28	Vistra Corporate Services Centre, Wickhams Cay II, Road Town, Tortola, VG1110, British Virgin Islands	US\$47,279,648
WIN WORLD ENTERPRISES LIMITED	2012/9/24	Level 54, Hopewell Centre, 183 Queen's Road East, Hong Kong.	HK\$100,000
Wise Excel Limited	2006/4/6	Vistra Corporate Services Centre, Wickhams Cay II, Road Town, Tortola, VG1110, British Virgin Islands	US\$52,602,500
Wonderful Stars Pte. Ltd.	2015/4/21	54 Genting Lane #03-05, Ruby Lane Complex Singapore (349562)	US\$138,499,996
Worthy Ray Limited	2014/12/9	Vistra Corporate Services Centre, Wickhams Cay II, Road Town, Tortola, VG1110, British Virgin Islands	US\$138,475,001
Xingfox Energy (Cayman) Technology Co., Ltd.	2015/11/11	P.O. Box 31119 Grand Pavilion, Hibiscus Way, 802 West Bay Road, Grand Cayman, KY1-1205 Cayman Islands	US\$2,478,185
Yanhorn Industries Limited	1993/7/26	Vistra Corporate Services Centre, Wickhams Cay II, Road Town, Tortola, VG1110, British Virgin Islands	US\$43,787,075
Yick Fung Investments Limited	1997/1/30	Vistra Corporate Services Centre, Wickhams Cay II, Road Town, Tortola, VG1110, British Virgin Islands	US\$10,100,001
Yuzhan Precision Technology Japan Co., Ltd.	2017/5/22	3-ch me-9-5 Shinyokohama, Kohoku Ward, Yokohama, Kanagawa, Japan	JPY10,000,000
Zettmage Technologies Japan Inc.	2020/7/15	222-0033 Kanagawa, Yokohama, Kohoku Ward, Shinyokohama, 2-chōme-2-8	JPY3,000,000
Zone Beyond Limited	2014/10/6	Vistra Corporate Services Centre, Wickhams Cay II, Road Town, Tortola, VG1110, British Virgin Islands	US\$1
Lih Shtun International Investments Limited	2003/1/30	15F., No. 207-1, Sec. 3, Beixin Rd., Xindian Dist., New Taipei City, Taiwan	NT\$86,500,000
Syntrend Lifestyle Co.	2020/12/24	11F., No. 2, Sec. 3, Civic Blvd., Zhongzheng Dist., Taipei City , Taiwan	NT\$35,000,000
SYNTREND CREATIVE PARK CO., LTD.	2010/6/9	No. 2, Section 3, Civic Blvd, Zhongshan DistrictTaipei City, 10491, Taiwan	NT\$2,455,100,000
WWW (JinCheng) Co., Ltd.	2011/6/22	No.1216 Lanhua Rd., Jincheng Economic Development Zone, Shanxi Province, China	US\$0

Company Name	Date of Establishment	Address	Paid in Capital
Triple Win Technology(ShenZhen) Co., Ltd.	2001/2/26	No.2 Donghuan 2nd Rd., 10th Industrial District, Longhua Yousong, Longhua New District, Shenzhen City, Guangdong Province, China	US\$43,000,000
Shanghai Topone Logistics Co., Ltd.	2010/6/4	Room 114, Area A 1F, Building 1, No.408 Xie Wei Rd., Qingpu Dist., Shanghai City, China	RMB19,182,922
WangHui Trading (ShangHai) Co., Ltd.	2010/12/13	Room 102, No. 388, Lianyou Rd, Minhang Dist., Shanghai City, Shanghai City, China	RMB71,000,000
ShangHai KeTaiHuaJie Investment Co., Ltd.	2007/11/12	Room 505 Building 4, No.123, Juli Rd., Shanghai Free Trade Zone, Shanghai City, China.	RMB133,600,000
Shanghai Zhuxuntong Import & Export Co., Ltd.	2019/6/12	Building 18, No. 8, Dongjing Road, Songjiang District, Shanghai City	RMB2,000,000
ShangHai Foxconn Co., Ltd.	2006/1/6	Room 2108, No. 1366, Lujiazuihuan Road, Ziyoumaoyi Testing District, Shanghai, China	RMB430,000,000
Shanghai FU SHEN	2018/9/17	Room 312, Building 1, No.500, Wenji Rd., Songjiang District, Shanghai City, China	RMB11,000,000
Shanghai Fujingtong Business Factoring Ltd.	2013/12/12	No.326 3F, Building 1. No.1287, Shangcheng Rd., China Free Trade Zone, Shanghai City, China	RMB485,000,000
Shanghai Fusharp Sales Co.,Ltd.	2017/10/16	No. 301 Ledong Rd., Songjiang District, Shanghai City, China	RMB 50,000,000
ShangHai Fertile plan International Logistics Co., Ltd.	2007/12/11	Level 1, Building 1, No.1925, Nanle Rd., Songjiang District, Shanghai City, China	RMB 10,000,000
ShangHai PengZhan Investment Co., Ltd.	2008/5/22	Room 307, Building 2, No. 981, Pudong Ave., Shanghai Free Trade Zone, Shanghai City, China	RMB50,000,000
Shanghai Ganxing Logistics Co., Ltd.	2003/8/15	Room A3001, Building 2, No. 598, Guang Hua Rd., Minhang Dist., Shanghai City, China	RMB0
TeleEye Digital Technology (Shenzhen) Co., Ltd.	2002/8/30	Room 313, 3F, Building M-2, Gaoxin Central Area, Maqueling Industrial Zone, Nanshan Dist., Shenzhen City, China.	US\$130,000
ShanXi Yuding Precision Technology Co., Ltd.	2017/5/27	No.1, Longfei St., Taiyuan Tangkuai Park, Shanxi Comprehensive Reform Demonstration Area, China.	RMB2,700,000,000
Shanxi Kaopu Supply Chain Management Co., Ltd.	2018/9/27	50m North of Shui Ma Rd., Mazhuang Village, Yingze Dist., Taiyuan City, Shanxi Province, China	RMB0
Shandong Topone Supply Chain Management Co., Ltd.	2018/11/12	Room 403, Level A3, Jin Hai Commercial Building, No. 299, Shengxi Rd., Wenjia Rd, Shouguang City, ShanDong Province, China.	RMB0
Shandong Wangliu Logistics Co., Ltd.	2015/2/10	No. 18, Haiguan Rd., LiuTing St., Chengyang Dist. Qingdao City, ShanDong Province, China.	RMB5,000,000
Shandong chengshang energy Co., LTD.	2014/10/24	Huoshigou North, In Jing, Tiankeng Village, Shuiquan Town, Shanting District, Zaozhuang City, Shanshandong Province	RMB110,000,000
Foxconn Data Technology Co., Ltd.	2019/12/12	Room 601-602, Building A, 2F-6F, 1F Lobby, Building C, Zhengyuanzhi Smart Building, No. 359 Shuxin Rd., Cangqian Street, Yuhang Dst. Hangzhou City, Zhejiang Province, China.	RMB0
Gong Ye Fu Lian Foshan Zhizaogu Co., Ltd	2020/7/31	Unit 208, Floor 2, No. 12, Fengming Plaza, No. 7, Shugang Road, Guicheng Sub-District, Nanhai District, Foshan City(Shenbao, Zhu Office)	RMB0
HengYang FuTaiHong Precision Industry Co., Ltd.	2019/12/31	Room 101, Changfang, No. 1, Dier Electronic Information Venture Park, No. 2, Changtang Road, Baishazhou Industrial Park, Yanfeng District, Hengyang City, Hunan Province	RMB0

Company Name	Date of Establishment	Address	Paid in Capital
YuanFu (Shenzhen) Technology Co., Ltd.	2018/6/21	201, Building B3, Fushikang Industrial Park, No. 2, Donghuaner Road, Fukang Community, Longhua Sub-District, Longhua District, Shenzhen City	RMB10,000
Inner Mongolia Kaopu Supply Chain Management Co., Ltd.	2019/7/26	No. 1-222, Level 7, E'erduosi Airport Logistics Park, Ejin Horo Banner, Ordos City, Inner Mongolia, China	RMB0
Inner Mongolia xin jing photovoltaic power generation co., Ltd.	2014/9/3	No. 497-1 Nairiyinxire St., Shangdu Township, Zhenglan Banner, Xilingol Leagu, Inner Mongolia, China.	RMB0
Inner Mongolia Topone Logistics Co., Ltd.	2015/5/29	Room 22, Building 2, Government Xihuize Logistic Park, Haoqinying Town, Xincheng District, Hohhot City, Inner Mongolio, China.	RMB0
Tianjin Topone Logistics Co., Ltd.	2019/8/27	Room 3-208-05/06, Tianjin Economic-Technological Development Area, Binhai New Area, Tianjin City, China.	RMB0
TianJin FuNaYuanChuang Technology Co., Ltd.	2011/3/7	No.207 Hainan Rd., Tianjin Economic-Technological Development Area, Binhai District, TianjinCity, China.	US\$27,000,000
TianJin Kaopu Information Technology Co., Ltd.	2019/8/20	Room 3-208-05/06, Tianjin Economic-Technological Development Area, Binhai New Area, Tianjin City, China.	RMB180,000
TNS Mobile (Beijing) Co., Ltd.	2016/9/14	Room 201 2F, No. 18, Tongjizhong Rd., Beijing Economic-Technological Development Area, Beijing City, China.	RMB4,655,000
Taiyuan JUSDA Supply Chain Management Co., Ltd.	2016/12/14	No.208 Tongguan Service Center Building, Taiyuan Wusu Comprehensive Protective Tariff Zone, Shanxi Transformation and Comprehensive Zone, Shanxi Province, China.	RMB1,000,000
TaiYuan Fulian Intelligent Workshop Co., Ltd.	2019/7/8	Building DF5, No.1 Longfei St., , Tangkuai Park, Shanxi Economic Demonstration Area, Taiyuan City, Shanxi Province, China	RMB10,000,000
SMART Technologies (China) Co., Ltd.	2018/5/14	Room 2406, Unit 2401-2413, Floor 24, No. 1018, Changning Road, Changning District, Shanghai City	US\$0
Beijing Topone Logistics Co., Ltd.	2012/4/1	Room 208, Floor 2, Building 1, No. 1, Qianyi Street, Zhenfu, Tianzhu, Shunyi District, Beijing City	RMB5,000,000
Beijing Fusharp Electronic Commerce Ltd.	2010/11/17	Room 203 4F, No.18, Tongjizhong Rd., Beijing Economic-Technological Development Area, Beijing City, China.	RMB5,000,000
BEIJING fuyang New Energy Technology Co., Ltd.	2018/9/4	Room 203 2F, Building 4, No.18, Tongjizhong Rd., Beijing Economic-Technological Development Area, Beijing City, China.	RMB30,000,000
Beijing Yuzhan Intelligent Manufacturing Technology Co., Ltd.	2019/7/8	1F, Building 1, No.18 Tongji Zhong Rd., Beijing Economic-Technological Development Area, Beijing City, China.	RMB0
Beijing Xinlong Shengtong Logistics Co., Ltd.	2012/5/25	No.480, East Area, Mafang District Logistics Center, Pinggu Dist., Beijing City, China.	RMB0
JUSDA INTERNATIONAL LOGISTICS (TAIWAN) CO., LTD.	2012/10/26	6F., No. 65, Sec. 1, Qingfeng Rd., Zhongli Dist., Taoyuan City, Taiwan (R.O.C.)	NT\$21,000,000
FUTURE HARMONY DIGITAL ECONOMY LTD.	2020/1/8	Block B, Floor 17, Longguangehang, Jianxing, No. 258, Songyusheng Plaza, Aomen	МОР0
Zhengyi Special Material (HeNan) Co., Ltd.	2015/11/9	West Wing, Beiyonglong Chemical, Shihua West Rd., Puyang City, Henan Province, China.	US\$10,500,000
First Special Material (Shenzhen) Limited	2015/2/10	311, Floor 3, Rongqun Building, Longguan East Road, Yucui Community, Longhua Sub-District, Longhua District, Shenzhen City	US\$8,000,000

Company Name	Date of Establishment	Address	Paid in Capital
GanSu Fuguangyuan Electronic Technology Co., Ltd	2015/12/11	No.68 Chenjialiang Alley, 100m North of Zhongchuanzhuqu Middle School, Lanzhou New Area, Lanzhou City, Gansu Province, China.	RMB60,000,000
TRANSWORLD COMMUNICATION SYSTEMS INC.	2008/10/2	NO.3, ZHONGSHAN RD., TUCHENG DIST., NEW TAIPEI CITY 236, TAIWAN	NT\$180,000,000
MingYang Real Estate Development (KunShan) Co., Ltd.	1998/4/2	No. 1189, XiaoLin Rd, Yushan Township, Kunshan City, Jiangsu Province, China.	RMB27,330,000
AnPinDa Precision Industrial (HuiZhou) Co., Ltd.	2010/9/29	Huizhou Technology Park, Shiergou Lot, Damencun Group, Xialiao Town Committee, Longxi Town, Boluo County, Huizhou City, Guangdong Province, China.	US\$50,000,000
AnTec Automotive Electric System (KunShan) Co., Ltd.	2002/8/9	No.299 Nansong Rd., Yushan Town, Kunshan City, Jiangsu Province, China.	US\$9,505,000
ANTEC ELECTRIC SYSTEM CO., LTD.	1983/3/3	NO.239, SEC. 1, BEISHEN RD., SHENKENG DIST., NEW TAIPEI CITY 222, TAIWAN	NT\$600,100,000
Chengdu Yipu Logistics Co., Ltd.	2014/8/8	No.333, Hezuo Rd. (West District), Chengdu Hi-tech Industrial Development Zone, Chengdu City, Sichuan Province, China.	RMB1,200,000
Chendu Zhunren Technology Co., Ltd.	2015/1/15	No.1 Huanghe Rd., Xindu St., Chengdu Hi-tech Industrial Development Zone, Chengdu City, Sichuan Province, China.	RMB20,000,000
Chengdu Zhuxuntong Import & Export Co., Ltd.	2019/6/28	No. 301, 3F, Building 58, No.888, Hezuo Rd., Chengdu Hi-tech Industrial Development Zone, Chengdu City, Sichuan Province, China.	RMB2,000,000
CHIVALRY TECHNOLOGY LIMITED	2020/8/18	Floor 19, Zhongtu Building, No. 263, Songyusheng Plaza, Aomen	MOP224,700
Ingrasys Info-Tech Corp.	1999/8/10	9F-913, No.1 Sanfengbeili, Chaoyang District, Beijing City, China.	US\$1,700,000
PULLUX ELECTRONICS LIMITED	2020/8/18	Floor 19, Zhongtu Building, No. 263, Songyusheng Plaza, Aomen	MOP337,100
Xi' an Topone Logistics Co., Ltd.	2014/5/4	Xiaxi Commercial Reserve, Erfuying Village, Fengchan Rd., Moyang District, XiAn City, Shaanxi Province, China.	RMB20,000,000
Foshan Pulida Technology Co., Ltd.	2020/9/10	No. 1, Changhong East Road, Chancheng District, Foshan City	US\$0
Foshan Innolux Logistics Ltd.	2010/3/22	Block D, No.103, Waihuan Rd., Shundegao New District, Rongguijiedaohuakouju Committee, Shunde District, Foshan City, China.	RMB10,000,000
Premier Image Technology (China) Ltd.	1990/4/30	No.32 Changhong East Road, Chancheng District, Foshan City, China.	US\$141,764,036
Foshan Zhizaogu Chanyeshifanjidi Co., Ltd.	2020/9/25	Unit 208, Floor 2, No. 12, Fengming Plaza, No. 7, Shugang Road, Guicheng Sub-District, Nanhai District, Foshan City(Shenbao, Zhu Office)	RMB0
Foshan Zhizaogu Chuangxinzhongxin Co., Ltd	2020/9/28	Unit 208, Floor 2, No. 12, Fengming Plaza, No. 7, Shugang Road, Guicheng Sub-District, Nanhai District, Foshan City(Shenbao, Zhu Office)	RMB0
LinYih International Investments Co., Ltd.	1998/6/16	15F., NO.207-1, SEC. 3, BEIXIN RD., XINDIAN DIST., NEW TAIPEI CITY 23143, TAIWAN	NT\$969,000,000
Honxun Electrical Industry (HangZhou) Co., Ltd.	1999/12/17	No.58 11th Main Street, Hangzhou Economic and Technological Development Area, Hangzhou City, Zhejiang Province, China.	US\$126,800,000

Company Name	Date of Establishment	Address	Paid in Capital
HongYe Precision Components (KunShan) Co., Ltd.	1998/12/18	No.880 Zizhu Rd., Yushan Town, Kunshan City, Jiangsu Province, China.	US\$5,800,000
PEROBOT CO., LTD.	2016/5/9	2F., NO.32, JIHU RD., NEIHU DIST., TAIPEI CITY 11492, TAIWAN	NT\$100,000,000
uniEat Co.,Ltd.	2018/5/9	11F-2, No.25, Chenggong 2 <sup>nd</sup> Rd., Qianzhen District, Kaohsiung City, Taiwan.	NT\$107,000,000
Belkin Trading (Shanghai) Co., Ltd.	2004/5/31	Room 1407B, No. 118 Xinling Rd., China Pilot Free-Trade Zone, Shanghai City, China.	US\$1,140,000
Belkin Electronics (Changzhou) Co., Ltd.	2007/8/29	A1, Wunan Industrial Park, No.18, Xinya Rd., Wujin High-Tech Industrial Development Zone, Changzhou City, Jiangsu Province, China.	US\$1,425,000
Asia Pacific Telecom Co.,Ltd.	2000/5/5	8F, No.32, Jihu Rd., Niehu Dist., Taipei City, Taiwan.	NT\$38,171,963,990
ZETTMAGE SEMICONDUCTOR LIMITED	2020/8/21	Floor 19, Zhongtu Building, No. 263, Songyusheng Plaza, Aomen	MOP561,900
BaiChang Technology Service(Tianjin) CO.LTD.	2016/12/15	No.81, Haitong St., China Tianjin Economic and Technological Development Zone Customs Zhu Exit Jiagongqu, Binhai New District, Tianjin City, China.	RMB265,011,840
EVENWELL DIGITECH INC.	2009/10/9	NO.4, MINSHENG ST., TUCHENG DIST., NEW TAIPEI CITY 236, TAIWAN	NT\$90,000,000
Yueyang Jusda Supply Chain Management Co.,Ltd.	2019/8/27	Room 208, Customs Service Center, International Trade Bonded Logistics Center, Chenglingji Free Trade Zone, Yueyang, China.	RMB0
KUNSHAN FUCHENGKE PRECISION ELECTRONICAL CO.,LTD.	2014/10/31	Room 9, No. 299, Nansong Rd, Yushan Township, Kunshan City, Jiangsu Province, China.	US\$25,000,000
Kunshan Tengyang Intelligent Technology Co.,Ltd	2017/8/1	No. 668, Haunqing Rd, Yushan Township, Kunshan City, Jiangsu Province, China.	US\$0
KunShan XinYang Real Estate Development Co., Ltd.	2009/4/8	No.57, Z26, Beibao Island Villa Area, Yushan Township, Kunshan City, Jiangsu Province, China.	RMB84,000,000
KunMing FuLiTong International Trading Co., Ltd.	2015/8/13	1F, 5F-508, Gaoxin District Comprehensive Free Trade Zone Comprehensive building, No.998 Haiyuan N. Rd., Gaoxin District, Kunming City, Yunan Province, China.	RMB1,000,000
Cens Way Technologies Co., Ltd.	2020/10/27	No. 53, Sec. 4, Zhongyang Rd., Tucheng Dist., New Taipei City, Taiwan (R.O.C.)	NT\$2,000,000
HANGZHOU JUSDA SUPPLY CHAIN MANAGEMENT LIMITED	2015/8/3	Building 4, No. 3, Dongmen, Baoshui District, Zonghe, Qiantang New District, Hangzhou City, Zhejiang Province	RMB1,000,000
Hangzhou Jiangyu Innovation Medical Technology Co., Ltd.	2016/9/19	Room 306, Building 3, No.9 Zhuantang Science & Economy Area, Xihu District, Hangzhou City, Zhejiang Province, China.	RMB13,000,000
Dong Guan Fu Yi Precision Industrial Ltd.	2016/8/31	1F-4F, Building 12, Weifeng Mill Town, No.6 Songshui Rd., Mushan Village, Dalang Town, Dongguan City, Guangdong Province, China.	RMB10,000,000
DongGuan HongSong Precision Components Co., Ltd.	2005/6/15	No.6 Xinyuannan Rd., Tangxia Town, Dongguan City, Guangdong Province, China.	US\$10,000,000
Dongying PV Technology Co. Ltd.	2016/12/14	Room 101, No.166, Dongyingqu South 1st Rd., Dongying City, Shandong Province, China.	RMB19,910,000
Wuhan Topone Logistics Co., Ltd.	2014/5/12	No.3, East GaoQiao 4 <sup>th</sup> Rd, Tainan 1 <sup>st</sup> Rd South, Xihu District, Wuhan City, Hubei Province, China.	RMB5,000,000

Company Name	Date of Establishment	Address	Paid in Capital
Wuhan Jusda Supply Chain Management Limited	2015/6/23	No. 1 Taizhong Ave., Gaoqiao Industrial Park, Wuhan Wujiashan Taishang Investment Area, Dongxihu District, Wuhan City, Hubei Province, China.	RMB10,000,000
Wuhan Zhunxuntong Enterprise Service Co.,Ltd	2019/3/26	1F & 2F, Building C01, MOEBG Phase 1, Foxconn Technology Group Wuhan Science and Technology Park, No.239, Guanggu 2 <sup>nd</sup> Rd, Donghu New Technology Development Zon, WuhanCity, Hubei Province, China.	RMB1,000,000
Wuhan Yuzhan Precision Technology Co., Ltd.	2017/12/26	Building J02, Foxconn Wuhan Technology Park, No.1 Guanggu 2nd Rd., Donghu New Technology Development Zone, Wuhan City, Hubei Province, China.	RMB453,000,000
Henan Zhongyuan RongChuang Fund Management Co., Ltd.	2013/3/6	No. 1328, 13F, Nanyi International Building 2, Zhanxi 2 <sup>nd</sup> Rd, Xinyi Rd East, Zhengzhou Area of China (ZhengDong) Pilot Free Trade Zone, Henan Province, China.	RMB20,000,000
Henan Zhongyuan Financial Leasing Co.Ltd	2013/1/24	4F, Building D12, Changan Rd., East Area Bonded Area, Zhengzhou Aviation Port, ZhengzhouCity, Henan Province, China	RMB64,000,000
Henan Yupin Real Estate Co.,Ltd	2014/10/10	10F, Runfengjinshang Building 2, No.76, Duyanghu Rd., Zhengzhou Aviation Port, Zhengzhou City, Henan Province, China	RMB670,000,000
HeNan FuChi Technology Co., Ltd.	2017/1/18	F11, Baoshui District, Zonghe, East Of Changan Road, Hangkonggang District, Zhengzhou City	RMB60,000,000
HeNan YuZhan Technology Limited	2015/10/23	Level 2 & 3, Building B07-2, Area B, East Consolidated Bonded Area, Zhengzhou Airport Economy Zone, Zhengzhou City, Henan Province, China.	RMB3,450,000,000
FAROBOT INC.	2020/7/30	12F4,12F3, No. 700, Zhongzheng Rd., Zhonghe Dist., New Taipei City , Taiwan (R.O.C.)	NT\$200,000,000
Jin Ji Full Investment Holding Co., Ltd.	2017/9/30	4F., NO.53, SEC. 4, ZHONGYANG RD., TUCHENG DIST., NEW TAIPEI CITY 23675, TAIWAN	NT\$268,000,000
Jin Ji Full Precision Machinery (WuHan) Co.,Ltd	2015/1/28	Building J03, Foxconn Technology Group Wuhan Science and Technology Park, No.1 Guanggu2nd Rd, Wuhan Donghu New Technology Development Zone, Wuhan City, Hubei Province, China.	US\$35,000,000
JIN JI FULL PRECISION MACHINERY (QIN HUANG DAO) CO., LTD	2018/5/29	Factory A15, No.18 Tengfei Rd., Qinhuangdao Economic & Technological Development Zone,Qinhuangdao City, Hebei Province, China.	US\$1,500,000
Changchun ChenTai Technology Co., Ltd.	2014/8/29	Room 201, Hexing Deputy Building, Hexingda Rd., Changchun Helong Economic Development Zone, Changchun City, Jilin Province, China.	RMB16,020,000
Changchun YongTai Technology Co., Ltd.	2014/8/29	Room 202, Hexing Deputy Building, Hexingda Rd., Changchun Helong Economic Development Zone, Changchun City, Jilin Province, China.	US\$1,600,000
Changchun Leiguan Environmental Plastic Products C	2013/10/16	Hexingda Rd., Changchun Helong Economic Development Zone, Changchun City, Jilin Province, China.	US\$5,520,000
QianHai Yuzhan (ShenZhen) consulting Management Co., Ltd.	2017/1/6	Room 201 Building A, No.1 Qianwan 1st Road, Qianhai Shenzhen-Hong Kong Modern Service Industry Cooperation Zone, Shenzhen City, Guangdong Province, China.	RMB0
NANJING HONGFUSHARP PRECISION ELECTRONICS CO., LTD.	2016/12/7	No.318, Yao Xin Ave., Nanjing Economic and Technological Development Zone, Nanjing City, Jiangsu Province, China.	US\$198,700,421
NanNing FuGui Precision Industrial Co., Ltd.	2011/1/12	B Factory Area, Foxconn Technology Group Nanning Science Park, No. 51 Tongle Ave., Nanning City, Guanxi Autonomous Region, China.	RMB650,332,550

Company Name	Date of Establishment	Address	Paid in Capital
NanNing FuTaiHong Precision Industrial Co., Ltd.	2011/1/12	B Factory Area, Foxconn Technology Group Nanning Science Park, No. 51 Tongle Ave., NanningCity, Guanxi Autonomous Region, China.	US\$50,000,000
Smarter Technology (Shenzhen) Co., Ltd.	2016/2/23	49 Gaoxin Area Joint Headquarters Building, No. 63, Xuefu Rd., Binhai Community, Yuehai District, Nanshan District, Shenzhen City, Guangdong Province, China.	RMB10,000,000
Spectacular Co., Ltd.	2020/6/17	11F., No. 32, Jihu Rd., Neihu Dist., Taipei City , Taiwan (R.O.C.)	NT\$100,000,000
SOCLE TECHNOLOGY CORP.	2013/5/14	3F., NO. 1, CHUANGXIN 2ND RD., HSINCHU SCIENCE PARK, HSINCHU CITY 300, TAIWAN	NT\$531,386,000
SOCLE TECHNOLOGY (Shanghai) LTD	2011/1/12	Room 301-30, 3F Building 2, No.38 Debao Rd., Shanghai Free-Trade Zone, Shanghai City, China.	US\$1,500,000
CHONGQING GUANZHUO TECHNOLOGY CO., LTD.	2010/11/26	4F Research Building, Area B Xiyong Software Park, Chongqing City, China.	RMB35,000,000
CHONGQING FERTILE PLAN LOGISTICS CO., LTD.	2009/7/21	Xiyong Comprehensive Bonded Zone, No.1 Dongqu 1st Rd., Shapingba District, Chongqing City,China.	RMB10,000,000
Chongqing Hongteng Technology Co., Ltd.	2014/9/17	22F, No.1 Xijing Ave, Shapingba District, Chongqing City, China.	US\$3,000,000
Chongqing Zhunxuntong Customs Service Co.,Ltd.	2019/4/25	3a-3-08, No. 57-19 DaXueChengZongbao Blvd., Shapingba District, Chongqing City, China.	RMB1,500,000
ChongQing FuGui Electronics Co., Ltd.	2017/4/19	Building 41, No.1 Xijing Ave, Shapingba District, Chongqing City, China.	RMB100,000,000
Chongqing Fuyusheng Electronics Technology Co., Ltd	2016/3/18	3F, No.22 Xiyuan 1st Rd., Shapingba District, Chongqing City, China.	RMB14,300,000
ChongQing Jingmei Precision electronic Co., Ltd.	2014/9/9	Building 16 & 23, No.1 Xijing Ave, Shapingba District, Chongqing City, China.	RMB30,000,000
Jusda Supply Chain Management(Shanghai)Co., Ltd.	2016/8/22	Room 114 Building 3, No. 2469, Tingfeng Highwa, Zhujing Town, Jinshan District, Shanghai City, China.	RMB8,000,000
JUSDA SCM (HUAIAN) CO., Ltd.	2016/11/15	No.168 Fushikang Rd., Huai'an Economic and Technological Development Zone, Huaian City, Jiangsu Province, China.	RMB4,000,000
Jusda Energy Technology (Shanghai) Co., Ltd.	2018/11/20	Room 406 4F, No 237 Gaohe Rd., Pudong New District, Shanghai City, China.	RMB0
Jusda Energy Technology(Zhoushan) Co.,Ltd.	2020/1/6	Room 409-81, Building 4, Gaoxin Industries Park, Zhoushan, Dinghai District, Zhoushan City, Zhejiang Province	RMB0
Jusda Supply Chain Management International Co., Ltd.	2010/10/11	No.888 Hezuo Rd., Gaoxin West District, Chengdu City, Sichuan Provnice, China.	RMB178,973,329
Triple Win Precision Electronics (Jin Cheng) Co., Ltd.	2018/5/28	Factory Building B2, Foxconn Industrial Park Area B, No. 1216 Lanhua Rd., Jincheng Development Zone, Jincheng City, Shanxi Province, China.	RMB60,000,000
Jincheng Foxconn intelligent manufacturing institute Co., Ltd.	2019/10/23	No. 1216 Lanhua Rd., Jincheng Development Zone, Jincheng City, Shanxi Province, China.	RMB51,000,000
Jincheng Futaihua Precision Electronic Co., Ltd.	2015/11/10	Factory Building A2, Foxconn Industrial Park Area B, 1216 Lanhua Rd., Jincheng Development Zone, Jincheng City, Shanxi Province, China.	RMB1,100,000,000
Jinchen Hongren Technology Co. Ltd	2015/1/13	No. 1216 Lanhua Rd., Jincheng Development Zone, Jincheng City, Shanxi Province, China.	RMB183,000,000

Company Name	Date of Establishment	Address	Paid in Capital
Jincheng Hongzhi Nano optical-mechanical-electrical institute Co., Ltd.	2019/10/15	Planned South of ShunAn Rd., (ShuangChuang Park Building 6), East of JinDing Rd., Jincheng Development Zone Jinjiang Industrial Park, Jincheng City, Shanxi Province, China.	RMB400,000
Jincheng HongShuo intelligent technology Co., Ltd.	2019/9/29	Planned South of ShunAn Rd., (Building A14), East of JinDing Rd., Jincheng Development ZoneJinjiang Industrial Park, Jincheng City, Shanxi Province, China.	RMB38,600,000
Taibangjie Supply Chain Management(Shen Zhen) Limited	2014/10/30	Room 206 & 208 2F, Lot B, Gangzhilong Science and Technology Park, Heping E. Rd., Longhua Subdistrict, Longhua New District, Shenzhen City, Guangdong Province, China.	HK\$600,000
System Integration(Hai ning) Electronics Co., Ltd.	2019/6/3	Building D, No. 75-77 ZhiJiang Rd., Haining Hi-tech Technology Industrial Park, JiaXing City, Zhejiang Province, China.	RMB0
Infocus precision industry(shenzhen) Co., Ltd.	1999/1/11	51F United Headquarters Mansion, No.63 Xuefu Rd., Yuehai Residential District, NanshanDistrict, Shenzhen City, Guangdong Province, China.	RMB200,797,664.12
SHUNSIN TECHNOLOGY (ZHONG SHAN) LIMITED	1998/6/19	No.9 Jianye East Rd.,Torch Hi-Tech Development Zone,Zhongshan City,Guangdong Province,China	US\$102,000,000
SHUNYUN TECHNOLOGY (ZHONGSHAN) LIMITED	2020/11/26	Building 11, Zhiyi, No. 9, Jianye East Road, Huoju Development Area, Zhongshan City	US\$0
Talentek Microelectronics (He fei) Limited	2017/6/5	XinZhan Bonded Zone of HeFei,AnHui Province,China	RMB20,000,000
CircuTech Technology Service (ShenZhen) CO.LTD.	2019/7/31	Lot 605, 6F, 11#-6, 11#-4, 8 Levels, Wancheng Comprehensive Warehouse, No.6 Hongmian Rd., Futian Free Trade Zone, Shenzhen City, Guangdong Province, China.	HKD5,000,000
Shanxi Kaopu Logistics Co., Ltd.	2015/2/25	Room 203, Xiaxi Commercial North District, FengChan Rd., FengDongXinCheng, XiAn City, Shaanxi Province, China.	RMB10,000,000
Amworld Microsystems (ShangHai) Ltd.	2007/9/17	Lot 111-68C, Songjiang Industrial Area, Songjiang District, Shanghai City, China.	RMB120,340,000
Ambit Microsystems (ShangHai) Ltd.	2003/5/22	No. 1925 Nanle Rd., Songjiang Export Processing Zone, Songjiang District, Shanghai City, China.	RMB587,988,947
Ambit Microsystems (JiaShan) Ltd.	2015/8/7	Room 101 6F, No.258 Nanyuan Rd., Xitang Town, Jiashan County, Zhejiang Province, China.	RMB6,000,000
AMBIT MICROSYSTEMS CORP.	2016/2/26	3F., NO.32, JIHU RD., NEIHU DIST., TAIPEI CITY 11492, TAIWAN	NT\$100,000
JiZhun Precision Industrial (HuiZhou) Co., Ltd.	2006/9/11	12th Group Section, Xialiao Village Committee Damen Village, Boluo County, Huizhou City, Guangdong Province, China.	RMB653,484,766
Ji Zhi Precision Technology(Shen Zhen)Co., Ltd.	2018/5/11	101, Foxconn H5 Factory, No.523 Xuegang N. Rd., Fukang Community, Longhua Sub-district, Shenzhen City, Guangdong Province, China.	US\$15,000,000
KangZhun Electronic Technology (KunShan) Co., Ltd.	1998/7/9	No.880 Zizhu Rd., No.880 Zizhu Rd., Kunshan Economic and Technological Development Zone, Kunshan City, Jiangsu Province, China.	US\$251,100,000
GENCONN BIOTECH CO., LTD.	2017/2/14	15F., NO.207-5, SEC. 3, BEIXIN RD., XINDIAN DIST., NEW TAIPEI CITY 23143, TAIWAN	NT\$40,000,000
CONING TECHNOLOGY LIMITED COMPANY	2016/5/26	NO.15, GONGYEQU 7TH RD., XITUN DIST., TAICHUNG CITY 40755, TAIWAN	NT\$295,000,000
HEALTHCONN CORP.	2009/1/10	5F., NO.54, SEC. 1, ZHONGXIAO E. RD., ZHONGZHENG DIST., TAIPEI CITY 10049, TAIWAN	NT\$455,453,830

Company Name	Date of Establishment	Address	Paid in Capital
GLOBAL IT SERVICES CO. LTD.	2008/6/19	3F., NO.3-2, ZHONGSHAN RD., TUCHENG DIST., NEW TAIPEI CITY 23680, TAIWAN	NT\$20,000,000
JieDaShi Software (ShenZhen) Co., Ltd.	2008/6/20	Area A 3F Mold Factory, Foxconn Technology Group Longhua Science Park Sector D1, No.2 Donghuan 2nd Rd, Longhua Sub-district, Shenzhen City, Guangdong Province, China.	US\$11,500,000
HuaiAn MingYang Real Estate Development Co., Ltd.	2007/4/28	No. 6, Xiamen Rd., Huai'an Economic and Technological Development Zone, Huaian City, Jiangsu Province, China.	RMB70,000,000
HuaiAn FuLiTong Trading Co., Ltd.	2007/7/12	Building E6, No.168 Fushikang Rd., Huai'an Economic and Technological Development Zone, Huaian City, Jiangsu Province, China.	RMB30,000,000
HUAIAN FuYang Soleros Technology Co., Ltd.	2017/11/2	Room 1009 Building E6, No.168 Fushikang Rd., Huai'an Economic and Technological Development Zone, Huaian City, Jiangsu Province, China.	RMB37,000,000
Huaian Hongyu Electronic Technology Co., Ltd.	2010/9/25	Building 1, No.,105 Shenzhen E. Rd., Huai'an Economic and Technological Development Zone, Huaian City, Jiangsu Province, China.	RMB10,000,000
SHENZHEN HOCHICHUANG TECHNOLOGY CO., LTD.	2018/4/3	24B, Floor 24, Block A, Zhongzhi Times Plaza, No. 8, Donghuaner Road, Fukang Community, Longhua Sub-District, Longhua District, Shenzhen City	RMB3,000,000
Shenzhen eLux Display Co., Ltd.	2017/4/21	Foxconn Industrial Park Sector A, No.2 Donghuan 2nd Rd., Fukang Community, LonghuaSubdistrict, Shenzhen City, Guangdong Province, China.	RMB0
Shenzhen Topone Logistics Co., Ltd.	2013/2/1	802, No. 15, 1 <sup>st</sup> Alley, Cuigang District 1, Fuwei Community, Fuyong Subdistrict, Bao'an Dist., Shenzhen City, Guangdong Province, China.	RMB5,000,000
Shenzhen KCT Technology Co., Ltd.	2017/1/17	Room A, 2F, Building B, Foxconn Industrial Park Sector A, No.2 Donghuan 2nd Rd., Fukang Community, Longhua Subdistrict, Shenzhen City, Guangdong Province, China.	RMB5,000,000
Jin Ji Tiger Investment Holding Co., Ltd.	2014/8/29	Mezzanine A, Factory Building B, Foxconn Industrial Park Sector C, No.2 Donghuan 2nd Rd.,Fukang Community, Longhua Subdistrict, Shenzhen City, Guangdong Province, China.	RMB127,200,000
QIANHAI JUSDA SUPPLY CHAIN MANAGEMENT LIMITED	2015/10/21	Room 201, Building A, No. 1 Qianwan 1 <sup>st</sup> Rd, 1 Qianwan 1st Road, Qianhai Shenzhen-Hong Kong Modern Service Industry Cooperation Zone, Shenzhen City, Guangdong Province, China.	RMB5,000,000
Shenzhen Zhunxuntong technology Co., Ltd.	2018/8/17	3F Foxconn Industrial Park Building D13, No.2 Donghuan 2nd Rd., Fukang Community, Longhua Subdistrict, Shenzhen City, Guangdong Province, China.	RMB10,000,000
Shenzhen Foxconn Advanced Manufacturing Capacity Training University	2000/8/19	No.2 Donghuan 2nd Rd., Yousong 10th Industrial Zone, Longhua Town, Baoan District, Shenzhen City, Guangdong Province, China.	RMB730,000
ShenZhen Fuhongxun Technology Co., Ltd.	2017/3/30	Room B 2F, Building B, East of Donghuan 2nd Rd., Longhua Subdistrict, Shenzhen City, Guangdong Province, China.	RMB160,000,000
SHENZHEN FORTUNE FINTECH CO., LTD	2016/11/24	Room 201 Building A, No.1 Qianwan 1st Rd., Qianhai Shenzhen-Hong Kong Modern ServiceIndustry Cooperation Zone	RMB4,000,100
ShenZhen FerTile Plan international Logistics Co., Ltd.	2006/10/25	1F and Mezzanine Building 1, Century Display Technology Park, Minqing Rd. (N), Longhua Subdistrict, Baoan District, Shenzhen City, Guangdong Province, China.	RMB110,000,000

Company Name	Date of Establishment	Address	Paid in Capital
Shen Zhen Fu Neng new energy technology Co., Ltd.	2013/1/31	Area A 2F Mold Factory, Foxconn Technology Group Longhua Science Park Sector D1, No.2 Donghuan 2nd Rd, Longhua Sub-district, Shenzhen City, Guangdong Province, China.	RMB30,000,000
ShenZhen Fulianwang Internet Of Things Intelligent Home Furnishing Co., Ltd	2017/5/5	Floor 4, Building D12, Fushikang Industrial Park, No. 2, Donghuaner Road, Fukang Community, Longhua Sub-District, Longhua District, Shenzhen City	RMB2,000,000,000
ShenZhen Fulianwang Technology Co., Ltd.	2009/11/27	2F (Northeast Wing) Building B, Foxconn Technology Group Longhua Science Park, No.2 Donghuan 2nd Rd, Longhua Sub-district, Shenzhen City, Guangdong Province, China.	RMB10,000,000
Shenzhen Fu Rong Inclusive Finance Co., Ltd.	2017/1/13	2F (Southeast Wing) Building B, Foxconn Technology Group Longhua Science Park, No.2 Donghuan 2nd Rd, Longhua Sub-district, Shenzhen City, Guangdong Province, China.	RMB0
Shenzhen Fu Lian Ling Yun Guang Technology Co., Ltd	2020/9/1	Floor 2, Floor A1, Changfang, Jielichang District, Babai Industrial Park, Shequdier Industry District, Baihua, Guangming Sub-District, Guangming District, Shenzhen City	RMB0
ShenZhen FuHongJie Technology Service Co., Ltd.	2006/8/28	Warehouses 6F 601-605, 506-510, 5F 501-502, 2F 201-206, Wancheng Comprehensive Warehouse, No 1#-10#, Level 2, Wancheng Comprehensive Warehouses, No.6 Hongmian Drive, Futian Free Trade Zone, Fubao Subdistrict, Shenzhen City, Guangdong Province, China.	RMB8,000,000
Shenzhen Dengmao Science And Technology Company	2014/7/7	West Wing 2F, No.3 Guanbao Rd., Shangkeng Community, Guanhu Office, Guanlan New District, Longhua Sub-district, Shenzhen City, Guangdong Province, China.	RMB0
Shenzhen Next Generation Communications Limited	2017/12/29	Floor 51, United Headquarters Building, Gaoxin District, No. 63, Gaoxin Nanshi Road, Binhai Community, Yuehai Sub-District, Nanshan District, Shenzhen City	RMB30,000,000
Shenzhenshi Yuzhan Precision Technology Co., Ltd.	2016/3/28	1F Building C04 / 3F-4F Building C08 / 2F Building C07 / 4F Building C09, Foxconn Technology Group Hongguan Science Park Sector B Building 5, Dasan Community, Guanlan Residential District, Longhua Sub-district, Shenzhen City, Guangdong Province, China.	RMB1,550,000,000
Shenzhen Hyper Power Information Technology Co., Ltd.	2018/4/27	Room 201 Building A, No.1 Qianwan 1st Road, Qianhai Shenzhen-Hong Kong Modern Service Industry Cooperation Zone, Shenzhen City, Guangdong Province, China.	RMB5,000,000
SMART SHELL office (Shenzhen) co., ltd	2018/4/20	Room 201, Building A, No. 1, Qianwanyi Road, Shengang Cooperative District, Qianhai, Shenzhen City	RMB0
Shen Zhen Hong Zhao Da Technology Services Co., Ltd.	2015/5/4	Warehouses 5F 503-505, 4F 401-402, 3F 306-310, 2F 207-210, Wancheng Comprehensive Warehouse, No 1#-10#, Level 2, Wancheng Comprehensive Warehouses, No.6 Hongmian Drive, Futian Free Trade Zone, Fubao Subdistrict, Shenzhen City, Guangdong Province, China.	RMB10,000,000
Hongfei Precision Technology (shenzhen) Co., Ltd.	2017/10/13	A District, Jiaceng, Building 1, Changfang, F8C District, Kejiyuan, Fushikang, Erhao, Donghuaner Road, Longhua Sub-District, Longhua District, Shenzhen City	RMB66,000,000
Yantian Jusda Supply Chain Management Co., Ltd.	2016/5/9	Floor 1, Building A, Xiandaiwuliu Center, Beipian District, Baoshui District, Zonghe, Yantian, No. 15, Mingzhu Road, Yantian District, Shenzhen City	RMB2,000,000
Leapsy Inc.	2017/8/2	101, No. 2, Kehui Road, Kejiyuan Community, Yuehai Sub-District, Nanshan District, Shenzhen City	RMB0

Company Name	Date of Establishment	Address	Paid in Capital
SHENZHEN HEALTHCONN HEALTH TECHNOLOGY CORP.	2015/8/27	Floor 3, Building C12, Fushikang Industrial Park, No. 2, Donghuaner Road, Fukang Community, Longhua Sub-District, Longhua District, Shenzhen City	RMB2,000,000
Shenzhen Fugui Precision Industrial Co., Ltd.	2017/5/11	Floor 4, Disi, Floor 3, Disan, Floor 2, Dier, Floor 1, Diyi, Building 1, Changfang, F8D District, Fushikang Technology Industrial Park, East Of Minqing Road, Longhua Sub-District, Longhua District, Shenzhen City	RMB140,000,000
ShenZhen FuTaiHong Precision Industrial Co., Ltd	2002/6/25	2F, Building 3, Foxconn Technology Group Longhua Science Park Sector K1, No.2 Donghuan 2nd Rd, Longhua Sub-district, Shenzhen City, Guangdong Province, China.	US\$184,720,000
Shenzhen Fu Lian Intelligent Manufacturing Industry Innovation Center Co., Ltd.	2018/9/30	Floor 2, Building B3, Fushikang Industrial Park, No. 2, Donghuaner Road, Fukang Community, Longhua Sub-District, Longhua District, Shenzhen City	RMB60,000,000
FuGion Material Technology (ShenZhen) Limited	2007/5/22	Shubiankeng Industrial Area, Bantantou Community, Songgang Residential District, BaoanDistrict, Shenzhen City, Guangdong Province, China.	US\$12,500,000
Shenzhen Zhanggongzhi Technology Services Co., Ltd	2018/8/22	27-1, No.27-28, Xingong Village, Sanlian Residential District, Longhua Sub-district, Shenzhen City, Guangdong Province, China.	RMB6,570,000
Shenzhen Foxconn Industrial Internet Consulting Co., Ltd.	2019/10/9	Level 2, Building B3, Foxconn Industrial Park, No.2 Donghuan 2nd Rd., Fukang Community, Longhua Subdistrict, Shenzhen City, Guangdong Province, China.	RMB50,000,000
SHENZHEN JINGJIANG YUNCHUANG TECHNOLOGY CO., LTD	2018/1/10	2F B Area, 1F B Area and Mezzanine B Area, Building 14-B08, Foxconn Industrial Park Sector BFactories, Guanlan Residential District, Dashan Community, Longhua Subdistrict, Shenzhen City, Guangdong Province, China. 1F Mezzanine A, Foxconn Industrial Park Sector D1, No.2 Donghuan 2nd Rd., Fukang Community, Longhua Subdistrict, Shenzhen City, Guangdong Province, China.	RMB80,000,000
Shenzhen Jingji Precision Machinery Trade Co., Ltd	2015/5/22	Area A, Building B Mezzanine, Foxconn Technology Group Longhua Science Park Sector C, No.2Donghuan 2nd Rd, Longhua Sub-district, Shenzhen City, Guangdong Province, China.	RMB0
Shenzhen Hongyu Network Co., Ltd.	2018/7/12	Room 201, Building A, No.1 Qianwan 1st Road, Qianhai Shenzhen-Hong Kong Modern Service Industry Cooperation Zone, Shenzhen City, Guangdong Province, China.	RMB521,114.16
Shenzhen Hongzhi yun chuang Technology Co., Ltd	2015/7/20	101, 201, 1F Mezzanine, Building B3, Foxconn Technology Group Longhua Science Park Sector C, No.2 Donghuan 2nd Rd, Longhua Sub-district, Shenzhen City, Guangdong Province, China.	US\$15,000,000
System Integration Electronics (HangZhou) Co., Ltd	2005/11/28	Factory B5, Lot M14-11-5, Hangzhou Economic and Technological Development Area, HangzhouCity, Zhejiang Province, China.	RMB191,817,500
Innovative & Intelligent Factory Accelerator (Shenzhen) Co., Ltd	2017/9/20	48 Gaoxin Area Joint Headquarters Building, No. 63, Xuefu Rd., Binhai Community, Yuehai District, Nanshan District, Shenzhen City, Guangdong Province, China.	RMB5,000,000
FORTUNE PRECISION OPTICS CO., LTD.	2011/6/17	4F., NO.53, SEC. 4, ZHONGYANG RD., TUCHENG DIST., NEW TAIPEI CITY 23675, TAIWAN	NT\$1,000,000
Foxconn (KunShan) Computer Connector Co., Ltd.	1993/1/20	No.999 Beimen Rd., Kunshan Economic and Technological Development Zone, Kunshan Shi, Jiangsu Province, China.	US\$44,600,000
Foxconn (NanJing) Software Co., Ltd.	2007/8/1	3FA199 No.1 Tianpu Rd., Pukou Economic Development Zone, Nanjing City, Jiangsu Province,China.	US\$32,000,000

Company Name	Date of Establishment	Address	Paid in Capital
Foxconn Shenyang Precision industry Co., Ltd.	2007/1/17	No.38 Tannan E. Rd., Hunnan District, Shenyang City, Liaoning Province, China.	RMB374,833,830
Foxconn Industrial Internet Co., Ltd.	2015/3/6	2F, Building C1, Foxconn Technology Group Longhua Science Park, No.2 Donghuan 2nd Rd,Longhua Sub-district, Shenzhen City, Guangdong Province, China.	RMB19,872,102,690
Foxconn Electrical Industry Development (Kunshan) Co.,Ltd.	1995/11/29	No.889 Fushikang Rd., Yushan Town, Kunshan City, Jiangsu Province, China.	US\$124,000,000
Foxconn Precision Components (ShenZhen) Co., Ltd.	1993/6/23	2nd Industrial Zone, Huangtiancao Park, Xixiang Town, Baoan District, Shenzhen City, Guangdong Province, China.	US\$60,840,000
Foxconn Precision Electronics (TaiYuan) Co., Ltd.	2006/8/30	No.1 Longfei Rd., Tanghuai Park, Shanxi Transformation and Comprehensive Zone, Shanxi Province, China.	US\$473,500,000
Foxconn Precision Electronics (YanTai) Co., Ltd.	2006/6/20	District A-7, Yantai Economic and Technological Development Zone, Yantai City, Shandong Province, China.	US\$164,000,000
Fuyou Wande Trading Limited Company	2012/12/20	Foxconn Technology Park, No.1 Guanggu 2nd Rd., Wuhan Donghu New Technology DevelopmentZone, Wuhan City, Hubei Province, China.	RMB10,000,000
FOCAL TECH CO., LTD.	2017/7/12	NO.4, MINSHENG ST., TUCHENG DIST., NEW TAIPEI CITY 23679, TAIWAN	NT\$91,600,000
FuHong Precision Components (ShenZhen) Co., Ltd.	1995/11/16	2F-B / 1F-B, Foxconn Baoyuan Industrial Park Sector A, Longhua Subdistrict, Shenzhen City, Guangdong Province, China.	US\$11,500,000
Fu Jia Zhichuang(Shenzhen) Technology Co.,Ltd.	2019/4/25	50F, High Technology United Building, No.63, Gaoxin 10 <sup>th</sup> Rd., Shenzhen Nanshan Yuehai Subdistrict, Shenzhen City, Guangdong Province, China.	RMB10,000,000
Fu MinG Tuo property management (ShenZhen) Ltd.	1999/1/27	Building 4, Foxconn Century Palace, No.111, Heping Rd., Longhua Subdistrict, Longhua Dist., Shenzhen City, Guangdong Province, China.	RMB21,369,000
XIX INC.	2014/11/5	9F, No.32, Jihu Road, Neihu Dist., Taipei City, Taiwan.	NT\$32,283,332
Fujintong Financial Information Service(Shanghai) Co., Ltd	2014/6/6	Room 601 6F, No.26 Jiafeng Rd., Shanghai Free-Trade Zone, Pudong New District, Shanghai City,China.	RMB10,000,000
FuJin Precision Industrial (ShenZhen) Co., Ltd.	1995/12/20	10th Industrial Area, Haundong 2nd Rd (N), Longhua Sub-district, Shenzhen City, Guangdong Province, China.	US\$52,450,000
Fu Jin Ji Network Science-Technology (Henan) Co., Ltd.	2013/5/20	Room 101 1F, No. 11 / No.25 Sigang Liandong Avenue (E), Zhengzhou Airport Economy Zone, Zhengzhou City, Henan Province, China.	RMB100,000,000
FU JIN JI NETWORK TECHNOLOGY CO., LTD.	2014/12/26	10F., NO.32, JIHU RD., NEIHU DIST., TAIPEI CITY 11492, TAIWAN	NT\$31,092,760
Fuyu Energy Technology (Kunshan) Co., Ltd.	2007/3/8	No.299, Nansong Rd., Yushan Town, Kunshan City, Jiangsu Province, China.	US\$20,000,000
Fuyu (Funing) Energy Technology Co., Ltd.	2012/7/11	No.168 Fushikang Ave., Foxconn Industrial Park, Funing County, Yancheng City, JiangsuProvince, China.	US\$55,000,000
Fuyu properties (Shanghai) Co., Ltd	2001/5/15	(Apart from Rooms 102, 203) No.388 Lianyou Rd., Minhang District, Shanghai City, China.	US\$278,000,000
BREAKTIME INC.	2016/12/12	5F., No. 287, Sec. 3, Nanjing E. Rd., Songshan Dist., Taipei City, Taiwan (R.O.C.)	NT\$56,686,670

Company Name	Date of Establishment	Address	Paid in Capital
FuZhun Precision Tooling (HuaiAn) Co., Ltd.	2006/12/6	No.168 Fushikang Rd., Huai'an Economic and Technological Development Zone, Huaian City, Jiangsu Province, China.	US\$99,200,000
FUZHUN PRECISION TOOLING (JIASHAN) CO.,LTD	2016/5/6	No. 599, Datang Rd., Xitang Town, Jiashan County, Jiaxing City, Zhejiang Province, China.	US\$70,000,000
FuJin Precision Industrial (JinCheng) Co., Ltd.	1999/2/4	Jincheng Local Taxation Bureau Economic and Technological Development Zone, JinchengCity, Shangxi Province, China.	US\$667,000,000
FuTaiJing Precision Electronics (BeiJing) Co., Ltd	2006/11/10	No.9 Jingxiu Street, Beijing Economic-Technological Development Area, Beijing City China.	US\$75,000,000
Futaijing Precision Electronics Yantai Co., Ltd.	2012/7/20	No.50 Beijingzhong Rd., Yantai Economic and Technological Development Zone, Yantai City, Shandong Province, China.	US\$20,000,000
FuTaiKang Electronics Development (YanTai) Ltd.	2007/6/7	No.8 Jiaxing Rd., Yantai Economic and Technological Development Zone, Yantai City, Shandong Province, China.	US\$60,000,000
FuTaiKang Precision Components (ShenZhen) Co., Ltd	1999/2/2	101 Building D10, Foxconn Technology Group Longhua Science Park, No.2 Donghuan 2nd Rd, Longhua Sub-district, Shenzhen City, Guangdong Province, China.	US\$5,750,000
Futaijie Technology Development (Shenzhen) Co., Ltd.	1999/1/28	No.2 Donghuan 2nd Rd., 10th Industrial District, Longhua Yousong, Longhua New District, Shenzhen City, Guangdong Province, China	US\$12,000,000
FuTaiHua Industrial (ShenZhen) Limited	2007/3/14	Building 4/6/7/13 (I Section), Foxconn Guanlan Technology Park Sector B, Guanlan Residential District, Longhua Subdistrict, Shenzhen City, China.	US\$370,000,000
FuTaiHua Precision Electronics (ChengDu) Co., Ltd.	2010/7/16	Hezuo Rd., Gaoxin West District, Chengdu City, Sichuan Province, China.	US\$52,000,000
FuTaiHua Precision Electronics (ZhengZhou) Co., Ltd.	2010/7/5	No.7 Standard Factory, Henan Zhengzhou Export Processing Zone, 9th Street, Zhengzhou Economic and Technological Development Zone, Zhengzhou City, Henan Province, China.	RMB2,247,168,040
Futaihua Precision Electronic (Jiyuan) Co., Ltd.	2012/4/13	Huling Industry Centralization Area, Jiyuan City, Henan Province, China.	RMB6,018,887,500
FuNeng New Energy Technology (Nanyang) Co., Ltd.	2012/6/20	No.6 Longsheng Ave., Nanyang City, Henan Province, China.	US\$35,000,000
FLNET CO., LTD.	2014/11/18	2F., NO.32, JIHU RD., NEIHU DIST., TAIPEI CITY 11492, TAIWAN	NT\$270,000,000
FuDing Precision Components (ShenZhen) Co., Ltd.	1995/12/7	1F, 2F, Area A Building A2 / A3, Factory 4 / 5, Baoyuan Science and Technology Park Sector B, Guangguang Rd (S), Dashui District, Guanlan Residential District, Longhua Sub-district, Shenzhen City, Guangdong Province, China.	US\$48,000,000
FIH (TIANJIN) PRECISION INDUSTRY CO., LTD.	2005/6/8	No.207 Hainan Rd., Tianjin Economic-Technological Development Area, Binhai District, Tianjin City, China.	US\$52,800,000
FIH (NANJING) COMMUNICATION CO.,LTD.	2007/5/28	Block B, Yihua Center, No. 50, Andemen Avenue, Yuhuatai District, Nanjing City	US\$17,500,000
Fih (Nanjing) Intelligent Technology Co., Ltd.	2018/10/10	Lot B, Yihua Huadong R&D Operation Center, No. 50, Andemen Street, Huatai District, Nanjing City, Jiangsu Province, China.	US\$5,000,000
FIH CO., LTD.	2004/2/25	NO.4, MINSHENG ST., TUCHENG DIST., NEW TAIPEI CITY 236, TAIWAN	NT\$200,000,000

Company Name	Date of Establishment	Address	Paid in Capital
Fuzhikang Precision Components (BeiJing) Co., Ltd.	2001/3/13	No. 18, Tongjizhong Rd., Beijing Economic-Technological Development Area, Beijing City,China.	US\$68,800,000
Fuzhikang Precision Electronics (LangFang) Co., Ltd.	2007/2/16	No. 18, Furao Road, Longhe New & Hi-Tech Industry Development Area, Anci District, Langfang City, Hebei Province	US\$475,500,000
Mobile Drive Technology Co., Ltd.	2019/6/24	No. 4, Minsheng Street, Tucheng DistrictNew Taipei City, 236, Taiwan.	NT\$500,000,000
Foxconn Intelligent Manufacturing (Fujian) Digital Technology Co., Ltd.	2019/12/9	10F, 11F, No. 190, Pandun Rd., Cangshan Dist., Fuzhou City, Fujian Province, China.	RMB0
Fuxiang Private equity investment fund joint venture	2014/11/13	Room 733 7F, No 26 Jiafeng Rd.,Shanghai Free-Trade Zone, Shanghai City, China.	RMB300,000,000
FuXiang Precision Industrial (KunShan) Co., Ltd.	2004/7/22	No.299, Nansong Rd., Yushan Town, Kunshan City, Jiangsu Province, China.	US\$150,000,000
FuHuaJie Industrial (ShenZhen) Limited	2007/3/14	3F Building 2, Foxconn Technology Group Longhua Science Park Section F8a, No.2 Donghuan2nd Rd, Longhua Sub-district, Shenzhen City, Guangdong Province, China.	US\$115,000,000
FU HUAKE PRECISION INDUSTRY (SHENZHEN) CO. LTD.	2014/10/24	3F Building 1, Foxconn Technology Group Longhua Science Park Section F8a, No.2 Donghuan 2nd Rd, Longhua Sub-district, Shenzhen City, Guangdong Province, China.	RMB82,365,500
FuhuaKe Precision Industry (GuiZhou) Co., Ltd.	2015/12/29	Foxconn Technology Group, Qianzhong Road Electronic Information Industry Park, Gui-An New District, Guizhou Province, China.	US\$30,000,000
FUGUIKANG PRECISION ELECTRONS (GUIZHOU) CO., LTD.	2014/3/14	Qianzhong Road Electronic Information Industry Park, Gui-An New District, Guizhou Province, China.	US\$20,000,000
FuYang Soleros Technology(NANAYNG) CO., LTD	2015/9/7	No.10 Yulongyuan, Photoelectric Industry Cluster, Nanyang City, Henan Province, China.	US\$173,949,711
Fu Ji Yun(Shenzhen) Technology Co.,Ltd.	2019/5/10	50F, High Technology United Headquarters Building, No. 63, Xinnan 10 <sup>th</sup> Rd., Binhai Community, Yuehai Residential District, Nanshan Dist., Shenzhen City, Guangdong Province, China.	RMB1,000,000
FUMENG ELECTRONICAL TECHNOLOGY (HEZE) CO., LTD	2014/12/23	No. 5158 Changjiang E. Rd., Heze Economic Development Zone, Heze City, Shandong Province, China.	US\$0
Fu Sheng Optoelectronics Technology(Kunshan) Co., Ltd	2017/8/11	No.199 Fushikang Rd., Yushan Town, Kunshan City, Jiangsu Province, China.	US\$20,000,000
FuDing Electronic Technology (JiaShan) Co., Ltd.	2006/12/25	No.99 Fuxing Ave., Xitang Town, Jiashan County, Zhejiang Province, China.	US\$365,000,000
FuDing Precision Industrial (ZhengZhou) Co., Ltd.	2010/9/2	No.4401 Shangdu Rd., Baisha Town, Zhengzhou City, Henan Province, China.	US\$40,000,000
Rich Dreams Network Technology (Hangzhou) Limited	2017/6/21	Room 243, Building 3. No.16 Zhuantang Technology Economy Area, Xihu District, HangzhouCity, Zhejiang Province, China.	RMB1,200,000
KICK2REAL CO., LTD.	2014/4/28	4F., NO.53, SEC. 4, ZHONGYANG RD., TUCHENG DIST., NEW TAIPEI CITY 23675, TAIWAN	NT\$4,000,000
Fulian Intelligence Workshop (Shenzhen) Co., Ltd.	2018/6/27	301 No.C32, Hongguan Science and Technology Park, No.1412 Guangguang Rd., Dashuikeng Village, Longhua District, Shenzhen City, Guangdong Province, China.	RMB0

Company Name	Date of Establishment	Address	Paid in Capital
FuJun Precision Electronics (ChongGing) Co., Ltd.	2010/9/2	Factory #303-03, HP Park, No.22 Xiyuan 1 <sup>st</sup> Rd., Shapingba District, Chongqing City, China.	US\$15,000,000
Fuhong Cloud Computing (TianJin) Co., Ltd.	2020/9/21	Floor 3, Building A03, Floor 3, Building A02, Kejiyuan, Tianjin, Fushikang, No. 36, Qubei Avenue, Tianjin Development Area	RMB0
Foxon (Dezhou) Technical Co. LTD	2017/4/14	Baiqiao Village, Taitousi Town, Dezhou Public Security Bureau Economic & Technological Development Zone, Dezhou City, Shandong Province, China. (North Building 1, Shandong DayanIsland Ecological Garden.)	RMB0
FuHonYuan (ShenZhen) Environment Technology Inc.	2012/12/3	Room 501 5F, Building D13, Foxconn Technology Group Longhua Science Park Sector F7, No.2 Donghuan 2nd Rd, Longhua Sub-district, Shenzhen City, Guangdong Province, China.	US\$200,000
FOXCONN GLOBAL NETWORK CORPORATION	2014/7/10	6F, No. 32, Lane 407, Section 2, Tiding Boulevard, Neihu District, Taipei City, 114	NT\$351,001,450
FuYu Electronic Technology (HuaiAn) Co., Ltd.	2006/12/6	No.168 Fushikang Rd., Huai'an Economic and Technological Development Zone, Huaian City, Jiangsu Province, China.	US\$266,200,000
Langfang city Fuyang New Energy Technology Co., Ltd.	2017/9/21	Building C5, No. 18, Furao Road, Longhe New & Hi-Tech Industry Development Area, Anci District, Langfang City, Hebei Province	RMB38,000,000
Langfang Hui Ju Yin Qing Zhong Chuang Kong Jian Limited Company	2018/4/25	Room 23 4F, Factory B13-14, Foxconn Technology Group Sector B, No 369 Jianshe S. Rd., Longhe High Technology Industrial Zone, Anci District, Langfang City, Hebei Province, China.	RMB0
LangFang Fertile Plan Logistics Co., Ltd.	2008/1/11	Floor 3, Disan, Building B19, No. 18, Furao Road, Longhe New & Hi-Tech Industry Development Area, Anci District, Langfang City, Hebei Province	RMB10,000,000
LangFang YuZhan Technology Limited	2016/5/26	B14, Factory B13-14, Foxconn Technology Group Sector B, No 369 Jianshe S. Rd., Longhe High Technology Industrial Zone, Anci District, Langfang City, Hebei Province, China.	RMB10,000,000
ALTUS TECHNOLOGY INC.	2003/7/22	2F., No. 25, Chenggong 2nd Rd., Qianzhen Dist., Kaohsiung City, Taiwan (R.O.C.)	NT\$1,018,900,000
BIG INNOVATION COMPANY LTD.	2014/10/17	10F., No. 32, Jihu Rd., Neihu Dist., Taipei City , Taiwan (R.O.C.)	NT\$100,000,000
LIFE 8 CREATIVE CO., LTD.	2015/4/17	3F., No. 32, Jihu Rd., Neihu Dist., Taipei City, Taiwan (R.O.C.)	NT\$240,000,000
HUNAN JUSDA Supply Chain Management Co., Ltd.	2016/12/16	South, Floor 10, Xiezilou, Baoshui Wuliu Investment Construction Co., Ltd. Business, Jinxia Customs, Changsha, No. 29, Qingzhuhu Road, Qingzhuhu Sub-District, Kaifu District, changsha City	RM9,800,000
GUIZHOU FUNAYUANCHUANG TECHNOLOGY CO., LTD	2014/3/14	Qianzhong Road Electronic Information Industry Park, Gui-An New District, Guizhou Province, China.	US\$41,000,000
Guizhou FIH Precision Electronics Co., Ltd.	2015/3/2	Qianzhong Road Electronic Information Industry Park, Gui-An New District, Guizhou Province, China.	RMB400,000,000
Guizhou Fuhuada Electronic Co., Ltd.	2013/10/23	No.36 Changling S. Rd., Guiyang National Hi-Tech Industry Development Zone, Guiyang City,Guizhou Province, China.	RMB30,000,000
DYNAMIC COMPUTING TECHNOLOGY CO., LTD.	2011/4/1	13F2, No. 25, Chenggong 2nd Rd., Qianzhen Dist., Kaohsiung City, Taiwan (R.O.C.)	NT\$120,000,000
Synergy Integration Technology (Shanghai) Inc	2001/10/25	Room 210, Building 3, Shanghai White Cat Technology Park, Building 21, No. 641 TianshanRoad, Shanghai	US\$200,000

Company Name	Date of Establishment	Address	Paid in Capital
Synergy Circulation Technology Co., Ltd.	1998/1/23	3F1, NO. 8, TAIYUAN 1ST ST., ZHUBEI CITY, HSINCHU COUNTY 302, TAIWAN	NT\$59,163,550
Polight Technologies Ltd.	2019/3/11	No. 53, Section 4, Zhongyang Road, Tucheng District	NT\$357,000,000
Xinjiang Kaopu Supply Chain Management Co., Ltd.	2018/7/4	Room 210, Erlou, Louyiqi, Bangong, Zonghe, Jianguan Center, Duoshilianyun Customs, No. 416, Jinyang Road, Toutunhe District, Jingji Technology Development Area, Wulumuqi, Xinjiang	RMB0
Yuan Kang Agrictural Technology Co., Ltd.	2018/1/17	401, Building 2, F8a Factory / 101, Building B9, Building D12, Foxconn Industrial Park, No.2 Donghuan 2nd Rd., Fukang Community, Longhua Subdistrict, Shenzhen City, Guangdong Province, China.	US\$5,560,000
YanTai FuLiTong International Trading Co., Ltd.	2008/3/25	No.8 Jiaxing Rd., Yantai Economic and Technological Development Zone, Yantai City, ShandongProvince, China	RMB10,000,000
EFEIHU (YANTAI) LIMITED	2015/12/18	No.8 Jiaxing Rd., Yantai Economic and Technological Development Zone, Yantai City, Shandong Province, China.	RMB20,000,000
YanTai FuTaiTong International Logistics Co., Ltd.	2007/10/26	No. 50, Beijingzhong Rd., Yantai Economic and Technological Development Zone, Yantai City, Shandong Province, China.	RMB10,000,000
YanTai FuHuaDa Precision Co., Ltd.	2010/9/26	A-7 Community, Yantai Economic and Technological Development Zone, Yantai City, ShandongProvince, China.	US\$17,000,000
Yantai Economic&Technological Development Area Hon	2014/1/22	D05 Section A, Foxconn Industrial Park, No.8 No.8 Jiaxing Rd., Yantai Economic and Technological Development Zone, Yantai City, Shandong Province, China.	RMB400,000
Yantai Ur New Material Technology Co., Ltd.	2018/11/28	Building A03, No.8 No.8 Jiaxing Rd., Yantai Economic and Technological Development Zone, Yantai City, Shandong Province, China.	RMB10,000,000
KING GIANTS PRECISION IND. CO., LTD.	2012/5/24	NO.12-10, GONGYEQU 31ST RD., XITUN DIST., TAICHUNG CITY 40768, TAIWAN	NT\$5,000,000
Inncom Technology (ChongQing) Co., Ltd.	2009/10/21	3F, HP PC Factor, Xiyong Microelectronic Industrial Park, No.22 Xiyuan 1st Rd., Xiyong Town,Shapingba District, Chongqing City, China.	US\$3,000,000
CHIUN MAI COMMUNICATION SYSTEMS, INC.	2001/4/11	NO.4, MINSHENG ST., TUCHENG DIST., NEW TAIPEI CITY 236, TAIWAN	NT\$1,500,000,000
LINKOOH TECHNOLOGY INC.	2016/1/19	10F., NO.32, KANGHU RD., NEIHU DIST., TAIPEI CITY 11492, TAIWAN	NT\$50,000,000
JiaShan PV Technology Co. Ltd.	2017/10/25	Room 242, Building 2, No.16 Fu Xing Ave., Xitang Town, Jiashan County, Jiaxing City, Zhejiang Province, China.	RMB30,000,000
Jia Ming Leasing (Shanghai) Company Limited	2015/2/13	Room 318 3F, Concentrated Auxillary Area, No 530 Zhengding Rd.,Shanghai Free-Trade Zone,Shanghai City, China.	US\$39,570,000
Jiaxing Zhixie Trading Co.,Ltd.	2010/7/8	Room 901, Lot A, Jiaxing Intelligence & Innovation Park, No.36 Changsheng S. Rd., Jiaxing City, Zhejiang Province, China.	RMB420,000,000
JiaXin Aifengpai Trading Co.,Ltd.	2014/6/25	Room 1107, Lot A, Jiaxing Intelligence & Innovation Park, No.36 Changsheng S. Rd., Jiaxing City, Zhejiang Province, China.	RMB66,000,000
G-TECH Optoelectronics (Shenzhen) Co.,Ltd	2010/9/28	Area B 1F Factory H3, Century Display Technology Park, Minqing Rd. (N) Sector K2, Longhua Subdistrict, Baoan District, Shenzhen City, Guangdong Province, China.	US\$50,000,000

Company Name	Date of Establishment	Address	Paid in Capital
Fushirui ChenDu Precision Industry Co., Ltd.	2014/12/18	No.168 Hezuo Rd., Gaoxin W. District, Chengdu City, Sichuan Province, China.	US\$7,000,000
FuShiRui Precision Industry (JinCheng) Co.,Ltd.	2015/1/20	No. 1216 Lanhua Rd., Jincheng Local Taxation Bureau Economic and Technological Development Zone, Jincheng City, Shanxi Province, China.	US\$4,100,000
Fushirui Zhengzhou Precision Industry Co., Ltd.	2014/11/4	Building 7, Junction Of Huaxia Boulevard And Donghai Road, Hangkonggang District, Zhengzhou City	US\$8,000,000
FOXNUM (JIYUAN)	2014/7/7	Jiyuan Huling Industry Centralization Area, Henan Province, China.	US\$23,000,000
Guangzhou Wangliu Logistics Co., Ltd.	2014/7/21	Shop 1006-1010, 10F, Building A5, No.116-130 Linan Freight Market, Dayuan Village, Taihe Township, Baiyun Dist., Guangzhou City, Guangdong Province, China.	RMB0
GUANGZHOU JUSDA SUPPLY CHAIN MANAGEMENT CO., LTD.	2018/9/30	Room C112, Building 4, No. 169, Chuangqiang Road, Ningxi Street, Zengcheng District, Guangzhou City	RMB21,100,000
Guangzhou Ur Materials Technology Co., Ltd.	2017/8/9	Room 101 / 201, Building B, No.99 Fenghuang 4th Rd., Zhongxin Guangzhou Zhishicheng, Guangzhou City, Guangdong Province, China.	RMB35,000,000
China ASEAN Supply Chain Management Co., Ltd.	2019/1/21	Room 207, Intersection 7~20, 2F A~2, Building B43, Foxconn Technology Group Nanning Science Park, No. 51, Tongle Blvd, Jiangnan Dist., Nanning City, Guangxi Province, China.	RMB15,200,000
Guangxi Fumeng Innovation Technology Co., Ltd.	2017/4/11	7~20 Intersection A~D 2F, Foxconn Technology Group Nanning Science Park Building B43, No.51 Tongle Ave., Nanning City, Guanxi Autonomous Region, China.	RMB10,000,000
Oyeze Internet Technology ( Shenzhen) Co., Ltd.	2018/6/21	201, Building B3, Foxconn Industrial Park, No.2 Donghuan 2nd Rd., Longhua Subdistrict, Shenzhen City, Guangdong Province, China.	RMB10,000
Pan Zhou Fu Gui Kang Precision Electronic Co. Ltd.	2014/7/17	1F No.7 Light Industries, Lianghe Insdustrial Park, Guizhou Hongguo Economic Development Zone, Liupanshui City, Guizhou Province, China.	RMB50,000,000
FOXNUM TECHNOLOGY CO., LTD.	2007/9/13	3F., NO.33, KEYA RD., DAYA DIST., CENTRAL TAIWAN SCIENCE PARK, TAICHUNGCITY 42881, TAIWAN	NT\$405,283,160
Zhengzhou Yongyang Testing Services Co., Ltd	2013/10/16	No.104, South Building,100m North of Intersection of Zhenggang 4th Street and Baoshui S. Rd.,Zhengzhou Airport Economic Integrated Experimental Zone, Zhengzhou City, Henan Province, China.	RMB10,800,000
ZhengZhou Justa Logistics Co., Ltd	2011/7/25	1F Building K06, East of Zhengxing Rd., Zhengzhou Airport Economic Integrated Experimental Zone, Zhengzhou City, Henan Province, China.	RMB0
Zhengzhou Jusda Industrial Park Development Co., Ltd.	2017/10/25	Room 213 2F, Business and Logistics Industry Development Bureau, Intersection of Zhenggang2nd Street and Zhenggang 6th Rd., Zhengzhou Airport Economic Integrated Experimental Zone,Zhengzhou City, Henan Province, China.	RMB0
Zhengzhou Zhunxuntong technology Co., Ltd.	2018/4/18	4F, Comprehensive Bonded Area Building D12, North of Shizu Rd., Zhengzhou Airport EconomicIntegrated Experimental Zone, Zhengzhou City, Henan Province, China.	RMB0
Zhengzhou Airport Economic comprehensive Experimen	2014/4/10	919, Lot C, Window of the World Aviation, Yungang Rd. (S), Zhengzhou Airport Economic Integrated Experimental Zone, Zhengzhou City, Henan Province, China.	RMB300,000,000

Company Name	Date of Establishment	Address	Paid in Capital
Zhengzhou Fuyu Occupation training school	2014/8/6	4F, Comprehensive Bonded Area Building F13, East of Zhengxing Rd., Zhengzhou Airport Economic Integrated Experimental Zone, Zhengzhou City, Henan Province, China.	RMB300,000
Zhengzhou Fuyusheng Energy Technology Co., Ltd.	2013/2/26	Modern Agriculture Demonstration Park, Yanminghu Town, Zhongmu County, Zhengzhou City,Henan Province, China.	RMB50,000,000
Zhengzhou Fuyucheng Agricultural Biotechnology Co., Ltd.	2013/1/29	Modern Agriculture Demonstration Park, Yanminghu Town, Zhongmu County, Zhengzhou City,Henan Province, China.	RMB40,000,000
Zhengzhou Fulian Intelligent Workshop Co., Ltd.	2019/6/11	No.320, 3F, Miyufa Lanshan Mansion, E 100m Intersection Zhenggang 2nd Rd. and Zhenggang 6th Rd., Zhengzhou Airport Economic Integrated Experimental Zone, Zhengzhou City, Henan Province, China.	RMB0
Zhengzhou WanmaYun Elec. Technology Co., Ltd.	2013/11/20	Floor -5, Floor 4, Jinrong Plaza, Junction Of Huaxia Boulevard And Yingbin Road, Hangkonggang District, Zhengzhou	RMB10,000,000
Zhengzhou Yu teng Precision Technology Co., Ltd.	2017/4/17	3F Factory 6, Henan Zhengzhou Export Processing Zone, Zhengzhou Economic and Technological Development Zone, Zhengzhou City, Henan Province, China.	RMB900,000,000
Zhengzhou HongRen Cutting Tool Ltd.	2015/2/13	Comprehensive Bonded Area Building E06, East of Zhengxing Rd., Zhengzhou Airport Economic Integrated Experimental Zone, Zhengzhou City, Henan Province, China.	RMB3,100,000
Kaopu Information Technology (Beijing) Co., Ltd.	2013/11/1	Room 204, 2F, No.1 Fuqian 1 <sup>st</sup> Rd., Tianzhu Township, Shunyi Dist., Beijing City, China.	RMB38,000,000
Kaopu Information Technology (Shenzhen) Co., Ltd.	2015/11/11	918, Huanan Universal Logistic Center, Huanan International Print and Packing District (2nd Phase), No.1 Huanan Blvd., Hehua Community, Pinghu Subdistrict, Longgang Dist., Shenzhen City, Guangdong Province, China.	RMB0
XINGFOX ENERGY TECHNOLOGY CO., LTD.	2016/2/5	5th Floor, No. 9, Lixing 5th Road, Hsinchu City, Hsinchu Science Park	NT\$75,030,000
Jin Ji Full Precision Machinery (HengYang) Co., Ltd	2017/8/25	3rd Phase Industrial Park, Baishazhou Industrial Park, Huifeng Dist., Hengyang City, Hunan Province, China.	RMB0
Hengyang Fuxiangyun Culture Co., Ltd.	2012/2/13	No.9 Gongye Ave., Baishazhou Industrial Park, Huifeng Dist., Hengyang City, Hunan Province, China.	RMB35,000,000
Hengyang Yuzhan Precision Technology Co.,Ltd	2020/5/15	Disan Venture Park, Baishazhou Industrial Park, Yanfeng District, Hengyang City, Hunan Province	RMB0
HENGYANG HENGZHIFU FINANCE AND ACCOUNTING SERVICES CO.,LTD	2017/12/29	Building A13, 3rd Phase Industrial Park, Baishazhou Industrial Park, Huifeng Dist., Hengyang City, Hunan Province, China.	RMB2,000,000
HengYang FuTaiHong Precision Industry Co., Ltd.	2013/1/16	Area E Factory and Suite, No. 35 Baisha Industrial Blvd, Baishazhou Industrial Park, Huifeng Dist., Hengyang City, Hunan Province, China.	RMB50,000,000
XilinGol League Beiguobatuo Supply Chain Management Co., Ltd.	2018/12/21	Room 410, No. 66, Zhengxing Blvd, 3#01051 Quanta Xincheng, Xibanyikeshujuwei Banner, Xilinhot City, Xilingol League, Inner Mongolia	RMB3,500,000
Ur Industry Materials (LangFang) Co., Ltd.	2016/3/4	Building C1, No. 18, Furao Road, Longhe New & Hi-Tech Industry Development Area, Anci District, Langfang City, Hebei Province	RMB13,000,000

Company Name	Date of Establishment	Address	Paid in Capital
Ur Materials Industry (ShenZhen)Co., Ltd.	2015/11/26	Room 1509, Yousong Business Building, No.48 Minqing Rd., Daofukang Community, Longhua Subdistrict, Longhua Dist., Shenzhen City, Guangdong Province, China. Sector G6 1-3F / Sector K1 Building 13 1-2F / Sector E Building 2 1F, Foxconn Industrial Park,No.2 Donghuan 2nd Rd., Longhua Subdistrict, Shenzhen City, Guangdong Province, China.	US\$12,000,000
Ur New Materials Technology (Wuhan) Co., Ltd	2019/1/4	(Foxconn Technology Park Building A02), No.1 Guanggu 2nd Rd., Wuhan Donghu New Technology Development Zone, Wuhan City, Hubei Province, China.	RMB10,000,000
Ur Hongxin Testing Technology (Dongguan) Co., Ltd.	2019/4/25	Room 105, Building 1, No.6 Gongye S. Rd., Song Shan Hu Gao Xin Ji Shu Chan Ye Kai Fa Qu,Dongguan City, Dongguan City, Guangdong Province, China.	RMB6,000,000
Ur Hongxin Detection Technology (Shenzhen) Co., Ltd	2017/9/21	Building E11, Foxconn Technology Park, No.2 Donghuan 2nd Rd., Yousong 10th Industrial Zone,Longhua Subdisctrict, Longhua Dist., Shenzhen City, Guangdong Province, China.	RMB0
Jinan Development Property Development Co., Ltd.	2003/11/18	No. 43, Jiefang Rd., Lixia District, Jinan City, Shandong Province, China.	RMB156,452,907
CandleDino Network security technology (Shenzhen) Co., Ltd.	2018/7/24	201 Building B3, Foxconn Industrial Park, No.2 Donghuan 2nd Rd., Longhua Subdistrict, Shenzhen City, Guangdong Province, China.	RMB0
Scienbizip Consulting (SZ) Ltd.	2013/8/8	Room 1001-1003, 1006, 1008, 1009, 10F, Rongqun Mansion, Longguan E. Rd., Yucui Community,Longhua Subdistrict, Shenzhen City, Guangdong Province, China.	US\$7,000,000
Scienbizip Consulting (Far East) Co., Ltd.	2013/6/17	6F., No.32, Jihu Rd., Neihu Dist., Taipei City 11492, Taiwan	NT\$50,000,000
QUKUAILIAN INFORMATION TECHNOLOGY (SHENZHEN) CO., LTD.	2017/6/20	15F., NO.207-1, SEC. 3, BEIXIN RD., XINDIAN DIST., NEW TAIPEI CITY 23143, TAIWAN	US\$7,000,000
HonYuan International Investments Co., Ltd.	1997/11/14	Room 1001-1003, 1006, 1008, 1009, 10F, Rongqun Mansion, Longguan E. Rd., Yucui Community, Longhua Subdistrict, Shenzhen City, Guangdong Province, China.	NT\$3,416,789,000
Hongzhaoda Integrated Innovative Service(Kunshan) Co.,Ltd	2011/4/21	No. 24, Changfang, Standard, Diyi Boulevard, Baoshui District, Zonghe, Kunshan	RMB6,000,000
INGRASYS TECHNOLOGY INC.	2002/1/10	21F1, NO.207, FUSING RD., TAOYUAN DIST., TAOYUAN CITY 330, TAIWAN	NT\$454,100,000
HongZhun Precision Tooling (KunShan) Co., Ltd.	1995/4/18	No.299, Nansong Rd., Yushan Town, Kunshan City, Jiangsu Province, China.	US\$86,000,000
HongZhun Precision Tooling (ShenZhen) Co., Ltd.	1995/12/7	No.2 Donghuan 2nd Rd., Yousong 10th Industrial Zone, Longhua Town, Baoan District, Shenzhen City, Guangdong Province, China.	US\$15,000,000
Foxway Precision Industrial (HangZhou) Co., Ltd.	2003/12/18	Plot M14-11-1, Hangzhou Economic Development Zone, Hangzhou City, Zhejiang Province, China.	US\$12,500,000
Hongfu (Shenzhen) Equity Investment Fund Management Co., Ltd.	2018/12/11	201 Building A2, Foxconn Industrial Park, No.2 Donghuan 2nd Rd., Longhua Subdistrict, Shenzhen City, Guangdong Province, China.	RMB8,000,000
HONG FU CHENG Technology (Tianjin) Co., Ltd	2018/10/30	1206A-09, 12F Baozheng Building, No. 637 Jinchang Ln., Tianjin Economic-Technological Development Area (Central Business District), Binhai District, Tianjin City, China.	RMB231,000,000

Company Name	Date of Establishment	Address	Paid in Capital
HON FU CHENG PRECISION ELECTRONICS (CHENGDU) CO., LTD.	2017/10/12	No.689 Hezuo Rd., Gaoxin District, Chengdu City, Sichuan Province, China.	RMB1,000,000,000
Hongfuzhun Precision Shenzhen Co., Ltd.	2014/12/17	Factory B 1F Area D, 5F Area B / 4F Building A Factory C, Foxconn Industrial Park, No.2Donghuan 2nd Rd., Longhua Subdistrict, Shenzhen City, Guangdong Province, China.	US\$12,000,000
HongFuTai Precision Electronics (YanTai) Co., Ltd.	2004/1/5	No.8 Jiaxing Rd., Yantai Economic and Technological Development Zone, Yantai City, Shandong Province, China.	US\$248,900,000
Hongfu Inno ( Hangzhou ) Co., Ltd.	2015/9/30	Room 35220 Building 3, No.2, Zhuantang Science & Economy Area, Xihu District, Hangzhou City, Zhejiang Province, China.	RMB200,000,000
HONGFUSHENG PRECISION ELECTRONICS (ZHENGZHOU) CO., Ltd.	2015/10/28	Building4, 6, 9, 20, Smartphone Industry Park, Intersection of Xinggang Ave. and Renmin Rd., Zhengzhou Airport Economic Integrated Experimental Zone, Zhengzhou City, Henan Province, China.	US\$15,000,000
HONGFUJIN PRECISION INDUSTRY (WUHAN) CO., LTD	2007/1/10	Foxconn (Wuhan) Technology Park, No.1 Guanggu 2nd Rd., Wuhan Donghu New Technology Development Zone, Wuhan City, Hubei Province, China.	US\$292,800,000
Hongfujin Precision Industry (Shenzhen) Co., Ltd.	1998/8/3	No.2 Donghuan 2nd Rd., Longhua Subdistrict, Shenzhen City, Guangdong Province, China.	US\$169,000,000
Hong Fujin Precision Industry (HengYang) Co., Ltd.	2012/9/11	3rd Phase Industrial Park, Baishazhou Industrial Park, Huifeng Dist., Hengyang City, Hunan Province, China.	US\$38,000,000
HongFuJin Precision Electronics (TianJin) Co., Ltd	2010/6/10	No.36 Beida St., West Area, Tianjin Economic-Technological Development Area, Binhai District, Tianjin City, China.	RMB962,082,400
HongFuJin Precision Electronics (ChengDu) Co., Ltd	2010/7/20	No. 888 Hezuo Rd., Gaoxin W. District, Chengdu City, Sichuan Province, China.	US\$950,000,000
HongFuJin Precision Electronics (ChongQing) Co., Ltd.	2009/10/16	No.1 Dongqu 1st Rd., Shapingba District, Chongqing City, China.	US\$190,650,000
Hongfujing Precision electronic (KaiLi) Co., Ltd.	2016/2/6	Kailishi Big Data Industrial Park, Qiandongnan Miao and Dong Autonomous Prefecture, Guizhou Province, China.	RMB40,000,000
HONGFUJIN PRECISION ELECTRONICS (GUIYANG) CO., LTD	2015/9/11	No.1 Foxconn, Guiyang Comprehensive Protective Tariff Zone, Guiyang City, Guizhou Province, China.	RMB100,000,000
HongFuJin Precision Industrial (YanTai) Co., Ltd.	2007/1/31	Export Processing Zone B, Yantai Economic and Technological Development Zone, Yantai City, Shandong Province, China.	US\$70,800,000
HongFuJin Precision Electronics (ZhengZhou) Co., Ltd.	2010/7/23	Comprehensive Bonded Area, East of Zhengxing Rd., Zhengzhou Airport Economy Zone, Zhengzhou City, Henan Province, China.	US\$2,000,000,000
Hyield Venture Capital Co., Ltd.	1996/9/6	15F., NO.207, SEC. 3, BEIXIN RD., XINDIAN DIST., NEW TAIPEI CITY 23143, TAIWAN	NT\$11,995,000,000
HonYiing International Investments Co., Ltd.	1998/3/24	15F., NO.207-1, SEC. 3, BEIXIN RD., XINDIAN DIST., NEW TAIPEI CITY 23143, TAIWAN	NT\$33,340,000
Flow Vision Technology Company	2019/4/18	508, Building, No. 1, Chuangyeyi, No. 43, Yanshan Road, Yanshan Community, Zhaoshang Sub-District, Nanshan District, Shenzhen City	RMB0
Hon Chi International Investments Co., Ltd.	1997/7/29	15F., NO.207-1, SEC. 3, BEIXIN RD., XINDIAN DIST., NEW TAIPEI CITY 23143, TAIWAN	NT\$3,002,800,000

Company Name	Date of Establishment	Address	Paid in Capital
Foxtron Vehicle Technologies Co.,Ltd.	2020/11/6	2F., No. 3, Sec. 3, Zhongxing Rd., Xindian Dist., New Taipei City , Taiwan (R.O.C.)	NT\$15,392,320,750
Hong Chi Consultant (Shenzhen) Co., Ltd	2017/8/14	Room 201 Building A, No.1 Qianwan 1st Road, Qianhai Shenzhen-Hong Kong Modern Service Industry Cooperation Zone, Shenzhen City, Guangdong Province, China.	RMB11,000,000
Hong Ding Management Consultants (Shenzhen) Co., Ltd.	2017/8/14	Room 201 Building A, No.1 Qianwan 1st Road, Qianhai Shenzhen-Hong Kong Modern ServiceIndustry Cooperation Zone, Shenzhen City, Guangdong Province, China.	RMB1,500,000
OMNIGUIDER INC.	2015/5/18	2F., NO.32, JIHU RD., NEIHU DIST., TAIPEI CITY 11492, TAIWAN	NT\$17,538,460
ANHUI HONGQING PRECISION MACHINE CO., LTD.	1991/3/14	3.9km2 Industrial Park, Anqing Economic and Technological Development Zone, Anqing City, Anhui Province, China.	US\$10,000,000
Hong-Qi Mechatronics (Anhui) Co., Ltd.	2017/5/18	Hongqing Building, 3.9km2 Industrial Park, Anqing Economic and Technological DevelopmentZone, Anqing City, Anhui Province, China.	US\$6,590,900
HON LIN Technology Co., Ltd.	2018/1/25	11F., NO.32, JIHU RD., NEIHU DIST., TAIPEI CITY 11492, TAIWAN	NT\$100,000,000
FORTUNEBAY SEMICONDUCTORS (SHENZHEN) CO., LTD.	2020/3/31	201, Building A2, Fushikang Industrial Park, No. 2, Donghuaner Road, Fukang Community, Longhua Sub-District, Longhua District, Shenzhen City	RMB0
Jiangyu Innovation Medical Technology Chengdu CO.,LTD	2019/4/3	No. 1, Floor 6, Unit 1, Building 9, No. 128, Hemin Street, Gaoxin District, Chengdu, Ziyoumaoyi Testing District, Sichuan, China	RMB14,444,440
SHIH HUA TECHNOLOGY LTD.	2010/8/30	5F, No. 3263 Zezhou Rd., Chengqu Dist., Jincheng City, Shanxi Province, China.	NT\$160,000,000
Penglong Real Estate Development (Jincheng) Co., Ltd.	2006/9/22	Floor 5, No. 3263, Zezhou Road, Chengqu, Jincheng City, Shanxi Province	RMB160,468,800
Bon Shin International Investments Co., Ltd.	1998/8/7	15F., NO.207-1, SEC. 3, BEIXIN RD., XINDIAN DIST., NEW TAIPEI CITY 23143, TAIWAN	NT\$11,287,300,000
Suzhou Fumingxing Trading Co., Ltd.	2019/4/29	23B-5 (Suzhou Xinyong Xinxi Technology Park), West Building, Wanda Plaza, No. 188, Shihuxi Rd., Wuzhong Dist., Suzhou City, Jiangsu Province, China.	RMB5,000,000
Teng Yi New Energy Technology (Kunshan) Co., Ltd	2017/8/17	No.199 Fushikang Rd., Yushan Town, Kunshan City, Jiangsu Province, China.	RMB5,050,000
Lankao Yuzhan Intelligent Manufacturing Technology Co.,Ltd	2019/6/21	Building G05, Foxconn Technology Park, Intersection (W) Lanyang Rd. Jiyang Blvd, Lankao County, Kaifeng City, Henan Province, China.	RMB0
Lankao YuFu Precision Technology Co., Ltd.	2016/1/8	West of Jiyang Ave., Lankao County, Kaifeng City, Henan Province, China.	US\$370,000,000
LanKao YuDe Environment Material Technology Inc.	2016/1/8	North West of Intersection of Xueyuan St. and Huangliang St., Lankao Industry Centralization Area, Lankao County, Kaifeng City, Henan Province, China.	US\$45,000,000
HEBI YUZHAN PRECISION TECHNOLOGY CO., LTD.	2017/12/29	Heqi Ave., Zhongduan 6th Rd. (N), Integration of Urban and Rural areas of Hebi CityDemonstration Zone, Hebi City, Henan Province, China.	RMB297,000,000

## (c) Affiliated Companies Business Scope

Company Name	Business Scope
1st Special Material International Holdings Limited	Unrestricted, but in accordance to local laws and regulations as prerequisite
689522 N.B. Ltd.	Unrestricted, but in accordance to local laws and regulations as prerequisite
ACHERNAR HOLDINGS LTD.	Unrestricted, but in accordance to local laws and regulations as prerequisite
AchernarTek Inc.	Unrestricted, but in accordance to local laws and regulations as prerequisite
Adams Street Development, LLC	Unrestricted, but in accordance to local laws and regulations as prerequisite
Advance Automation Holding Co., Ltd.	Unrestricted, but in accordance to local laws and regulations as prerequisite
Advance Class Holdings Limited	Unrestricted, but in accordance to local laws and regulations as prerequisite
AFE, INC.	Unrestricted, but in accordance to local laws and regulations as prerequisite
Aguila Convergence Worldwide, Inc.	Unrestricted, but in accordance to local laws and regulations as prerequisite
Ambit International Limited	Unrestricted, but in accordance to local laws and regulations as prerequisite
Ambit Microsystems (Cayman) Limited	Unrestricted, but in accordance to local laws and regulations as prerequisite
Anrui Holdings Limited	Unrestricted, but in accordance to local laws and regulations as prerequisite
Apex Enhanced Capital Limited	Unrestricted, but in accordance to local laws and regulations as prerequisite
Apex Gold Limited	Unrestricted, but in accordance to local laws and regulations as prerequisite
Aptech Electronics Pte. Ltd.	Wholesale of handphones and other telecommunications apparatus
Argyle Holdings Limited	Unrestricted, but in accordance to local laws and regulations as prerequisite
Armadale Holdings Limited	Unrestricted, but in accordance to local laws and regulations as prerequisite
Asia Pacific Telecom Hong Kong Co., Ltd.	Telecommunication Services
Asia Sino Industrial Limited	Unrestricted, but in accordance to local laws and regulations as prerequisite
Asian Luck Industrial Limited	Unrestricted, but in accordance to local laws and regulations as prerequisite
Asiawell Engineering Limited	Unrestricted, but in accordance to local laws and regulations as prerequisite
BAKER STREET LLC	Unrestricted, but in accordance to local laws and regulations as prerequisite
Bang Tai International Logistics Co.,Limited	Logistics, Warehousing
Belkin Asia Pacific Limited	Import and Export of Consumer Electronic Products and Related Components.
Belkin B.V.	Sales and Marketing, Holding
Belkin C.V. (US), Inc.	Holding Company
Belkin Canada Corporation	Sales and Marketing
Belkin CHB US, LLC	Unrestricted, but in accordance to local laws and regulations as prerequisite
Belkin Echo B.V.	Financial Holding Company.
Belkin Echo Holdings LLC	Holding Company
Belkin Gmbh (Germany)	Sales and Marketing
Belkin HK Technology Limited	Holding Company

Company Name	Business Scope
Belkin Hong Kong Limited	Unrestricted, but in accordance to local laws and regulations as prerequisite
Belkin Inc.	Warehousing, Distribution and Sales
Belkin India Private Limited	Sales and Marketing
Belkin International, Inc	Unrestricted, but in accordance to local laws and regulations as prerequisite
Belkin KK	Import and Export of Consumer Electronic Products and Related Components.
Belkin Limited -Australia	Import and Export of Consumer Electronic Products and Related Components.
Belkin Limited -Korea	Sales and Marketing
Belkin Limited -UK	Import and Export of Consumer Electronic Products and Related Components.
Belkin PTE Limited	Sales and Marketing
Belkin SARL	Unrestricted, but in accordance to local laws and regulations as prerequisite
Belkin SAS	Sales and Marketing
Best Behaviour Holdings Limited	Unrestricted, but in accordance to local laws and regulations as prerequisite
Best Behaviour Limited	Unrestricted, but in accordance to local laws and regulations as prerequisite
Best Ever Industries Limited	Unrestricted, but in accordance to local laws and regulations as prerequisite
Best Gold Trading Limited	Unrestricted, but in accordance to local laws and regulations as prerequisite
Best Leap Enterprises Limited	Unrestricted, but in accordance to local laws and regulations as prerequisite
Best Skill Technology Limited	Unrestricted, but in accordance to local laws and regulations as prerequisite
Beten (Cayman) Limited	Unrestricted, but in accordance to local laws and regulations as prerequisite
Beyond Maximum Industrial Limited	Unrestricted, but in accordance to local laws and regulations as prerequisite
Big Build Enterprises Limited	Unrestricted, but in accordance to local laws and regulations as prerequisite
Big Innovation Holdings Limited	Unrestricted, but in accordance to local laws and regulations as prerequisite
Breaktime Ltd.	Unrestricted, but in accordance to local laws and regulations as prerequisite
Bright Ever Holdings Limited	Unrestricted, but in accordance to local laws and regulations as prerequisite
Broad Praise Limited	Unrestricted, but in accordance to local laws and regulations as prerequisite
Burrage Capital Healthcare Offshore Fund II, Ltd.	Unrestricted, but in accordance to local laws and regulations as prerequisite
Cai Hung Ning Cloud Application Services Co., Ltd.	Unrestricted, but in accordance to local laws and regulations as prerequisite
Carston Limited	Unrestricted, but in accordance to local laws and regulations as prerequisite
Chained Finance Limited (Cayman)	Unrestricted, but in accordance to local laws and regulations as prerequisite
Chained Finance Limited (HK)	Software Development
Champion Era Limited	Unrestricted, but in accordance to local laws and regulations as prerequisite
ChanterAnts Enterprise Application Cloud Services Co., Ltd.	Unrestricted, but in accordance to local laws and regulations as prerequisite
Charm Prestige Limited	Unrestricted, but in accordance to local laws and regulations as prerequisite
Cheong Hing Limited	Unrestricted, but in accordance to local laws and regulations as prerequisite
Chief Expertise Limited	Unrestricted, but in accordance to local laws and regulations as prerequisite
China Galaxy Enterprises Limited	Unrestricted, but in accordance to local laws and regulations as prerequisite

Company Name	Business Scope
Choice Green Limited	Unrestricted, but in accordance to local laws and regulations as prerequisite
Chong Shing Group Limited	Unrestricted, but in accordance to local laws and regulations as prerequisite
Ci Fu Technology Holding Limited	Unrestricted, but in accordance to local laws and regulations as prerequisite
CircuTech Australia Pty. Ltd.	Unrestricted, but in accordance to local laws and regulations as prerequisite
CircuTech Enterprises (HK) Limited	Unrestricted, but in accordance to local laws and regulations as prerequisite
CircuTech Holdings (Singapore) Pte. Ltd.	Unrestricted, but in accordance to local laws and regulations as prerequisite
CircuTech Holdings Alliances (Netherlands) B. V.	Engaged in the sales and distribution of IT products and the provision of repairs and other service support of IT products.
CircuTech Inc.	Unrestricted, but in accordance to local laws and regulations as prerequisite
CircuTech International Holdings Limited	Investment Holdings
CircuTech Investment Holdings (BVI) Limited	Investment Holdings
CircuTech Investment Limited	Unrestricted, but in accordance to local laws and regulations as prerequisite
CircuTech Japan K.K.	Engaged in the sales and distribution of IT products and the provision of repairs and other service support of IT products.
Clear Merits Limited	Unrestricted, but in accordance to local laws and regulations as prerequisite
Clearer Energy Limited	Unrestricted, but in accordance to local laws and regulations as prerequisite
Cloud Network Technology (Samoa) Limited	Unrestricted, but in accordance to local laws and regulations as prerequisite
Cloud Network Technology Kft.	Unrestricted, but in accordance to local laws and regulations as prerequisite
Cloud Network Technology Singapore Pte. Ltd.	Manufacture of computers and data processing equipment except computer peripheral equipment.
Cloud Network Technology USA Inc.	Manufacture and Sale of Server, Storage, Networking Type Products
CMM Service Pte. Ltd.	Manufacture of computers and peripheral equipment N.E.C
CNG Holding Limited	Unrestricted, but in accordance to local laws and regulations as prerequisite
CNTouch Inc.	Unrestricted, but in accordance to local laws and regulations as prerequisite
Colour Full Limited	Unrestricted, but in accordance to local laws and regulations as prerequisite
Commercial Success Enterprises Limited	Unrestricted, but in accordance to local laws and regulations as prerequisite
Competition Optical Technology Limited	Unrestricted, but in accordance to local laws and regulations as prerequisite
Competition Team Ireland Limited	Unrestricted, but in accordance to local laws and regulations as prerequisite
Competition Team Technologies Limited	Unrestricted, but in accordance to local laws and regulations as prerequisite
Competition Team Technology (India) Private Limited	Unrestricted, but in accordance to local laws and regulations as prerequisite
Competition Team Technology (Vietnam) Company Limited	LCD/OLED modules and TV Manufacturing
C.V.	Domestic Mexico Sales, Sale of Television
Competition Team Technology USA Inc.	Unrestricted, but in accordance to local laws and regulations as prerequisite

Company Name	Business Scope
COMPETITION TEAM	Unrestricted, but in accordance to local laws and regulations as prerequisite
TRADING (INDIA) LLP	
Creative Group Limited Crystal Entertainment	Unrestricted, but in accordance to local laws and regulations as prerequisite
Limited	Unrestricted, but in accordance to local laws and regulations as prerequisite
Cybernet Venture Capital Corporation	Unrestricted, but in accordance to local laws and regulations as prerequisite
Cybertan Technology Corp.	Unrestricted, but in accordance to local laws and regulations as prerequisite
Dominant Elite Holdings Limited	Unrestricted, but in accordance to local laws and regulations as prerequisite
Dudoo Ltd.	Unrestricted, but in accordance to local laws and regulations as prerequisite
Eastern Leap Holdings Limited	Unrestricted, but in accordance to local laws and regulations as prerequisite
Eastern Source Investments Limited	Unrestricted, but in accordance to local laws and regulations as prerequisite
Eastern Tiger Holdings Limited	Unrestricted, but in accordance to local laws and regulations as prerequisite
Easywell Investment Limited	Unrestricted, but in accordance to local laws and regulations as prerequisite
EBO International Inc.	Unrestricted, but in accordance to local laws and regulations as prerequisite
eCMM Services Inc.	Unrestricted, but in accordance to local laws and regulations as prerequisite
eCMMS Canada, Inc.	Unrestricted, but in accordance to local laws and regulations as prerequisite
eCMMS Precision Singapore Pte. Ltd.	Manufacture of computers and data processing equipment except computer peripheral equipment.
eCMMS S.A. de C.V.	Processing on Order/Assembly
Eco Clean Technology Inc.	Unrestricted, but in accordance to local laws and regulations as prerequisite
EFEIHU (HONGKONG) LIMITED	Unrestricted, but in accordance to local laws and regulations as prerequisite
EFEIHU HOLDINGS LIMITED	Unrestricted, but in accordance to local laws and regulations as prerequisite
Effective Pro Holdings Limited	Unrestricted, but in accordance to local laws and regulations as prerequisite
Elegant Enterprises Limited	Unrestricted, but in accordance to local laws and regulations as prerequisite
Eliteday Enterprises Limited	Trading Company
Empower SCM Limited	Logistics, Warehousing
ENHANCE EARN INT'L LTD.	Unrestricted, but in accordance to local laws and regulations as prerequisite
Enormous Technology Inc.	Smart phone sales and distribution
Ensky Technology Pte. Ltd.	Wholesale trade of variety of goods without a dominant product
Enterway, Inc.	Unrestricted, but in accordance to local laws and regulations as prerequisite
E-Solution Enterprises	Unrestricted, but in accordance to local laws and regulations as prerequisite
Ever Lucky Industrial	Unrestricted, but in accordance to local laws and regulations as prerequisite
Everfame Technologies	Unrestricted, but in accordance to local laws and regulations as prerequisite
Excel Loyal International	Unrestricted, but in accordance to local laws and regulations as prerequisite
Excel True Holdings	Unrestricted, but in accordance to local laws and regulations as prerequisite
Limited Excel Victory Limited	Unrestricted, but in accordance to local laws and regulations as prerequisite
Execustar International	
Limited	Unrestricted, but in accordance to local laws and regulations as prerequisite

Company Name	Business Scope
Expressive Profits	Unrestricted, but in accordance to local laws and regulations as prerequisite
Incorporated	Onrestricted, but in accordance to local laws and regulations as prerequisite
Extra High Enterprises Limited	Unrestricted, but in accordance to local laws and regulations as prerequisite
Extra Right Enterprises Limited	Unrestricted, but in accordance to local laws and regulations as prerequisite
Fabrigene Limited	Unrestricted, but in accordance to local laws and regulations as prerequisite
Fair Pacific Holdings Limited	Unrestricted, but in accordance to local laws and regulations as prerequisite
Falcon Precision Trading Limited	Unrestricted, but in accordance to local laws and regulations as prerequisite
Falcon Precision Trading Pte. Ltd.	Other holding companies
Famous Rise International Limited	Unrestricted, but in accordance to local laws and regulations as prerequisite
Fast Victor Limited	Unrestricted, but in accordance to local laws and regulations as prerequisite
FE CAPITAL MANAGEMENT CORPORATION	Unrestricted, but in accordance to local laws and regulations as prerequisite
FE Graham LLC	Unrestricted, but in accordance to local laws and regulations as prerequisite
FE Haymarket LLC	Unrestricted, but in accordance to local laws and regulations as prerequisite
FE HOLDINGS USA, INC.	Unrestricted, but in accordance to local laws and regulations as prerequisite
FE Lake Street LLC	Unrestricted, but in accordance to local laws and regulations as prerequisite
FE One Main LLC	Unrestricted, but in accordance to local laws and regulations as prerequisite
FE One West Main Madison LLC	Unrestricted, but in accordance to local laws and regulations as prerequisite
FE Watermark LLC	Unrestricted, but in accordance to local laws and regulations as prerequisite
Fenix Industria de Eletronicos Ltda.	Unrestricted, but in accordance to local laws and regulations as prerequisite
Fentonbury Corporation	Unrestricted, but in accordance to local laws and regulations as prerequisite
FEWI Development Corporation	Unrestricted, but in accordance to local laws and regulations as prerequisite
FG Innovation Company Limited	Unrestricted, but in accordance to local laws and regulations as prerequisite
FIH (Hong Kong) Limited	Trading & Manufacturing
FIH Do Brasil Indústria e Comércio de Eletrônicos Ltda.	Manufacturing
FIH Europe Limited Liability Company	Manufacturing
FIH India Developer Private Limited	Property management; To Engage in research and development of Mobile Phones / Hand Phones, Telecommunication devices such as Palmtops, Smart Watches, Wearable Computer and Electronic Books, Wireless electronic devices and to provide technical services in respect thereof or relating thereto
FIH India Private Limited	Manufacturing, import, export, distribution and assembly
FIH Mexico Industry S.A. de C.V.	Repair Service Operations
FIH Mobile Limited	Unrestricted, but in accordance to local laws and regulations as prerequisite
FIH Reynosa S.A. de C.V.	Manufacturing cell phone and communication products
FIH Singapore Trading Pte. Ltd.	Manufacture of wireless communications equipment, General wholesale trade
FII USA Inc	Unrestricted, but in accordance to local laws and regulations as prerequisite

Company Name	Business Scope
Fine Tech Corporation	Unrestricted, but in accordance to local laws and regulations as prerequisite
First Honest Enterprises Limited	Holding Company
First Special Material Holding Limited	Unrestricted, but in accordance to local laws and regulations as prerequisite
FIT Electronics, Inc.	Unrestricted, but in accordance to local laws and regulations as prerequisite
FIT Optoelectrónica de México S. de R.L. de C.V.	Manufacturing of optical transceivers
FITA Energy Solutions a.s.	Unrestricted, but in accordance to local laws and regulations as prerequisite
Flying Tiger Holdings Co., Ltd.	Unrestricted, but in accordance to local laws and regulations as prerequisite
Focus PC Enterprises Limited	Unrestricted, but in accordance to local laws and regulations as prerequisite
Fortunate Luck Limited	Unrestricted, but in accordance to local laws and regulations as prerequisite
FORTUNEBAY TECHNOLOGY PTE. LTD.	Wholesale of electronic components. Computer facilities management activities
Foxconn (Far East) Holdings Limited	Unrestricted, but in accordance to local laws and regulations as prerequisite
Foxconn (Far East) Limited(Cayman)	Unrestricted, but in accordance to local laws and regulations as prerequisite
Foxconn (Far East) Limited(HK)	Unrestricted, but in accordance to local laws and regulations as prerequisite
Foxconn (Malaysia) Sdn. Bhd.	Unrestricted, but in accordance to local laws and regulations as prerequisite
Foxconn 4 Tech s.r.o	Unrestricted, but in accordance to local laws and regulations as prerequisite
Foxconn Assembly Holding Corporation	Unrestricted, but in accordance to local laws and regulations as prerequisite
Foxconn Assembly LLC	Unrestricted, but in accordance to local laws and regulations as prerequisite
Foxconn Asset Mamagement LLC.	Unrestricted, but in accordance to local laws and regulations as prerequisite
Foxconn Assets Management Limited	Unrestricted, but in accordance to local laws and regulations as prerequisite
Foxconn Australia Ptv Ltd	Unrestricted, but in accordance to local laws and regulations as prerequisite
Foxconn Baja California S.A. de C.V.	Processing on Order/Assembly
Foxconn Brasil Industria e Comercio Ltda.	Unrestricted, but in accordance to local laws and regulations as prerequisite
FOXCONN BRASIL TECNOLOGIA LTDA.	Unrestricted, but in accordance to local laws and regulations as prerequisite
Foxconn Capital Limited	Unrestricted, but in accordance to local laws and regulations as prerequisite
Foxconn Corporation	Unrestricted, but in accordance to local laws and regulations as prerequisite
Foxconn CZ s.r.o.	Processing and Manufacture of Electronic Products
Foxconn Digital Manufacturing Solutions, S.A. de C.V.	Unrestricted, but in accordance to local laws and regulations as prerequisite
Foxconn DRC s.r.o	Unrestricted, but in accordance to local laws and regulations as prerequisite
Foxconn Electronics, Inc.	Unrestricted, but in accordance to local laws and regulations as prerequisite
Foxconn eMS, Inc.	Unrestricted, but in accordance to local laws and regulations as prerequisite
Foxconn Energy Holdings Limited	Unrestricted, but in accordance to local laws and regulations as prerequisite
Foxconn Europe Digital Solutions s.r.o.	Unrestricted, but in accordance to local laws and regulations as prerequisite

Company Name	Business Scope
Foxconn European Manufacturing Services s.r.o.	Unrestricted, but in accordance to local laws and regulations as prerequisite
Foxconn Holding Limited	Unrestricted, but in accordance to local laws and regulations as prerequisite
Foxconn Holdings B.V.	Unrestricted, but in accordance to local laws and regulations as prerequisite
Foxconn Hon Hai Technology India Mega Development Private Limited	Unrestricted, but in accordance to local laws and regulations as prerequisite
Foxconn Image & Printing Product Pte. Ltd.	General wholesale trade (Including general importers and exporters)
Foxconn Industrial Internet (Japan) Co,.Ltd.	Household/industrial electronic equipment, computers, optical equipment, metal processing machinery, glass/ceramic manufacturing machinery, plastic molding processing machinery, and related parts manufacturing technology investigation, research, development. Comissioned technical services such as research and development and training; various products and parts manufacturing and sales of the preceding; Tools import/Export and after-sales service; shareholding, trading and other investment businesses; all activities related to the aforementioned businesses.
Foxconn Interconnect	Unrestricted, but in accordance to local laws and regulations as prerequisite
Technology Japan Co., Ltd. Foxconn Interconnect	
Technology Limited	Unrestricted, but in accordance to local laws and regulations as prerequisite
Foxconn Interconnect Technology Singapore Pte. Ltd.	Wholesale of computer hardware and peripheral equipment (except cybersecurity related hardware and peripheral equipment)
Foxconn International Investment Corporation	Unrestricted, but in accordance to local laws and regulations as prerequisite
Foxconn Japan Co., Limited	Import end Export, Manufacture, Sale of Electrical Components, Communication Machines; Provision of Electronic Technology-related Information and Guidance; All business related to the aforementioned businesses.
Foxconn Korea Limited	Unrestricted, but in accordance to local laws and regulations as prerequisite
Foxconn OE Technologies Inc.	Sales+Purchases+R&D
Foxconn OE Technologies Singapore Pte. Ltd.	Manufacture of compters and peripheral
Foxconn Poland Sp. z o.o	Manufacturing
Foxconn Precision Imaging Pte Ltd	Retail sale of cameras and oter photographic goods. Whlesale of electronic components.
Foxconn Precision International Limited	Unrestricted, but in accordance to local laws and regulations as prerequisite
Foxconn Rus, LLC	Other wholesale trade;Rendering services of assembly, repair, and maintenance of miscellaneous eletrical machinery not included in other groups;Production of electric and radio elements and electric vacuum devices
Foxconn SA B.V.	Unrestricted, but in accordance to local laws and regulations as prerequisite
Foxconn Singapore Pte Ltd	Manufacture of computers and peripheral equipment N.E.C
Foxconn Slovakia, spol. s r.o.	Unrestricted, but in accordance to local laws and regulations as prerequisite
Foxconn Technology (India) Private Limited	Trading, Assembly
Foxconn Technology CZ s.r.o.	Unrestricted, but in accordance to local laws and regulations as prerequisite
Foxconn Technology India Development Private Limited	Unrestricted, but in accordance to local laws and regulations as prerequisite
Foxconn Technology Malaysia Sdn. Bhd.	Unrestricted, but in accordance to local laws and regulations as prerequisite
Foxconn TR Teknoloji San. Ltd. Şti.	Assemble desktop

Company Name	Business Scope
Foxconn Ventures Holdco	Other holding companies
Foxconn Ventures II Pte. Ltd.	Other business support service activities
Foxconn Ventures Pte. Ltd.	Other holding companies
Foxconn MOEBG Industri a de Eletronicos Ltda	Unrestricted, but in accordance to local laws and regulations as prerequisite
Foxconn/HonHai Logistics Califonia LLC	Unrestricted, but in accordance to local laws and regulations as prerequisite
Foxconn/HonHai Logistics Texas LLC	Unrestricted, but in accordance to local laws and regulations as prerequisite
FOXIA INC.	Unrestricted, but in accordance to local laws and regulations as prerequisite
Foxteq (UK) Limited	Unrestricted, but in accordance to local laws and regulations as prerequisite
Foxteq Holdings Inc.	Unrestricted, but in accordance to local laws and regulations as prerequisite
Foxteq Integration Inc.	Unrestricted, but in accordance to local laws and regulations as prerequisite
Foxteq Mexico Developer S.A. de C.V.	Mexico "Free Trade Zone" administrator
Foxteq Services India Private Limited	Repair Services
Foxteq Services Japan Corporation	Manufacturing, repairing, and trading of computers and peripheral equipment;manufacturing, repairing, and trading of electronic parts and electronic equipment;manufacturing, repairing, and trading of information and communication equipment / household appliances;sale of antiquities; all related businesses with the aforementioned businesses.
Fu Hong Enterprises Limited	Unrestricted, but in accordance to local laws and regulations as prerequisite
Fu Jin Ji Co., Ltd.	Unrestricted, but in accordance to local laws and regulations as prerequisite
FU JIN JI NETWORK SCIENCE TECHNOLOGY (VIETNAM) COMPANY LIMITED	Machine Commerce
FU LIAN NET (VIETNAM) COMPANY LIMITED	E-Commerce
Fu Lian Net International (Hong Kong) Limited	Unrestricted, but in accordance to local laws and regulations as prerequisite
Fu Lian Net International Ecommerce Limited	Unrestricted, but in accordance to local laws and regulations as prerequisite
FUCHUAN CO., LTD.	Investment, Development and Production of Yongfu-Pingchuan 2 <sup>nd</sup> Industrial Zone
FUGIANG CO., LTD	Engineering construction, infrastructure construction of industrial areas, residents, service trade areas, living and entertainment areas; operating industrial areas, residential areas, service industries: greening construction, recycling, processing of industrial waste; leasing finished product projects; leasing or selling factories; Civil transportation, roads and bridges, water conservancy, sewers and 35KV power facilities; goods trading, sending and receiving services, rental warehouses; housing operations (construction, renovation of houses for sale or lease); operation of construction materials; cargo agency and consignment
FUHONG Precision Component (Bac Giang) Limited	Production and operation of various types of plugs and sockets, plastics, molds and related parts, telecommunications plug-ins, computer network connectionplug-ins, instrumentation equipment, computer parts and components automated manufacturing equipment; production and operation of other new electroniccomponents and power electronics devices, photoelectric devices; production and operation of computer mainframe components, computer cooling devices,data communication multimedia system equipment.
Full Bonus International Limited	Unrestricted, but in accordance to local laws and regulations as prerequisite
Fullertain Information Technologies Limited	Unrestricted, but in accordance to local laws and regulations as prerequisite
FUNING Precision Component Co., LTD.	Manufacturing / Research / Management / Design of various electronic components and molds

Company Name	Business Scope
Fushan Technology	
<u> </u>	Manufacturing
Company	
FUSING International Inc.	Unrestricted, but in accordance to local laws and regulations as prerequisite
FUSING International Inc. Pte. Ltd.	General wholesale trade (Including general importers and exporters)
Fuyu Precision Component	
Co.,Ltd.	Unrestricted, but in accordance to local laws and regulations as prerequisite
Gain Legend Investment Limited	Unrestricted, but in accordance to local laws and regulations as prerequisite
GENCONN BIOTECH UK LIMITED	Biological Testing and Chip Sales
Genuine Giant Limited	Unrestricted, but in accordance to local laws and regulations as prerequisite
Giant Wealth Holdings Limited	Unrestricted, but in accordance to local laws and regulations as prerequisite
Global Delivery Service Holdings Limited	Unrestricted, but in accordance to local laws and regulations as prerequisite
GLOBAL SERVICES SOLUTIONS s.r.o.	Unrestricted, but in accordance to local laws and regulations as prerequisite
Glorious Moon International Limited	Unrestricted, but in accordance to local laws and regulations as prerequisite
Glorious Prospect Enterprises Limited	Unrestricted, but in accordance to local laws and regulations as prerequisite
Glory Star Investments Limited	Unrestricted, but in accordance to local laws and regulations as prerequisite
Gold Charm Limited	Unrestricted, but in accordance to local laws and regulations as prerequisite
Golden Harvest Management Limited	Unrestricted, but in accordance to local laws and regulations as prerequisite
Golden Tiger Precision Inc.	Unrestricted, but in accordance to local laws and regulations as prerequisite
Granco Industrial Limited	Unrestricted, but in accordance to local laws and regulations as prerequisite
Grand Champion Trading Limited	Unrestricted, but in accordance to local laws and regulations as prerequisite
Grand Decade Holdings Limited	Unrestricted, but in accordance to local laws and regulations as prerequisite
Grand Deluxe Limited	Unrestricted, but in accordance to local laws and regulations as prerequisite
Grand Occasion International Limited	Unrestricted, but in accordance to local laws and regulations as prerequisite
Great Promote Limited	Unrestricted, but in accordance to local laws and regulations as prerequisite
Great Sign Investments Limited	Unrestricted, but in accordance to local laws and regulations as prerequisite
Hampden Investments Limited	Unrestricted, but in accordance to local laws and regulations as prerequisite
HCC Teletron (HK) Technology Co., Limited	Unrestricted, but in accordance to local laws and regulations as prerequisite
HCM International Company	Unrestricted, but in accordance to local laws and regulations as prerequisite
HCS Audio Technology Limited	Unrestricted, but in accordance to local laws and regulations as prerequisite
Healthconn Corp.	Unrestricted, but in accordance to local laws and regulations as prerequisite
Healthconn Limited	Unrestricted, but in accordance to local laws and regulations as prerequisite
Healthconn US Corp.	Holding
Healthvegie Holding Pte. Ltd.	Other Holding companies
Healthy Time Group Limited	Unrestricted, but in accordance to local laws and regulations as prerequisite

Company Name	Business Scope
Heroic Legend Enterprises	Unrestricted, but in accordance to local laws and regulations as prerequisite
Limited	Officerricted, but in accordance to local laws and regulations as prerequisite
High Command Holdings Limited	Unrestricted, but in accordance to local laws and regulations as prerequisite
High Precision Holdings Limited	Unrestricted, but in accordance to local laws and regulations as prerequisite
High Smart Limited	Unrestricted, but in accordance to local laws and regulations as prerequisite
Hightech Electronics Components Inc.	Unrestricted, but in accordance to local laws and regulations as prerequisite
Hinco Holdings Limited	Unrestricted, but in accordance to local laws and regulations as prerequisite
Hong Fu Chang Holdings Co., Limited	Unrestricted, but in accordance to local laws and regulations as prerequisite
Hong Jin Chang Holdings Co., Limited	Unrestricted, but in accordance to local laws and regulations as prerequisite
Hong Kong Ennopower Information Technology Co., Limited	Unrestricted, but in accordance to local laws and regulations as prerequisite
HONG YANG HOLDING LTD	Unrestricted, but in accordance to local laws and regulations as prerequisite
Hong Yang Intelligent Technology CO., LTD.	Unrestricted, but in accordance to local laws and regulations as prerequisite
Hoxton Limited	Unrestricted, but in accordance to local laws and regulations as prerequisite
ICI Cayman Limited	Unrestricted, but in accordance to local laws and regulations as prerequisite
Icreate Investments Limited	Unrestricted, but in accordance to local laws and regulations as prerequisite
ICSA, Inc.	Unrestricted, but in accordance to local laws and regulations as prerequisite
iFP Green Technology	Wholesale of computers, peripheral equipment and software. Wholesale of electronic and
(Netherlands) B.V.	communication equipment and related parts. Wholesale of other waste and scrap.
iFP Green Technology (US) Inc.	Unrestricted, but in accordance to local laws and regulations as prerequisite
iFP Green Technology Limited	Trading
iFP Green Technology Pte. Ltd.	Wholesale of computer hardware and peripheral equipment     Repair and maintenance of computer hardware, data processing equipment and computer peripherals
Immense Talent Limited	Unrestricted, but in accordance to local laws and regulations as prerequisite
InFocus Consumer International Pte. Limited	General Wholesale Trade (including general importers and exporters)
Ingrasys (Singapore) Pte. Ltd.	Manufacture of computers and data processing equipment except computer peripheral equipment.
Ingrasys Technology Korea, Inc.	Server, computer, Import & Export
Ingrasys Technology USA Inc.	Computer Servers and Computer Storage Equipment
Innocom Electronics India Private Limited	Unrestricted, but in accordance to local laws and regulations as prerequisite
Innomaxx Pte. Limited	Retail sale of handphones and other telecommunication apparatus
INNOVATIVE MEDIA LIMITED	Unrestricted, but in accordance to local laws and regulations as prerequisite
In-Output Precision Industrial Limited	Unrestricted, but in accordance to local laws and regulations as prerequisite
IPL International Limited	Unrestricted, but in accordance to local laws and regulations as prerequisite
Ji Zhi International Holdings Co., Ltd.	Unrestricted, but in accordance to local laws and regulations as prerequisite
Jin Ji Full Internet Of Things Security Data Co., Ltd.	Unrestricted, but in accordance to local laws and regulations as prerequisite

Company Name	Business Scope
Jin Ji Full Precision Co.,	Unwestricted but in accordance to level laws and recordations
Ltd.	Unrestricted, but in accordance to local laws and regulations as prerequisite
Jin Ji Full Precision Machinery Co., Ltd.	Unrestricted, but in accordance to local laws and regulations as prerequisite
Jin Ji Tiger Investment Holding Co., Ltd.	Unrestricted, but in accordance to local laws and regulations as prerequisite
ЛІZHUN PRECISION (H.K.) LIMITED	Unrestricted, but in accordance to local laws and regulations as prerequisite
Joy Even Holdings Limited	Unrestricted, but in accordance to local laws and regulations as prerequisite
Jumbo Rise Management Limited	Unrestricted, but in accordance to local laws and regulations as prerequisite
Jusda (Hong Kong) Holdings Limited	Unrestricted, but in accordance to local laws and regulations as prerequisite
JUSDA (SINGAPORE) PTE. LTD.	Value added logistics providers. Other holding companies
Jusda Europe s.r.o.	Unrestricted, but in accordance to local laws and regulations as prerequisite
Jusda India Supply Chain Management Private Limited	Unrestricted, but in accordance to local laws and regulations as prerequisite
Jusda International Holdings Limited	Unrestricted, but in accordance to local laws and regulations as prerequisite
Jusda International Limited	Logistics, Warehousing, Investment Holding & Trading
Jusda International Supply Chain Management (Vietnam) Company Limited	Logistics
Jusda NL, B.V.	Logistics, Warehousing
JUSDA SOUTH AFRICA SUPPLY CHAIN MANAGEMENT	Logistics, Warehousing
JUSDA SUPPLY CHAIN MANAGEMENT CORPORATION	Logistics, Warehousing
JUSDA SUPPLY CHAIN MANAGEMENT MEXICO S. DE R.L. DE C.V.	Logistics, Warehousing
KCT Engineering Co., Ltd.	Unrestricted, but in accordance to local laws and regulations as prerequisite
Key Master Investments Limited	Unrestricted, but in accordance to local laws and regulations as prerequisite
Kick2real Holdings Corporation Ltd.	Unrestricted, but in accordance to local laws and regulations as prerequisite
Lacamas Life Sciences, Inc.	Development, Manufacture, Sale, Import and Export of Medical Equipment and Related Software
Leap Charm Limited	Unrestricted, but in accordance to local laws and regulations as prerequisite
LEAPSY INTERNATIONAL LTD	Unrestricted, but in accordance to local laws and regulations as prerequisite
LIKOM DE MEXICO S.A DE C.V.	Processing on Order/Assembly
Linker, Foerster & Partners Company Ltd	Unrestricted, but in accordance to local laws and regulations as prerequisite
Linksys Cayman, LLC	Unrestricted, but in accordance to local laws and regulations as prerequisite
Linksys HK Limited	Import and Export of Consumer Electronic Products and Related Components.
Linksys Holdings, Inc.	Unrestricted, but in accordance to local laws and regulations as prerequisite
Linksys PTE LTD	Import and Export of Consumer Electronic Products and Related Components.
	Import and Export of Consumer Electronic Products and Related Components.

Company Name	Business Scope
Linksys USA, Inc.	Import and Export of Consumer Electronic Products and Related Components.
Lockfast Finance Limited	Unrestricted, but in accordance to local laws and regulations as prerequisite
Long Ample Limited	Unrestricted, but in accordance to local laws and regulations as prerequisite
Luckfine Limited	Unrestricted, but in accordance to local laws and regulations as prerequisite
Lucky Court Group Limited	Unrestricted, but in accordance to local laws and regulations as prerequisite
Lyell International Limited	Unrestricted, but in accordance to local laws and regulations as prerequisite
Margini Holdings Limited	Unrestricted, but in accordance to local laws and regulations as prerequisite
Maxwell Holdings Limited	Unrestricted, but in accordance to local laws and regulations as prerequisite
Mega Star Investments Limited	Unrestricted, but in accordance to local laws and regulations as prerequisite
Mega Well Limited	Unrestricted, but in accordance to local laws and regulations as prerequisite
Metro Victory Limited	Unrestricted, but in accordance to local laws and regulations as prerequisite
Mexus Solutions Inc.	Unrestricted, but in accordance to local laws and regulations as prerequisite
Mobile Drive Holdings Limited	Unrestricted, but in accordance to local laws and regulations as prerequisite
MYDAY VIETNAM	Unrestricted, but in accordance to local laws and regulations as prerequisite
COMPANY LIMITED	Officerricted, but in accordance to local laws and regulations as prerequisite
New Beyond Maximum Industrial Limited	Unrestricted, but in accordance to local laws and regulations as prerequisite
New Cypress Industries Limited	Unrestricted, but in accordance to local laws and regulations as prerequisite
New Hero Enterprises Limited	Unrestricted, but in accordance to local laws and regulations as prerequisite
New Merry Investments Limited	Unrestricted, but in accordance to local laws and regulations as prerequisite
New Wealth Industrial Limited	Unrestricted, but in accordance to local laws and regulations as prerequisite
New Wing Interconnect Technology (Bac Giang) Co., Limited	Unrestricted, but in accordance to local laws and regulations as prerequisite
NJI Development LLC	Unrestricted, but in accordance to local laws and regulations as prerequisite
Norwich Limited	Unrestricted, but in accordance to local laws and regulations as prerequisite
Novel Set Limited	Unrestricted, but in accordance to local laws and regulations as prerequisite
NSG Technology Inc.	Unrestricted, but in accordance to local laws and regulations as prerequisite
NWE Technology,Inc.	Unrestricted, but in accordance to local laws and regulations as prerequisite
NWEA LLC	Unrestricted, but in accordance to local laws and regulations as prerequisite
NxAI Technology Corporation	Unrestricted, but in accordance to local laws and regulations as prerequisite
	Unrestricted, but in accordance to local laws and regulations as prerequisite
Oriental Dragon Holdings Limited	Unrestricted, but in accordance to local laws and regulations as prerequisite
Outstanding Growth Technology Limited	Unrestricted, but in accordance to local laws and regulations as prerequisite
Pacific Wealth Consultants Limited	Unrestricted, but in accordance to local laws and regulations as prerequisite
PCE Paragon Solutions (Mexico) S.A de C.V.	Processing on Order/Assembly
PCE Paragon Solutions (USA) Inc.	Unrestricted, but in accordance to local laws and regulations as prerequisite
PCE Paragon Solutions Kft.	Unrestricted, but in accordance to local laws and regulations as prerequisite
PCE Technology de Juárez S.A. de C.V.	Processing on Order/Assembly

Company Name	Business Scope
PCE Technology Inc.	Unrestricted, but in accordance to local laws and regulations as prerequisite
Pioneer Champion Limited	Unrestricted, but in accordance to local laws and regulations as prerequisite
POLIGHT HOLDING LIMITED	Unrestricted, but in accordance to local laws and regulations as prerequisite
Power Chain Investments Limited	Unrestricted, but in accordance to local laws and regulations as prerequisite
Power Filled Limited	Unrestricted, but in accordance to local laws and regulations as prerequisite
Power-All Networks Limited	Unrestricted, but in accordance to local laws and regulations as prerequisite
Precision Technology Investments Pte Ltd	Bank/Financial Holding Companies
Premier Image Technology (H.K.) Limited	Sale of Cameras and related Parts.
Prime Rich Holdings Limited	Unrestricted, but in accordance to local laws and regulations as prerequisite
Profit Excel Group Limited	Unrestricted, but in accordance to local laws and regulations as prerequisite
Profit New Limited	Unrestricted, but in accordance to local laws and regulations as prerequisite
Proper Charm Limited	Unrestricted, but in accordance to local laws and regulations as prerequisite
Prospect Right Limited	Unrestricted, but in accordance to local laws and regulations as prerequisite
PT SHARP JUSDA LOGISTICS INDONESIA	Management Consultancy
Q-Edge Corporation	Unrestricted, but in accordance to local laws and regulations as prerequisite
Qhub Logistics Corporation	Unrestricted, but in accordance to local laws and regulations as prerequisite
Radiant Blossom Limited	Unrestricted, but in accordance to local laws and regulations as prerequisite
Retrofit One Limited Partnership	Unrestricted, but in accordance to local laws and regulations as prerequisite
Rich Dreams Network Technology Limited	Unrestricted, but in accordance to local laws and regulations as prerequisite
Rich Excel International Limited	Unrestricted, but in accordance to local laws and regulations as prerequisite
Rich Pacific Holdings Limtied	Unrestricted, but in accordance to local laws and regulations as prerequisite
Right On Time Limited	Unrestricted, but in accordance to local laws and regulations as prerequisite
Rise Soon Investments Limited	Unrestricted, but in accordance to local laws and regulations as prerequisite
Rising Stars Mobile India Private Limited	Manufacture of mobile phones / hand phones, telecommunication devices such as palmtops, smart watches, wearable computers, electronic books, wireless electronic devices, accessories thereof and electronic products whatever name called including its software licensing, programming
Robot Holding Co., Limited	Unrestricted, but in accordance to local laws and regulations as prerequisite
Robust Sino Ventures Limited	Unrestricted, but in accordance to local laws and regulations as prerequisite
Rocombe Limited	Unrestricted, but in accordance to local laws and regulations as prerequisite
Rosy Ace Limited	Unrestricted, but in accordance to local laws and regulations as prerequisite
Rosy Track Limited	Unrestricted, but in accordance to local laws and regulations as prerequisite
Rotunda International Limited	Unrestricted, but in accordance to local laws and regulations as prerequisite
S&B Industry, Inc.	Manufacturing
SafeDX s.r.o.	Unrestricted, but in accordance to local laws and regulations as prerequisite
ScienBiziP Consulting Inc.	Unrestricted, but in accordance to local laws and regulations as prerequisite
Scientific-Atlanta de Mexico S. de R. L. de C. V.	Processing on Order/Assembly

Company Name	Business Scope
Sharp FMSG Life Science	
Company KY	Holding Company
Sharp Jusda Logistics	Public warehousing and general store of all goods, inventory management, industrial physical
(France)	distribution, order preparation, handling, all logistics platform services
Sharp Jusda Logistics	Supply Chain Management, Import, Warehouse, Distributin etc
(Germany) GmbH	Suppry Chain Management, Import, Waterlouse, Distributin etc
SHARP JUSDA	
LOGISTICS (HONG	Logistics, Warehousing, Investment Holding & Trading
KONG) CO., LIMITED	
Sharp Jusda Logistics	Storage in distribution centres and other Storage (not in tanks, refrigerated warehouses etc.)
(Netherlands) B.V.	Freight transport by road (no removal services)
Sharp Jusda Logistics	Logistics
(Philippine) Corp.	
SHARP JUSDA	Warehouse storage,air forwarder,ocean forwarder,truck delivery, customs broker,logistics
LOGISTICS (THAILAND)	services
CO., LTD.	
Sharp Jusda Logistics Corp.	Logistics, Land Transportation, Shipping, Aviation related Agency, Warehousing, Customs Clearance, Logistics Related Consulting, Damage Insurance and Insurance Agency for Vehicle Damage Compensation, General Important and Export Trade Operations.
SHARP JUSDA	
LOGISTICS	Unrestricted, but in accordance to local laws and regulations as prerequisite
CORPORATION(US)	
Sharp Jusda Logistics	transportation, logistic, container, postage,land transport, sea freight, air freight, logistic
Holding (Thailand) Co., Ltd.	management, distribution of products, warehouse
SHARP JUSDA	Warehouse storage,air forwarder,ocean forwarder,truck delivery, customs broker,logistics
LOGISTICS MALAYSIA	services
SDN. BHD.	
Sharp Jusda Logistics	transportation, logistic, container, postage, land transport, sea freight, air freight, logistic
Operation (Thailand) Co., Ltd.	management, distribution of products, warehouse
Sharp Life Science (EU)	Development, Manufacture, Sale, Import and Export of Medical Equipment and Related
Limited	Software
ShunSin Technology (Bac	
Giang, Vietnam) Limited	Manufacture of optical transceiver modules.
ShunSin Technology	
(Samoa) Corporation	Unrestricted, but in accordance to local laws and regulations as prerequisite
Limited	
ShunSin Technology	
Holdings (Hong Kong)	Unrestricted, but in accordance to local laws and regulations as prerequisite
Limited	
ShunSin Technology	TT 4:411.4: 1 4.1.11 1 1.4: 1:2
Holdings Limited	Unrestricted, but in accordance to local laws and regulations as prerequisite
ShunYun Technology (Ha	Manufacture of optical transceiver modules.
Noi, Vietnam) Limited	iviandracture of optical transcerver modules.
ShunYun Technology	Unrestricted, but in accordance to local laws and regulations as prerequisite
Holdings Limited	om estretes, out in accordance to rocar tand and regulations as prorequisite
SiCOM China Limited	Unrestricted, but in accordance to local laws and regulations as prerequisite
SiCOM Europe Limited	Unrestricted, but in accordance to local laws and regulations as prerequisite
Signal Communications	Unrestricted, but in accordance to local laws and regulations as prerequisite
Holdings Limited	omesariotes, out in accordance to local laws and regulations as prerequisite
Signal Communications Limited	Trading and development of CCTV products
Simply Smart Limited	Unrestricted, but in accordance to local laws and regulations as prerequisite
SIO International	· · · · · ·
Wisconsin, Inc.	Unrestricted, but in accordance to local laws and regulations as prerequisite
SJL AUSTRALIA PTY LTD	Unrestricted, but in accordance to local laws and regulations as prerequisite
Skilltop Limited	Unrestricted, but in accordance to local laws and regulations as prerequisite
1	, 5 1 1

Company Name	Business Scope
Smart Board Holdings Pte.	
Ltd.	Unrestricted, but in accordance to local laws and regulations as prerequisite
SMART Technologies (APAC) Inc.	Sales Support
SMART Technologies (EMEA) Inc.	Sales Support
SMART Technologies (France) SAS	Sales Support
SMART Technologies (GB) Limited	Sales Support
SMART Technologies (Germany) GmbH	Sales Support
SMART Technologies (Middle East) FZE	Sales Support
SMART Technologies (Seattle) Inc.	Research & Development
SMART Technologies (Singapore) Private Limited	Sales Support
SMART Technologies Corporation	Sales Support
SMART Technologies Inc.	Developer and manufacturer of interactive white boards and touch panels.
SMART Technologies India Promotional and Marketing Services Private Limited	Sales Support
	Developer and manufacturer of interactive white boards and touch panels.
Smart Top International Limited	Unrestricted, but in accordance to local laws and regulations as prerequisite
Socie Technology (BVI) Ltd.	Unrestricted, but in accordance to local laws and regulations as prerequisite
Socle Technology (Samoa) Ltd.	Unrestricted, but in accordance to local laws and regulations as prerequisite
Software & Service Limited	Unrestricted, but in accordance to local laws and regulations as prerequisite
SP International, Inc.	Unrestricted, but in accordance to local laws and regulations as prerequisite
Star Vision Precision Limited	Unrestricted, but in accordance to local laws and regulations as prerequisite
Star Vision Technology Limited	Unrestricted, but in accordance to local laws and regulations as prerequisite
Strength Luck Limited	Unrestricted, but in accordance to local laws and regulations as prerequisite
Success World Holdings Limited	Holding Company
Super Fast Group Limited	Unrestricted, but in accordance to local laws and regulations as prerequisite
Super Wealth Limited	Unrestricted, but in accordance to local laws and regulations as prerequisite
Sutech Holdings Limited	Unrestricted, but in accordance to local laws and regulations as prerequisite
Synergy Integration Technology (SAMOA), Inc.	Unrestricted, but in accordance to local laws and regulations as prerequisite
Talent Sky Holdings Limited	Unrestricted, but in accordance to local laws and regulations as prerequisite
TeleEye Corporation	Unrestricted, but in accordance to local laws and regulations as prerequisite
TeleEye Health Care Limited	Unrestricted, but in accordance to local laws and regulations as prerequisite
Timely Fame Limited	Unrestricted, but in accordance to local laws and regulations as prerequisite
TMJ Technology Co., Ltd.	Unrestricted, but in accordance to local laws and regulations as prerequisite
TNS Limited	Unrestricted, but in accordance to local laws and regulations as prerequisite
TNS Mobile India Private	, , , ,
Limited	Sales and marketing

Company Name	Business Scope
TNS Mobile Oy	Sales
Tongrand Limited	Unrestricted, but in accordance to local laws and regulations as prerequisite
Top Dynamic Limited	Unrestricted, but in accordance to local laws and regulations as prerequisite
TOP STEP ENTERPRISES LIMITED	Unrestricted, but in accordance to local laws and regulations as prerequisite
Topford International Limited	Unrestricted, but in accordance to local laws and regulations as prerequisite
Topper World Investments Limited	Unrestricted, but in accordance to local laws and regulations as prerequisite
TradeDX, s.r.o.	Unrestricted, but in accordance to local laws and regulations as prerequisite
Transluck Holding Limited	Unrestricted, but in accordance to local laws and regulations as prerequisite
Tripleheads International Limited	Unrestricted, but in accordance to local laws and regulations as prerequisite
Union Wide Enterprises Limited	Unrestricted, but in accordance to local laws and regulations as prerequisite
Universal Field International Limited	Unrestricted, but in accordance to local laws and regulations as prerequisite
Ur Materials Co., Ltd.	Unrestricted, but in accordance to local laws and regulations as prerequisite
VaultDX s.r.o	Unrestricted, but in accordance to local laws and regulations as prerequisite
View Great Limited	Unrestricted, but in accordance to local laws and regulations as prerequisite
VP Assets Limited	Photonics Marketing and Trading
VP Dynamics Labs (Mobile) Limited	Photonics R&D, Marketing, Investment and Trading
Wcube Co.,Ltd.	Unrestricted, but in accordance to local laws and regulations as prerequisite
WELL BUILT HOLDINGS LIMITED	Unrestricted, but in accordance to local laws and regulations as prerequisite
Wexteq Corporation	Unrestricted, but in accordance to local laws and regulations as prerequisite
Wide Ranging Investments Limited	Unrestricted, but in accordance to local laws and regulations as prerequisite
WIN WORLD ENTERPRISES LIMITED	Unrestricted, but in accordance to local laws and regulations as prerequisite
Wise Excel Limited	Unrestricted, but in accordance to local laws and regulations as prerequisite
Wonderful Stars Pte. Ltd.	Wholesales of handphones and other telecommunications equipment (eg smart watches, wearable computer and electronic books). Other holding companies
Worthy Ray Limited	Unrestricted, but in accordance to local laws and regulations as prerequisite
Xingfox Energy (Cayman) Technology Co., Ltd.	Unrestricted, but in accordance to local laws and regulations as prerequisite
Yanhorn Industries Limited	Unrestricted, but in accordance to local laws and regulations as prerequisite
Yick Fung Investments Limited	Unrestricted, but in accordance to local laws and regulations as prerequisite
Yuzhan Precision Technology Japan Co., Ltd.	Electronic Component Sales and Import/Expor;Information Communication Devices Sales and Import/Export;Information and Guidance provider for Electronic Technology;Product Maintenance and After-sales Service;All Related Business and Operations related to the Aforementioned.
Zettmage Technologies Japan Inc.	Semiconductors research and development; provide semiconductor design services; import and export of semiconductors; All Related Business and Operations related to the Aforementioned.
Zone Beyond Limited	Unrestricted, but in accordance to local laws and regulations as prerequisite
Lih Shtun International Investments Limited	Investment.

Company Name	Business Scope
Syntrend Lifestyle Co.	Computing Equipments Installation Construction., Wholesale of Household Appliance., Wholesale of Precision Instruments., Wholesale of Computing and Business Machinery Equipment., Wholesale of Telecom Instruments., Wholesale of Computer Software., Retail sale of Food and Grocery., Retail sale of Stationery Articles, Musical Instruments and Educational Entertainment Articles., Retail Sale of Household Appliance., Retail sale of Computing and Business Machinery Equipment., Retail Sale of Precision Instruments., Retail Sale of Telecom Instruments., Retail Sale of Photographic Equipment., Retail Sale of Computer Software., Retail Sale of Electronic Materials., Department Stores., Retail Business Without Shop., Coffee/Tea Shops and Bars., Restaurants., Intellectual Property., Parking Garage Business., Real Estate Rental and Leasing., Management Consulting Services., Other Consultancy., Software Design Services., Data Processing Services., Digital Information Supply Services., General Advertising Services., Product Designing., Management System Verification., Manpower Services., Book Publishers., Audio Tape and Record Publishers., Software Publication., Arts and Literature Service., Agents and Managers for Performing Arts, Entertainers, and Models., Live house., Recreational Activities grounds and Facilities., Computer Recreational Activities., Exhibition Services., Rental and Leasing Business.
SYNTREND CREATIVE PARK CO., LTD.	Computers and Computing Peripheral Equipments Manufacturing., Computing Equipments Installation Construction., Wholesale of Computing and Business Machinery Equipment., Wholesale of Computer Software., Retail sale of Food and Grocery. Retail sale of Stationery Articles, Musical Instruments and Educational Entertainment Articles., Retail sale of Computing and Business Machinery Equipment., Retail Sale of Photographic Equipment., Retail Sale of Computing and Business Machinery Equipment., Retail Sale of Photographic Equipment., Retail Sale of Computer Software., Retail Sale of Electronic Materials., Retail Business Without Shop., Coffee/Tea Shops and Bars., Restaurants., Software Design Services., Data Processing Services., Digital Information Supply Services., Management System Verification., Software Publication., Computer Recreational Activities., Parking Garage Business., Wholesale of Household Appliance., Wholesale of Precision Instruments., Retail Sale of Household Appliance., Retail Sale of Precision Instruments., Real Estate Rental and Leasing., Rental and Leasing Business., Office Machines Manufacturing., Wholesale of Telecom Instruments., Retail Sale of Telecom Instruments., Wholesale of Drugs, Medical Goods., Retail sale of Medical Equipments., Department Stores., Intellectual Property., Management Consulting Services., Other Consultancy., General Advertising Services., Product Designing., Manpower Services., Book Publishers., Audio Tape and Record Publishers., Arts and Literature Service., Agents and Managers for Performing Arts, Entertainers, and Models., Live house., Recreational Activities grounds and Facilities., Exhibition Services
WWW (JinCheng) Co., Ltd.	Development, Design, Manufacturing, Sales and Supporting services for Precision Optical Imaging, Display Components and Modules, Imaging Equipment and Key Components, New Electronics Components and Cameras.
Triple Win Technology(ShenZhen) Co., Ltd.	Software Design and Development, Communication Network Design, Software / Hardware System Consolidation and Supporting Services, Related Technology Consultation Services. Manufacturing and Operation of Optoelectronic Devices, Sensitivity Components, Semiconductors, Optoelectronic Materials, New Display Devices and the Parts and Components of the Aforementioned. Development, Manufacturing of Digital Cameras and Key Components. The Import / Export of the Aforementioned, Wholesale Operations and related Supporting Services. Smart Wearable Devices, Smart Home Electronics, Micro Projectors. Non-quota Authorization Management, Export of Purchases Non-Franchised Products.
Shanghai Topone Logistics Co., Ltd.	Freight,Freight Forwarding,Warehousing Services,Car Rentals.
WangHui Trading (ShangHai) Co., Ltd.	Home Appliances, Electronic Products and Accessories, Computer Software, Network Equipment, Camera and Equipment, Toys, Food, Cosmetics and Hygiene Products, Medical Equipment, Cleaning Supplies, Household Items, Daily Goods Sales, Sheet Metal Products, Metal Materials, Optical materials, Environmental Protection Equipment, Chemical Products, textile raw materials, knitted textiles, hardware and electrical equipment, Mechanical Equipment, Paper Pulp, rubber and plastic products, auto parts sales, Exhibition Services, Warehouse Management, Engaged in Import / Export Businesses of Goods And Technology, After-Sales Technical Consulting And Maintenance Business, Technical Consulting, Technical Services, , Electronic Product Maintenance in the field of Electronic Product Testing. Engaged in technology development, consulting, service and transfer in the field of environmentally friendly new materials, research and development and sales of plastic materials.

Company Name	Business Scope
ShangHai KeTaiHuaJie Investment Co., Ltd.	Computer Software / Hardware Research and Development, Design, Production, Sales, System Integration, and Related Technical Consultation and Technical Services, ,Communication Equipment, Electronic Equipment, Integrated Circuit Research and Development, Design, Sales, and Related Technical,Engaged in Import / Export Businesses of Goods And Technology.
Shanghai Zhuxuntong Import & Export Co., Ltd.	Import / Export Businesses of Goods And Technology,E-commerce, Supply Chain Management Services, computer technology developments, consultation, transfers and services.,Business Management Consulting,electronic components,Electronic Products,Digital Products,Computer Hardware / Software and Supporting Equipment Sales.
ShangHai Foxconn Co., Ltd.	Research and Development, Design, and Related Technical Consultation Services for Electronic and Communication Products, Real Estate Development, Operation, Self-owned House Leasing, Property Management, Car Parks / Garage s Management.
Shanghai FU SHEN	Solar Power Technology Services, Power Supply, New Energy Technology Technical Consulting and Technical Services., Engaged in Import / Export Businesses of Goods And Technology.
Shanghai Fujingtong Business Factoring Ltd.	Export Factoring, Domestic Factoring and Commercial Factoring related Consultation Services, Credict Risk Management Platform Development.
Shanghai Fusharp Sales Co.,Ltd.	Sales of Hoome Appliances, Electronic Products, Instruments, Electromechanical Equipment, Automation Equipment, Mechanical Equipment, Environmental Protection Equipment, Purification Equipment, Environmental Technology, Purification Technology, Computer Technology Technical Services, Technical Consulting, Technology Transfer, Technology Development, Self-owned Equipment Rental, Engaged in Import / Export Businesses of Goods And Technology, Exhibition and Display Services, Business Management Consulting, Corporate Information Consulting.
ShangHai Fertile plan International Logistics Co., Ltd.	International and Domestic sea, air, land Cargo Transport Agency, warehousing, standard cargo handling, product management, separation and packaging business, Corporate Information Consulting Services, merchandise and technology Import / Export Business, electronic, communication equipment and semi-finished products, and parts repair and services, wholesale.
ShangHai PengZhan Investment Co., Ltd.	Investment Management Consulting (Except Brokerage Operations).
Shanghai Ganxing Logistics Co., Ltd.	General freight.Car Rentals, Warehouse Management, Sales of office supplies, knitted textiles, apparel, Electromechanical Equipment, chemical products, domestic freight forwarding, loading and unloading, transportation cargo packaging service, container leasing service.
TeleEye Digital Technology (Shenzhen) Co., Ltd.	Engaged in the research and development of digital systems,data transmission,digital audiovisual, recording and broadcasting products,producing and operating digital audiovisual / recording transmitters,digital audiovisual equipment,video cameras,PTZ lens controllers and related spare parts;Development and production of software and related computing software, and provision of related technical services;engaged in the import and export of goods and technology.
ShanXi Yuding Precision Technology Co., Ltd.	Production and operation of third-generation and subsequent generations of mobile communication systems, mobile phones, ,base stations,core network equipment and network detection equipment and their components,new electronic components and their accessories,portable medical electronic products,digital audio and video decoding equipment and their Components are engaged in the research ;development of metal and non-metallic materials and products,heat treatment and surface treatment process research and development, product mold design and manufacturing;Control processing-use consumables, equipment and applications;Engaged in bonded warehousing logistics,maintenance testing and after-sales services to provide related technical consulting and after-sales services, and sells the company's own products to engage in the import and export business of the above-mentioned related products; smart manufacturing upgrade, automation of complete factory lines, Automation Equipment, computer soft and hardware equipment, smart city systems, industrial manufacturing softwares; Industrial Robots technology development, Technology Consulting, transfers, R&D, design, manufacturing, salesand repairs; Import / Export Business.
Shanxi Kaopu Supply Chain Management Co., Ltd.	Supply chain management; parking lot services; import and export of goods; construction materials, decorative materials, hardware products, coal, coal products, Mechanical Equipment, electronic components, automobiles, auto parts, barreled lubricants, clothing, needle textile sales; Food Operation; Conference and exhibition services; general cargo storage, loading, unloading, handling; logistics information consultation; road cargo transportation.

Company Name	Business Scope
Shandong Topone Supply Chain Management Co., Ltd.	Supply chain management; Warehousing Services; packaging services; intelligent logistics system research and development, promotion, consulting services; general cargo road transportation; container road transportation; large cargo road transportation; cargo transportation agency; refrigerated truck road transportation; Car Rentals; sales, storage: Food; Sales: Steel.
Shandong Wangliu Logistics Co., Ltd.	Freight;special cargo transportation (container). Domestic Freight Forwarding;Mechanical Equipment Leasing;;Warehousing Services;cargo handling;wholesale: automotive supplies,Electronic Products;Car Rentals.
Shandong chengshang energy Co., LTD.	Sales of solar photovoltaic products; New Energy Power Station Technology Consulting; Solar Photovoltaic Power Generation.
Foxconn Data Technology Co., Ltd.	Industrial Internet technology, information transmission and data processing technology, computer software and hardware, health technology, biotechnology, medical technology, technical research and development of Medical Equipment technology, Technology Consulting, technical services, technology Technology Transfer; Internet-of-Things smart terminal Equipment, industrial automatic control electronic equipment, Industrial Robots, Automation Equipment research and development, Development, Sales, technical services; computer software and hardware, Sales of Instruments; electronic and intelligent engineering construction, Business Management Consulting, adult non-certified labor vocational skills Training, information system integration, network engineering Design, construction, Corporate Information Consulting (except securities, futures); Design, Production, agency, release: domestic advertising; Security Products and Parts, Servers, storage, video equipment, Data Terminal Equipment, Modem, wireless and wired terminal equipment, communication Network Equipment, Micro-Computer, Data Lines, Electronic Products and Parts, calculator interface equipment, Speakers and Parts research and development, Sales; Internet information services; import and export of goods and technology.
Gong Ye Fu Lian Foshan Zhizaogu Co., Ltd	R&D and Sales of high-end equipment and tools; R&D and Sales of Mechanical Equipment and core components; Intelligent manufacturing system development and solutions technical services; Information system Software Development, integration and technical services; Intelligent control system integration; Intelligent Design consulting and Renovation; Internet-of-Things technology development and sales; technology development and solution technical services in the field of communication technology; industrial Internet platform and computer technology development, technical services, Technology Consulting, Computer Hardware and Software and Supporting Equipment development and Sales; computer network and application engineering construction; artificial intelligence application software development; artificial intelligence general and industry application system development; smart city design, planning and consulting services; municipal engineering, water conservancy engineering, environmental protection engineering, steel structure engineering, fire protection Engineering planning, design, consulting and construction; construction, operation and maintenance of information infrastructure and urban information management platform; hospital management, R&D and sales of Class I, Class II, Class III Medical Equipment; "1+X" talent education and Training, teaching equipment research and development and Sales, education consulting; Incubation Services and Project Investment for Technology Companies.; Technical exchange, training, transfer, promotion; Import and Export Operations.
HengYang FuTaiHong Precision Industry Co., Ltd.	Information system integration services; computer technology, Internet technology technology, information technology technology development, transfer and services; Software Development; teaching equipment, Computer Software's Sales; career intermediary services; information technical services; computer technology, education information, Internet information technology, Information technology, Eechnology, Internet-of-Things technology, intelligent technology, Mechanical Equipment technology, Robots technology, electronic technology, communication Technical Consulting Services; technology project agency, bidding and evaluation services; teaching Molds and teaching aids manufacturing; large-scale event organization planning services; Advertising Design, Production, publishing services; commercial complex management services; gifts, mechanical and electrical products Sales; Hardware mechanical and electrical products, testing equipment, intelligent equipment manufacturing and related and Parts research and development, Development and Sales; construction of e-commerce platforms; cloud services Platform development and construction and services.

Company Name	Business Scope
YuanFu (Shenzhen) Technology Co., Ltd.	Internet of Things and Computer Technical Development, Technical Consultation, Computer and Network Engineering Construction, Computer Software Development and Location Maintenance, Computer Supporting Equipment Installation and Location Maintenance, Electronic Products Location Installation and Sales, Computer and Related Products (Except for Computer Information System Security Products) Development, Software Development, Sales, Business Management Consulting, Domestic Trade, import and export of goods and technology.
Inner Mongolia Kaopu Supply Chain Management Co., Ltd.	Supply chain management; Parking Garage Business; general cargo transportation (excluding dangerous goods); cargo transportation agency services; railway cargo transportation; cargo container transportation; logistics agency services; warehousing agency services; Warehousing Services; site leasing (excluding storage); construction materials, decorative materials, hardware products, coal and products, grains, agricultural and sideline products, Mechanical Equipment, Electrical Mechanical Equipment, electronic components, automobiles, auto parts, lubricants, tires, clothing, textiles and raw materials Sales; Mechanical Equipment Leasing;; Exhibition Services; organization of cultural and art exchange activities (excluding performances, chess and card rooms); Business Management Consulting; business financial consulting services.
Inner Mongolia xin jing photovoltaic power generation co., Ltd.	Construction, Operation and Management of New Energy Sources for Photovoltaic Power Generation,,Sales of Power Generation Equipment and Domestic Trade.
Inner Mongolia Topone Logistics Co., Ltd.	General road cargo transportation; general cargo storage service; Freight, special cargo transportation (container) Warehousing Services; Freight Forwarding; Mechanical Equipment Leasing;.
Tianjin Topone Logistics Co., Ltd.	General road cargo transportation; special cargo transportation (container); large-scale object transportation; refrigerated cargo transportation (cold chain transportation); agency storage service; loading and unloading; Domestic Freight Forwarding; freight information consultation; planning, construction and operation management in the logistics park; Sales of vehicle-related parts; import and export of goods and technology; online domestic freight agency services.
TianJin FuNaYuanChuang Technology Co., Ltd.	Research, Development and Production of New Nano-technology Products; Manufacturing of Touch Systems (Touch Screens, Touch Components, Etc.); Technology Transfer, Technical Consultation, Technical Services; Sales of Self-produced Products; import and export of goods and technology.
TianJin Kaopu Information Technology Co., Ltd.	technical services, Technology development, technology transfer, technology promotion, technical consultation and exchanges; general cargo storage service; commission to provide labor services (excluding queuing services, agency services, foreign labor service cooperation); Mechanical Equipment Leasing; Mechanical Equipment Sales; Electrical equipment Sales; electronic components Sales; Retail Sale of hardware products; chemical products (excluding dangerous chemicals) Sales; tires Sales; lubricants Sales; organization of cultural and art exchange activities (excluding performances, chess and card rooms); Exhibition Services; corporate image planning; Literary creation; corporate marketing planning; Advertising Design agency; Advertising Production; Information consulting services; Socio-economic consulting services; Supply Chain Management Services; Furniture Sales; Household Items Sales; Daily Goods Sales Sales; Electronic Products Sales; Arts, Crafts, and Collectibles wholesale; Sales of office supplies Sales; Kitchen Utensils and Daily Sundries wholesale; Building Materials Sales; Wood Sales; Metal material Sales; hardware productswholesale; knitted textiles Sales; apparel wholesale; automobiles accessories sales; Metal and minerals Sales; Class I Medical Equipment Sales; Specialized labor protection products Sales. General freight; Internet information services; Class I value-added telecommunications business; General freight; Import/Exportand agency; Import / Export of Goods and Technology.
TNS Mobile (Beijing) Co., Ltd.	Mobile Communication Equipment and Terminals, Computer Hardware / Software, Network Equipment wholesale, Commission Agent and Import / Export Business; Technology Development, Technology Transfer, Technical Consultation, Technical Service, and Technical Training of the Above Products

Company Name	Business Scope
Taiyuan JUSDA Supply Chain Management Co., Ltd.	Freight Forwarding and Warehousing Services Related to Domestic Transportation; International Freight Forwarding for Import / Export Goods via Land, Sea and Air; General Cargo, Freight Yard Operations (Warehousing Services); Economic and Trade Consulting; Electronic Products, Electronic Products, Communication Products and Parts Maintenance Services; electronic components, Electronic Products, Digital Products, Computer Hardware / Software and Supporting Equipment, Network Equipment, Communication Equipment, Home Appliances, Electronic Equipment and Components, Precision Molds, Agricultural and Livestock Products, Clothing, Shoes and Hats, construction materials, Hardware, automobiles, Motorcycles and Accessories, Arts And Crafts (Excluding Cultural Relics) Sales; Import / Export of Goods and Technology
TaiYuan Fulian Intelligent Workshop Co., Ltd.	Application software development; industrial Internet data services; artificial intelligence technology, information technology, intelligent chemical plants, visual inspection, intelligent optoelectronics and voice recognition system technology, digital control system, energy environmental protection and safety technology, employee service platform, management service software and hardware R & D, design, sales and after-sales service.
SMART Technologies (China) Co., Ltd.	Computers, technology development of intelligent, multimedia technology and other products, Technology Transfer, technical services, Technology Consulting; computer software and hardware, audio-visual equipment, Electronic Products and components, imaging system equipment and accessories and other intelligent, multimedia, computer technology products Wholesale, Online Retail, Import/Export and Commissioning Agents; after-sales service such as installation, commissioning, and maintenance of corresponding products.
Beijing Topone Logistics Co., Ltd.	Warehousing Services; Commission to provide labor services (excluding queuing services, agency services, foreign labor service cooperation); Mechanical Equipment Leasing;; Car Rentals; International, Domestic, Maritime, Aviation, Land Freight Forwarding; import and export of goods; Import / Export of Goods and Technology; customs declaration, inspection declaration; international shipping; General freight.
Beijing Fusharp Electronic Commerce Ltd.	SalesElectronic Products, Computers, Software and Supporting Equipment, communications equipment, Floral, Mechanical Equipment (Excluding Small Cars), photographic equipment, Instruments, Pet Supplies, Pet Food, Chemical Products, Class I Medical Instruments, Home Appliances, Jewelry and Handicrafts, knitted textiles, Clothing, Shoes and Hats, Daily Goods, Stationery, sporting goods, hardware and electrical equipment, Building Materials, decorative materials, electronic components, communications equipment, Furniture, Gold and Silver Jewelry, Watches, Glasses, Toys, auto parts, Motorcycles and Accessories, Cleaning Goods, Ceramics, Rubber Products, Plastic Products ,cosmetics, hygiene products, Fertilizers, Pesticides; Software Development; Software Development; Equipment Installation, Maintenance; Ticketing Agent; Design, Production,agency, Advertising; Development of Computer Software / Hardware; Technology Development, Technology Transfer, Technical Consulting, Technical Services, Technical Training; Photography Services; Warehousing Services; Hosting Exhibitions; economic information consulting; import and export of goods, Import / Export of Technology, Export Agent; Collection of Residents' Water and Electricity Charges.
BEIJING fuyang New Energy Technology Co., Ltd.	Photovoltaic Power Generation, New Energy Technology Development, Technology Consulting, technical services, Technology Promotion; Engineering Project Management; Sales of Electrical Equipment, Mechanical Equipment; Power Supply.
Beijing Yuzhan Intelligent Manufacturing Technology Co., Ltd.	Technology development, technology consulting, technology transfer, technology promotion, technical service; Software Development; application software service; basic software service; computer system service; Warehousing Services; Electronic Product Maintenance in the field of Electronic Product Testing; equipment leasing; Mold design and leasing; SalesMechanical Equipment, Electronic Equipment, hardware and electrical equipment (excluding electric bicycles), Electronic Products, Molds and spare parts, communications equipment and parts, Electronic Products and parts.
Beijing Xinlong Shengtong Logistics Co., Ltd.	General freight;;warehousing,Freight Forwarding, batch packaging,distribution services;logistics information consultation.
JUSDA INTERNATIONAL LOGISTICS (TAIWAN) CO., LTD.	Cargoes Packaging, Warehousing and Storage, International Trade, Other Supporting Services to Transportation, Wholesale of Household Appliance. ,Retail Sale of Household Appliance. ,Electric Appliance Installation, Electric Appliance and Audiovisual Electric Products Manufacturing, Civil Aviation Agency, Ocean Freight Transportation Forwarding Services, Air Freight Transportation Forwarding Services.

Company Name	Business Scope
FUTURE HARMONY DIGITAL ECONOMY LTD.	Digital technology, network information technology, computer software and hardware, data processing technology technology development, consulting, training, services, Business Management Consulting, business information consulting, economic information consulting, Design, Production, advertising agency, digital and information technology development, System integration, promotion, Sales and related information consulting services, virtual reality, augmented reality, interactive installations, holographic technology software development and content production, Biotechnology research and development, Development and investment, related teaching materials Publishing Business, hosting of exhibitions, translation services, Import/Export trade, e-sports business, e-sports entertainment event planning.
Zhengyi Special Material (HeNan) Co., Ltd.	Amino Resin Coating, Acrylate Resin Coating, Epoxy Resin Coating, Polyurethane Resin Coating, Polyester Resin Coating, Coating Thinner, Amino Resin Adhesive, Acrylate Polymer Adhesive, Epoxy Resin Adhesive, Polyurethane Adhesives, Polyester Adhesives, Organic Silicone Adhesives, Gravure Inks, Lithographic Inks, Specialty Inks, Letterpress Inks, Mesh Inks, Lacquer Thinner (Banana Oil); Wholesale (No Storage, Only For Government-approved Items) of: Polyether Adhesives, Poly Olefin Adhesive, Neoprene Adhesive, Epoxy Paint Curing Agent, Paint Remover, Washing Oil; Production and Sales of: Plastic, Rubber, Chemical Products, Optical Film, Protective Film, Tape, Packaging Materials, Plastic Products, Sandpaper, Grinding Wheel, Grinding Materials; The Development, Design, Assembly, Production, Sales, Leasing, Warranty and After-sales Service of Mechanical Equipment and Related Parts, Import / Export Business of Goods and Technology.
First Special Material (Shenzhen) Limited	Building Materials, Decoration Materials, Fiberglass Products, Plastic Products, Ceramics, Thinners, Mold Release Agents, Release Agents, Coatings, Chemical Products, Plastic Products, Tapes and Adhesives, Packaging Materials, Mechanical Equipment and Parts, Wholesale of Fly Ash, Safety protective equipment, medical protective equipment, non-woven fabric, mask machine, Cleaning Agent, disinfectant, mask, protective clothing, forehead gun, infrared thermal imaging camera and other Class II medical equipment, Technology Consulting, Import / Export and Related Supporting Businesses; Machinery and Equipment Rental; Provide After-sales Service of the aforementioned Products.
GanSu Fuguangyuan Electronic Technology Co., Ltd	Production and Sales of Products in the field of Communication and Computers, Technology Development, Consulting, Agency Services, and Service in the field of Computer Network Communication; Import / Export of Goods and Technology and Business (Except for Goods / Technologies Prohibited or Restricted by The State); Computer and Communication Network System Integration; Cultural Industry Technology Development and Production, Cultural Industry Technology Agency Services and Related Service, Cultural Industry Product Sales and Other Supporting Services; Network Equipment or Electronic Products Research and Development, Sales and Service; Technology and Product Development for Broadcast Television and Information Networks; Research and Development, Production, Testing, Installation, Maintenance and Sales of Medium to Large Televisions, Medium to Large Computers, Portable Computers, Desktop Computers, Multimedia Data Processors, Network Communication Products and Technology Import / Export, Mobile Communication Systems and Equipment, New Electronic Components, LCD Touch, Laser Projectors, Advertising Screens, Servers, Video Wall, New Energy, Energy-Saving Products, LED DISPLAY PRODUCTS, LED LAMPS, Transformations for Lighting Systems, Advertising Business Management, Solar Lighting System, Smart Light Pole, Smart Internet-enabled Multimedia Machines, New Generation Game Consoles, Digital Electronic Products, Smart Monitoring Equipment and the Application, Consolidation, After-sales Maintenance and Services related to the Aforementioned Products.
TRANSWORLD COMMUNICATION SYSTEMS INC.	Wired Communication Equipment and Apparatus Manufacturing, Wireless Communication Equipment and Apparatus Manufacturing, Electronic Parts and Components Manufacturing, Restrained Telecom Radio Frequency Equipments and Materials Manufacturing. ,Computers and Computing Peripheral Equipments Manufacturing.,Data Storage Media Manufacturing and Duplicating,Office Machines Manufacturing. ,Photographic and Optical Equipment Manufacturing, International Trade,Software Design Services. ,Data Processing Services. ,Digital Information Supply Services. ,Restrained Telecom Radio Frequency Equipments and Materials Import, Industrial Plastic Products Manufacturing. Metal Surface Treating,Metal Surface Treating,Automobiles and Parts Manufacturing,Machinery and Equipment Manufacturing,Other Machinery Manufacturing Not Elsewhere Classified,Precision Instruments Manufacturing,Die Manufacturing.

Company Name	Business Scope
MingYang Real Estate Development (KunShan) Co., Ltd.	The development and sales of ordinary residences, business centers, leisure, vacations, training and other related facilities; house leasing; Property management and supporting services.
AnPinDa Precision Industrial (HuiZhou) Co., Ltd.	Development and Sales of Computers, Portable Microcomputers and Related Components, automobiles electronic products, Mobile Phones and Parts, Mobile Power, Audio and Video Systems, Routers, Digital TV Switches, Monitors, Purifiers, Scanners, Credit Card Machines, Digital Photo Frame, Smart Water Bottles, Satellite Navigation and Positioning Receiver Equipments, Medical Instruments and Components, Intelligent Robots and Components, Lighting Products, Fans; Design, Development, Production of Metal Products / Non-Metal Products Molds, Hardware Tools (Excluding Electroplating), Computer Digital Signal Processing Systems and Boards, Digital Audio / Video Decoding Equipment, Third-Generation and Subsequent Generations Mobile Phone / Base Station / Core Network Equipment and Network Detection Equipment, Satellite Navigation and Positioning Receiver Equipments, Camera, Washing Machine, Lampshades, Various Types of Computers, Servers, Disk Memory, Routers, Wireless Communication Systems and Cards, LCD TVs, TV/Computer Integrated Machines, Digital Cameras, Photocopiers, Projectors, automobile selectronic equipment, Automation Equipment, Smart Electronic Toys, Terminal Teller Machines, Pneumatic Control Components, Smart Wearable Bracelets, Smart Watches, 3D Helmets, VR Helmets, 3D Glasses, Tablets, Air Purifiers, Smart Toilet Cover, Car Navigation Devices, Bicycles, Smart Electric Cars, Smart Security Devices, Gaming Controllers, Road Spikes, VOIP Phones, Solar Charger and Discharger Controller, Charging Devices, Electric Vehicle Charging Terminal, Home Appliance Equipments, and Motherboards, Chassis and related Parts of the Aforementioned Products; Providing Tablet PC and related Parts Technical Services, After-Sales Service of Self-produced Products. The Products are Sold in Domestic and Foreign Markets. The Import / Export of the Aforementioned, Wholesale Operations and related Supporting Services.
AnTec Automotive Electric System (KunShan) Co., Ltd.	Develop, Produce and Process Automobile And Motorcycle Molds (Including Die, Injection Molding, Molded Die, Etc.), Key Automotive Parts (Meter Instruments) and Parts related to the Abovementioned; Sale of the Company's Products; Provide Related Software Development, Maintenance and Technical Advisory Services. Commercial Wholesale, Import / Export Business of Related Category Products. Wholesale, Import / Export Businesses for Plastic Floor
ANTEC ELECTRIC SYSTEM CO., LTD.	Cable Equipment for Automotive Manufacturing and Home Appliances, Wired and Wireless Phone Parts and Components Manufacturing and Sales, Computer Keyboard and Components Manufacturing and Sales, manufacturing and trading of wires for aviation equipment; Wired Communication Equipment and Apparatus Manufacturing, Wireless Communication Equipment and Apparatus Manufacturing, Restrained Telecom Radio Frequency Equipments and Materials Manufacturing. Automobiles and Parts Manufacturing.
Chengdu Yipu Logistics Co., Ltd.	Freight, Warehousing Services (excluding hazardous chemicals), Freight Forwarding, Car Rentals, Mechanical Equipment Leasing;
Chendu Zhunren Technology Co., Ltd.	Research, Production, Sales and Technical Promotion of Pneumatic Control Components, Hard Alloys, Single Crystal and Polycrystalline Diamond Materials, Liquid Metals, Cutting Tools, Screwing Taps and Parts; import and export of goods, Import / Export of Goods and Technology; Research and Development, Production, Sales, Repair, Technical Services of Automation Equipment and Components; Automation Equipment modification, relocation, repair, ad maintenance services.
Chengdu Zhuxuntong Import & Export Co., Ltd.	import and export of goods and technology; computer software and hardware technology development, Technology Consulting, Technology Transfer, technical services; information technology research and development, technical consulting; Business Management Consulting; logistics information consulting services; customs brokerage services; online trade agents; Supply chain management (Excluding ordinary freight); Domestic trade agency; Freight Forwarding (excluding items that are specially stipulated by the state, such as carrying out transportation procedures, transshipment of goods, water transportation services on behalf of the organization of the source of goods, international shipless shipping, etc
CHIVALRY TECHNOLOGY LIMITED	Retail and wholesale electronic materials, components, semiconductors, materials and information system software, design and development of integrated electrical technology, provision of intellectual property services.

Company Name	Business Scope
Ingrasys Info-Tech Corp.	Development and Production of Computer Software, Computer Network Engineering; Software Testing; Computer System Integration; Computer System Integration; Wholesale of Computers, Hard Disk Memory, Communication Equipment and Related Parts; import and export of goods; Commissioning Agent (Except for Auctions); The Technology Consulting, technical services of the abovementioned products; Sales of Self-produced Products.
PULLUX ELECTRONICS LIMITED	Retail and wholesale electronic materials, components, semiconductors, materials and information software, Design and development of integrated electrical technology, provision of ontellectual property services.
Xi' an Topone Logistics Co., Ltd.	General cargo transportation (excluding dangerous goods); special cargo transportation (container); dangerous goods transportation; truck leasing; Freight Forwarding, warehousing, cargo handling and loading and unloading services; commission to provide labor services (excluding queuing services, agency services, foreign labor service cooperation); Mechanical Equipment Leasing; automotive Sales.
Foshan Pulida Technology Co., Ltd.	Sheet Metal Products R&D Camera and Equipment Sales; Slideshow and projection equipment manufacturing; Film and television recording equipment manufacturing; TV manufacturing; Monitors manufacturing; Monitors Sales; Communication Equipment manufacturing; Audio equipment manufacturing; Glass manufacturing; electronic components wholesale; electronic components manufacturing; Optoelectronic device manufacturing; Optoelectronic device Sales; Electronic-specific Equipment manufacturing; Optical glass manufacturing; Optical glass Sales; plastic products Sales; hardware products manufacturing; hardware products wholesale; Molds Sales; Molds manufacturing; Computer and office equipment maintenance; Electronic Products Sales; auto parts wholesale; plastic products manufacturing; lubricants Processing, manufacturing; lubricants Sales; auto parts retail; Home Appliances and Parts retail; Property Management; non-residential real estate leasing; Camera and Equipment manufacturing; optical Communication Equipment manufacturing; photographic equipment and telescope wholesale; optical instruments Sales; Additive Manufacturing Equipment Sales; Audio Equipment Sales; Import / Export of Goods and Technology; import and export of goods.
Foshan Innolux Logistics Ltd.	Production and Operation of Zinc, Aluminum Alloy Die-Casting Parts and Machined Parts, Hardware Plastic Products, Precision Molds, Computer Casings and Various Mainframe Shells, Home Appliances and Components of the Aforementioned Products
Premier Image Technology (China) Ltd.	Production and Sales of Various Types of Cameras and Parts, Electronic Laser Manufacturing Machines, Telescopes and Accessories, Projectors and Accessories, Cameras and Accessories, Digital Televisions and Flat Panel Displays and Accessories, Mobile Phones and Accessories, New Printing Devices (Laser), Inkjet Printers and Accessories, Multimedia Recording and Player and its Accessories, Digital Audio and Video Systems, Multidimensional Stereo Glasses, Electronic Components (Optoelectronic Devices), Optoelectronic Control Components, Liquid Crystal Display Components, Precision Lenses, Precision Plastic related Spare Parts, Hardwareplastic products, Precision Stamping Dies, Precision Cavity Molds, Mold Standard Parts and Spare Parts, Automation Equipment and Parts. Established an Internal Research Center within The Company to Conduct Research and Development of the Products' Production Technologies and related Components. Domestically, the Company Purchases Merchandise for Export (Excluding Quotas Authorizing the Management of Licensed Products and Parts), the Import Company Re-Exports Materials and Parts Required for Production Research, and After-sales Maintenance Servic. Wholesale, Retail and Import / Export of Electronic Products, Auto Parts, Accessories, Lubricants., Related Parts Testing Services, Product Introduction and Display; Self-owned Factory Rental; Property Management and Related Services; Technology Import.
Foshan Zhizaogu Chanyeshifanjidi Co., Ltd.	Various engineering construction activities; Class III Medical Equipment Operation; import and export of goods. Software Development; development of intelligent water systems; artificial intelligence public service platform; Technical Consulting Services; artificial intelligence innovation service platform; information system integration services; artificial intelligence industry application system integration services; intelligent control system integration; hospital management; Sales of Class I Medical Equipment; Sales of Class II Medical Equipment; Medical Equipment Leasing; Electronics, machine equipment maintenance; Mechanical Equipment R&D Mechanical Equipment Sales; Internet-of-Things Application services; Internet-of-Things technology research and development; Internet-of-Things technical services; Internet-of-Things equipment Sales; education consulting services; teaching equipment Sales; technical services, Technology development, technology transfer, technology promotion, technical consultation, .

Company Name	Business Scope
Foshan Zhizaogu Chuangxinzhongxin Co., Ltd	Mechanical Equipment R&D Intelligent basic manufacturing equipment sales; electronic components and electromechanical component equipment Sales; Electrical Mechanical Equipment Sales; Medical Equipment Sales; Mechanical parts, components Sales; Software Development; Engineering and technology research and test development; Intelligent control system integration; New material technology research and development; motor and control system research and development; smart water system development; big data services; Internet data services; Internet-of-Things technology research and development; Internet-of-Thingstechnical services; information system integration services; artificial intelligence applications Software Development; Artificial Intelligence Basic Software Development; Artificial Intelligence services,
LinYih International	Technology development, technology transfer, technology promotion, technical consultation.  Investment.
Investments Co., Ltd.	
Honxun Electrical Industry (HangZhou) Co., Ltd.	Engaged in Mobile Communication Systems Mobile Phones, mobile communication terminal product plastic shell, mobile Communication Products substrate, Mobile Communication Products Chassis Development, Sales and after-sales service; engaged in the technical development of the above products, technical services, system integration, wholesale, Import / Export Business.
HongYe Precision Components (KunShan) Co., Ltd.	Production of Information Products, Precision Components, Precision Injection Molding Components, Precision Metal Components, Electronic and Communication Products Maintenance, Providing Related Software Development and Technical Consulting Services; Sales of Self-produced Products. Engaged in development core-business related products and hardware and electrical equipment; Home Appliances; Office equipment; Consumer Electronic Products; Instruments; Molding Machines, Injection Molding Machines, Punching Machines and other Mechanical Equipments; Telephones, Mobile Phones and Other Communications Equipment; Computer, Computer Peripheral Equipment; Wholesale and Import / Export for other stand-alone Appliances, Equipment, or Parts related to the above Products and Import / Export Business.
PEROBOT CO., LTD.	Wholesale of Household Appliance. ,Wholesale of Computing and Business Machinery Equipment. Wholesale of Telecom Instruments. Wholesale of Computer Software. Retail Sale of Household Appliance. ,Retail sale of Computing and Business Machinery Equipment. Retail Sale of Telecom Instruments. Retail Sale of Computer Software. Retail Business Without Shop. International Trade, Restrained Telecom Radio Frequency Equipments and Materials Import, Software Design Services. Data Processing Services. Electric Appliance and Audiovisual Electric Products Repair Shops, Rental and Leasing Business
uniEat Co.,Ltd.	Investment Consultancy, Management Consulting Services. Other Consultancy. Software Design Services. Data Processing Services. Digital Information Supply Services. Third-party payment, General Advertising Services. Product Design. Research Development Service, Management System Verification. Network certification service industry; Wholesale of Computing and Business Machinery Equipment., Wholesale of Computer Software. Retail Sale of Computer Software.
Belkin Trading (Shanghai) Co., Ltd.	Computer Hardware and Software and Supporting Equipment, Router Network Equipment and Accessories, Electronic Products and parts, hardware and electrical equipment, plastic products, Glass Products, Daily Goods Sales, Sporting Goods and Accessories, Luggage, Leather Goods Wholesale, Import/Export, Online Retail (Except for Commodities), Commission Agents (Excluding Auctions) and Other Related Supporting Services, International Trade, Entrepot Trade, Trade and Agency between Enterprises in the District, Simple Processing Operations in the District, Business Management Consulting, Corporate Information Consulting, Business Information Consultation, Technology Development, Technology Transfer, Technical Consultation, and Technical Services in the Field of Computer Technology and Network Technology.

Company Name	Business Scope
Belkin Electronics (Changzhou) Co., Ltd.	Research and Development, Manufacturing, Assembly, Sales of Network Cable and Surge Protection Sockets, High-End Network Routers, USB CABLES, Wireless Chargers Devices, Adapters, Mobile Phone Protective Films, Computer Protective Films, Media Player Accessories, Notebook Computer Accessories, Sales of Self-produced Products; Repair, Testing Charging Devices, Adapters, Media Player Accessories, Notebooks Accessories; Research and Development, Manufacturing, Assembly, Sales of Network Cable and Surge Protection Sockets, High- End Network Routers and Other Accessories, Charging Devices, Adapters, Media Player Accessories, Notebooks Accessories, Packaging Materials Import/Export, Domestic Procurement, wholesale, Commissioning Agents; and Related After-sales Service and Consulting Activities
Asia Pacific Telecom Co.,Ltd.	Telecommunication Business Type 1 and 2,Wired Communication Equipment and Apparatus Manufacturing,Wireless Communication Equipment and Apparatus Manufacturing,Electronic Parts and Components Manufacturing,Computers and Computing Peripheral Equipments Manufacturing.,Data Storage Media Manufacturing and Duplicating,Electrical equipment installation industry,lighting equipment installation engineering,telecommunications engineering industry, satellite TV KU channel,C CHANNEL EQUIPMENT INSTALLATION INDUSTRY,telecommunications control RF equipment installation engineering industry,Wholesale of Drugs, Medical Goods.,Wholesale of Machinery,Wholesale of Household Appliance.,Wholesale of Precision Instruments. ,Wholesale of Telecom Instruments. ,Battery Distributor,Wholesale of Computer Software.,Wholesale of Electronic Materials,Retail sale of Medical Equipments. ,Retail Sale of Household Appliance. ,Retail Sale of Precision Instruments. ,Retail Sale of Telecom Instruments. ,Retail Sale of Computer Software. ,Retail Sale of Electronic Materials. , International Trade,Restrained Telecom Radio Frequency Equipments and Materials Import,Management Consulting Services. ,the third party payment,Energy Technical Services.,Software Design Services. ,Data Processing Services. ,Digital Information Supply Services. ,Telecommunications Number Agencies,Other Industry and Commerce Services Not Elsewhere Classified. ,Rental and Leasing Business.
ZETTMAGE SEMICONDUCTOR	Retail and wholesale electronic materials, components, semiconductors, materials and information software; designand development of integrated electrical technology; Provide
LIMITED	Intellectual Property Services.
BaiChang Technology Service(Tianjin) CO.LTD.	Technical Consulting Services, Technology Research and Development Services, After-sales Technical Services, Software Platform Development and Big Data Analysis Services; Production, Processing, Sales Servers, Storage Systems, Network Equipment, Computer Components, and Processing, Sales, Implementation, Maintenance, Failure Analysis of Cloud-related Equipment;; Design, Processing and Sales of Parts, Electronic Components, Computer Components and Metallurgical Tools of the Abovementioned Products
EVENWELL DIGITECH INC.	Wireless Communication Equipment and Apparatus Manufacturing, Electronic Parts and Components Manufacturing, Computers and Computing Peripheral Equipments Manufacturing., Management Consulting Services., Software Design Services., Data Processing Services., Digital Information Supply Services., General Advertising Services., Wholesale of Stationery Articles, Musical Instruments and Educational Entertainment Articles, Wholesale of Computing and Business Machinery Equipment., Wholesale of Telecom Instruments., Wholesale of Computer Software., Retail sale of Stationery Articles, Musical Instruments and Educational Entertainment Articles., Retail sale of Computing and Business Machinery Equipment., Retail Sale of Computer Software., International Trade, Intellectual Property., Agency Services, Data Storage Media Manufacturing and Duplicating, Restrained Telecom Radio Frequency Equipments and Materials Manufacturing.

Company Name	Business Scope
Yueyang Jusda Supply Chain Management Co.,Ltd.	Supply chain management and service, logistics park operation service, international freight forwarding agency, customs declaration agency service, package, loading and unloading, transportation full service agency, loading and unloading handling (except sand and gravel), General freight agency, logistics agency services, warehousing agency services, Domestic shipping agency, international shipping agency, trade agency, Warehousing management service, cargo warehousing, air freight agency, general cargo transportation (excluding dangerous goods), trade consulting service, business management consulting service, logistics consulting service, Domestic Freight Forwarding, development and construction of computer network platforms, information technology consulting services, logistics information services, professional repair of communication transmission equipment, communication switching equipment, cold chain operations, cold chain Management, cold chain warehousing, cold chain logistics, logistics information systems, sales of electronic equipment, electronic components and components, Food, beverage Sales, Repair and wholesale of electrical equipment, kitchen appliances and household groceries, Home Appliances, automobiles, automobiles and Parts, motorcycles, construction materials, decorative materials, clothing, shoes, hats, Cosmetics and Hygiene Products, dairy products, tea crops and beverage crops, wholesale of domestic
KUNSHAN FUCHENGKE PRECISION ELECTRONICAL CO.,LTD.	alcohol.  Research and Development, Production, Processing of Consumer Electronics  Motherboards, Power Boards, Photovoltaic Panels, Drive Boards, Light Strips and related Parts, automobiles components and parts manufacturing, Sales of Self-produced Products. Engaged in developmentin core business related products, Consumer Electronic Products and Spare Parts, Surface Adhesive Technology Equipment, Import / Export and Related Supporting Businesses. Slideshow and projection equipment manufacturing; slideshow and projection equipment sales; electronic-specific equipment manufacturing; Electronic Equipment Sales.
Kunshan Tengyang Intelligent Technology Co.,Ltd	smart equipment, Automation Equipment, Electronic-specific Equipment, Testing Equipment, Tool and Die Research and Development, Production, Production and Processing of the Abovementioned Product Parts, Processing, Sales of Self-produced Products, Import / Export of Related Raw and Supplementary Materials, and After-Sales Service.
KunShan XinYang Real Estate Development Co., Ltd.	Real Estate Development, Sales;Property management and supporting services.
KunMing FuLiTong International Trading Co., Ltd.	Display Devices, electronic components, Instruments, Computers, Communication Products, Electronic Products, Home Appliances, Electronic Whiteboards, Precision Optical Instruments and Accessories, Smart Monitoring Devices, Multimedia Data Processors, Mobile Communication Systems and Equipment, Multi-screen Walls, Maintenance and Leasing of New Energy and Energy-Saving Products, Environmentally Friendly Electric Vehicles; LED LAMPS, Solar Lighting System, Smart Light Pole, Smart Internet-enabled Multimedia Machines, New Generation Game Consoles, Digital Electronic Products soft and hardware development and sales; Sales of daily goods, textiles, Clothing, Shoes and Hats, hardware and electrical equipment, Toys, Stationery, sporting goods, Outdoor Products, Arts And Crafts, Glasses, Pre-Packaged Food, Bulk Food, Taiwanese Boutique Products. Electronic Technology Consultation; design agency, Release of Various Domestic Advertisements; Call-recharge Card Agency; Import / Exports of Goods and Technology.
Cens Way Technologies Co., Ltd.	Wholesale of Electronic Materials, International Trade, Product Designing. Electronic Parts and Components Manufacturing.
HANGZHOU JUSDA SUPPLY CHAIN	Sevices:Supply chain management, Corporate Information Consulting (Apart from product agency), Warehouse Management, International and Domestic Cargo Transport Agency, cargo handling, sorting, packaging; Computer Information Technology Development, technical services, Technology Consulting, Technology Transfer, information technology, Computer Software; Engaged in Import / Export Businesses of Goods and Technology.
Hangzhou Jiangyu Innovation Medical Technology Co., Ltd.	Medical and Health,Biotechnology,Genetic Testing, Software and Hardware Technology Development,technical services,Technology Consulting,Technology Transfer; Development: Class II Medical Equipment, Smart Wearable Devices; Sales; Class I, Class II Medical Devices, Medical and Health Materials and Dressings, electronic equipment, Instruments, Electromechanical Equipment and Accessories, Home Appliances, fitness equipment, sporting goods; Rental and Maintenance of Medical Equipment; domestic advertising design agency, release (Except Online Advertising); Businesses relating to Import / Export of Goods And Technology,Import And Export Agency. Sales ofAutomation Equipment, Molds, fixtures.

Company Name	Business Scope
Dong Guan Fu Yi Precision Industrial Ltd.	Development, Production and Sales: Solar Power Inverters and Components, Communication Network Equipment, Network Switches, Network Servers, Routers, Antennas, Optical Communication Equipment, Optical Connectors, Machine Cabinets, Chassis, Mainframe, Electronic Products and Parts, Computer Peripherals; Warehousing
	Services;Import / Export Businesses of Goods And Technology.
DongGuan HongSong Precision Components Co., Ltd.	Production and Sales of Printers, Photocopiers and Related Components.
Dongying PV Technology	Solar Technology Development; Photovoltaic Power Station Construction and Operation
Co. Ltd.	Management; Power Supply; Consulting Services for Photovoltaic Power Engineering.
Wuhan Topone Logistics Co., Ltd.	Freight;Freight Forwarding;Mechanical Equipment Leasing;;Car Rentals.
Wuhan Jusda Supply Chain Management Limited	Domestic Freight Transportation,Freight Forwarding,Customs Declaration and Inspection Agency,Testing Services; Domestic Express Couriers: Domestic Express Delivery Within The Territory Of Hubei Province;Contracting Freight, Freight Forwarding and Freight Forwarding of Land, River, Sea, Air and Railway;Freight Yard Management (Including warehousing, loading/offloading services); Supply Chain Management and Related Supporting Services and Property Management; Business, Economic and Trade Consulting Services; Electronic, Communication Products and Parts Repair Services; Agent or Self-Operated Import/ Export Business of Various Commodities and Technologies; Electronic Products, Online Sales of Daily Goods; Logistics Information Technology and Logistics Software Research and Development, Design, Consulting; Retail and Wholesale of cosmetics, Class I Medical Devices and Supplies, Pre-Packaged Food, Bulk Food and Dairy Products (Excluding Infant Formula).
Wuhan Zhunxuntong Enterprise Service Co.,Ltd	Business Management Consulting; logistics information consultation; Supply chain management; computer software and hardware technology development, Technology Consulting, Technology Transfer, technical services; technology research and development, technical consulting in the field of information technology; Electronic Products(excluding electronic publications)Online sales; Customs Declaration and Inspection Agency; Freight Forwarding; import and export of goods, Import / Export of Technology, Export Agent.
Wuhan Yuzhan Precision Technology Co., Ltd.	Production of Mobile Communication Systems, Mobile Phones and Parts, Base Stations, core network equipment and network detection equipment and their components, New Electronic Components, portable medical electronic products, digital audio and video decoding equipment and their Components are engaged in the research; Research And Development Of Metal, Non-Metallic Materials and Products; Heat Treatment and Surface Treatment Process Development and Mold Design, Manufacturing, Wholesale and Retail; Maintenance Inspection Services for Products of the Company;; Warehousing Services; Industrial Robots, Peripheral Automation Fixtures, mechanical Processing and Parts technology development, Development, wholesale; smart home products and their parts, smart wearable products and parts, plastics, Hardware Products, portable automatic data processing equipment, portable electronic browsers, Remote Control, Speakers, smart car Electronic Products, car networking terminal equipment and parts research and development, Development and Sales; import and export of goods, Import / Export of Technology, Export Agent.
Henan Zhongyuan RongChuang Fund Management Co., Ltd.	Manage or Trustee Management of Non-Securities Equity Investments and Related Advisory Services.
Henan Zhongyuan Financial Leasing Co.Ltd	Financial Leasing Business, Leasing Business, Domestic and International Procurement of Leased Property, Residual Value Processing and Maintenance of Leased Property, Leasing Transaction Consultation.
Henan Yupin Real Estate Co.,Ltd	Real Estate Development, Operation, Sales; Self-owned House Leasing; Real Estate Information Consulting; Real estate agency services; Industrial Park Operation Management; Property Management.

Company Name	Business Scope
HeNan FuChi Technology Co., Ltd.	Production and Operation of Third-generation and Subsequent Generations of Mobile Communication Systems, Mobile Phones, Base Stations, Core Network Equipment and Network Detection Equipment and Components, Digital Audio and Video Decoding Equipment and Components; Automation Equipment, Metal / Non-Metal Products Mold, Fixtures, Inspection fixture and its parts, Mobile Phone Accessories, Electronic Products R&D, Design, manufacturing and maintenance; LED display board transformation, relocation, installation, Repair, maintenance and technical services; Engaged in Import / Export Businesses of Goods And Technology; Commodity Exhibition and Display Services; logistics services; Computer System Integration and related technical services; calculator network engineering facilities, network technology development, Technology Transfer, Web Design; recycling, repair, sales and sales of used Electronic Products and communications equipment After-service; Sales of Electronic Products and Accessories; Testing Technology Services and Technical Consulting; Environmental Technology Services.
HeNan YuZhan Technology Limited	Production and Operation of Third-Generation and Subsequent Generations of Mobile Communication Systems and Mobile Phones, base stations, core network equipment and network detection equipment and their components, New Electronic Components, digital audio and video decoding equipment and parts; engaged in the design and manufacturing of Metal / Non-Metal Products Mold; maintenance and Warehousing Services, wholesale and related supporting businesses of the above products; Engaged in Import / Export Businesses of Goods and Technology; engaged in inspection Tools, Fixtures and Components Design, Development, Sales, testing, maintenance and after-sales service; mobile communication system Mobile Phones research and development; Computers, Mobile Phones related software and hardware research and development testing.
FAROBOT INC.	Data Storage Media Manufacturing, Wholesale of Machinery, Wholesale of Household Appliance. Wholesale of Precision Instruments. Wholesale of Computing and Business Machinery Equipment. Wholesale of Telecom Instruments. Wholesale of Computer Software. Retail Sale of Household Appliance. Retail sale of Computing and Business Machinery Equipment. Retail Sale of Telecom Instruments. Retail Sale of Computer Software. Retail Business Without Shop. International Trade,Restrained Telecom Radio Frequency Equipments and Materials Import, Management Consulting Services. Software Design Services. Data Processing Services. Digital Information Supply Services. Product Designing. Online verification services, Other Industry and Commerce Services Not Elsewhere Classified. Electric Appliance and Audiovisual Electric Products Repair Shops, Rental and Leasing Business.
Jin Ji Full Investment Holding Co., Ltd.	Investment,Investment Consultancy.
Jin Ji Full Precision Machinery (WuHan) Co.,Ltd	Development, Production and Operation of Precision Molds,Metal / Non-Metal Mold Components, Machine Components,Electronic Products and Parts; Automation Equipment and related Key Components, Hardware Products,Sheet Metal Products, Injection Molding, plastic products, Electronic Amusement Equipment Development, Design, Production, Sales;Heat Treatment;Metal Material Shear Processing, Sales and Supply of Related Materials for Technology; Testing Equipment Calibration, Repair, Maintenance, Testing; Sales Of Lithium Batteries; Electric Bicycles, Non-electric Bicycles, Development, Design, Manufacturing, Assembly, Processing, Operation of Travel Tool Products and Parts, Sales of Similar Products of the abovementioned Products;Wholesale and Retail of Bicycles and Electric Bicycles; import and export of goods, Import / Export of Technology, Export Agent.
JIN JI FULL PRECISION MACHINERY (QIN HUANG DAO) CO., LTD	Development, Production and Sales of Precision Molds,Metal / Non-Metal Mold Components,Machine Components,Electronic Products and Parts;Automation Equipment and related Key Components,Hardware Products,Sheet Metal Products,Plastic Products Development,Design,Development, Sales;Heat Treatment;Metal Material Shear Processing, Sales and provide related technical services; Testing Equipment Calibration, Repair, Maintenance, Testing, Sales.
Changchun ChenTai Technology Co., Ltd.	Investment in the Construction of Polylactic Acid Degradable Plastic Resin, Modified Plastic Resin Technology Research and Development, Technical Consulting: Services, Production, and Sales.
Changchun YongTai Technology Co., Ltd.	Carbon Dioxide-Based Degradable Plastic Resins, Modified Plastic Resin Technology Research and Development, Technical Consulting: Services, Production, and Sales.
Changchun Leiguan Environmental Plastic Products C	Research and Development of Environmentally Friendly Plastic Products, Sales and Related Products and Technologies; Development of Environmental Technology, Service and Consulting, Wholesale of Environmental Protection Equipment, Construction and Operation of Sewage Treatment Plants.

Company Name	Business Scope
QianHai Yuzhan (ShenZhen) consulting Management Co., Ltd.	Corporate Information Consulting, Business Management Consulting, Mobile Phone Technology Consulting, Financial Consulting; corporate marketing planning.
NANJING HONGFUSHARP PRECISION ELECTRONICS CO., LTD.	Precision Electronic Equipment, Optoelectronic Technology and Related Equipment, Medical Equipment, Medical Equipment, Automation Equipment Research , Development, Sales, technical services, Technology Consulting, Technology Transfer; Self-owned Housing and Equipment Rental; self-operated and Acting for the import and export of various commodities and technologies.
NanNing FuGui Precision Industrial Co., Ltd.	Development and Production of New Electronic Components, Broadband Access Network Communication System Equipment, Transmission Communication System Equipment, Metro Ethernet Communication System Equipment, Wireless Local Area Network (Wide Area Network) Equipment, High-End Routers, High-end Switches, Portable Microcomputers, Interactive Tablets, Vehicle Communication Device, Mobile Internet Device, Tablet Computer, Satellite Navigation and Positioning Receiver Equipments, Wireless Communication Module, Optical Transceiver Module, Module Casing, One Billion Bit Passive Optical Network Terminals, Base Station Filters, Digital Cameras, Video Recording Devices, Digital TV Sets, Digital Audio and Video Decoding Devices, Mobile Phones, Satellite TV Reception Facilities, Solar Cells, Solar Battery Packs, Network Security and Storage Products, Network Servers, Smart home, smart office equipment, POS Sales terminals and related equipment, 3D Printers and related equipment, Molds Fixture Manufacturing and Maintenance, Measuring Instrument Testing and Calibration, Bicycles, Electric Toys and Components of the Aforementioned Products., ancillary products (including Packaging) Business, except for the national exclusive control products), build supporting Development auxiliary facilities, Sales of Self-produced Products, and provision of after-sales services; The Import / Export of the Aforementioned, Wholesale Operations and related Supporting Services; Home Appliances, Household Items, Electronic Products Retail Business; Housing Rental.
NanNing FuTaiHong Precision Industrial Co., Ltd.	New Electronic Components, Third-Generation and Subsequent Generations of Mobile Communication Systems, Mobile Phones, Network Cards, Switching Equipment, Digital Clustering System Equipment, Routers, Testing Equipment, Tooling and Manufacturing and Sales of the Abovementioned Products, Provide After-sales Service; The Import / Export of the Aforementioned, Wholesale Operations and related Supporting Services.
Smarter Technology (Shenzhen) Co., Ltd.	Computer Software,Information System Software Technology Development and Sales; Information System Design,Integration, Operation and Maintenance;Information Technology Consulting;Database Services,Database Management;Property Management;Housekeeping Management;Collection of Dry Cleaning;Designated Driver Services;Cleaning Services;import and export of goods and technology; clothing, textiles,Knitwear,Daily Goods Sales,Stationery,sporting goods,construction materials,Mechanical Equipment,hardware products,Electronic Products,Jewelry, Handicrafts Wholesale and Retail;Indoor and Outdoor Decoration Engineering Design,Decoration Engineering Design,Graphic Design;Engineering Cost Consulting,Network Technology Consulting and Development;Construction and Engineering of Electromechanical Installation, Integrated Wiring Engineering;Design,Development and Sales of Security Products.
Spectacular Co., Ltd.	Intellectual Property. ,Management Consulting Services. ,Research Development Service.
SOCLE TECHNOLOGY CORP.	Electronic Parts and Components Manufacturing, Software Design Services. ,Digital Information Supply Services. ,Product Designing. ,Other Industry and Commerce Services Not Elsewhere Classified. ,Wholesale of Precision Instruments. ,Wholesale of Computing and Business Machinery Equipment.,Wholesale of Computer Software.,Wholesale of Electronic Materials,Retail sale of Computing and Business Machinery Equipment. ,Retail Sale of Precision Instruments. ,Retail Sale of Computer Software. ,Retail Sale of Electronic Materials. ,telecommunications engineering industry, ,Computing Equipments Installation Construction., International Trade,Research, Design, Development and Manufacturing of the below products: From Specification to Chip Mass Production Design Services. From Physical Circuit Layout to Chip Mass Production Design Services. 4.Chip Packaging and Probing Mass Production Services.
SOCLE TECHNOLOGY (Shanghai) LTD	Development and Design of Electronic Products, Electronic Components, Integrated Circuits and Components, Transfer of Proprietary Technology Achievements, Wholesale of Similar Products to the Aforementioned, Commission Agency (Excluding Auctions), Import / Export and Related SupportingServices, Trade Information Consulting, International Trade, Entrepot Trade, Intra-firm Trade and Trading Agency.

Company Name	Business Scope
CHONGQING GUANZHUO	Various engineering construction activities. Multimedia Digital Software / Hardware Design and Development; Software Services; System Integration; Enterprise Management and Corporate Information Consulting; Electronic Products and Equipment (Excluding Electronic Publications) and Accessories, Consumer and Commercial Appliances, Computer Hardware and Software, Communication Equipment, Daily Goods, Office Equipment, Multi-function Machines, Speakers and Technical Services of Related Products; Installation and Maintenance of Home Appliances, Digital Electronic Products, Computer Hardware and Software, Network Communication Equipment; Educational and Medical Product Solutions; Video Systems, Smart Office Solutions; Self-owned Equipment Rental; Multi-Functional Machine Rental Service; Import / Export Of Goods and Technology, Office equipment leasing service, Mechanical Equipment Leasing;, information system integration service, artificial intelligence industry application system integration service, Internet-of-Things equipment manufacturing, Internet-of-Things equipment Sales, Instruments Sales, electronic measuring instrument Sales, virtual reality equipment Manufacturing, wearable smart devices Sales, audio equipment Sales, radio and television equipment manufacturing (excluding radio and television transmission equipment), artificial intelligence hardware sales, film and television recording and playback equipment manufacturing, and instruments repair.
CHONGQING FERTILE PLAN LOGISTICS CO., LTD.	Multimedia Digital Software / Hardware Design and Development; Software Services; System Integration; Enterprise Management and Corporate Information Consulting; Electronic Products and Equipment (Excluding Electronic Publications) and Accessories, Consumer and Commercial Appliances, Computer Hardware and Software, Communication Equipment, Daily Goods, Office Equipment, Multi-function Machines, Speakers and Technical Servicesof Related Products; Installation and Maintenance of Home Appliances, Digital Electronic Products, Computer Hardware and Software, Network Communication Equipment; Educational and Medical Product Solutions; Video Systems, Smart Office Solutions; Self-owned Equipment Rental; Multi-Functional Machine Rental Service; Import / Export Of Goods and Technology.
Chongqing Hongteng Technology Co., Ltd.	Design and Manufacturing of Molds for Metal / Non-Metal Products, End-display Products, Supporting Products for Panels and Modules, Portable Micro-Computers, electronic components, computer and other components operations and development, Import/Export, Wholesale and Related Supporting Services for the Abovementioned Products and Products of Similar Product Category.
Chongqing Zhunxuntong Customs Service Co.,Ltd.	Acting for customs declaration and inspection; computer hardware and software technology development, technical consulting, technology transfer, technicalservices; business management consulting; logistics information consulting; import and export of goods and technology; enterprise supply chain program design and management.
ChongQing FuGui Electronics Co., Ltd.	Production, Operation, Development f Wireless Modules, Wireless Chargers, Wireless Network Adapters, Trackers, modems, Data Machines, Cable Modules, Switches, Routers, Data Switches, Network Controllers; Import / Export of the Abovementioned Products and related Product Categories, Wholesale Business, Technology Development, Technical Consulting and Maintenance of After-Sales Products and Related Supporting Services.
Chongqing Fuyusheng Electronics Technology Co., Ltd	Production, Sales, Technology Development, Consulting, Agency and Services for: Integration of Computers and Communication Network Systems; Import/ Export of Goods and Technologies; Technology Development, Production, Sales and Related Services for Cultural Products; Production, Testing, Installation, Maintenance And Sales of Various Types of Televisions, Computers, Multimedia Data Processors, Mobile Communication Systems and Equipment, New Electronic Components, LCD Touch Devices, Projectors, Servers, Multi-Monitors, New Energy, Energy-saving Products, LED DisplayProducts, LED Lamps, Lighting Systems, Smart Lighting Poles, Game Consoles, Smart Monitoring Equipment; Related Parts, Software and Hardware Application System Integration, After-sales Maintenance Services.
ChongQing Jingmei Precision electronic Co., Ltd.	Development, Manufacturing, Sales and Related Technical Services of Audio-visual Equipment, New Flat Panel Displays, Electronic Devices, Electronic Components, Liquid Crystal Display Screens And LCD TVs, Audio and Video Systems, Panel Modules, New Flat Panel Display Systems and Components; Export Business; LCD Screen and LCD TV Repair Service; Warehousing Services.

Company Name	Business Scope
Jusda Supply Chain Management( Shanghai )Co., Ltd.	Supply Chain Management, International Cargo Transportation Agency, Road Cargo Logistics, Warehousing Services, third-party logistics services, Food Circulation, Business Information Consultation, E-Commerce (Not Allowed to Engage in Value-Added Telecommunications, Financial Services), Technology Development regarding Computer Information Technology, Technical Consultation, Technology Transfer, Technical Services, Daily Goods, Cosmetics, Clothing, Home Appliances, Maternity Products, Sales of Toys.
JUSDA SCM (HUAIAN) CO., Ltd.	Development, Manufacturing, Sales and Related Technical Services of Audio-visual Equipment, New Flat Panel Displays, Electronic Devices, Electronic Components, Liquid Crystal Display Screens And LCD TVs, Audio and Video Systems, Panel Modules, New Flat Panel Display Systems and Components; Export Business; LCD Screen and LCD TV Repair Service; Warehousing Services.
Jusda Energy Technology (Shanghai) Co., Ltd.	Energy Technology; Chemical Technology; Technology Transfer in Information Technology; Technical Services; Technical Consulting; Technology Development; Contract Energy Management; Wholesale of Chemical Products; Import and Export, Commission Agency (Excluding Auctions); Shipping, Land Transportation, and Air Import / Export, International Exhibits; Personal and Cross-boarding Cargo International Freighting Agency, including Canvassing, Consignment, Booking, Storage, Transfer, Consolidation and Packing / Unpacking, Settling of Transport-related Fees, Customs Declaration, Inspection, Insurance and related Short-distance Cargo Consultations, Domestic Road Logistics, Domestics Road Logistics Agency, Repairs, Rental of FreezerStorages, Tank Containers (Except Dangerous Goods); Economic, Trade, and Logistics Consultations,
Jusda Energy Technology(Zhoushan) Co.,Ltd.	Sales of Hazardous Chemicals; General freight; General freight; import and export of goods; Import / Export of Goods and Technology; customs declaration business. Engineering and technology research and experimental development; information system integration services; technical services, Technology development, technology transfer, technology promotion, technical consultation,; chemical products (excluding dangerous chemicals) Sales; loading and unloading; general cargo storage service; container leasing service; packaging services; Sheet Metal Products repair.
Jusda Supply Chain Management International Co., Ltd.	Freight Forwarding and Warehousing Services related to Domestic Transportation; Customs Declaration and Inspection Agency; International Freight Forwarding Agents for Importing / Transporting Goods by Land, Sea and Air; General Logistics, Freight Yard Operations (Warehousing Services; Except Hazardous Chemicals); Transportation (Container) Transportation of Large Objects; NVOCC; Economic and Trade Consultation; Maintenance Of Electronic Products, Communication Products and Parts; Electronic Components, Electronic Products, Digital Products, Computer Hardware and Software and Supporting Equipment, Network Equipment, Communication Equipment (Excluding Radio and Television Transmission Equipment and Terrestrial Satellite Receiving Equipment), Household Appliances, Electronic Equipment and Components, Precision Molds, Agricultural and Livestock Products, Clothing, Shoes and Hats, Building Materials, Hardware, Automobiles, Motorcycles and Parts, Wholesale of Arts and Crafts (Except Ivory and Its Products, and Cultural Relics); Investment Management and Investment Consulting; Import / Export of Goods and Technology.
Triple Win Precision Electronics (Jin Cheng) Co., Ltd.	Research and Development, Production and Sales of Electronic Products; Import / Export of Goods and Technology.
0	Human Resources Services; Elementary and Intermediate Vocational Training for Mechanical Manufacturing Basic Processing Personnel; Mechanical Equipment Development Sales; Molds Manufacturing; organization of cultural and art exchange activities (excluding performances, chess and card rooms); Organizing exhibitions; Intelligent manufacturing technology consulting services; educational information consulting services.
Jincheng Futaihua Precision Electronic Co., Ltd.	Development, Production, Sales and Related Technical Services of Mobile Communication Terminal Equipment and Parts, Digital Audio and Video Decoding Equipment and Parts, Mechanical Automation Equipment and Parts, Electronic Components and Molds; Development, Production, Wholesale, and Maintenance of Multifunctional Industrial Robots; Import / Export of Goods.

Company Name	Business Scope
Jinchen Hongren Technology Co. Ltd	Pneumatic Components related Products, Metallurgy Powder Products, Cutting Tools Design, Production, Sales And Supporting Services; Metal Surface Treatment Technology Services; Import and Export Operations; Manufacturing of other non-metallic mineral products; Software Development; Internet blockchain technology research and development Services; cloud data processing; computer network system engineering services; computer and communications equipment leasing; technology development in the field of Electronic Products, Technology Transfer, Technology Consulting, technical services; computer software and hardware and accessories, electronics products, communications equipment and accessories sales.
Jincheng Hongzhi Nano optical-mechanical-electrical institute Co., Ltd.	Technology R&D, Technology Consulting, Technology Promotion, Technology Transfer, technical services; Import / Export of Goods and Technology; Intelligent consumer equipment manufacturing; Software Development; Integrated Circuit Design; Information system integration and Internet-of-Thingstechnical services; Big data and Internet-of-Things software and hardware products, Robots, intelligent equipment and intelligent systems, automotive electrical signal equipment, Servers and supporting software and hardware product development, Development; Electronic Technical Consulting Services; electronic equipment installation; electronic engineering and intelligence Design, installation and maintenance of system engineering; research and development of metal materials and powders, Production; research and development of glass, ceramic materials and products, Production; Electronic Products, devices and components, Home Appliances, electric beauty equipment, electric skin care equipment, electric Massage equipment, electric health equipment Development, Sales; Class I Medical Equipment Development.
Jincheng HongShuo	R&D, design, production and sales of construction machinery equipment, mining equipment
intelligent technology Co., Ltd.	and accessories and related technical services, technical consulting and technology transfer; import and export of goods, import and export of technology.
Taibangjie Supply Chain Management(Shen Zhen) Limited	Supply Chain Management Services; Supply Chain Information System Services; economic information consulting; Agency for Customs Declaration Services. Domestic Freight Forwarding; import and export of goods and technology; cosmetics, Class I Medical Instruments wholesale; Import / Export and Related Supporting Businesses; Pre-Packaged Food wholesale; Warehousing Services; Freight; dairy products wholesale.
System Integration(Hai ning) Electronics Co., Ltd.	R&D, manufacturing, and processing: new electronic components, broadband access network communication system equipment, high-end routers, high-endswitches, servers, and spare parts for the above products; provide after-sales service; operate the export business of the company's own products and the company. Import business of necessary mechanical equipment, spare parts, original auxiliary materials and technology.
Infocus precision industry(shenzhen) Co., Ltd.	Production and Operation of Computers, E-Book Browsers, Digital Photo Frames, Fixed Telephones, Cordless Telephones, Mobile Phones, Microcomputers, Portable Automatic Data Processing Equipment, Multimedia Signal Converters, Video Conversion Routers, Smart Watches, Digital Audio and Video Systems (Excluding TV Sets and National Restricted Products), Portable Personal Information Assistance System. Wholesale, Import, Export and Related Supporting Business of Similar Products. Software Technology Development and Information Technology Promotion Services.

Company Name	Business Scope
SHUNSIN TECHNOLOGY (ZHONG SHAN) LIMITED	DevelopmentOperationNew Electronic Components; CSP, MCM and Other Advanced Packaging / Testing; New Energy Power Generation Equipment or Related Key Equipment Manufacturing (Photovoltaic Power Generation); Luminous Efficiency 1401m /W Or Higher Brightness LED, Luminous Efficiency 1401m / W or above and Power 200mw or above White LED Manufacturing; Optical Communication Measuring Instrument, 40Gb / S or above Optical Transceiver Manufacturing; Digital Audio and Video Decoding Equipment, Digital Cable Television System Equipment; Integrated Circuit; Metal Oxide Semiconductor Integrated Circuit Thinning, Cutting, Coil Packaing, Thinning And Cutting; Integrated Circuit Testing; Metal Oxide Semiconductor Integrated Circuit Testing; Electronic Component Testing; Vacuum Coating; Surge Suppressor Module; Thermal Module; Modem; Projector; Speed 40Gb/S or below Optical Transceiver Manufacturing; Light-Emitting Diode; White Light-Emitting Tube Manufacturing; Smart Labelling; Smart Keys; Fingerprint Modules; Automotive Electronic Device Manufacturing and Development (Vehicle) [Electronic Technology (Automotive Information Systems and Navigation Systems), Electronic Control System Inputs (Sensors and Sampling Systems) Output (Actuator) Components, Embedded Electronic Integrated Systems, Embedded Electronic Instrument Clusters, Tire Pressure Monitoring Systems (TPMS)]; Motors, Pendulum, Electronic Parts; Electronic Manufacturing Equipment, Equipment Parts, Raw Materials of Self-produced Products, Mechanical Equipment, Mechanical and Electrical Equipment, Packaging Materials, Electronic Products and Software, Communication Products and Software, Paper Products (Excluding Books and Periodicals), Rubber And Plastic Products, Metal Products, Hardware and Electric Material, Ceramic Products, Office Equipment and Parts, Car Parts (Excluding Engines), Wholesale of Wires and Cables, Import / Export Agency (Excluding Auction) Operations. Mechanical Equipment Rental. Sales: Daily Goods, First-Class Medical Equipment; Mechanical Equipm
SHUNYUN TECHNOLOGY (ZHONGSHAN) LIMITED	Electronic special materials R&D optoelectronic device manufacturing; optoelectronic device sales; optical Communication Equipment manufacturing; optical Communication Equipment Sales; electronic special materials Sales; Mechanical Equipment Leasing;; paper products Sales; special Ceramics Sales; auto parts wholesale; wire and cable Operation; hardware productswholesale;Rubber Products Sales;plastic products Sales; Sheet Metal Products Sales;Software Sales;electronic components manufacturing; Electronic Products Sales;electronic components and electromechanical component equipment manufacturing;Integrated Circuit manufacturing;Integrated Circuit Sales; Electronic-specific Equipment manufacturing; Mechanical Equipment Sales; information technology consulting services; Electronic Productstechnical services,Technology development, technology transfer, technology promotion, technical consultation,Import / Export Businesses of Goods And Technology.
Talentek Microelectronics (He fei) Limited	Electronic Technology and Software Technology Development, Technical Consulting, Technical Services, Technology Transfer; Electronic Products, Integrated Circuit Production and Sales; Electrical Equipment, Communication Equipment, Automation Equipment Design, Research and Development, Testing, Sales; Commissioned and Commissioning of Semiconductor Integrated Circuit Products; Self- operated and Agency for Import / Export of Various Products and Technologies.
CircuTech Technology Service (ShenZhen) CO.LTD.	Computer software development; computers, servers, game consoles, optoelectronic equipment, data and language switches, routers, communication and network related card boards, mobile phones, LCD monitors, LCD TVs, automotive electronics, related electronic communication products and their components and Inspection, maintenance, simple processing and after-sales service of accessory packages; international trade and domestic trade in the bonded area; import and export of goods and technology. Sales of electronic products and electrical appliances; recycling, sales and leasing of used flashlight products, electrical appliances and mobile phones. Development and maintenance of cameras, binoculars, Projectors, various types of Electronic Laser Manufacturing Machines, video cameras, digital TVs, flat-panel Monitors, multimedia players and related electronic components; Warehousing and Storage services.
Shanxi Kaopu Logistics Co., Ltd.	General cargo transportation, cargo distribution; cargo packaging, human decoration, cargo information consultation, sales of automotive supplies, auto parts; R&D and sales of computer hardware and software

Company Name	Business Scope
Amworld Microsystems (ShangHai) Ltd.	R&D and Production of New Electronic Components, Digital Audio and Video Decoding Equipment, Broadband Access Network Communication System Equipment, Optical Cross-connect Equipment, Production Parts and Related Software for the Abovementioned Products, Sales of the Company's Own Products and Products of Similar Categories, Providing Related After-sales Services, Computer Hardware and Software and Supporting Equipment, Electronic Products and Accessories, Security equipment, smart home, communications equipment, Network Equipment, Industrial Automation Equipment, Instruments, Solar photovoltaic equipment and accessories, Sales of Sheet Metal Products, Medical Equipment Operation, Health Management Consulting, Computer System Integration, Computer Software Hardware Development, Engaged in Computers, Networks Technology Consulting, Technology Transfer, technical services, technology development, technology e-commerce, Corporate Information Consulting, Engaged in Import / Export Businesses of Goods and Technology.
Ambit Microsystems (ShangHai) Ltd.	Production and Processing of New Electronic Components (Chip Electronic Components, Power Electronics, Optoelectronic Devices, Sensitivity Componentsand Sensor Production, Power Amplifiers, Low Noise Amplifiers, Wireless Transmission Modules), Digital Audio and Video Encoding and Decoding Equipment [STB Set-Top Box, Client Access Media Gateway (IAD, MTA), Video Call, Voice Splitter], Internet Communication System Equipment, Asynchronous Transfer Mode (ATM) and IP Data Communication System, Network Switches, Routers, Digital Microwave Synchronization System Transmission Equipment, Optical Synchronization, Optical Cross related Transmission Connection Equipment, Notebook Computers, Liquid Crystal Displays, Mobile Phone Casings and Modules, Computer Thermal Devices and Modules; Precision Molds and Standardized Mold Parts, Cables, Connectors, Electronic Parts; Computers, Servers, Game Consoles, Music Players, PDAs, Telephones, Digital Cameras, Projectors, DVD Players, Portable DVD Players, Music Players (MP3), Video Players (MP4\MP5) and Peripheral Products and Parts of the Abovementioned Products; Satellite TV Broadcasting Ground Receiving Facilities (100% Export), Satellite Navigation and Positioning Receiving Equipment, Auto Parts; Packaging and Printing, Engineering Plastics and Plastic Alloy Production, Digestion and Reuse of Waste Plastics. Production of Parts, Related Software, Maintenance and Commercial Inspection for the Abovementioned Products, Sale of the Company's Products, and Research, Development and Pilot Programs (Including Cooperation with Domestic Research Institutes) of the Abovementioned Products, Transfer of Proprietary Research Results, Warehousing Services, Import / Export of Goods and Technology.
Ambit Microsystems (JiaShan) Ltd.	Sales(Including Online Sales): Daily Goods Sales, Computer Hardware and Software and related Accessories, Digital Electronic Products, hardware and electrical equipment, Handicrafts, Electrical Machinery and Materials, decorative materials, plastic products, auto parts, Communication Equipment, Communication Equipment, Instruments, labor protection supplies, Sales of office supplies, Cleaning Supplies, Cleaning Goods, Water-based Coatings, Adhesive Products, Power Tools; Sales: Chemical raw materials and products; Sales: Food, Alcohol, Cigarettes, Cigars, Class II and III Medical Equipment; Import / Export Business engaged in cargo technology; Design, release, and agent various advertisements.
AMBIT MICROSYSTEMS CORP.	Computing Equipments Installation Construction., Wholesale of Computing and Business Machinery Equipment. Wholesale of Telecom Instruments. Wholesale of Computer Software. Wholesale of Electronic Materials, Retail sale of Computing and Business Machinery Equipment., Retail Sale of Telecom Instruments. Retail Sale of Computer Software. Retail Sale of Electronic Materials. Retail sale of Others, Retail Business Without Shopfront. Other Consultancy, International Trade, Telecommunications Number Agencies, Cargoes Packaging, Other Industry and Commerce Services Not Elsewhere Classified. Warehousing and Storage.

Company Name	Business Scope
JiZhun Precision Industrial (HuiZhou) Co., Ltd.	Design, Development, Production of Metal Products / Non-Metal Products Molds, Hardware Tools (Excluding Electroplating), Computer Digital Signal Processing Systems and Boards, Digital Audio / Video Decoding Equipment, Third-Generation and Subsequent Generations Mobile Phone / Base Station / Core Network Equipment and Network Detection Equipment, Satellite Navigation and Positioning Receiver Equipments, Camera, Washing Machine, Lampshades, Various Types of Computers, Servers, Disk Memory, Routers, Wireless Communication Systems and Cards, LCD TVs, TV/Computer Integrated Machines, Digital Cameras, Photocopiers, Projectors, automobileselectronic equipment, Automation Equipment, Smart Electronic Toys, Terminal Teller Machines, Pneumatic Control Components, Hard Alloys, Single Crystal and Polycrystalline Diamond Materials, Liquid Metals, High-Speed Super-hard Tools for Precision CNC Machining, Screw Taps, Blades, High-End Combination Tools, Cutters, Handles, Single Crystal and Polycrystalline Diamond Tools, Mobile Power Supplies and Motherboards, Enclosures and Related Components of the Abovementioned Products. Sales of Self-produced Products, Provide after-sales service. Class I, II, III medical equipment research and development, development, sales and related technical services output; in vitro diagnostic reagents and related product research and development, Processing, Sales of non-woven fabrics and products; Development, Processing, Sales of non-medical masks and labor protection products; and engaged in The Import / Export of the Aforementioned, Wholesale Operations and related Supporting Services, Own Factory Lease.
Ji Zhi Precision Technology (Shen Zhen) Co., Ltd.	Production and Operation of Display Materials, Precision Glass Components, Photovoltaic Glass, Photovoltaic Glass Production Equipment, Mobile Communication Equipment Parts and Components; Research and Development, Wholesale, Technical Consultation, Import / Export and Related Supporting Businesses of the Aforementioned Products; Transfer of Proprietary Technical Achievements; After-Sales Service of the Above Products; Import / Export of Goods and Technology.
KangZhun Electronic Technology (KunShan) Co., Ltd.	Research and Development, Production, Processing of New Electronic Components; Portable Micro-Computers; Metallic Server Casing and related Hardware; Precision Stamping Die with accuracy higher than 0.02 mm (Including 0.02 mm), Precision Cavity Molds with precision above 0.05 mm (Including 0.05 mm), Standarized Mold Parts; Plexiglass Sheets for Liquid Crystal Displays; LCD TVs and Related Parts; Industrial Control Computers, Other Microcomputers; LED Lighting Fixtures; Other Electrical Devices with Independent Functions; Liquid Crystal Displays; Wireless Navigation Devicesfor Motor Vehicles, Digital Sound and Video Equipment; Digital Audio And Video Decoding Equipment; Electronic Products, Computers, Communication Equipment; Computer and Consumer Electronics Verification Testing; Touch Systems (Touch Screen, Touch Components, Etc.) and Development of Parts, Computers and Computer Accessories Produced by the Company, Accessories and Related Software for the Aforementioned Products; Sales the Company's Products, Repair and After-Sales Services of the Abovementioned Products. Wholesale, Commission Agency (Excluding Auctions), Import / Export of Similar Products,
GENCONN BIOTECH CO., LTD.	Wholesale of Precision Instruments. Wholesale of Other Machinery and Equipment. International Trade. Intellectual Property. Management ConsultingServices. Other Consultancy.
CONING TECHNOLOGY LIMITED COMPANY	Precision Chemical Materials Manufacturing. Pesticides Manufacturing. Precision Instruments Manufacturing. Medical Materials and Equipment Manufacturing. Wholesale of Drugs, Medical Goods. International Trade. Warehousing and Storage. eal Estate Commerce. Real Estate Rental and Leasing. Management Consulting Services. Software Design Services. Data Processing Services. Digital Information Supply Services. Pharmaceuticals Examining Services. Harmless Checking Services. Biotechnology Services. Cargoes Packaging. Rental and Leasing Business.

Company Name	Business Scope
HEALTHCONN CORP.	Cosmetics Manufacturing. Cosmetics Ingredients Manufacturing. Computing Equipments Installation Construction. Wholesale of Food and Grocery. Wholesale of Articles for Daily Use. Wholesale of Cosmetics. Other Wholesale Trade. Retail sale of Food and Grocery. Retail Sale of Articles for Daily Use. Retail Sale of Cosmetics. Retail Sale of the Second Type Patent Medicine. International Trade. Management Consulting Services. Other Consultancy. Pharmaceuticals Examining Services. Biotechnology Services. Manpower Services. Intellectual Property. Rental and Leasing Business. Agency Services. Wholesale of Drugs, Medical Goods. Retail sale of Medical Equipments. Other Recreational Services. Research Development Service. Book Publishers. Audio Tape and Record Publishers. Exhibition Services. Building Maintenance and Upholstery. Kitchen and Bath Facilities Construction. Other Construction. Wholesale of Cloths, Clothes, Shoes, Hat, Umbrella and Apparel, Clothing Accessories and Other Textile Products. Wholesale of Furniture, Bedclothes Kitchen Equipment and Fixtures. Retail sale of Stationery Articles, Musical Instruments and Educational. Entertainment Articles. Retail Business Without Shop. Investment. Residence and Buildings Lease Construction and Development. Public Works Construction and Investment. Real Estate Rental and Leasing. Senior Citizen's Development. Other Financing, Insurance andJust Third Party Property Auction. Real Estate Not Elsewhere Classified. Product Designing. Landscape and Interior Designing. Other Designing. Magazine and Periodical Publication. Other Publishers Not Elsewhere Classified.
GLOBAL IT SERVICES	Other Consultancy. ,Software Design Services. ,Data Processing Services. ,Digital Information
CO. LTD.	Supply Services. ,Retail sale of Computing and Business Machinery Equipment
JieDaShi Software (ShenZhen) Co., Ltd.	Technical development, technical consultation, and technical services of software and monitoring systems; engaged in the wholesale, commission agency(except for auction), import and export, and related supporting services of the above-mentioned products, communication products, network products and peripheral products.
HuaiAn MingYang Real Estate Development Co., Ltd.	Development and sale of commercial housing, business center, residential, leisure, vacation, training facilities; provide corresponding property management and supporting services.
HuaiAn FuLiTong Trading Co., Ltd.	Wholesale of the Following and their related Parts: Computer and Computer Peripherals, Communication Products, Network Products (Electronic Products), Home Appliances and Related Components; The Import / Export of the Following and their Supporting Services: Building Materials, Electromechanical Equipment, Electronic Components, Electronic-Specific Materials, Packaging Materials, Hardware Products, Plastic Products, Labor Insurance Products, Office Supplies, Printed Materials; Production and Sales of Computers and Peripherals, Servers, Network Communication Equipment, Audio and Video Equipment, Automotive Electrical Systems, New Electronic Components such as Cable Components; Production and Sales of Electromechanical Equipments and Wholesale of Related Components.
HUAIAN FuYang Soleros Technology Co., Ltd.	Development, Design, Construction, Operation and Management of Solar Photovoltaic Power Generation Systems; Solar Photovoltaic Power Generation; Power Supply; System Integration of New Energy Projects and Related Supporting Facilities, Equipment Investment, Procurement, Management and Technology Development, Technology Promotion, Technical Consultation, Technical Services; Self-Operated and Agency for Import / Export of Various Products and Technologies.
Huaian Hongyu Electronic Technology Co., Ltd.	Research and Development, Production, Processing of Electronic Peripherals, Cable Components, New Electronic Components, New Instrument Components for Computers and Computers Peripherals, Servers, Network Communication Equipment, Audio and Video Equipment, Automotive ElectricalSystems; Solar Photovoltaic Cell Components, New Electronic Components, New Instrument Components and Development Parts and Related Software ofthe Abovementioned Products; Plastic Pellets and Recycling; Production of Cables and Components; Sales of Self-Produced Products; Self-Operated and Agency for Import / Export Business of Various Products and Technologies.

Company Name	Business Scope
SHENZHEN HOCHICHUANG TECHNOLOGY CO., LTD.	Design and Development of Multimedia Digital Software and Hardware; Database Management, Big Data Analysis; Computer Network Technology Development; Computer Software and Hardware, Integrated Circuits, Medical Machinery and Equipment, Health Equipment, Smart System Technology Development, Technical Consultation, Technology Transfer and Technical Services; Computer Programming and Design; Business Management Consulting; Business Information Consulting; Daily Goods, Household Appliances, Electronic Products, Mechanical Equipment, Computer Hardware and Software and Supporting Equipment, Communication Equipment, Sports Fitness Products, Mold Fixtures, Wholesale and Retail of Multi-Function Machines, Earphones Related Products and Parts; Installation and Maintenance Services for Electrical Appliances, Digital Electronic Products, Computer Hardware and Software, Network Communication Equipment; Industrial Design, Multimedia Design; Self-owned Equipment Rental; Online Trading; Domestic Trade (Excluding Licensing, Exclusives, Special Controls); Import / Export Operations. Human Resources Services.
Shenzhen eLux Display Co., Ltd.	Development of LED Miniaturization and Matrix Technology; Sales of LED Products.
Shenzhen Topone Logistics Co., Ltd.	Domestic freight forwarding, own car rental (excluding car rental with operator), international transportation agency. General freight.
Shenzhen KCT Technology Co., Ltd.	Enterprise Management Consulting; Investment in Industrial Development; Sales of Civil andBuilding Materials; Sales of Mechanical and ElectricalEquipment; Domestic Trade.
Jin Ji Tiger Investment Holding Co., Ltd.	Investment in Business Development; Investment Consulting (Excluding Securities, Futures, Insurance and Other Financial Services); Investment Management and Asset Management (Not Allowed to engage in Trust, Financial Asset Management, Securities Asset Management, Etc.); Business Management Consulting; Marketing Planning; Economic Information Consultation.
QIANHAI JUSDA SUPPLY CHAIN MANAGEMENT LIMITED	Supply Chain Management and Related Supporting Services; Business Information Consultation; Import / Export Of Goods and Technology; Domestic andForeign Trade; Management of E-Commerce; Domestic and International Freight Forwarding, Customs Declaration and Inspection Agency; Handling of Freight; Logistics Information Technology and Logistics Software Development and Design and Consulting; Wholesale and Retail Class I Medical Equipment and Supplies, Cosmetics, Dairy Products (Including Infant Formula) R&D of logistic equpments, Sales, technical services. Warehousing Services; General Freight; Domestic Express Courier; Pre- Packaged Food.
Shenzhen Zhunxuntong technology Co., Ltd.	Technical Development and Technical Consultation of Computer Software / Hardware; Technical Development and Technical Consultation of Information Systems; Enterprise Management Consulting; Logistics Information Consultation; Customs Declaration Operations, Agency for Inspection Operations, E- Commerce, Supply Chain Management, Domestic Trade, Logistics Design; Domestic Freight Forwarding, International Freight Forwarding; Import / Exportof Goods and Technology.
Shenzhen Foxconn Advanced Manufacturing Capacity Training University	Computer and Network Technology Training, Industrial Technology Training, Management Training; In-Plant Motor Vehicle Driving (Forklift, Golf Cart, Stacker), Crane (Crane, Elevator) Training, Assistant Human Resource Manager (Level 3), Human Resource Manager (Level 2).
ShenZhen Fuhongxun Technology Co., Ltd.	Research and Development and Sales of Mobile Phones, Mobile Communication Terminal Products and Accessories; Import Operations, Research and Development of Computer Hardware and Software and Network Equipment, On-Site Installation and Maintenance of Computer Network Equipment, Computer System Integration, Computer Products, Network Products and Sales of Computer related Digital Products; Business Management Consulting, Corporate Image Design; Domestic Trade; Import / Export of Goods and Technology.

Company Name	Business Scope
SHENZHEN FORTUNE FINTECH CO., LTD	Internet, Big Data Platform, Internet Of Things, Intelligent Network Modernization Technology Services; New Media Technology Research and Development; System Integration; Consulting, Service and Transfer of: Communication Equipment, Computer, Network Information Specific Technology Development; Credit Risk Management Platform Technology Development; Cloud Platform Technical Services; Investment Consulting, Business Information Consulting, Market Information Consulting; Database Services; Electronic Settlement System Technology Development; Electronic Tags, CloudSoftware Technology Services; Supply Chain Management; E-Commerce; Machinery and Equipment Leasing, Car Leasing (Excluding Financial Leasing); Advertising Operations; Domestic Trade; Sales of Daily Goods, Home Appliances, 3C Products, Electronic Parts, Materials; Import and Export Operations; International Routes, Hong Kong, Macau and Taiwan Route Air Passenger Transportation Agency Business and related Services; Agency Services DomesticRoutes (Excluding the Aforementioned routes); Labor Service; Conference Service. Electronic Certification; Telecom Value-added Services; Warehousing Services (Excluding dangerous products); Labor Dispatch.
ShenZhen FerTile Plan international Logistics Co., Ltd.	International Freight Forwarding Agent for Land, Sea and Air Transportation; Economic Information Consultation; Customs Declaration and Inspection Agency; Domestic Trade; Import / Export of Goods and Technology; E-Commerce; Research and Development, Design and Consultation of Logistics Information Technology and Logistics Software; Cosmetics, Class I Medical Equipment and Retail and Wholesale of related Supplies, Import / Export of Goods. Warehousing Services; General Freight; Domestic Express Courier; Retail and Wholesale of Prepackaged Foods, Dairy Products. Category II of value-added telecommunications services.
Shen Zhen Fu Neng new energy technology Co., Ltd.	Sales of Electricity, Property Management; Contract Energy Management, Energy Conservation Assessment, Energy-saving Transformation; Energy-saving Products, New Energy Products, Energy-saving Software, Solar Products, Wholesale and Development of LED Products; Lighting Systems, Electricity Distribution Systems, Motor Drive Systems, Heating Technical Development and Technical Consultation of Refrigeration System, Heat Recovery System, Energy-saving System, Photovoltaic Building Integrated System, Solar Photovoltaic Power Generation System; Import / Export of Goods and Technology; Installation, Maintenance, Cleaning of Central Air-Conditioning System, Total Consolidation of EPC Project regarding Photovoltaic Power Station (Excluding Nuclear Power Plant, Coal-Fired Condensing Thermal Power Station, Coal-condensed Dual-purpose Cogeneration, Power Station and Power Grid Construction / Operation), Energy-saving Training and Energy-saving Project Technical Consultation, Carbon Asset Management Consulting and Carbon Trading Services , Energy Management System and Proofing Consulting Services. Pure Electric Vehicles, Energy Storage Units, Solar Cells and Parts, Charging Stations, Charging Cabinets, Smart-controlled Electronic Products Research and Development, Wholesale, Technical Consulting, Import / Export and Related Supporting Operations, Transfer of Proprietary Research and Technical Achievements, After-sales Service for the Abovementioned Products; Operation and Maintenance of Electric Vehicle Charging Facilities. Water-saving materials, contracted water-saving management, water-saving management and technical services, water balance testing. Trusteeship and maintenance of energy stations. Sevices: Building mechanical and electrical facilities operation and maintenance management services. Production and Management of Organic Fertilizers, Environmentally Friendly Feed.

Company Name	Business Scope
ShenZhen Fulianwang Internet Of Things Intelligent Home Furnishing Co., Ltd	Home Appliances, Mechanical Equipment, Electronic Components, Hardware, Electricity, Electronic Products, Office Equipment, Communication Products, Stationery (Excluding Publications), Photographic Equipment, Computers and Software and Supporting Equipment, Sporting Goods, Communication Equipment, Vehicles Equipment, Smart Home Products, Smart Electronic Devices, Wholesale and Retail of Class I Medical Devices; On-site Installation and Repair of Home Appliances; Software Development and Design; Development of Internet-of-Things Technology; Computer Network Technology Development; Computer System Integration; Engineering Design and Construction of Home Decoration; Advertising; Online Game Development; Network Technology Consulting, Technology Development; Cultural Event Planning, E-Commerce (Not Engaged in Value-added Telecommunications, Financial Services); Electronic Products, Photography Equipment, Computer Software and Supporting Equipment, Home Appliances Sales and On-Site Installation, Home Repair, Basic Software Technology Development, Technical Consultation; Cosmetics and Hygiene Products, Sporting Goods, Department Stores, Stamps, Textiles, Clothing, Daily Goods, Furniture, Gold and Silver Jewelry, Decorative Materials, Craft Gifts (Excluding Ivory and Its Products), Watches and Clocks, Toys, Automobile and Motorcycle Accessories, Robots, Instruments, Sanitary Ware, Ceramics, Rubber and Plastic Products, Sales of Smart Cards; Photography Services, Conference Planning; Economic Information Consultation, Education Information Consultation (Excluding: Study Abroad and Intermediary Agency Services): Enterprise Management Consulting; Train Tickets Agency; Car Rental (Excluding Passenger Cars that seat more than 9); Property Management; Import / Export of Goods and Technology; Self-owned House Leasing. Technical Research and Development and Consultation in the field of Electronic Technology, Research and Development and Sales of Electronic Components, Digital Products, Eductionic Products, Multimedia Products

Company Name	Business Scope
ShenZhen Fulianwang Technology Co., Ltd.	E-Commerce; Technology Development of Computer Software (Excluding Manufacturing and Processing) and Technical Consultation; Advertising Operations; Information Service Business (Internet Information Service Business Only, Excluding Internet Access Service, News, Publishing, Education, Medical Health Care, Medicines, Medical Devices, Electronic Bulletins, and other Service Projects that require Pre-Approval or Special Approval According to Laws and Regulations); Domestic Trade, Import / Export of Goods and Technology. Electronic Products, Computers, Software and Supporting Equipment, Communication Equipment (Excluding Special Projects Subject to Special Approval), Digital Equipment, Network Equipment, Home Appliances, Machinery and Equipment (Excluding Small Cars), Photographic Equipment, Instrumentation, Pet Supplies, Feed, Chemical Products, Class I Medical Equipment, Jewelry and Handicrafts, Knitted Textiles, Clothing, Shoes and Hats, Daily Goods, Stationery, Sporting Goods, Hardware and Electric Material, Building Materials, Decorative Materials, Gold and Silver Jewelry, Watches, Glasses, Toys, Auto Parts, Sales of Motorcycles and Accessories, Sanitary Ware, Ceramics, Rubber Products, Plastic Products, Cosmetics, Sanitary Products, Flowers, Fertilizers, Pesticides; Software Development; Software Design; Sales of New Electronic Components, Electronic Products, Digital Products, Computer Hardware and Software and Supporting Equipment, Network Equipment, Home Appliances, On-site Installation and Repair, Technology Development, Technical Consultation; Photography Services; Warehousing Services; Exhibition Planning; Economic Information Consultation; Self-owned Property Leasing; Sale of Prepackaged Food; Alcohol Wholesale, Edible Oil, Dried Fruit, Nuts, Meat Deli Products, Egg and Egg Products, Flour, Rice Noodles, Dairy Products (Excluding Infant Formula), Baked Goods, Soy Products, Candy and Preserves, Convenience Food, Canned Food, Cooking Ingredients, Pickled Products, Alcoholic Beverages, Non-Alcoholic Beve
Shenzhen Fu Rong Inclusive	Specialize in Microfinance Business and is Approved by Relevant Departments to Conduct
Finance Co., Ltd.	Internet Microfinance Operations (No Public Deposits may be Absorbed).
Shenzhen Fu Lian Ling Yun Guang Technology Co., Ltd	Industrial automation, machine vision systems and equipment, Sensors technology development, Technology Transfer, Technology Consulting, technical services, Sales. Industrial automation engineering technology research and development Design; Industrial Internet software and hardware development, Design; Operation e-commerce; Domestic Trade; Corporate Information Consulting; Automation Equipment, Industrial Robots, Automation Components Technology Development, Production and Sales; electronic certification services; Internet information services.
ShenZhen FuHongJie Technology Service Co., Ltd.	Inspection, Maintenance, Simple Processing and After-Sales Service of: Computers, Servers, Game Consoles, Optoelectronic Devices, Data and Language Translators, Routers, Communication and Network Related Cards, Mobile Phones, LCD Monitors, LCD TVs, Automotive Electronics, Related ElectronicCommunication Products (and Components and Accessories); International Trade in the Bonded Area; Production and Maintenance of Various Types of Cameras, Telescopes; Projectors, Various Types of Electronic Laser Manufacturing Machines; Cameras, Digital TVs, Flat Panel Displays, Multimedia Players and Related Electronic Components; Warehousing.
Shenzhen Dengmao Science And Technology Company	Electromechanical Equipment and Parts, Industrial Automation Assembly Lines, Automated Conveyor Logistics Equipment, Automated Testing and Testing Equipment, Non-Standard Machines, Fixtures, Electronic Equipment, Module Technology Development, On-site Repair and Sales; Domestic Trade; Import and Export Operations. Production and Processing of Electromechanical Equipment and Parts, Industrial Automation Assembly Lines, Automated Conveyor Logistics Equipment, Automated Testing and Testing Equipment, Non-standard Machines, Fixtures, Electronic Equipment and Modules.

Company Name	Business Scope
Shenzhen Next Generation Communications Limited	Research and Development of Communication Systems and Mobile Phones; Development of Automatic Driving Software and Systems for Smart Cars; Development of Internet-of-Things Software and Systems; 5G Sub6GGHz And Millimeter-scale Wave Repeaters, Millimeter-scale Wave Antenna Modules, Communication Module Hardware, Design of Millimeter-scale Wave Radar, Smart End-user Hardware, Computer Software, Cloud Software, End-user Application Software Design, Research and Development and Sales; 5G Communication, 5G Application Data Processing and Application, Antenna, Network Technology Information, Cloud Platform Technology Research and Development, Network Technology Consulting, Technical Services; Marketing Planning, Information Technology Consulting; Domestic Trade, Import and Export of Goods and Technology. Electronic products, electronic components, automotive electronic devices (body electronic control systems), optical and electrical integrated products, digital TVs, automotive accessories, automotive key components (engine air intake superchargers), automotive interior and exterior parts, rubber, plastic and metal Design and manufacture of products, automobile rearview mirrors; mold design and manufacture; engaged in technology development, technical consulting, technical services, technology transfer, electronic products, semiconductor components and their parts and components in the field of intelligent automotive electronic technology. Electronic components, automotive electronic devices (body electronic control system), optical and electrical integrated products, digital televisions, automotive accessories, automotive key components (engine air intake superchargers), automotive interior and exterior trim parts, rubber and plastic metal products, Processing of automobile rearview mirrors; mold processing.
Shenzhenshi Yuzhan Precision Technology Co., Ltd.	Third Generation and Subsequent Generations of Mobile Communication Systems and Mobile Phones, base stations, core network equipment and network detection equipment and their components, New Electronic Components, digital audio and video decoding equipment and their Components are engaged in the research ,Metal / Non-Metal Products Mold Design, Salesand maintenance; import and export of goods and technology. Third Generation and Subsequent Generations of Mobile Communication Systems and Mobile Phones, base stations, core network equipment and network detection equipment and their components, New Electronic Components, digital audio and video decoding equipment and their Components are engaged in the research ,Metal / Non-Metal Products Mold Development; Smart Home Products and Parts, Smart Wearable Products and Parts R&D, wholesale, Development; Plastic Hardware Products, Portable Automatic Data Processing Equipment, Portable E-Book, Remote Control, Speakers, Peripheral Equipment and Parts of the Abovementioned Products. Development of smart speakers, smart helmets, Production and Wholesale of Multi-Functional Industrial Robots, and Development of the above products and Parts; Home Appliances, smart car Electronic Products, car networking terminal equipment, and the development of the above products and Parts , Development; Warehousing Services. Multifunctional Industrial Robots, Peripheral Automation Fixtures, Technical Development of Mechanical Processing and Parts, Development, Wholesale; Mobile Phones and Parts, Development of Mobile Communication Systems and Parts. Disposable general medical masks, N95 masks Development and Sales,
Shenzhen Hyper Power Information Technology Co., Ltd.	mask equipment and related technical services output.  Factory Equipment System, Factory Operation Control System, Computer Software and Hardware, Information Management System, Internet-of-Things, Integrated Circuit, Electronic Product Technology Development, Technology Consulting, Technology Transfer and technical services; Business Management Consulting, Corporate Information Consulting, Business Information Consulting; Wholesale and Retail of Electronic Products and Parts; E-Commerce; Domestic Trade(Excluding Franchise, Exclusives, Special Control); Import and Export Operations; Multimedia Computers and Servers, Data Communication Multimedia System, Commercial / Home Display, Photocopiers, Plastic, Wire, Hardware Products Operation; Digital Audio and Video Systems, Navigation System Sales and Services; Software Design, Development and Service; Sales and Maintenance of Commercial Electrical Appliances, Computer Hardware and Software, Communication Equipment, Daily Goods, Office Equipment, Digital Electronic Products, Precision Instruments and Equipment; Education and Medical Product Solutions, Video Systems, Smart Office Solutions; Self-owned Equipment Rental; Multi-Functional Machine Rental Services; Information Media Services. Cable Installation; Automatic Control Equipment Installation; Lighting Equipment Installation; Instrument and Instrument Installation; Computer Equipment Installation; Electronic Installations.

Company Name	Business Scope
SMART SHELL office (Shenzhen) co., ltd	Intelligent office solution Design, construction and consulting; video editing; intelligent education program Design, construction and consulting; undertaking calculator system integration engineering, network engineering; Electronic Products equipment (excluding electronic publications) and accessories, household and commercial electrical appliances, computer software Hardware, communications equipment, Daily Goods Sales, intelligent office systems and integrated corresponding equipment, multi-function printers, sales of speakers and technical services of the above-mentioned related products; Home Appliances, Digital Electronic Products, computer software and hardware, network Communication Equipment Installation and maintenance of products; education and medical product solutions; provision of video system solutions and sales and installation and commissioning of corresponding products, technical services; Domestic Trade (Excluding Franchise, Exclusives, Special Control products); Import and Export Operations.
Shen Zhen Hong Zhao Da Technology Services Co., Ltd.	Smart home, smart 3C, Smart Watches and parts, technology development of handheld equipment, calculators, Servers, Tablets, LCD Monitors, LCD Monitors, Optoelectronic Devices, Data and Language Translators, Routers, Automotive Electronics and Related Communication Products, Mobile Phones ,Technical development of Projectors and Components, technical services and Sales; Import and Export Operations; Corporate Information Consulting; OperationE-CommerceWarehousing and Storage services; Calculators, Servers, Tablets, LCD Monitors, LCD Monitors, Optoelectronic Devices, Data and Language Translators, Inspection and maintenance of Routers, Automotive Electronics and Related Communication Products, Mobile Phones, Projectors and Components.
Hongfei Precision Technology (shenzhen) Co., Ltd.	DevelopmentOperation Photography Cameras and Accessories, Multimedia Recording Equipment and Accessories, Multimedia Players and Parts; Engaged in R&D of the above products and Electronic Products, Mechanical Equipment, wholesale, retail, Import / Export and Related Supporting Businesses; Electronic Products, Mechanical Equipment Lease; import and export of goods and technology; lease of own property. Photography Cameras and Accessories, Multimedia Recording and Player and its Accessories, Digital Audio and Video Systems R&D, Development, Sales.
Yantian Jusda Supply Chain Management Co., Ltd.	Supply Chain Management and Related Supporting Services; Corporate Information Consulting; Import / Exports of Goods and Technology; Domestic / International Freight Forwarding; Customs Declaration and Inspection Agency; Handling and Unloading; Warehousing Services; Logistics Information Technology and Logistics Software Research and Development, Design, Consulting; a type of medical supplies and equipment, cosmetics imported Wholesale and Retail.Freight (none of which does not contain dangerous goods); Domestic Express Couriers; Pre-Packaged Food, dairy products (Including Infant Formula) imported Wholesale and Retail.
Leapsy Inc.	Research and development of smart wearable devices and micro electronic equipment and sales, multimedia technology and augmented display (AR) and virtual reality digital technology development, computer software technology development; virtual reality and augmented reality application development, virtual reality simulation software Design and technology research and development; Computer Software hardware research and development, system integration, technology development, Technology Transfer, Technology Consulting, technical services and Sales; electronic equipment, communications equipment research and development, sales; information system integration; multimedia information system technology development; network Engineering Design and on-site installation; Human-computer interaction products, Internet-of-Things product development; Online 3D display Design and technology development; Exhibition Design; Graphic Design; Game software, educational software, virtual reality system, network Graphic visualization application, image technology development, film and television design, fire-fighting equipment and security inspection equipment Sales, Import/Export related supporting business. Computer software and hardware, electronic equipment, communications equipment Manufacturing; Class I and Class II Medical Equipment Sales.
SHENZHEN HEALTHCONN HEALTH TECHNOLOGY CORP.	Electronic Products, Computer Software And Hardware, Daily Provisions, Sporting Goods, Machinery And Equipment (Excluding Special Equipment), Clothing, Cosmetics Wholesale, Import And Export, Commission Agency (Excluding Auction) and Related Supporting Business (Goods does not involvethe state-run trade management, involving quota, license management, and other special provisions in accordance with relevant state regulations apply); Enterprise Management Consulting; Health Management Consultation (Excluding medical behavior); Planning of Cultural Activities; Computer System Design and Technical Consultation; Business Information Consultation. Licensed Operating Project: Pre - Packaged Food, Health Food Wholesale

Company Name	Business Scope
Shenzhen Fugui Precision Industrial Co., Ltd.	Servers,Memory,Network Switches,Routers,IP PHONES,Video Equipment,Data Terminal Equipment, modems, Wireless Terminal Equipment,Automation Equipment,Data Switches,Network Controllers,Wireless Communication Equipment,Cable Communication Equipment,Communication Network Equipment,Multimedia Playback Equipment,GPS NAVIGATOR,Micro-Computer,Optical Communication Equipment,Optical Connectors,Circuit Board,Machine Cabinets,Chassis,Mainframe,Automation Fixtures,Hardwareplastic products,Testing and Treatment Products,Security Products and Parts,Data Lines,Electronic Products and Parts,Computer Peripherals, Speakers and Parts,Multidimensional Stereo Glasses,Gaming Consoles and Parts R&D, Sales and Corporate Information Consulting;Data Communication Multimedia Systems development. Industrial Internet Software Development;Hardware Development; Technical Services and Consulting;Enterprise Information Automation Solutions, Consulting and Training Services.Packaging Business,Warehousing Services.Servers,Memory,Network Switches,Routers,IP PHONES,Video Equipment,Data Terminal Equipment, modems, Wireless Terminal Equipment,Automation Equipment,Data Switches,Network Controllers,Wireless Communication Equipment,Cable Communication Equipment,Communication Network Equipment,Multimedia Playback Equipment,GPS NAVIGATOR,Micro-Computer,Optical Communication Equipment,Optical Connectors,Circuit Board,Machine Cabinets,Chassis,Mainframe,Automation Fixtures,Hardwareplastic products ,Testing and Treatment Products,Security Products and Parts,Data Lines,Electronic Products and Parts,Computer Peripherals, Speakers and Parts,Multidimensional Stereo Glasses,Gaming Consoles and Parts Development.
ShenZhen FuTaiHong Precision Industrial Co., Ltd	Development and Production of Smart Home Products and Accessories, Smart Wearables and Accessories, Research and Development, wholesale, Import / Export and Related Supporting Businesses. New Electronic Components, Mobile Communication Systems, Mobile Phones, base stations, Switching Equipment And Development and Sales of Digital Clustering System Equipment, Electronic-specific Equipment, Testing Equipment, Tooling, Digital Audio and Video Systems and the manufacturing of the above products and parts. Sales of own Products, and provide after-sales service. Development and Production of Digital Cameras and Key Components, engaged in non-quota authorization management, Export of Purchases Non-Franchised Products. The Import / Export, wholesale business and related supporting businesses of the Aforementioned; engaged in Routers, portable media players, GPS NAVIGATOR, surveillance equipment, video recording Research and development of devices and accessories, Development and production of various types of plastic Hardware Products, various Speakers and Parts. Development and production of portable automatic data processing equipment, Portable E-Book, Remote Control, Speakers, Peripheral Equipment and Parts of the Abovementioned Products. Mobile Phone Repair Operations. Development and Production of Smart Watches, Smart Helmets, and Wholesale of Multi-Functional Industrial Robots, Smart Pens. Production of Air Purifiers, Robots, Projectors, Bluetooth Speakers. R&D and production of Home Appliances and Parts, Smart Car Electronic Products, Car networking terminal equipment. All of the Above Business Scopes do not Include Navigation Electronic Map Compilation, Publishing Business, Satellite TV Broadcasting Ground Receiving Facilities and Key Components, and other Nationally Prohibited Categories, or Categories with Special
Shenzhen Fu Lian Intelligent Manufacturing Industry Innovation Center Co., Ltd.	Regulations.  R&D and Sales of High-End Equipment and Tools, Communication Products, R&D of intelligent terminal equipment, Sales; R&D of intelligent equipment and core components, Sales, maintenance and technical services; R&D of new material products, Sales, testing and technical services; intelligent manufacturing systems, smart factory product application development and solutions technical services; intelligent Design consulting; Industrial Internet Platform Technology Development and Technical Services; Incubation Services and Project Investment for Technology Companies.; import and export of goods and technology. Dispatch; Research and Development and Sales of High-End Equipment and Tools, Communication Products, Intelligent terminal equipment, intelligent equipment and development of core components.
FuGion Material Technology (ShenZhen) Limited	Production and Operation of Potassium Cyanide; Research and Development of High-Tech Chemicals for Electronic use, Special Materials for Semiconductor Components, and Non-Ferrous Metal Composite Materials.

Company Name	Business Scope
Shenzhen Zhanggongzhi Technology Services Co., Ltd	Advertising Operations, Marketing Planning, Cultural Event Planning, Corporate Image Planning; Website and Mobile Software Application Design and Development; Web Design, Website and User Data Analysis; Domestic Trade, Goods and Technology Import / Export; Mechanical Equipment and Components, Sales of Mold Processing Components, Metal Processing Components, Automated Robots and Components, LED Lighting Equipment, Metal Materials, Plastic Materials, Chemical Industry Chemicals, Oil storage pipes, oil storage bins, electronic cigarettes, Packaging Materials Sales; Measuring and testing equipment, Measuring Instruments, Welding Equipment, Construction Machinery and Accessories, Research and Development and Design Of Grinding Tools, Cutting Tools, Electric, Pneumatic and Hand Tools, Metal Products, Hardware Accessories; E-Commerce; Domestic Freight Forwarding, International Freight Forwarding; Industrial Information Technology Development; Conference Planning; Business Information Consulting (Excluding restricted projects); Vocational Skills Training.
Shenzhen Foxconn Industrial Internet Consulting Co., Ltd.	Provide management services, teaching equipment, teaching materials, cultural and educational supplies for the production and education integration training base; education information consulting services; business management consulting; industrial Internet software technology development and home maintenance; organization and planning of cultural and art exchange activities; outdoor Planning for expansion activities; corporate image design; engaging in advertising business; education and training(Excluding scientific training); import and export business. Equipment Sales and Technology Consulting; cultural and artistic exchange event planning; exhibition planning; technology product development; technology experience hall operation, management consulting; venue construction; information system integration services; calculator technology development, transfer, Consulting, services; calculator software development and Sales; Domestic Trade. Internet information services companies; non-medical masks and other labor protection products, Development and Sales; medical protective masks, Development and Sales; Class I, II Class, three types of medical equipment research and development, development and sales, medical equipment raw materials, equipment trade and related technical services output; in vitro diagnostic reagents and related product research and development, development, sales; technology consulting, technical services; gifts, souvenirs, exhibits, Non-calibrated products DesignProduction and Sales; precision tools and related and Parts, Instruments and equipment, high-end precision equipment and and Parts technology development, Development and Sales; industrial Internet platform and calculator technology development, Computer Hardware / Software and auxiliary equipment development And Sales; computer network and application engineering construction; artificial intelligence application software development; artificial intelligence general and industry application system development; intelligent manufacturi
SHENZHEN JINGJIANG YUNCHUANG TECHNOLOGY CO., LTD	Liquid Metals development, Design and Sales; high-end precision equipment and parts technology development; Industrial Internet technology research and development, big data application technology development, artificial intelligence product technology research and development and Sales; precision intelligent manufacturing Technology Consulting and related labor export; Domestic Trade; import and export of goods and technology. High-speed super-hard Cutting Tools, fine taps, blades, single crystal and polycrystalline diamond Cutting Tools, high-end combination Cutting Tools, high-end intelligent Cutting Tools, nano-coating development, Design, Development, Testing and Sales; labor dispatch.

Company Name	Business Scope
Shenzhen Jingji Precision Machinery Trade Co., Ltd	Domestic Trade, import and export of goods and technology; Mechanical Equipment and components, Molds Processing components, Metal Processing components, Automation Robots and components, LED lighting equipment, metal materials, plastic materials, chemical chemical materials, Sales of Packaging Materials; Computer Software's technology development and Sales; Mechanical Equipment leasing, door-to-door maintenance; Agent declaration, agent inspection; Graphic Design; Computer Design; Art Design, Packaging Design; Web Design; engaged in advertising business; exhibition planning; manufacturing industrial technology Development; Operation e-commerce; Domestic Freight Forwarding, international freight forwarding agency; corporate marketing planning, conference planning, Corporate Information Consulting, education and training information consulting. Automation Equipment, Industrial Robots, automation component technology Development, Production and Sales; non-financial Institutional payment service business; electronic certification services.
Shenzhen Hongyu Network Co., Ltd.	Computer equipment, Internet Network Equipment, information transmission equipment, Computer Software, computer information system, Integrated Circuit Design, technology development, system integration, Sales, technical services; scientific and technological information consulting, Business Management Consulting (not including restricted projects); third-party platform-reliant computer equipment, Internet Network Equipment, information transmission equipment, Computer Software, information system, Integrated Circuit, Communication Power Supplies Sales, talent intermediary services, and labor dispatch services.
Shenzhen Hongzhi yun chuang Technology Co., Ltd	Intelligent equipment software products, New Electronic Components, industrial process automatic control systems and devices, computer software and hardware, Internet-of-Things electronic software and hardware research and development, wholesale, Technology Consulting, technical services, Import / Export and Related Supporting Businesses; Transfer self-developed technological achievements; and engage in after-sales service of the above-mentioned products.
System Integration Electronics (HangZhou) Co., Ltd	Development: New Electronic Components, Broadband access network communication system equipment, High-End Routers, High-end Switches, Servers and the above products and Parts; provide after-sales service; wholesale, Import / Export Business of the above products.
Innovative & Intelligent Factory Accelerator (Shenzhen) Co., Ltd	Technology business incubation services; Investment services; Investment services for other venture capital companies and other institutions or individuals; Venture investment consulting services; Provide entrepreneurial management services for startups; Participate in the establishment of venture capital enterprises and venture capital management consulting institutions; Conference services; Scientific research information consulting, industrialization supporting services; Business Management Consulting; economic information consulting; market research; property leasing. Property Management.
FORTUNE PRECISION OPTICS CO., LTD.	Management Consulting Services. Computers and Computing Peripheral Equipments Manufacturing. Wholesale of Computing and Business Machinery Equipment. Retail sale of Computing and Business Machinery Equipment. Photographic and Optical Equipment Manufacturing, Die Manufacturing. Wholesale of Precision Instruments. Retail Sale of Precision Instruments. Product Designing. International Trade.
Foxconn (KunShan) Computer Connector Co., Ltd.	Development and production for computers and computer peripheral equipment; Servers, Mobile Phones and network communications equipment; Audio-visual, film and television equipment, etc., as well as new electronic components of automobile electrical systems, optoelectronic devices, etc. New Electronic Components, Game Consoles supporting connectors ( (Excluding the whole machine), instrument connectors and other New Instrument Components, fine stamping dies, precision cavity molds, Molds standard parts; cables and cable components; plastic pellets and their regeneration treatment; solar photovoltaic cell components; the following products are limited Branch Development: power adapters, communication transformers, static converters, storage batteries (batteries), testing equipment and the above-mentioned products and Parts and related software development, engaged in metal and plastic products, Packaging Materials, electronic and electrical components , Detection of environmentally hazardous substances, calibration and maintenance of measuring instruments, plastic dyeing and color matching, quenching and tempering, modification, Processing, providing relevant technology, management consulting; Sales of own Products.

Company Name	Business Scope
Foxconn (NanJing) Software Co., Ltd.	Computer Software product Development, Production and Sales; Digital Products development, development and Sales; planning software system and product development, research and development and overall integration planning supporting hardware Sales; computer software technology research, system introduction Consultancy Services, software foundry (On behalf of Processing), Software Testing; Computer and Communication Equipment leasing; Computer system integration, network information consulting management and digital content Design; Office equipment maintenance. We are engaged in commercial wholesale and Import / Export of similar products and computer consumable materials of our
Foxconn Shenyang Precision industry Co., Ltd.	company. Business.  Development and after-sales service of LCD Monitors and related parts, automobile electronic parts, LED lights; lease of self-owned property rights workshops.
Foxconn Industrial Internet Co., Ltd.	Design, R&D, manufacturing and sales of various electronic equipment products, relying on the industrial Internet to provide intelligent manufacturing and technology service solutions for renowned global customers.
Foxconn Electrical Industry Development (Kunshan) Co.,Ltd.	Development and Production of computers and computer peripheral equipment, Servers, Mobile Phones and network communications equipment, audio-visual, film and television equipment, etc., as well as connectors, cable assemblies, optoelectronic devices, etc. of automobiles electrical systems. New Electronic Components, New Instrument Components, Precision Molds and its aforementioned products and Parts, Sales of Self-produced Products.
Foxconn Precision Components (ShenZhen) Co., Ltd.	Development and Production of electronic calculator and Parts interface equipment and connectors, New Electronic Components and power electronic components, New Instrument Components and materials, Precision Molds and accessories, New Displays, electronic Game Consoles, Micro-Computer and related components. Product 100% Export. Additionally: Development and Production of DVD read-only CD-ROM drive, CD burner CD-ROM drive and related components; CD read-only CD-ROM drive, CD-recorder CD-ROM drive and related components; DVD PLAYERS, portable DVD PLAYERS finished product and related components. Provide self-produced Product after-sales service. Own property leasing.
Foxconn Precision Electronics (TaiYuan) Co., Ltd.	Development and Production of New Electronic Components, Mobile Communication Systems and Digital Clustering System Equipment and its components, Electronic Products Testing Equipment, Digital Cameras and key components, Third Generation and Subsequent Generations of Mobile Communication Systems and Mobile Phones, core network equipment and networks Testing equipment and Molds related to the above-mentioned products. Provide relevant Technology Consulting and after-sales service, and sells the company's own products to engage in the import and export business of the above-mentioned related products; Business; various Mobile Phones maintenance business; LED display development, installation,
Foxconn Precision Electronics (YanTai) Co., Ltd.	maintenance business; Mobile Phones motherboard maintenance business.  Development and Production of New Electronic Components, Mobile Communication Systems, base stations, Switching Equipment and Digital Clustering System Equipment and their parts and components, Electronic Products Testing Equipment, Digital Cameras and key components and Molds related to the above products, assembling LCD TVs and Digital TV Sets, provide related Technology Consulting and after-sales service, and sells the company's own products to engage in the import and export business of the above-mentioned related products; provide contract energy management services, engage in the wholesale of New Environmentally Friendly Energy-Saving Lamps Business; Electric and Non-electric Bicycles development, Design, Development, Processing, Sales.
Fuyou Wande Trading Limited Company	Food Operations (Sales of Pre-Packaged Food); import and export of goods; Class II Medical Equipment Development; Food Development; Food Operation; Beverage Development; Vending Machine Sales; technical services, technology development, Technology Consulting, technical exchanges, Technology Transfer, Technology Promotion; Advertising Design, agency; Advertising Production; advertising publishing (non-radio, television, newspaper publishing unit); Electronic Products Sales; Single-purpose commercial prepaid card agent Sales; Home Appliances Sales; Gas, liquid separation and purification equipment Sales; Second-Class Medical Equipment Sales; Mechanical Equipment R&D Labor Protection Products Development; Labor Protection Products Sales; Medical Staff Protective Products Retail; Medical Staff Protective Products Wholesale; Daily Masks (non-medical) Development; Daily Masks (non-medical), Second-hand Sales; Development (Class I Medical Instruments) of protective equipment for medical personnel; Manufacturing of special equipment for commerce, catering, and services; Sales of special equipment for commerce, catering and services.

Company Name	Business Scope
FOCAL TECH CO., LTD.	Wired Communication Equipment and Apparatus Manufacturing, Wireless Communication Equipment and Apparatus Manufacturing, Computers and Computing Peripheral Equipments Manufacturing. Wholesale of Computing and Business Machinery Equipment. Wholesale of Telecom Instruments. Wholesale of Computer Software. Retail sale of Computing and Business Machinery Equipment. Retail Sale of Telecom Instruments. International Trade, Management Consulting Services Software Design Services. Product Design. Telecom Radio Frequency Equipments and Materials Import, Retail Sale of Computer Software.
FuHong Precision Components (ShenZhen) Co., Ltd.	Development and Production of various plugs and sockets, plastics, Molds and their parts and components, telecommunications connectors, computer network connectors, Instruments equipment, automatic manufacturing equipment for computer parts; 70% of the products are exported. Addiotionally: Development and Production of other New Electronic Components and electricity Electronic components, optoelectronic devices; 70% of the increased sales of products are exported. Development and Production of computer Mainframe components, computer heat sinks, Data Communication Multimedia Systems equipment. 70% of products are exported. Engaged in goods, Import / Export of Goods and Technology.
Fu Jia Zhichuang(Shenzhen) Technology Co.,Ltd.	Security Products and Parts, Servers, Memory, Network Switches, Routers, Video Equipment, Data Terminal Equipment, Modem, Wireless Terminal Equipment, Wired Terminal Equipment, Communication Network Equipment, Micro-Computer, Security Products and Parts, Data Lines, Electronic Products and Parts, calculator interface equipment, Speakers and Parts R&D, Sales; Industrial Internet software and hardware development, Design; Technology Consulting, Technology Transfer, technical services of database and computer network; Computer Software development; engaged in advertising business; Business Management Consulting; Memory, Network Switches, Routers, Video Equipment, Data Terminal Equipment, Modem, Wireless Terminal Equipment, Wired Terminal Equipment, Communication Network Equipment, Computer Software Technology Development, Technology Consulting, Technology Transfer, technical services; Operation e-commerce; Domestic Trade; Corporate Information Consulting; Electronic Products and Parts leasing; Import and Export Operations.Internet information services business.
Fu MinG Tuo property management (ShenZhen) Ltd.	Property Management; Self-owned House Leasing
XIX INC.	Electric Appliance and Audiovisual Electric Products Manufacturing, Lighting Equipment Manufacturing, Wired Communication Equipment and Apparatus Manufacturing, Wireless Communication Equipment and Apparatus Manufacturing, Computers and Computing Peripheral Equipments Manufacturing. Data Storage Media Manufacturing and Duplicating, Toys Manufacturing, Furniture and Installation and manufacturing industry, Electric Appliance Installation, Automation control equipment engineering, Computing Equipments Installation Construction., Computing Equipments Installation Construction., Kitchenware, Sanitary Equipment Installation Engineering Industry, Daily Necessities Wholesale Industry, Construction Materials Wholesale Industry, Wholesale of Household Appliance., Wholesale of Computing and Business Machinery Equipment., Wholesale of Computer Software., Retail Sale of Household Appliance., Retail sale of Computing and Business Machinery Equipment., Retail Sale of Computer Software., Retail Business Without Shop-front, International Trade, Investment, Product Design. Landscape and Interior Design, Other Designs, Software Publication. Wholesale of Telecom Instruments. Retail sale of Telecom Instruments, Telecom Radio Frequency Equipments and Materials Import.
Fujintong Financial Information Service(Shanghai) Co., Ltd	Financial information services, business consulting, investment consulting, Computer System Integration, engaged in technology development, transfer, consulting, services in the field of network technology, Computers, Software and Supporting Equipment, Environmental Protection Equipment, Electronic Equipment, electronic equipment, electronic components, Mechanical Equipment, Communication Equipment, Sales of Mechanical Molds, Engaged in Import / Export of Goods and Technology.

Company Name	Business Scope
FuJin Precision Industrial (ShenZhen) Co., Ltd.	Development and Production of New Electronic Components, Precision Molds, Instruments, computer shells and various Mainframes and their stamping Hardwareplastic products; Micro-Computers, Multi-function Micro-Computers, Portable Computers, Notebook Computers, Multimedia Computers and Servers, Data Communication Multimedia Systems equipment, New Displays, New technology equipment supporting the communication network, Data and Language Translators, Routers, Communication and Network Related Cards, computer high-performance boards; and Parts, Mobile Phones and Parts of the above products. Engaged in computer-aided design, auxiliary manufacturing, auxiliary testing and other Application system, information communication network system and other application system technology development, Technology Consulting, After-sales Technical Services of own
Fu Jin Ji Network Science-Technology (Henan) Co., Ltd.	products.  Computer network technology research and development, technical services, Technology Consulting; engaged in Import / Exports of Goods and Technology; Mechanical Equipment, Mechanical Equipment components, MoldsProcessing components, Metal Processing components, Automation Robots and components, LED lighting equipment, metal materials, Plastic materials, Chemical Products, Packaging Materials' Sales; Computer Software's technical development and Sales; Mechanical Equipment Leasing;, maintenance and technical services.
FU JIN JI NETWORK TECHNOLOGY CO., LTD.	Data Storage Medium Manufacturing and Duplicating, machinery installation, furniture, bedding, kitchen appliances, furnishings wholesale industry, Hardware wholesale industry, Wholesale of Molds, ceramic glassware wholesale industry, paint, coatings wholesale industry, dyes, pigments wholesale industry, industry Additives wholesale industry, plastic film, bag wholesale industry, chemical raw material wholesale industry, other chemical products wholesale industry, construction materials wholesale industry, wholesale of Machinery, Wholesale of Household Appliance. Wholesale of Precision Instruments. Wholesale of Computing and Business Machinery Equipment. Wholesale of Weights and Measures, Wholesale of Telecom Instruments.,Pollution Control Equipment, Wholesale, Battery Distributor, Other Machinery and Appliances, Wholesale, Wholesale of automobiles, motorcycles, Wholesale, Wholesale of Motor Vehicle Parts and Supplies. Bicycles and parts wholesale industry, tire wholesale industry, ship and its parts wholesale industry, aeronautical and parts wholesale industry, rail vehicles and their parts wholesale industry, other transportation vehicles and their parts wholesale industry, Jewelry and precious metal wholesale industry, photographic equipment wholesale industry, Jewelry and precious metal wholesale industry, wholesale of Computer Software., Wholesale of Electronic Materials, recycled materials wholesale industry, other wholesale industries, furniture, bedding, kitchen appliances, furnishings retail, hardware retail, daily necessities retail, plastic film, bag retail, construction materials retail, petroleum products retail ,Retail Sale of Household Appliance. Retail sale of Computing and Business Machinery Equipment. Retail Sale of Precision Instruments. Retail Sale of Telecom Instruments. Machinery and appliances retail, battery retail, Other Machinery and appliances retail, automobiles retail. Motorcycle Retail, Automobile, Motorcycle Parts and Equipment Retail, Bicycles and Parts Retail. Tire Retail, Jewelr
Fuyu Energy Technology (Kunshan) Co., Ltd.	Engaged in the research and development of solar frame, photovoltaic bracket, ground pile and its parts, metal fasteners, automobile parts, commercial wholesale and Import / Export Business. Solar Photovoltaic Power Generation related project investment and construction and power operation Sales (installed capacity 4MW), Contract energy management, Energy-Saving Products and system integration, Sales of Self-produced Products; Solar photovoltaic system integration and construction installation, Photovoltaic Power Generation Technical Consulting Services.
Fuyu (Funing) Energy Technology Co., Ltd.	Research and Development, Processing, assembly of Solar Cells, Photovoltaic application products and related components.
Fuyu properties (Shanghai) Co., Ltd	On the 2/1 mound plot of 293 Neighborhood, Huacao Town, Minhang District, engaged in: Real Estate Development, Sales, Self-owned House Leasing, Property Management and related services.

Company Name	Business Scope
BREAKTIME INC.	Data Storage Media Manufacturing and Duplicating, Wholesale of Computer Software., Retail Sale of Computer Software., Retail sale of Others, Retail Business Without Shop., Other Consultancy, International Trade, Intellectual Property., Investment Consultancy, Management Consulting Services., Other Consultancy., Software Design Services., Data Processing Services., Digital Information Supply Services., the third party payment, General Advertising Services., Leaflet Distribution, network certification service industry, Market research and survey industry, Other Industry and Commerce Services Not Elsewhere Classified
FuZhun Precision Tooling (HuaiAn) Co., Ltd.	R&D and Processing precision die, precision cavity mold, Molds standard parts; Electronic-specific Equipment, tester, Tooling; computer plastic shell components, computer metal shell components and other New Electronic Components and their accessories and related software development, Sales of Self-produced Products.
FUZHUN PRECISION TOOLING (JIASHAN) CO.,LTD	Electronic components and electromechanical component equipment manufacturing; metal tool manufacturing; industrial automatic control system device manufacturing; CNC machine tool manufacturing; electronic measuring instrument manufacturing; Industrial Robots manufacturing; Special task Robots manufacturing; Service consumer Robots manufacturing; Intelligent Robots research and development; Intelligent control System integration; industrial control system and system manufacturing; computer software, hardware and peripheral equipment manufacturing; audio equipment manufacturing; Home Appliances manufacturing; environmental protection equipment manufacturing; plastic products manufacturing; metal material manufacturing; non-ferrous metals alloy manufacturing; Molds manufacturing; Non-ferrous metals calendering Processing; mechanical parts, parts processing; artificial intelligence general application system; special equipment repair; general equipment repair; Electronic Equipment repair; automated overhead three-dimensional storage equipment, digital audio (video) encoding and decoding equipment manufacturing. Class II Medical Equipment Development; Class III Medical Equipment Development; import and export of goods.
FuJin Precision Industrial (JinCheng) Co., Ltd.	Development, Design, Development and Sales of Precision Molds for electronic components, precision components for automated machinery, metal Molds, and other industrial precision molds; Development, Production and SalesSemiconductors special materials for components, New Electronic Components, Electronic-specific Equipment, standardization and refinement of ceramic raw materials and precision plastic products, provide after-sales service; Digital Cameras and key parts development.
FuTaiJing Precision Electronics (BeiJing) Co., Ltd	Development of LCD TVs, New Electronic Components, mobile communication systems, base stations, Switching Equipment, Digital Clustering System Equipment and its components, Electronic Products Testing Equipment, Digital Cameras and key parts, Molds of the above products; Development of Medical Equipment (Class III): non-invasive blood glucose meters; LCD TVs, New Electronic Components, mobile communication systems, base stations, Switching Equipment, Digital Clustering System Equipment and its components, Electronic Products Testing Equipment, Digital Cameras and key parts, the research and development of Molds for the above products; Entrusted Development (Level I) unmanned Flying aircraft and accessories, household electronic appliances, Environmental Protection Equipment and accessories, Smart Wearable Devices and other electronic equipment, office electronic appliances, Computers, Communication Equipment, Electronic Products, Mobile Phones, Home Appliances, radio and television receiving equipment and equipment, automobiles Parts and accessories, Robots, Mechanical Equipment; Sales of Self-produced Products; provide technical services, Technology Consulting, technical training for the above products; LCD TVs, electronic equipment and their raw materials, wholesale, Commission Agent and Import /Export of parts Business. (Development Medical Equipment III category: non-invasive blood glucose meters and projects subject to approval accordance with the approved content.)
Futaijing Precision Electronics Yantai Co., Ltd.	R&D and Processing of New Electronic Components, Mobile Communication Systems (including Mobile Phones), Digital Clustering System Equipment and its components, Electronic Products Testing Equipment, Digital Camera Modules and key components, Electronic Products components, Sales of Self-produced Products And provide self-developed Technology Consulting, technical services; electronic equipment and its raw materials, wholesale of parts and components and its Import/Export.

Company Name	Business Scope
FuTaiKang Electronics Development (YanTai) Ltd.	Research and development of large and medium-sized electronic Computers, portable electronic Computers, Industrial Computers, New Electronic Components, Electronic-specific Equipment, New Instrument Components, fine blanking dies, Molds standard parts and parts of the above products; research, development and SalesHigh-End Routers, Network Switches, large-capacity optical (magnetic) disk drives and their components, Digital Cameras and key components, Integrated Circuit, System Integrated Circuit, operating system, software system, Servers, Game Consoles, Mobile Phones and other product appearance Design and mechanical parts Structure Design, automobiles, motorcycles Molds, fixture Design; information technology consulting and services; import and export of goods and technology, agent Import/Export; transfer of own research and development results.
FuTaiKang Precision Components (ShenZhen) Co., Ltd	Development and Production of various New Electronic Components and Tooling, various printed Circuit Boards, power plugs, sockets and computer peripherals. 70% of the products are exported. Increase: Development and Production of electronic Game Consoles, digital audio, video systems and their accessories (Excluding TV Sets), and Nationally Regulated Products), Micro-Computers, computer Mainframe and related stamping hardware, plastic parts and components. 100% of digital audio, video systems and their parts and accessories are sold abroad; 70% of other products are sold abroad. Add: Development and Production of Data Communication Multimedia Systems equipment, new technology equipment supporting the communication network and Mobile Phones and Parts. Increased sales of 5% of products for export. Increased: Development and Production of data and voice switches, Routers and related accessories, engaged in information and communication system network technology development, Technology Consulting, provided Self-produced product After-sales Technical Services; 70% for export.
Futaijie Technology Development (Shenzhen) Co., Ltd.	Research and development of Mobile Phones and Parts, Gaming Consoles and Parts, Electronic Products and Parts; electronic components, computer hardware and software and Parts, Electronic Products and Parts, Mechanical Equipment and Parts, gaming equipment, Chemical Products (excluding hazardous chemicals) Research and development, wholesale, Technology Consulting, Import / Export and Related Supporting Businesses (not involving state-owned trade management products, products that involve quotas, authorization management and other special regulations, apply in accordance with relevant national regulations), transfer self-developed technological achievements And after-sales service of the above products; import and export of goods and technology (excluding distribution, state-owned exclusive control products); corporate management information consultation; self-owned property lease (only the company's legal real estate certificate can be used for Operation); to undertake services Outsourcing methods are engaged in system application management and maintenance, information technology support management, financial settlement, data processing outsourcing services; non-ferrous metals (Solder Paste, tin bars, tin ingots and other tin materials, copper rods, copper strips, phosphor copper balls, Copper foil, copper alloy and other copper materials) Sales; disposable ordinary medical masks, N95 masks, wholesale, Import / Export and Related Supporting Businesses (not involving state-owned trade management commodities, involving quotas, licenses, and forehead thermometers) For products managed by management and other special regulations, apply according to relevant national regulations); the research and development of the overall solution of the smart factory system design; the development of intelligent development lines, the research and development of smart manufacturing equipment, Design; energy and energy-saving technical services, development and Production of Mobile Phones and Parts, Gaming Consoles and Parts, Ele

Company Name	Business Scope
FuTaiHua Industrial (ShenZhen) Limited	Design, Development and Production of Game Consoles and Parts, Pneumatic Control Components, Mobile Power, Mobile Phones, Mobile Communication Systems and Parts, Computer Motherboards and Peripherals, Hardwareplastic products, Precision Molds, Micro-Computers, Portable Computers, Notebook Computers, Data Communication Multimedia Systems, New Displays, Digital Audio and Video Systems. Engaged in non-quota authorization management, Export of Purchases Non-Franchised Products, Packaging Business. Development Operation, large and medium-sized electronic computers, LCD screens and Parts; environmental protection (Sewage treatment) facility operation; Development and Production of mobile communications equipment (including wearable) (Longhua branch only), auto parts (Longhua branch only), Sales point information management system (POS machine) (Longhua branch only), Smart pen (Longhua branch only); wholesale DevelopmentProcessing wireless communication tester for abrasive materials, Toys Digital Products, Electronic Products, computer software and hardware and its auxiliary equipment, Home Appliances, after-sales consultation and on-site installation and maintenance; Engaged in the research and development of similar products and computer software and hardware of the above products, intelligent equipment, intelligent Electronic Products, First-Class Medical Equipment, smart home equipment software and hardware, sanitary ware, Furniture, wholesale, Technology Consulting, technical services, Import / Export and Related Supporting Businesses (not involving state-owned trade management commodities, commodities involved in quotas, authorization management and other special regulations, apply in accordance with relevant national regulations); transfer self-developed technological achievements. Nursing services for senior citizens, nursing consultation (not involving nationally restricted or prohibited items such as elderly care institutions, medical care, accommodation, catering services, etc.).
FuTaiHua Precision Electronics (ChengDu) Co., Ltd.	Catering management; catering services.  Wearable smart devices, projection equipment and and Parts Manufacturing, R&D, Sales and technical services; engaged in Sheet Metal Products Molds, non-Sheet Metal Products Molds, folder Fixtures, inspection and calibration of Fixtures and Parts and Design and manufacturing; engaged in information communication network systems and others Technical development and consulting of application systems; Packaging Business; Warehousing and Storage services; engaged in cutting, bending, welding and processing of various steel plates and aluminum (profile) materials; engaged in the development, development, maintenance and after-sales of Automation Equipment and Components Services; Electronic Products, Digital Products, computer software and hardware and its auxiliary equipment, wholesale and retail of Home Appliances; technical services and after-sales consulting, installation and maintenance services; wholesale, Import/Export and related supporting services for similar products of the above products; Provide after-sales service of self-produced products and Componentstechnical services; Mechanical Equipment Leasing;; Design, Production, agency, Advertising; Photography and video services; corporate marketing planning; Decorative engineering Design and construction; Organize and plan cultural and artistic exchange activities; Graphic Design and Production; Business Management Consulting; Educational Consulting; Human Resources Intermediary Services; Quality Inspection Technical Services; Development and Sales of Type II Medical Equipment; Development and Sales of Daily Masks (Non-medical); Processing, Manufacturing, Wholesale and Retail of Plastic Products; Recycling and utilization of renewable resources.
FuTaiHua Precision Electronics (ZhengZhou) Co., Ltd.	Production and Operation of Third-Generation and Subsequent Generations of Mobile Communication Systems and Mobile Phones, base stations, core network equipment and network detection equipment and their components, new electronic components and their accessories; digital audio, video codec equipment and parts; Research And Development Of Metal, Non-Metallic Materials and Products, heat treatment and surface treatment process research and development, product mold design and manufacturing; development, preparation and application of consumables for processing. Engaged in Engaged in bonded warehousing logistics, maintenance inspection and After-sales service business; house leasing.

Company Name	Business Scope
Futaihua Precision Electronic (Jiyuan) Co., Ltd.	Production and Operation of Third-Generation and Subsequent Generations of Mobile Communication Systems and Mobile Phones, base stations, core network equipment and network detection equipment and their components, New Electronic Components, digital audio and video decoding equipment and their Components are engaged in the research; Automation Equipment detection and research and development, precision motion control, mechanism simulation, opto-electromechanical control system, artificial intelligence application integration technology research, realize intelligent manufacturing SCADA/BCS, M2M, intelligent decision control, machine learning diagnosis and prediction, green energy-saving management The introduction, optimization, and promotion of core application systems; the development and introduction of key modules/equipment such as precision and flexible assembly and inspection of small components, automatic detection of product appearance/size/structural defects; mobile communication system Mobile Phones research and development and related software and hardware research and development, testing, System integration, application services and related technical services; engaged in the Design and manufacturing of Metal / Non-Metal Products Mold; and the maintenance and Warehousing and Storage services of the above products.
FuNeng New Energy Technology (Nanyang) Co., Ltd.	Provide technical diagnosis of energy consumption and design of energy-saving projects, technical energy-saving transformation of lighting system, professional services of operation and maintenance management; New Energy technology service field and planning and technical services of energy-saving and intelligent products, and energy-saving project transformation projects.
FLNET CO., LTD.	Computing Equipments Installation Construction., Computing Equipments Installation Construction, Wholesale of Computing and Business Machinery Equipment, Wholesale of Telecom Instruments, Wholesale of Computer Software, Wholesale of Electronic Materials, Retail sale of Computing and Business Machinery Equipment, Retail Sale of Telecom Instruments, Retail Sale of Computer Software, Retail Sale of Electronic Materials, Retail sale of Others, Retail Business Without Shop, Other Consultancy, International Trade, Restrained Telecom Radio Frequency Equipments and Materials Import, Telecommunications Number Agencies, Other Industry and Commerce Services Not Elsewhere Classified, Warehousing and Storage, Cargoes Packaging, Wholesale of Stationery Articles, Musical Instruments and Educational Entertainment Articles, Retail sale of Stationery Articles, Musical Instruments and Educational Entertainment Articles, Other machinery and appliances wholesale, retail, Retail Sale of Household Appliance, Wholesale of Motor Vehicle Parts and Supplies, Automobile, motorcycle parts and equipment retail industry, Battery Distributor, battery retail, General Advertising Services, Leaflet Distribution, Arts and Literature Service., Agency Services, Rental and Leasing Business., Software Design Services., Data Processing Services., network certification service industry.
FuDing Precision Components (ShenZhen) Co., Ltd.	Development and Production of various plugs and sockets, Plastic Products, Molds and their parts and components, telecommunications connectors, instrumentation equipment, New Electronic Components; 70% of the products are exported. R&D, DevelopmentOperationMobile Phones and Parts, all kinds of power distribution switches, Bluetooth speakers, wireless Audio and video sharing device, carton, foam, non-standard Automation Equipment, automatic optical inspection equipment, Automation Equipment; wholesale, Import/Export, Technology Consulting, technical services and related supporting services for the above products and Components, accessories and similar products; transfer Self-developed technical achievements; door-to-door installation and maintenance service and after-sales service of the above products.
FIH (TIANJIN) PRECISION INDUSTRY CO., LTD.	Development, Processing, Sales and Maintenance Third Generation and Subsequent Generations of Mobile Communication Systems and Mobile Phones, New Electronic Components, Mobile Communication Systems, base stations, Switching Equipment and Digital Clustering System Equipment and their parts, Electronic Products Testing Equipment, Digital Cameras and key parts and Molds related to the above products, and provide related Technology Consulting and after-sales service; Self-owned Factory Lease.
FIH (NANJING) COMMUNICATION CO.,LTD.	3G and Subsequent Generations of Mobile Communication Systems and Mobile Phones development and manufacturing, Computers, Mobile Phones related software and hardware development and testing, system integration, application services and related technical services; 2G/3G Mobile Phones, smart Mobile Phones, Network Cards, tablets Computer and other communication products, Import/Export, wholesale, Commissioning Agents and related supporting services of communication modules and software.

Company Name	Business Scope
Fih (Nanjing) Intelligent Technology Co., Ltd.	4G and subsequent Mobile Communication Systems terminal product development and manufacturing; Computers, Mobile Phones related software Hardware Development testing, system integration, application services and related technical services; Smart Mobile Phones, Internet-of-Things terminals, smart hardware, tablet computers, etc. Communication system products, communication modules and software, Import/Export, wholesale, Commissioning Agents and related supporting services of electronic components.
FIH CO., LTD.	Management Consulting Services, Wholesale of Telecom Instruments, Retail Sale of Telecom Instruments, Wholesale of Electronic Materials, Retail Sale of Electronic Materials, Product Designing, Software Design Services, Restrained Telecom Radio Frequency Equipments and Materials Import.
Fuzhikang Precision Components (BeiJing) Co., Ltd.	New Instrument Components, Precision Molds, Computers, mobile communication systems and related accessories; research and development of New Instrument Components, Precision Molds, Computers, mobile communication systems and related accessories; Sales of Self-produced Products and similar products in wholesale, retail, Commissioning Agents business; import and export of goods, agent Import/Export, Import / Export of Goods and Technology. Development of air Purification Equipment, medical laboratory and medical disinfection equipment and appliances.
Fuzhikang Precision Electronics (LangFang) Co., Ltd.	Development, Processing of New Electronic Components; Mobile Communication Systems, Mobile Phones, base stations, Switching Equipment and Digital Clustering System Equipment and their parts; Portability Micro-Computers, Lightweight Flat Panel Monitors and their parts; Electronic Products Testing Equipment; Digital Cameras and their key parts, multimedia Electronic Products, electronic equipment and their parts manufacturing; Automation Equipment, Electronic-specific Equipment manufacturing and equipment maintenance; Precision instruments, Robots equipment and machinery Processing and Parts manufacturing; Automobiles parts and accessories manufacturing; and Molds, Fixtures, inspection tools related to the above products, and provide related testing services and self-developed technical services, Technology Consulting, technical training and after-sales service; Sales of the company's own products; similar products and own product Cutting Tools, wholesale, Import/Export, Commissioning Agents business of consumables.
Mobile Drive Technology Co., Ltd.	Wired Communication Equipment and Apparatus Manufacturing, Wireless Communication Equipment and Apparatus Manufacturing, Electronic Parts and Components Manufacturing, Computers and Computing Peripheral Equipments Manufacturing, Photographic and Optical Equipment Manufacturing, Electric Appliance Installation, Computing Equipments Installation Construction., telecommunications engineering industry, Wholesale of Household Appliance., Wholesale of Computing and Business Machinery Equipment., Wholesale of Telecom Instruments., Wholesale of Computer Software., Wholesale of Electronic Materials, Retail Sale of Household Appliance., Retail sale of Computing and Business Machinery Equipment., Retail Sale of Telecom Instruments., Retail Sale of Computer Software., Retail Sale of Electronic Materials., International Trade, Restrained Telecom Radio Frequency Equipments and Materials Import, Intellectual Property., Software Design Services., Data Processing Services., Digital Information Supply Services., General Advertising Services.
Foxconn Intelligent Manufacturing (Fujian) Digital Technology Co., Ltd.	Information science and system scientific research services; electronics, communication and automatic control technology research services; Internet-of-Thingstechnical services; business management consulting service; cloud platform services; artificial intelligence industry application systems; information technology consulting services; network and information security software Development; software operation and maintenance services; intelligent management system development and application; intelligent logistics system services; Application software development; Engineering Project Management services; Computers, Software and Supporting Equipment wholesale; other communications equipment wholesale; other Mechanical Equipment and Electronic Products wholesale; network and information Security hardware Sales; product sales agency; other trade brokers and agency services; Medical Equipment Sales.
Fuxiang Private equity investment fund joint venture	Equity investment, industrial investment, investment consulting, investment management, Business Management Consulting, Corporate Information Consulting.

Company Name	Business Scope
FuXiang Precision Industrial (KunShan) Co., Ltd.	R&D, Processing New Electronic Components (new electromechanical components); New Instrument Components, Precision Molds, Tooling; portable computers and components; Electronic-specific Equipment, Testing Equipment, CNC machine tools with more than three-axis linkage, digital control system and servo clothing, Digital TV Sets, new flat-panel Monitors, digital sound reproduction equipment, digital audio, video codec equipment, touch systems, smart home equipment, medical equipment and equipment, video recording and playback equipment, communication system equipment, smart consumer equipment and its and Development of Parts and related software; PC+ABS, halogen-free flame-retardant PC+ABS, PC+ABS+glass fiber, ABS+PMMA, ABS+PET and other plastic alloys; reuse of waste plastics; Sales of Self-produced Products.
FuHuaJie Industrial (ShenZhen) Limited	DevelopmentOperationMultimedia Phones, Packaging Business, portable Micro-Computers, new flat monitors, computer-assisted Design, auxiliary testing, printers, Mobile Phones, Digital Audio and Video Systems, printer ink cartridges, digital cameras and Components, Game Consoles. Similar products and Wholesale, Import / Export and Related Supporting Businesses of optoelectronic products, solid-state lighting sources (LED and similar products), lamps and accessories.
FU HUAKE PRECISION INDUSTRY (SHENZHEN) CO. LTD.	Electronic information technology, network and communication technology software product development Design; graphic image recognition and processing system development; software product development; wireless local area network (including support for WAPI), wide area Network Equipment development; mobile communication system Mobile Phones, base stations, Development of core network equipment and network testing equipment.
FuhuaKe Precision Industry (GuiZhou) Co., Ltd.	Development and Production Consumer Electronic Products motherboards, Power Boards, Photovoltaic Panels, Drive Boards, Light Strips and related Parts; Consumer Electronic Products and Spare Parts, Sales of surface adhesive technology equipment; Inspection, maintenance and sales of self-produced products After-service. Engaged in Sales, Import / Export and Related Supporting Businesses.equipment leasing services of the above products and Parts, general goods.
FUGUIKANG PRECISION ELECTRONS (GUIZHOU) CO., LTD.	R&D, Development and Sales, medium and large TVs, medium and large computers, Portable Computers, Desktop Computers, Multimedia Data Processors, Mobile Communication Systems and Equipment, New Electronic Components, Electronic Whiteboards, Video Wall, New Energy, Energy-Saving Products, LED LAMPS, Solar Lighting System, Smart Light Pole, Smart Internet-enabled Multimedia Machines, New Generation Game Consoles, Digital Electronic Products, Smart Monitoring Devices, Servers, Automatic Optical Switching Network Equipment, high-speed Storage Systems and intelligent storage devices, network signals The analyzer and the peripheral products of the above products and related and Parts, software and hardware application systems integration, and after-sales Repair Services research and development, manufacturing, testing, installation, maintenance LED DISPLAY PRODUCTS, Transformations for Lighting Systems, urban lighting intelligent control system contracts Energy management EMC. Import/Export, wholesale and related supporting businesses of non-self-produced products. Environmental protection facility operation, Environmental Technology Services, commission to provide labor services (excluding queuing services, agency services, foreign labor service cooperation).
FuYang Soleros Technology(NANAYNG) CO., LTD	Photovoltaic Power Generation; investment, procurement, sales, and management of New Energy projects such as Photovoltaic Power Generation, system integration, and related supporting facilities, equipment; and related technology development and application, consulting services; investment management and investment consulting.

Company Name	Business Scope
Fu Ji Yun(Shenzhen) Technology Co.,Ltd.	Industrial Automation Engineering Technology R&D Design; Security Products and Parts, Servers, Memory, Network Switches, Routers, Video Equipment, Data Terminal Equipment, Modem, Wireless Terminal Equipment, Wired Terminal Equipment, Communication Network Equipment, Micro-Computer, Security Products and Parts, Data Lines, Electronic Products and Parts, calculator interface equipment, Speakers and Parts R&D, Sales; Industrial Internet software and hardware development, Design; Database and computer network Technology Consulting, Technology Transfer, technical services; Computer Software Development; engaged in advertising business; Business Management Consulting; Memory, Network Switches, Routers, Video Equipment, Data Terminal Equipment, Modem, Wireless Terminal Equipment, Wired Terminal Equipment, Communication Network Equipment, Computer Software Technology Development, Technology Consulting, Technology Transfer, technical services; Operation e-commerce; Domestic Trade; Corporate Information Consulting; Mechanical Equipment and components, Molds Processing components, metal Processing components, automation Robots and components, LED lighting equipment, metal materials, plastic materials, Sales of Packaging Materials; Mechanical Equipment leasing, exhibition and display planning; manufacturing industry technology development and consulting; corporate marketing planning; education and training; information consulting; Electronic Products and Parts leasing; Import and Export Operations. Construction engineering, computer equipment, communication lines, monitoring equipment and related Product leasing, on-site installation, on-site maintenance, network wiring engineering, communication engineering, monitoring engineering Des Ign and construction. Automation Equipment, Industrial Robots, automation component technology Development, Production and Sales; electronic certification services; Internet information services business.
FUMENG ELECTRONICAL TECHNOLOGY (HEZE) CO., LTD	R&D, Development, Processing are used for electronic connectors, cable components, New Electronic Components, New Instrument Components for computers and computer peripheral equipment, Servers, network communications equipment, audio-visual, film and television equipment, and automobiles electrical systems; the above products and Parts and related Software development; Sales of Self-produced Products.
Fu Sheng Optoelectronics Technology(Kunshan) Co., Ltd	Development and manufacturing of optoelectronics technology, Technology Transfer, Technology Consulting, technical services, optical communication modules, high-speed connectors and cables; development and testing of New Energyautomobiles charging systems, Sales of Self-produced Products; Optoelectronics Sales of the product.
FuDing Electronic Technology (JiaShan) Co., Ltd.	Electronic components and electromechanical component equipment manufacturing; CNC machine tool manufacturing; electronic measuring instrument manufacturing; Industrial Robots manufacturing; Special operation Robots manufacturing; Service consumer Robots manufacturing; Intelligent Robots research and development; Computer software and hardware and peripheral equipment manufacturing; Industrial control computers and System manufacturing; audio equipment manufacturing; Molds manufacturing; mechanical parts and parts Processing; artificial intelligence general application systems; daily masks (non-medical) Development; labor protection products Development; sewage treatment and recycling; intelligent Robots manufacturing; Manufacturing of intelligent storage equipment; manufacturing of digital audio and video encoding and decoding equipment (except for the projects that must be approved according to the law, the operation activities shall be carried out independently with the business license in accordance with the law). Licensed items: Class II Medical Equipment Development; Type III Medical Equipment Development; Medical Mask Development.
FuDing Precision Industrial (ZhengZhou) Co., Ltd.	Development and Production of New Electronic Components, electronic special materials, Electronic-specific Equipment, Testing Equipment, Tooling, portable Micro-Computers, High-End Routers, high-end Servers, Computer Digital Signal Processing Systems and Boards, Solar Cells, third generation and Subsequent communication systems Mobile Phones, Digital Audio and Video Decoding Devices, digital sound reproduction equipment, automobile electronic devices and parts of the above-mentioned products; Design and manufacturing of metals and non-Sheet Metal Products Molds; Development of high-tech non-ferrous metals materials; Scrap Plastic digestion and reuse; Sales of Self-produced Products; Development and DevelopmentOperationAutomation Equipment, related and Parts, and equipment maintenance and after-sales service.

Company Name	Business Scope
Rich Dreams Network Technology (Hangzhou) Limited	Sevices:computer software and hardware technology development, technical services, Technology Consulting, Technology Transfer, entrusted to engage in product inspection, testing, and proofing services (for qualifications involving qualification certificate Operation); Sales (including online Sales): computer software and hardware, photographic equipment, electronic components, hardware and electrical equipment, Sales of office supplies, Ceramics, Handicrafts, Mobile Phones and Accessories, auto parts, Electronic Products (except special control), Toys (except analog Toys); trust enterprise asset management; import and export of goods and technology.
KICK2REAL CO., LTD.	Data Storage Media Manufacturing and Duplicating, Wholesale of Computer Software., International Trade, Intellectual Property., Software Design Services., Digital Information Supply Services., the third party payment, General Advertising Services., Product Designing., Industry Innovation and Incubation Services, Rental and Leasing Business., Retail Sale of Computer Software., Retail Business Without Shop
Fulian Intelligence Workshop (Shenzhen) Co., Ltd.	Development of artificial intelligence application software; artificial intelligence general application system, artificial intelligence industry application system, intelligent control system integration; Computer Software, technology development, technical maintenance, technical support, and Technology Consulting in the field of communication technology.
FuJun Precision Electronics (ChongGing) Co., Ltd.	Development, Development, OperationNew Electronic Components, motherboards, computers (including desktop computers and Portable Computers), switches, Routers, Internet phones, wireless modules, 3G modules, Communication and Network Related Cards, Mobile Phones and the above products Parts; Operation, development of new type of flat panel Monitors, Semiconductors and special materials for components; Development, Production and Sales speaker speakers, Communication Equipment, headphones and their parts; Import/Export, Wholesale Operations and related Supporting engaged in the above products and similar products Services; technical development of information communication network systems and other application systems, after-sales service of Technology Consulting and self-produced products; maintenance services for Electronic Products and Testing Equipment (excluding special equipment); laboratory testing, product testing and inspection And analysis, testing Technical Consulting Services.
Fuhong Cloud Computing (TianJin) Co., Ltd.	import and export of goods. Computer soft and hardware, and external peripheral manufacturing; Computer Hardware and Software and Supporting Equipment wholesale; Computer Hardware and Software and Supporting Equipment retail; cloud computing equipment Sales; cloud computing equipment manufacturing; Internet data services; Molds manufacturing; Molds Sales; Software Development; technical services, technology development, Technology Consulting, technical exchanges, Technology Transfer, Technology Promotion; computer and communications equipment leasing; Non-residential real estate lease.
Foxon (Dezhou) Technical Co. LTD	Production, Sales and Leasing of Electronic Products, Computer Equipment, Office Equipment, Electronic Equipment, Home Appliances, Office AutomationEquipment, Audio-Visual Products, Mechanical Equipment and Accessories and Consumables; Research and Development, Production and Sales of Computer Software; Housing Leasing; Import / Export Operations of Goods and Technology (Projects Subject to Approval According to Law may be subject to Business Activities after Approval by Relevant Departments).
FuHonYuan (ShenZhen) Environment Technology Inc.	Environmental Protection (Sewage Treatment, Waste Gas Treatment) Facility Operation, Reclaimed Water Reuse and Sludge Treatment, Installation of Pipeline Facilities; Recycling of Used Electric Packages and Electrical Products (Excluding Dismantling, only for Domestic Market), Chemical Products (Not Containing Dangerous Chemicals), Non-Ferrous Metals (Excluding Precious Metals), Plastic Products for Computers, Plastic Products for Communication Devices, Plastic Parts for Consumer Electronics, Paper, Electronic Materials and Environmental Protection Equipment, Import / Export and Related Supporting Operations; Technology Development, Service, Consulting and Energy Contract Management Business.

Company Name	Business Scope
FOXCONN GLOBAL NETWORK CORPORATION	Power generation, transmission, distribution machinery manufacturing, Wired Communication Equipment and Apparatus Manufacturing, Wireless Communication Equipment and Apparatus Manufacturing, Computers and Computing Peripheral Equipments Manufacturing, Data Storage Media Manufacturing and Duplicating, Other electrical machinery and electronic mechanical equipment manufacturing industry, renewable energy, self-use power generation equipment industry, thermal energy supply industry, fuel conduit installation engineering industry, piping engineering industry, Electrical equipment installation industry, Electric Appliance Installation, cable installation engineering industry, Automation control equipment engineering, traffic sign engineering, lighting equipment installation engineering, gas water heater installation, machinery installation, computer equipment installation, electrical equipment inspection and maintenance, telecommunications engineering industry, satellite TV KU channel, C CHANNEL EQUIPMENT INSTALLATION INDUSTRY, telecommunications control RF equipment installation engineering industry, Computing Equipments Installation Construction., interior decoration industry, indoor light steel frame engineering industry, lifting engineering industry, instrumentation, instrument installation engineering industry, lifting engineering industry, Wholesale of Household Appliance. Wholesale of Precision Instruments.  "Wholesale of Telecom Instruments. "Battery Distributor, Wholesale of Computer Software. Retail Sale of Precision Instruments. "Retail Sale of Telecom Instruments. "Retail Sale of Household Appliance. "Retail Sale of Telecom Instruments. Machinery and appliances retail, retail of traffic signal equipment, pollution prevention equipment retail, battery retail, Retail Sale of Computer Software. Retail Bale of Telecom Instruments. Machinery and appliances retail, retail of traffic signal equipment, pollution prevention Frequency Equipments and Materials Import, Parking Garage Business. "Telecommunication Bus
FuYu Electronic Technology (HuaiAn) Co., Ltd.	Research and Development, Production and Processing of New Electronic Components such as Computers and Peripherals,,Servers,Network Communication Equipment (Except Satellite TV Broadcasting Related Facilities),Audio-Visual Equipment, and Electronic Add-on Programs and Cable Components of Automotive Electrical Systems;New Instrument Components;Solar Photovoltaic Cell Components; Plastic Pellets, Rubber Pellets and Their Recycling; Copper and Copper Alloy Wires; Diodes, Transistors and Similar Semiconductor Devices; Development of Accessories and Related Software; Surge protection sockets, Wireless Chargers Devices, Adapters, Media Player Accessories, notebook computer accessories research and development, Development and Processing; Mobile Phones related and Parts and the above-mentioned products and Parts and related software development Molds, Fixtures, electroplating equipment, Automation Equipment, Design and manufacturing of testing equipment; Sales of Hazardous Chemicals Sales (Operation scope approved by the license); Sales of Self-produced Products; Repair, maintenance and consulting services for the above products; Packaging Materials wholesale, retail; Commissioning Agent (Except for Auctions); self- operated and Acting for the import and export of various commodities and technologies.
Langfang city Fuyang New Energy Technology Co., Ltd.	Photovoltaic Power Generation Technology Development, Technology Transfer, Technical Consultation, Technical Services; Power Station Construction, Operation, Management; Sale of Power.
Langfang Hui Ju Yin Qing Zhong Chuang Kong Jian Limited Company	Cooperative Space Management and Management; Business Incubation Services; Result Implementation and , Transformation And Idea Exchange Planningand Activities; Computer Software Technology Research and Development, Technology Transfer, Technical Consultation, Technical Services; Enterprise Management Consulting and Services; Corporate Image Design; Corporate Marketing Planning; Consulting Services; Conference Services; Exhibition Display Services; Design, Production, Agency, Publishing of Advertising; Computer Graphic Design, Production; Property Services; Leasing of Self-ownedProperty.
LangFang Fertile Plan Logistics Co., Ltd.	Warehousing Operations; Domestic / International Freight Forwarding; Economic Information Consulting; Import / Export Operations.

Company Name	Business Scope
LangFang YuZhan Technology Limited	Production and Sales of Mobile Phones, Base Station Equipment, Core Network Equipment and Network Detection Equipment and Components of the Abovementioned Equipment; Electronic Components, Digital Audio Equipment, Video Decoding Equipment and Components; Metal / Non-Metal Products Mold Research and Development, Design, Manufacturing; Maintenance and Warehousing of the Abovementioned Products; Import / Export of Goods and Technology.
ALTUS TECHNOLOGY INC.	Electronic Parts and Components Manufacturing, International Trade,Industry Innovation and Incubation Services,Management Consulting Services. ,Real Estate Rental and Leasing. ,Rental and Leasing Business. ,Investment Consultancy,Digital Information Supply Services. ,Intellectual Property. ,Exhibition Services
BIG INNOVATION COMPANY LTD.	Electronic Parts and Components Manufacturing, Software Design Services. ,Digital Information Supply Services. ,Product Designing. ,Other Industry and Commerce Services Not Elsewhere Classified. ,Wholesale of Precision Instruments. ,Wholesale of Computing and Business Machinery Equipment.,Wholesale of Computer Software.,Wholesale of Electronic Materials,Retail sale of Computing and Business Machinery Equipment. ,Retail Sale of Precision Instruments. ,Retail Sale of Computer Software. ,Retail Sale of Electronic Materials. ,telecommunications engineering industry, ,Computing Equipments Installation Construction., International Trade,Other Consultancy
LIFE 8 CREATIVE CO., LTD.	Investment Consultancy, Management Consulting Services. ,Other Consultancy. ,Software Design Services. ,Data Processing Services. ,Digital Information Supply Services. ,Other Industry and Commerce Services Not Elsewhere Classified. ,Retail Business Without Shop. ,Investment,Investment,Real Estate Rental and Leasing. ,Industry Innovation and Incubation Services,Agency Services.
HUNAN JUSDA Supply Chain Management Co., Ltd.	Supply chain management and service; logistics park operation service; logistics consulting service; logistics information services; logistics agency services; International Freight Forwarding Agents; Domestic Freight Forwarding; General freight Agents; Domestic shipping agency; international shipping agency; air freight agency; customs declaration agency service, ; Packaging, loading and unloading, transportation full service agency; warehousing agency services; Warehousing management service; cargo warehousing (excluding hazardous chemicals and monitoring products) (limited to branches); cold chain warehousing (limited to branches); cold chain operations; cold chain Management; cold chain logistics; general cargo transportation n (excluding dangerous goods) (excluding dangerous goods); large-scale object transportation; loading and unloading (except sand and gravel); development and construction of computer network platforms; information technology consulting services; business management consulting service; trade consulting service; trade agency; communication Switching Equipment, professional repair of communication transmission equipment; Repair of Electronic Equipment, wholesale; construction materials, shoes, hats, Cosmetics and Hygiene Products, Bulk Food, dairy products, Drinking Water, tea crops and beverage crops, Beverages and Tea, Domestic Liquor, Kitchen Utensils and Daily Sundries, Home Appliances, automobiles, automobiles and parts, motorcycles, wholesale of clothing; logistics information systems, sales of electronic equipment; Sale of Electronic Equipment and Parts.
GUIZHOU FUNAYUANCHUANG TECHNOLOGY CO., LTD	Research and Development of New-Nano-Technology Products, Preparation of New-Nano-Technology Product Projects; Preparation of Manufacturing Projects for Touch Systems (Touch Screens, Touch Components, Etc.); Technology Development, Transfer, Service, Consulting, Intellectual Property RightsConsulting; Sales of the Company's Products; Import / Export of Goods and Technology; Wholesale, Import and Export of Electronic Products and Related Supporting Operations. Research and Development and Production of Nanomaterials (Carbon Nanotubes, Carbon Nanotube Lithium Batteries) and Composite Materials; Technical Services, Technical Consultation, Technical Training and Technology Transfer of the Company's Technology.
Guizhou FIH Precision Electronics Co., Ltd.	Engaged in New Electronic Components, Mobile Communication Systems, Mobile Phones, Wearable Smart End-User Devices, Base Station Equipment, Digital Clustering System Equipment, Electronic-specific Equipment, Tooling, Broadband Access Network Communication System Equipment, High-end Routers, Switches, Monitoring Equipment, Photo Recording Equipment, Research and Development, Technical Services, System Integration, Production, Sales, Import / Export Operations and After-sales Service of the Abovementioned Products Parts.; Mechanical Equipment Leasing; Electronic, Mechanical Equipment maintenance (Excluding special equipment); commission to provide labor services (excluding queuing services, agency services, foreign labor service cooperation, and labor dispatch)

Company Name	Business Scope
	Research and Development, Production and Sales of Medium-to-Large-Scale TV,
	Medium-to-Large-Scale Computers, Portable Computers, Desktop Computers, Multimedia Data
	Processors, Mobile Communication Systems and Equipment, New Electronic Components,
	Electronic Whiteboards, Videowalls, New Energy, Energy Saving Products, LED Lamps, Solar
	Lighting Systems, Smart Lighting Poles, Smart Multimedia Network Machines, NewGame
	Consoles, Electronic Digital Products, Smart Monitoring Equipment, and the Integration of
Co., Ltd.	Peripheral Products and Related Parts, Software and Hardware Applications of the Abovementioned Products, and After-sales Maintenance Service. Research and Development,
	Manufacturing, Testing, Installation, Maintenance of LED Display Products, Lighting System
	Energy-Saving Transformation, Urban Lighting Smart Control System, Contract Energy
	Management EMC. Wholesale, Import / Export of Related Products of the Abovementioned and
	related Supporting Operations.
DYNAMIC COMPUTING	Other Consultancy. ,Software Design Services. ,Data Processing Services. ,Retail sale of
TECHNOLOGY CO., LTD.	Computing and Business Machinery Equipment. ,Telecommunication Business Type 2.
	Import / Export of Goods and Technology; import and export of goods.communications
	equipment Sales; mobile terminal equipment Sales; optical Communication Equipment Sales;
	network equipment Sales; electronic components and electromechanical component equipment
	Sales; Electronic Products Sales; Computer Hardware and Software and Supporting Equipment
	Retail; Office Equipment and Related Accessories Consumables Sales; Cloud Computing
	Equipment Sales; Information Security Equipment Sales; Artificial Intelligence Hardware Sales; Digital Video Monitoring System Sales; Internet-of-Things Equipment Sales; Smart Car
	Equipment Sales; Smart Home Consumer Equipment Sales; Home Appliances Sales; Home
Synergy Integration	Appliances and Parts Sales; Home Audiovisual Equipment Sales; Audio Equipment Sales;
Technology (Shanghai) Inc	Instrumentation Sales; Daily Goods Sales Sales; Used Goods Sales (except for licensing);
	general equipment repairs; computer and office equipment repairs; Computer system and
	Software Development services; computer and communications equipment leasing; office
	equipment leasing services; information system integration services; intelligent control system
	integration; artificial intelligence industry application system integration services; electronic
	information industry technical services, technology development, Technology Transfer,
	Technology Promotion, Internet-of-Thingstechnical services; Exhibition Services; Camera and
	video Production services (except aerial surveying and mapping, film and television Production); Domestic trade agency.
	Electronic Parts and Components Manufacturing, Computers and Computing Peripheral
	Equipments Manufacturing., Wholesale of Computing and Business Machinery
	Equipment., Wholesale of Telecom Instruments., Wholesale of Computer Software., Retail sale
Synergy Circulation	of Computing and Business Machinery Equipment. ,Retail Sale of Telecom Instruments.
Technology Co., Ltd.	,Retail Sale of Computer Software. ,Retail Business Without Shop. , International
	Trade, Software Design Services. ,Data Processing Services. ,Digital Information Supply
	Services., Waste treatment industry, resource recycling industry, waste disposal
	industry, Electric Appliance and Audiovisual Electric Products Repair Shops.
Polight Technologies Ltd.	Wholesale of Electronic Materials, International Trade, Research Development Service, Management Consulting Services., Product Designing.
	Technology development, technology transfer, technology promotion, technology consulting,
	technical services; warehousing services, agency services, machinery equipment leasing,
	domestic road freight forwarding; sales: machinery equipment, electrical equipment, electronic
	components, hardware, chemical products, automotive supplies, tires, lubricants, auto parts,
	motorcycle parts; Cultural and artistic exchange activities planning, conference services,
	exhibition display, corporate image planning, stage art modeling planning, corporate
	management consulting, corporate marketing planning, business information consulting,
Xinjiang Kaopu Supply	computer graphic design, production; design, production, agency, release of domestic
Chain Management Co.,	Advertising; road general cargo transportation, car maintenance, beauty, leasing and related
Ltd.	services; car sales and maintenance, vehicle cleaning, car decoration services, vehicle annual
	inspection agency services, second-hand car brokerage, motor vehicle insurance agency, car decoration services, domestic Trade, import and export of goods and technology, loading and
	unloading services, packaging services, storage, packaging and transportation of agricultural and
	sideline products; Multimodal transportation, house leasing, venue leasing, advertising space
	leasing, e-commerce, parking management services, supply chain management consulting,
	supply chain design and optimization, logistics supply chain management and related supporting
	services; financial consulting services; computer software and system development, application,
	maintenance; general freight; special cargo transportation (container), railway transportation.

Company Name	Business Scope
Company Tume	Sports and Cultural Activities Planning, Marketing Planning, Exhibition Planning, Conference
Yuan Kang Agrictural Technology Co., Ltd.	Services, Education Information Consultation, Environmental Information Consulting,
	Catering Management Information Consultation; Graphic Design, Packaging Material Design; Agricultural Product Cultivation and Breeding Technology Research and Development; Agricultural Technology Consulting; Vegetables, Fruit Development of Pollution-Free Cultivation Techniques and Products; Research and Development, Wholesale, Technical
	Consultation, Retail, Import / Export and Related Supporting Businessof Agricultural Cultivation Technology Equipment, Craft Gifts (Excluding Ivory Products and Cultural Relics); Transfer of Proprietary Technical Achievements; Aftersales Service. Chinese and
	Western Food Businesses; Production and Sales of Coffee, Cakes, Hot and Cold Beverages and Snacks; Pre- Packaged Food (Excluding Reheated Prepackaged Food), Research and
	Development, Wholesale of Health Food, Technical Consultation, Retail, Import /Export and related Supporting Operations. Fertilizer (Nutrient solution A/B fertilizer) Development, retail, wholesale and related services.
	Electronic Products Sales; computer and office equipment maintenance; instrumentation Sales; instrumentation repair; electronic components wholesale; electronic components retail; Electronic-specific Equipment Sales; special equipment repair; Molds Sales; Home Appliances Sales; Home Appliances and Parts Sales; communications equipment Sales; auto parts wholesale; auto parts retail; plastic products Sales; Internet Sales (except for products that
YanTai FuLiTong International Trading Co.,	require a license for Sales); Daily Goods Sales Sales; Daily Sundries Sales; Household Items Sales; Labor Protection Supplies Sales; knitted textiles Sales; shoes and hats wholesale; Shoes and hats retail; apparel wholesale; apparel retail; hardware products wholesale; Retail Sale of hardware products; Toys Sales; Sales of office supplies Sales; Arts And Crafts and collectibles
Ltd.	retail (except ivory and its products);Glasses Sales (excluding invisible glasses) );cosmeticswholesale;cosmetics retail;First-Class Medical Equipment Sales;Second-Class Medical Equipment Sales;Outdoor Products Sales;washing and dyeing service;photographic expansion service; information technology consulting services;Advertising Design, agency;
	Sales agency; parking lot services; Non-residential real estate lease; professional cleaning, cleaning, disinfection services; FoodOperation (SalesPre-Packaged Food); FoodOperation (Sales Bulk Food); Infant formula milk powder Sales; import and export of good s;Import / Export of Goods and Technology.
	Technical services, technology development, Technology Consulting, technical exchanges, Technology Transfer, Technology Promotion; Ticketing Agent services; Warehousing Services; Daily Goods Sales Sales; Home Appliances retail; Kitchen Utensils and Daily Sundries wholesale; Kitchen Utensils and Daily Sundries retail; Daily Goods retail; Household Items Sales; apparel retail; apparelwholesale; shoes and hats wholesale; shoes and hats
	retail;watches and watches Sales;Luggage Sales;Outdoor Products Sales;mother and baby products Sales;automobiles decoration products Sales;hardware productswholesale;Retail Sale of hardware products;personal hygiene products Sales;knitted textiles Sales;Labor protection supplies Sales;Sales of office supplies Sales;chemical products (excluding dangerous
EFEIHU (YANTAI) LIMITED	chemicals) Sales (excluding dangerous chemicals) Sales (excluding licensed Chemical Products); Building Materials Sales; Gift Floral Sales; Glass Sales (excluding invisible glasses); Pet Food additive Sales; auto parts retail; Bicycles and Parts retail; Furniture Sales; Electronic
	Products Sales; Home Appliances Sales; Mechanical Equipment Sales; Computer software and hardware and auxiliary equipment retail; Computer and office equipment maintenance;
	Software Development; Graphic Design Production; Photographic expansion service; Mechanical Equipment Leasing;; Professional cleaning, cleaning, disinfection service;
	Typing and copying; First-Class Medical E quipment Sales; Second-Class Medical Equipment
	Sales; Second-Class Medical Equipment Sales; FoodOperation( SalesPre-Packaged Food); FoodOperation( Sales Bulk Food); Infant Formula Milk Powder Sales; import and export of goods; Import / Export of Goods and Technology.
YanTai FuTaiTong	Warehousing; International and Domestic Intermodal Freight Forwarders; Product Economic
International Logistics Co., Ltd.	Information Consultation; Import / Export of Goods and Technologies; Maintenance and Testing of Electronic and Communication Products and Parts; Customs Declaration and Inspection Agency Services
	Customs Declaration and Inspection Agency Services.  Development, Production and Operation of New Flat Panel Displays, New Electronic
YanTai FuHuaDa Precision	Components, LCD TVs, Digital TV Sets, Metal Product Molds, Standardized Mold Parts, Tool
Co., Ltd.	and Die Manufacturing and Parts of the Abovementioned Products; Assembly of Projectors; Provision of Related Technical Advice and After-sales Service; Import / Export, Wholesale and Related Supporting Operations of the Abovementioned Company's Own Products.
L	1 11 0 1

Company Name	Business Scope
Yantai Economic&Technological Development Area Hon	Vocational Qualifications And Vocational Skills Training.
Yantai Ur New Material Technology Co., Ltd.	New bio-materials, plastic pellets, plastic products research and development, production, sales and technical consulting, technology promotion, service, transfer, import and export of goods and technology.
KING GIANTS PRECISION IND. CO., LTD.	Metal Heat Treating.,Machinery and Equipment Manufacturing,Other Machinery Manufacturing Not Elsewhere Classified,Electric Power Supply, Electric Transmission and Power Distribution Machinery Manufacturing,Other electrical machinery and electronic mechanical equipment manufacturing industry,Automobiles and Parts Manufacturing,Aircraft and Parts Manufacturing,Other Transport Equipment and Parts Manufacturing,Other Photographic and Optical Instruments Manufacturing,Wholesale of Machinery,Wholesale of Other Machinery and Equipment, International Trade,Intellectual Property.
Inncom Technology (ChongQing) Co., Ltd.	TFT-LCD Flat Panel Display Screen, New Electronic Components, Portable Micro-Computer Development, Production, Sales and After-sales Service; Import / Export, Wholesale Business and Related Supporting Services of Similar Products Categories to the Above Products; Warehousing Services; Design, Manufacturing and Heat Treatment of Metal / Non-Metal Product Molds Product Molds, Fixtures, Inspection Fixtures, Sheet Metal Products and Parts; Processing Various Steel Plates, Aluminum Materials. Wholesale, Import and Export and Related Support Operations for the Abovementioned Products; Design, Production and Sales of Electronic Products, Home Appliances, Automobiles, Motorcycles and Parts.
CHIUN MAI COMMUNICATION SYSTEMS, INC.	Manufacturing of data storage and processing equipments, Wired Communication Equipment and Apparatus Manufacturing, Wireless Communication Equipment and Apparatus Manufacturing, Photographic and Optical Equipment Manufacturing, Communication engineering, Electric Appliance Installation, Computing Equipments Installation Construction., Wholesale of Household Appliance., Wholesale of Telecom Instruments., Wholesale of Computer Software., Retail Sale of Household Appliance., Retail Sale of Telecom Instruments., Retail Sale of Computer Software., Wholesale of Computing and Business Machinery Equipment., Retail sale of Computing and Business Machinery Equipment., Software Design Services., Data Processing Services, Digital Information Supply Services., General Advertising Services., Electronic Parts and Components Manufacturing, Wholesale of Electronic Materials, Retail Sale of Electronic Materials., International Trade, Intellectual Property., Restrained Telecom Radio Frequency Equipments and Materials Manufacturing., Restrained Telecom Radio Frequency Equipments and Materials Import.
LINKOOH TECHNOLOGY INC.	Electric Appliance Installation, Computing Equipments Installation Construction., Apparatus Installation Construction, Wholesale of Stationery Articles, Musical Instruments and Educational Entertainment Articles, Wholesale of Household Appliance., Wholesale of Computing and Business Machinery Equipment., Wholesale of Computer Software., Retail Sale of Household Appliance. Patril sale of Computing and Business Machinery Equipment.
JiaShan PV Technology Co. Ltd.	Development, Construction, Management, and Power Generation of Photovoltaic Power Generation; Procurement, Sales, Management, and Related Technology Development and Application, Consulting Services for New Energy Projects and Related Supporting Facilities and Equipment such as Photovoltaic Power Generation and System Integration; Import and Export of Technology.
Jia Ming Leasing (Shanghai) Company Limited	Financial Leasing Business; Leasing Business; Purchase of Domestic and Foreign Leased Properties; Residual Value Processing and Maintenance of LeasedProperty; Lease Transaction Consulting and Guarantor; Commercial Factoring Operations Related to Main Businesses.

Company Name	Business Scope
Jiaxing Zhixie Trading Co.,Ltd.	Household appliances, electronic products and accessories, computer software, network equipment, cameras and equipment, toys, metal products, metal materials, new optical materials, environmental protection equipment, chemical products (except dangerous chemicals and precursor chemicals), textile rawmaterials, Needle textiles, hardware, mechanical equipment, pulp, rubber and plastic products, auto parts wholesale and retail; after-sale technical consultation; electronic product repair services; engaged in the import and export business of
	commodities and technology; environmental protection, new materials Technical research and development, technical consulting, technical services, technical promotion; research and development and sales of plastic raw materials.
JiaXin Aifengpai Trading Co.,Ltd.	Sales and After-sales Services of Home Appliances, Electronic Products and Accessories, Computer Software, Network Equipment, Cameras and Equipment, Toys; Import / Export Operations; Computer Network Technology Development, Web Design, Network Engineering, Computer-related Technology Development, Transfer, Consulting and Services, Online Sales; Acquisition, Testing, Utilization of Waste Materials; Electronic Product Maintenance Services; Electronic Equipment Rental Services.
G-TECH Optoelectronics (Shenzhen) Co.,Ltd	Research and Development, Production and Operation of New Flat Panel Display Screens, Display Screen Materials; Import / Export, Related SupportingServices and Wholesale Operations for Display Screens, Display Screen Materials, Photovoltaic Glass, Mobile Communication Products, Parts, Display Screens and Photovoltaic Glass Production Equipment, and Related Raw Materials.
Fushirui ChenDu Precision Industry Co., Ltd.	Development, Production and Sales Automation Equipmenta and Automation Peripherals, Automation Fixtures; digital control system, servo system, home appliance frequency conversion system, precision CNC machine tools, plastic injection molding machine tools, precision CNC machine tools, metal forming machinery, Electronic-specific Equipment, Test Equipment and other Products. Wholesale and Import / Export Operations of the Abovementioned Products; Equipment Modification, Relocation, Maintenance, Repair and Other Services.
FuShiRui Precision Industry (JinCheng) Co.,Ltd.	Development, Production and Sales of Automation Equipment and Key Components, Automation Peripherals, Automation Fixtures, Precision Spindles, Servo Drive Systems (Including Permanent Magnet Synchronous Servo Motors, High Speed Spindle Motors, Permanent Magnet Servo Drives, Inductive Servo Drives), CNC System (Including CNC Controller, Injection Molding Machine Controller), Injection Molding Machine (Including All-Electric, Composite, Light Guide High-Speed Injection Machine); CNC System, Servo System, Home Appliance Frequency Conversion System, CNC Automatic Control Software, Plastic Injection Molding Machine, Precision CNC Machine Tools, Metal Forming Machinery, Electronic-specific Equipment, Testing Equipment and other Products Sales and Trade, Import / Export of Goods and Technology; Plastic Hardware, Vacuum Coating Production and Processing; Vacuum Coating, Precision Mold Technology Development; Plastic Products, Hardware, Electricity, Metal Products Sales (Excluding Renewable ResourcesRecycling Operations). Repair, Maintenance, Modification, Handling, Loading and Unloading of Automation Equipment and Peripheral Equipment and Fixtures.
Fushirui Zhengzhou Precision Industry Co., Ltd.	Development and Sales of Automation Equipment and Automation Peripheral Equipment, Automatic Fixtures, Etc.; And Provision Of Services such as Renovation, Relocation, Repair, and Maintenance of the Abovementioned Equipment and Fixtures; Provision of Rental Services for Houses; Rental of Machinery and Equipment; Numerical Automatic Control Systems, Servo Systems, Home Appliance Frequency Conversion System, CNC Automatic Control Software, Plastic Injection Molding Machine, Precision CNC Machine Tools, Metal Forming Machinery, Electronic-specific Equipment, TestingEquipment and other Products. Wholesale, Import / Export Business of The Above Products.
FOXNUM (JIYUAN)	Development, production and sales of automation equipment and key components, Automation Peripherals, Automation Fixtures, Precision Spindles, DD motors, servo drive systems (including permanent magnet synchronous servo motors, high-speed spindle motors, permanent magnet servo drives, inductive servo driver), digital control system (including CNC controller, injection molding machine controller), Injection Molding Machines (Including All-electric, Composite, Light Guide High-Speed Injection Machine), etc; digital control system, servo system, home appliance frequency conversion system, precision CNC machine tools, plastic injection molding machine tools, precision CNC machine tools, metal forming machinery,, Electronic-specific Equipment, Testing instruments and other products sales and trading, Engaged in Import / Export Businesses of Goods And Technology.

Company Name	Business Scope
Guangzhou Wangliu Logistics Co., Ltd.	Land International Freight Forwarding Agents; International Freight Forwarding Agents; Aviation International Freight Forwarding Agents; Supply Chain Management Services; container leasing service; engaged in international container ship, general cargo ship transportation; general cargo storage service; Car Rentals; agricultural machinery leasing; transportation equipment leasing Service; warehousing equipment leasing service; construction machinery and equipment leasing; loading and unloading; General freight; import and export of goods; Import/Export agency; customs declaration business.
GUANGZHOU JUSDA SUPPLY CHAIN MANAGEMENT CO., LTD.	Sea Freight Forwarding Agency; Loading and Unloading; Road Freight Forwarding Agency; International Freight Forwarding; Cargo Customs Agency Service; Package, Loading and Unloading, Transportation Complete Service Agent; Logistics Agency Service; Warehousing Agency Service; Air Freight Forwarding Service; Cargo Inspection Agency Service; Warehousing; Supply Chain Management; Transportation Consulting Services; Warehousing Consulting Services; Software Development; Information Technology Consulting Services; Trade Agency; Wholesale and Retail Trade of Products; Cosmetics Wholesale; Cosmetics Retail; Medical Supplies and Equipment Retail (Excluding Drugs and Medical Equipment); Import / Export of Goods (Excluding Specially-Regulated Commodities); Import and Export of Technology; Road Cargo Transportation; Non-Shipping; Air Cargo Transportation; Inter-Provincial Express Delivery; Dairy Wholesale and Retail; Pre-Packaged Food Wholesale; dairy products retail.
Guangzhou Ur Materials Technology Co., Ltd.	Specialty Chemical Products Manufacturing; Material Science Research, Technology Development; Sales of Products Produced by the Company; Import /Export of Goods; Wholesale and Retail of Chemical Products.
China ASEAN Supply Chain Management Co., Ltd.	Supply chain management (except for special regulations in the country); domestic and international freight forwarding services (except shipping agency); road cargo transportation (specific projects subject to approval by the relevant regulatory departments); warehousing services (except for hazardous chemicals); handling, loading and unloading services; economic and trade consulting services; business information consulting services; investment consulting services; electronic products (except products under special national regulation), communication products (except products under special national regulation), frozen containers (freezers) and spare parts repair services; goods or technology Import and export (except for the import and export of goods and technologies that are prohibited by the state or involve administrative approval); food production, processing and sales (the specific projects are subject to the approval of the regulators); fruit processing and sales (unless the country has special regulations); Transportation and warehousing consulting services; packaging services; business agency services (except for special state regulations); freight hubs (stations); packaging services for transportation goods.
Guangxi Fumeng Innovation Technology Co., Ltd.	First-Class value-added telecommunications business; import and export of goods; Internet information services. Non-residential real estate leasing; information system operation and maintenance services; Development and Production of New Electronic  Components, Broadband Access Network Communication System Equipment, Transmission  Communication System Equipment, Metro Ethernet Communication System  Equipment, Wireless Local Area Network (Wide Area Network) Equipment, High-End  Routers, High-end Switches, Portable Microcomputers, Vehicle Communication Device, Mobile  Internet Device, Tablet Computer, Satellite Navigation and Positioning Receiver  Equipments, Wireless Communication Module, Optical Transceiver Module, Module  Casing, 1-Trillion Bitrate Passive Optical Network Terminal, Base Station Filters, Digital  Cameras, Video Recording Devices, Digital TV Sets, Digital Audio and Video Decoding  Devices, Mobile Phones, Satellite TV Reception Facilities (Limited to Processing Trade), Solar  Cells, Solar Battery Packs, Network Security and Storage Products, Web Servers, and  Components of the Aforementioned Products., Supporting Products (Including Packaging  Business), (Above items limited to branch companydevelopment), Construction of supporting  development auxiliary facilities, Sales of Self-produced Products, Provision of After-Sales  Service; Import / Export, Wholesale Operation and Related Supporting Services; logistics  information consultation, Electronic Information Product Technical Consultation; Business  Services; Electronic Product Testing and Certification Services; Software and Hardware  Technology.
Oyeze Internet Technology (Shenzhen) Co., Ltd.	Technology Development and Technical Consultation relating to Internet and Electronic Technology; Advertising Operations, Conference Planning, Exhibition Planning, Development and Sales of Computer Software and Hardware, Computer System Integration, Web Design, Computer Graphic Design and Production, Art Design.

Company Name	Business Scope
Pan Zhou Fu Gui Kang Precision Electronic Co. Ltd.	Research and Development, Production and Sales of LCD TVs, Digital TVs, LCD Modules, Electronic Whiteboards, Precision Optical Lenses, Optical Components, Glass Components, Lens Components, Camera Modules, Smart Monitoring Devices, Large Computers, Portable Computer, Desktop Computer, Multimedia Data Processors, Mobile Communication System and Equipment, New Electronic Components, Video Wall, New Energy, Energy- Saving Products, LED Lamps, Solar Lighting Systems, Smart Lighting Poles, Smart-Multimedia Network Machines, New Game Console, Electronic DigitalProducts and Supporting Products of the Abovementioned Products and Related Parts, Software and Hardware Application Systems Integration, After-sales Maintenance Services. Research and Development, Manufacturing, Testing, Installation, Maintenance of LED Display Products. Energy-Saving Renovation of Lighting Systems, Urban Lighting Smart-Control Systems, Contract Energy Management EMC. Wholesale, Import / Export of Related Product Categories of the above Products and Related
FOXNUM TECHNOLOGY CO., LTD.	Supporting Operations.  Research, Design, Development, Manufacturing and Sale of:  1. Servo Drive Systems (Including permanent magnet synchronous servo, high-speed spindle motor, permanent magnet servo drive, induction servo drive)  2. digital control system (Includes Controller, Injection Molding Machine Controller)  3. Injection Molding Machines (Including all-electric, composite, light guide plate high-speed injection machine) 4. Smart Home Appliances. Business items and codes to which the above products belong: Machinery and Equipment Manufacturing, Electric Appliance and Audiovisual Electric Products Manufacturing, Computers and Computing Peripheral Equipments Manufacturing., Ship and Parts Manufacturing, Automobiles and Parts Manufacturing, Motor Vehicles and Parts Manufacturing, Bicycles and Parts Manufacturing, Product Designing., International Trade.
Zhengzhou Yongyang Testing Services Co., Ltd	Inspection and Inspection Technical Services and Related Technical Consulting Services; Research and Development of Inspection and Testing Equipment, Technologies and Methods; Sales and Maintenance of Testing Equipments; Electronic Products Testing and sales of protective films and adhesives; sales and maintenance of testing and analysis equipment and instrument accessories; sales and maintenance of Digital Electronic Products.
ZhengZhou Justa Logistics Co., Ltd	Freight Station Operations (Warehousing Services, Freight Forwarding, Freight Agency); Self-Inspection; Domestic Trade; Import / Export of Goods and Technology; Trade Consulting Services; Maintenance and Testing of Electronic Products and Components.
Zhengzhou Jusda Industrial Park Development Co., Ltd.	Warehousing Facilities and Related Supporting Facilities, Construction, Operation and Management of Industrial Facilities, Related Consulting Services;;Supply chain management;Warehousing Services;international freight forwarding agency;Freight;Customs Declaration and Inspection Agency; Import / Exports of Goods and Technology;Electronic Online Sales Of Products, Food, Etc;Technical Research and Development, Design and Consultation of Logistics Information Consulting and Logistics Software; Wholesale, Import / Export of Medical Equipment and Devices, Cosmetics and Prepackaged Foods.
Zhengzhou Zhunxuntong technology Co., Ltd.	Computer Software and Hardware Technology Development, Technical Consulting, Technology Transfer, Technical Services; Information Technology Research And Development; Information Consulting, Business Management Consulting (Except Stocks, Securities, Futures, Finance), Logistics InformationConsulting and Related Consulting Services; Customs Declaration, Online Trade, Supply Chain Management and Related Supporting Services; E- Commerce, International and Domestic Trade and Related Services; Customs Solutions; International and Domestic Freight Forwarding and Logistics Related Services.
Zhengzhou Airport Economic comprehensive Experimen	Handling Various Micro-Loans; Handling Consulting Services for the Development, Management, and Finance of Small-to-Medium-Sized Enterprises; andother Businesses approved by the relevant Provincial Authorities.
Zhengzhou Fuyu Occupation training school Zhengzhou Fuyusheng Energy Technology Co., Ltd.	Processing Center Operators, Painters, Electronic Equipment Assembly Workers, User Communication Terminal Maintenance Personnel, E-CommercePersonnel.  Solar Photovoltaic System Integration Technology Development and Application; Solar Photovoltaic Grid Power Generation and Sales.
Zhengzhou Fuyucheng Agricultural Biotechnology Co., Ltd.	Development and Application Advanced Technologies or Cultivation Of Vegetables, Fruits and Flowers (Including Soil-less Cultivation); Development, Promotion and Consultation of Agricultural Technology; Wholesale and Retail of Prepackaged Food.

Company Name	Business Scope
Zhengzhou Fulian Intelligent Workshop Co., Ltd.	Application software development; Internet information services; industrial Internet data services, artificial intelligence technology, information technology, intelligent factories, visual inspection, intelligent optoelectronics and voice recognition system technology, data control systems, servo systems and intelligent software and hardware, energy environmental safety Fmcs, employee service platform love pocket (personnel administration, shopping), management service software and hardware (LED, automatic storage) research and development, design, sales and after-sales service.
Zhengzhou WanmaYun Elec. Technology Co., Ltd.	Technical Research and Technical Services for Electronic Products, technical development, Technology Transfer, Technology Consulting; Mobile Phonesand mobile communications equipment technology development, Sales and Development (branch operation); filming and camera services; Electronic Products, Own Car Rentals; Exhibition services; Office equipment salessSale and leasing; Electronic Productsafter-sales service; Room booking services, accounting services; Design,Production,agency, Advertising,Graphic Design; Education consultation (Excluding classes and training); Wholesale and Retail: Mechanical Equipment,electronic components,hardware and electrical equipment,Electronic Products,Digital Products,Stationery, camera equipment, Computer Hardware and Software and Supporting Equipment,Cosmetics and Hygiene Products,sporting goods, textiles, clothing,Leather Products, Daily Goods,Furniture,Jewelry, contraceptive equipment (excluding contraceptive pills), vegetables and fruits, Home Appliances,Arts And Crafts, Primary edible agricultural products, Watches Glasses, Toys, Electric vehicles, Bicycles and related accessories, automobiles and motorcycles Accessories, Instruments, Ceramics, rubber and plastic products, Floral, decorative materials, communications equipment;Pre-Packaged Food (Including refrigerated and frozen Food), Health Food, Milk Formula; Publishing; Business Management Consulting;Food Delivery;Cultural and arts events planning; Corporate Information Consultation;Import / Export Businesses of Goods And Technology.
Zhengzhou Yu teng Precision Technology Co., Ltd.	Technical Research and Development, Design, Processing, Production and Sales of Metal Parts and Glass Products; Mechanical Equipment Leasing, House Leasing; Import / Export of Goods and Technology.
Zhengzhou HongRen Cutting Tool Ltd.	Diamond Tool Production and Sales; Diamond Tool Inspection and Maintenance Services; Cutting Tool Design, Production, Sales, Testing, Maintenance and After-sales Service; metal surface processing technical services; Import / Export of Goods and Technology.
Kaopu Information Technology (Beijing) Co., Ltd.	Technology development, technology transfer, technology promotion, technology consultation, technical service; warehousing services (excluding hazardouschemicals); commission to provide labor services (excluding queuing services, escort services, foreign labor service cooperation); machinery equipment leasing; domestic road freight forwarders; sales of mechanical equipment, electrical equipment, electronic components, hardware, chemical products (excluding hazardous chemicals and class 1 chemicals), tires, lubricants; organization of cultural and art exchange activities (excluding performances, chess and cards) Room); conference services; contractor exhibition display; corporate image planning; stage art modeling planning; corporate management consulting; corporate marketing planning; business information consulting; computer graphic design, production; design, production advertising; general freight, special cargo transportation (container).
Kaopu Information Technology (Shenzhen) Co., Ltd.	Information technology development, technology transfer, technology promotion, technical consulting, technical services; mechanical equipment leasing (excluding financial leasing); international and domestic freight forwarding; mechanical equipment, electrical equipment, electronic components, hardware, chemical products, tires, lubrication. Sales of oil; undertaking approved cultural and art exchange activities; conference planning; exhibition display planning; corporate image planning; performance stage modelling and planning; corporate management consulting; corporate marketing planning; business information consulting; computer graphic design and production; warehousing services (excluding hazardous chemicals); labor dispatch; general freight; special cargo transportation (containers).
XINGFOX ENERGY TECHNOLOGY CO., LTD.	Batteries Manufacturing. Research, Design, Development, and Manufacturing of the below Products: Pouch Cell Large Format Lithium Battery

Company Name	Business Scope
Jin Ji Full Precision Machinery (HengYang) Co., Ltd	Development, Production and Operation of Precision Molds, Metal / Non-Metal Mold Components, Machine Components, Electronic Products and Parts; Automation Equipment and Key Components, Hardware Products, Sheet Metal Products, Injection Molding, Plastic Products Development, Design, Production, Sales; Heat Treatment Processing; Metal Material Shear Processing, Sales and Provision of related Technology and Material Supply Services; Testing Equipment Calibration, Repair, Maintenance, Testing, Sales; Development, Design, Manufacture of Electric / Non-Electric Bicycles, Travel Tools, Assembly, Processing, Operation, and Sales of Products in similar categories of the Abovementioned Products; Sales of Lithium Batteries.
Hengyang Fuxiangyun Culture Co., Ltd.	Production, Distribution and Agency for Advertisements; Sales of Lamps, Lighting, Electronic Products and Parts; Technical Development, Technical Consultation and Sales Of Computer Software; Graphic Design; Import / Export of Various Products And Technologies.
Hengyang Yuzhan Precision Technology Co.,Ltd	Precision Molds, Metal / Non-Metal Mold Components, Machine Components, Electronic Products and Parts development, Design, Development, Sales and maintenance; Automation Equipment and related Key Components, Hardware Products, Sheet Metal Products, Injection Molding Plastic Products Development, Design, Development, Sales; Heat Treatment; Third Generation and Subsequent Generations of Mobile Communication Systems and Mobile Phones, base stations, core network equipment and network testing equipment and Components, New Electronic Components, digital audio and video decoding equipment and their Components are engaged in the research; export of goods and technology; R&D of smart home products and Parts, smart wearable products and Parts, wholesale, Development; Plastic Hardware Products, portable automatic data processing equipment, portable electronic browsers, Remote Control, Speakers and the above Development of peripheral supporting equipment and parts of the product; development of smart speakers, smart helmets, smart Robots, and parts of the above products; development of Home Appliances, smart car Electronic Products, car networking terminal equipment and parts of the above products, Development, Warehousing Services; Multifunctional Industrial Robots, Peripheral Automation Fixtures, Technical Development of Mechanical Processing and Parts, Development, Wholesale; Mobile Phones and Parts, Mobile Development and Sales of communication system and Parts; Development and Sales of disposable general medical masks, N95 masks; Output of mask equipment and related technical services.  Accounting Agency, Financial consulting, Accounting Services.
FINANCE AND ACCOUNTING SERVICES CO.,LTD	
HengYang FuTaiHong Precision Industry Co., Ltd.	Computer, Digital Audio-Visual Decoding Equipment, Color TV, Set-Top Boxes, Speakers, Microphones, Remote Controls, Hardware and Electric Materials, Plastic Products, Precision Mold, Mobile Phone, New Environmental Protection and Energy-saving Lamps, Portable E-Books, Portable Automatic Data Processing Equipment, Various Types of Speakers, Display Screen Materials, Air Fresheners, Scanners, surveillance equipment, lighting, Home Appliances, wearable smart devices, smart consumer devices, Engaged in the Production, Sales, Import / Export of the Abovementioned Products and Parts and Related Supporting Operations.
XilinGol League Beiguobatuo Supply Chain Management Co., Ltd.	Supply chain management services; networking and computer technology development, technology transfer, technology promotion, technical consulting, technical services; warehousing services; mechanical equipment rental; mechanical equipment, electrical equipment, electronic components, hardware, chemical products (excluding hazardous chemicals and class A precursor chemicals), tires, lubricant sales; organization of cultural and art exchange activities; conference services; exhibition display services; corporate image planning; stage art modeling planning; business management consulting (excluding investment and investment consulting); enterprises Marketing planning; computer graphic design and production; advertising design and production; general cargo road transportation; container transportation; logistics services.
Ur Industry Materials (LangFang) Co., Ltd.	Surface Treatment of Industrial Materials (Except Spraying) and Testing; Development, Production and Sales of Industrial Materials; Import / Export of Goods and Technology.

Company Name	Business Scope
Ur Materials Industry (ShenZhen)Co., Ltd.	Production and Operation of Optoelectronic Products and Parts, Optical Products and Parts, Organic Polymer Materials, Optical Plates, Environmentally Friendly Optical Films, Optical Glass Cover, Optical Plastic Cover, Optical Mold Components, Optical Lenses, Carbon Fiber Composite Materials, Glass Fiber Composite Materials, Modified Plastic Particles, Environmentally Friendly Plastic Granules, New Plastic Materials, Research and Development of the Abovementioned Products and Packaging Materials, Chemical Products (Excluding Hazardous Chemicals), Optical Coatings, Optical New Materials, New Environmentally Friendly Composite Materials, Wholesale, Technical Consulting, Technical Services, Import / Export and Related supporting Operations, Technical Transfer of Proprietary Achievements, and After-sales Service of the Aforementioned Products and related equipment technical support, development, sales. Chemical products.
Ur New Materials Technology (Wuhan) Co., Ltd	R&D, processing, manufacturing, wholesale and retail of plastic raw materials and plastic products; plastic material technology development, technical consultation, technology promotion, technology transfer; import and export of goods, technology import and export (excluding goods or technologies prohibited or restricted by the state); wholesale and retail of chemical products (excluding hazardous chemicals); recycling and utilization of renewable resources (excluding productive scrap metal recycling).
Ur Hongxin Testing Technology (Dongguan) Co., Ltd. Ur Hongxin Detection	Testing technology research and development and technical services; product quality identification (excluding import and export commodities); product quality inspection and testing services; electronic certification services; laboratory design services; import or export of goods or technologies.  Laboratory Testing, Calibration, Inspection, Product Certification, Management System
Technology (Shenzhen) Co., Ltd Jinan Development Property	Certification, Inspection and Testing Technology and Consulting Services, Import / Export of Goods and Technology.
Development Co., Ltd. CandleDino Network security technology (Shenzhen) Co., Ltd.	Property Management,house leasing and related consultation services.  Network Security Technology Development, Technical Consulting; Computer System Integration; Advertising Operations; Communications Equipment, Electronic Products, Computers, Software and Supporting Equipment Sales. Internet Information Service.
Scienbizip Consulting (SZ) Ltd.	Enterprise Management Consulting, Economic Information Consulting, Scientific and Technological Information Consulting, Intellectual Property Rights Information Consulting (Excluding Patent Agents).
Scienbizip Consulting (Far East) Co., Ltd.	Management Consulting Services
QUKUAILIAN INFORMATION TECHNOLOGY (SHENZHEN) CO., LTD.	Software Development; Sales of own computer and Internet-related products; own computer and Internet Technology Transfers and related consulting services; corporate marketing planning; Corporate Information Consulting.
HonYuan International Investments Co., Ltd.	Investment.
Hongzhaoda Integrated Innovative Service(Kunshan) Co.,Ltd	Packaging, Assembly, Repair, Inspection and After-sales Services for Computers, Servers, Flat-Panel TVs and Monitors, Mobile Phones and Handheld Devices, Network Equipment, Photography and Video Camera Electronics and Components, Research And Development of the Technology regarding the Abovementioned Products, Wholesale, Import / Export and Commission Agents (Excluding Auctions), Warehousing Logistics and Related Technical Consultation of Similar Goods and Parts; Call Center Services in the form of Service Outsourcing.
INGRASYS TECHNOLOGY INC.	Data Storage Media Manufacturing and Duplicating, Wired Communication Equipment and Apparatus Manufacturing, Electronic Parts and Components Manufacturing, Computing Equipments Installation Construction., Wholesale of Computing and Business Machinery Equipment., Retail sale of Computing and Business Machinery Equipment., Wholesale of Computer Software., Retail Sale of Computer Software., International Trade, Automobiles and Parts Manufacturing, Wholesale of Motor Vehicle Parts and Supplies., Wholesale of Electronic Materials, Retail Sale of Electronic Materials., Restrained Telecom Radio Frequency Equipments and Materials Manufacturing., Restrained Telecom Radio Frequency Equipments and Materials Import.

Company Name	Business Scope
HongZhun Precision Tooling (KunShan) Co., Ltd.	Develop and Produce New Electronic Components, Precision Stamping Dies (precision higher than 0.02mm), Precision Cavity Molds (precision higher than 0.05mm), Mold Standard Parts, Electronic Special Equipment, Test Instruments, Tooling, Smart Cups and Accessories of the Abovementioned Products, Smart home equipment, smart consumer equipment, automobile parts and accessories, medical instruments and equipment and their accessories, Air Purifier and Accessories, Environmental Protection Equipment, High-Grade CNC Machine Tools, Automated and Elevated Warehouse Facilities, Automatic Testing Equipment, Vertical Multi-Joint Industrial Robots, Industrial Control Computers; Full computer manufacturing, computer parts and components manufacturing, other computer manufacturing; Sales of Self-produced Products. Sheet Metal Products Pressing and Processing.
HongZhun Precision Tooling (ShenZhen) Co., Ltd.	Production and Operation of Electronic Addon Programs, Components related to Integrated Circuits, various types of Precision Electronic Components and Precision Molds
Foxway Precision Industrial (HangZhou) Co., Ltd.	New Electronic Components, Broadband Access Network Communication System Equipment, High-end Routers, Precision Die, Portable Microcomputers, Portable micro-computers, Digital Cameras, Digital Camcorders, Development and Production of the Abovementioned Products, Own products Sales and After-sales Services; Wholesale, Import / Export of the Abovementioned Products.
Hongfu (Shenzhen) Equity Investment Fund Management Co., Ltd.	Trusted asset management and investment management; equity investment and trust management equity investment funds.
HONG FU CHENG Technology (Tianjin) Co., Ltd	Development and Design, Sales, Maintenance and Installation of Electronic Products and Accessories, Computer Hardware / Software and Accessories, Home Appliances and Accessories, Communication Equipment and Accessories; Development, Design and Sales of Molds, Hardware, Plastic Products, Metal Materials, Building Materials; Warehousing Services Agency; Property Management; Import / Export of Goods and Technology.
HON FU CHENG PRECISION ELECTRONICS (CHENGDU) CO., LTD.	Development, Design, Production, Sales, Maintenance and Installation of Electronic Products, Portable Microcomputers, New Flat Panel Displays, Medium-to-Large-Sized Electronic Computers, Data Communication Multimedia Systems, Digital Audio-Visual Video Systems, Third- Generation and Subsequent Generations of Mobile Communication Systems and Mobile Phones, Servers (Excluding Basic Telecommunication Services, Value-added Telecommunication Services), Base Station Equipment (Excluding Satellite Ground Receiving Equipment and Items Regulated Nationally), Core Network Equipment and Network Testing Equipment and Components, Precision Molds, Metal and Plastic Die-cut Parts, Interface Materials, Aluminum Profiles for Electronics and Industrial use, Aluminum Materials for Architectural Decoration, Aluminum Alloy Doors and Windows, related Parts and Accessories of the Abovementioned Products; Warehousing (Excluding Hazardous Chemicals, Finished Oil Products and Other Items under Special National Provisions), Maintenance, Testing of Electronic Products, Computer and Supporting Equipment Business; Import / Export of Goods and Technology; Property Management (with relevant Qualifications for Operation); Human resources intermediary services.
Hongfuzhun Precision Shenzhen Co., Ltd.	Development and Production of Automation Equipment and related Key Components, Automation Peripherals, Automation Fixtures, Precision Spindles, Servo Drive Systems, digital control system, Injection Molding Machines, Import/Export. Provision of Equipment Transformation, Relocation, Repair and Maintenance Services.
HongFuTai Precision Electronics (YanTai) Co., Ltd.	Research and Development, Testing, Maintenance, Production of Medium-to-Large-Sized Electronic Computers, Portable Computers, New Electronic Components, New Instrument Components, Electronic Special Equipment, Precision Die, Standardized Mold Parts, Data Communication Multimedia System, Game Consoles, Large-Capacity (Magnetic) Disk Memory, Optical Disk Drive, Digital Video Recorder, DVD Player, Portable DVD Player, DigitalCamera, Photocopying Machine, Wireless Mobile Communication System, Home Appliances, Wearable Display Devices, Electronic Dictionary and Parts; Import, Export, Wholesale and related Supporting Business of The Abovementioned Non-Company-Produced Products; Spare Parts for Smart Robots, Air Purifiers, Displays, Remote Controls and Parts of the Abovementioned, Assembling Projectors, LCD TVs and Digital TV Sets, Processing Steel, Aluminum and Copper Materials, Sale of the Company's own Products; Production and Processing of Vehicle-related Products, Driving Recorders, Face Recognition Modules; Warehousing, Freight Forwarding; Customs Declaration Agency Services, Inspection Agency Services, Vehicle Rental.

Company Name	Business Scope
Hongfu Inno ( Hangzhou ) Co., Ltd.	Wholesale: Class I, Class II Medical Devices, Tablets, Mobile Phones, Portable Electronic Devices, Automotive Electronic Device Materials, Computer Hardware / Software and Supporting Equipment, Cameras, Photographic Equipment, Digital Printing Equipment, Home Entertainment Electronic Devices, Office Automation Supplies, Digital Home Products, Home Appliances, Communication Products, Network Products, Toy Products (Except Analog Toys), Electronic Products (Except Electronic Publications), Electronic Components and Electronic Accessories; Services: Medical Machinery and Medical Devices, Electronic Digital Software, Hardware / Software Development and Consulting Services, Transfer of Product Results, Computers and Tablets; Computer System Integration; Transfer of Proprietary Technical Achievements; Import / Export of Goods and Technologies; Electronic Information Technology Consulting and Technical Services; Investment Management; Information Consultation (Excluding Product Intermediary); Property Management.
HONGFUSHENG PRECISION ELECTRONICS (ZHENGZHOU) CO., Ltd.	Production and Operation of Third-Generation and Subsequent Generations of Mobile Communication Systems and Mobile Phones, Base Stations, Core Network Equipment and Network Detection Equipment and Components, New Electronic Components, Digital Audio-Visual Decoding Equipment and Components; Metal / Non-Metal Products Molds Design and Manufacturing; Development, Design, Manufacturing and Maintenance of LED Display Panels, Mobile Phone Accessories, Electronic Products;Renovation, Relocation, Repair and Maintenance Services of the Abovementioned Equipment; Research and Development of Mobile Communication Systems, Research and Development and Testing of Computer and Mobile Phone related Software / Hardware, System Integration, Application Services and Related Technical Services; Electronic Product Technology Development; Computer Network Engineering, Network Technology Development, Technology Transfer, Web Design; Technology Testing Services and Technical Consultation; Recycling, Repair, Sales and After-sales Service of Used Electronic Products and Communication Equipment; Sales of: Computer Hardware and Software and Accessories, Electronic Products, Home Appliances, Hardware and Electrical Supplies, Photography Equipment, Mechanical Equipment, Communication Equipment, LED Displays, Mobile Phone Accessories; Business Information Consultation (except Finance, Futures, Stocks, Securities); Import/ Export Business of Goods and Technology; Warehousing Services (Excluding flammable, combustible, and dangerous chemical products) Development and Sales of protection masks,
HONGFUJIN PRECISION INDUSTRY (WUHAN) CO., LTD	protective gear and equipment, and labor protection products.  Development, Production and Operation of Precision Molds, Medium-to-Large-Sized Electronic Computers, Portable Microcomputers, New Flat Panel Displays, New Electronic Components, Computer Digital Signal Processing Systems and Board Manufacturing, Digital Cameras, Projectors, Engineering Plastics and related Products, Printing Machines, Printer Ink Cartridges, Multimedia Phones, Multi-Dimensional 3D Glasses, Camera, Digital TV, Third- Generation and Subsequent Generations of Mobile Communication Systems and Mobile Phones, Multimedia Recorder and Players, Digital Audio-Visual Systems, Metal and Plastic Processing Products, Game Consoles, Automation Equipment, Wiring and Mold Fixtures, Various Non-Standard Mechanical Equipment, Cash Registers, Vending Machines, Commercial Refrigeration and Heating Equipment and Motors, Computer Network Terminal Products (Including System Integration), Household and Commercial Water Machines, Electronic Labeling, High-tech Green Battery, Home Appliances and Related Components of the Abovementioned Products. Import And Export, Wholesale and Installation, Maintenance, Consulting, and After-Sales Related Services for Similar Products of the Aforementioned Products. Dissolution and Reuse of Waste Plastics; Technical Services and Consulting for Cloud Operations andCloud Computing; Development and Sales of Computer Software / Hardware, Commission Agents (Excluding Auctions). Electronic Products, Communication Products (Excluding Satellite TV Broadcasting and Ground Receiving Facilities), Digital Products, Computer Hardware / Software and Supporting Equipment, Network Equipment Sales; Mobile Phone Number and Mobile Fee Recharge Services.

Company Name	Business Scope				
Hongfujin Precision Industry (Shenzhen) Co., Ltd.	water heaters, opties, metering, testing instruments, intelligent Remote Control, electronic heating components, Power Distributors, Power Conversion Sockets, Hardware Plastic Products, Precision Molds, various types of computers Mainframe, Micro-Computers, Portable Computers, Notebook Computers, Multimedia Computers and Servers, Data Communication Multimedia Systems, New Displays, household electric heating appliances and devices, New Power Electronic Components, Wire and Cable Components, Power Supplies, Computer Motherboards, Optoelectronic Materials, Optoelectronic Powers, Active Plassive Components, Sensors, Mono-mode Fiber and New Technology Equipment Supporting Communication Networks, Related Cards for Communications and Networks, CD-ROM Drives, Optical Dise Drive, Video Signal Recording and Playback Equipment for Multimedia Computers, Digital Audio and Video Systems (Excluding TV Sets, and Nationally Regulated Products), Precision Ceramic Products, Optical Communication Ceramic Casings, Photoelectric Cip Tools, Optoelectronic Manufacturing Equipment, Lastics and related Products, Digital Cameras and key parts, Photoeopiers, Wireless Phones, Electronic-specific EquipmentIncluding Mobile Phone Manufacturing Equipment, Semiconductor Manufacturing Equipment, LCD PANEL MANUFACTURING EQUIPMENT), Projectors, Solder Paste, LCD Digital TV, Equipment supporting Automation, Mobile Phones, Multimedia Phones, Satellite Navigation and Positioning Receiver Equipments, Smart Electronic Toys, automobiles, Home Appliances and Communications and other Electronic Products, Multimedia Phores, Sutellite Navigation and Positioning Receiver Equipments, Smart Blectronic Toys, automobiles, Home Appliances and Communications and other Electronic Products, Multimedia Physics (Products, Automatic Cash Dispensers, Micro Cash Sorting Machines, Solar Cells, Solar Battics Products, Sutellite TV, Cash Sorting Machines, Solar Cells, Solar Battics Products, Sutellite Tv, Cash Sorting Machines, Solar Cells, Solar Battics, Chrocopy and Cash				

Company Name	Business Scope
Hong Fujin Precision Industry (HengYang) Co., Ltd.	Development, Design, Production and Sales of Precision Molds, Metal / Non-metal Mold Components, Machine Components and Electronic Components; Automation Equipment and Key Components, Hardware and Electrical Supplies, Sheet Metal Products, Injection Molded Plastic Products, Flat-Panel TVs, Development, Design, Production and Sales of Projectors; Heat Treatment; Renovation, Maintenance and Sales of Used Equipment; Electric / Non-Electric Bicycles (such as Smart Cars, Bicycles, Scooters, Monocycle, Balance Cars, Wheelchairs, Etc) other smart-industry related Development, Design, Manufacturing, Processing, and Operations of Non-Smart Assistive Sports and Travel Tools; Development, Design, Production, and Sales of Environmentally Friendly Equipment and New Materials; Sales of Products from similar Product Categories of the Abovementioned.
HongFuJin Precision Electronics (TianJin) Co., Ltd	Production, Processing, Sales of Servos, Electric / Non-Electric Bicycles (Except Motor Tricycles), Automatic Optical Switching Network Equipment, High- Speed Storage Systems and Smart Storage Devices, New Flat Panel Displays, New Electronic Components, Precision Molds, Network Signal Analyzers, Switch Addon Function Extensions, Various Computer related Components, Multi-Dimensional 3D Glasses, Satellite Navigation and Positioning Receiving Equipment, Microcomputer, Industrial Computer, Mobile Memory Containers, Data Communication Multimedia System, Electronic Cash Register System (POS), Related Cards for Communication and Networking, Security Products, Notebook Computers, Health Care Products, Solar Products, Radiators, Solar Products, EMI (Electromagnetic Mask Products), Hardware Products, Plastic Products, Mobile Datacenter Rooms (Small Machines), ATMs, Cash Registers, Mini Cash Sorters, Power Outlets, Tablets, Computer Games, Smart Electronic Toys, Wireless Phones, Third-Generation and Subsequent Generations of Mobile Phones and Mobile Communication Systems, Mobile Communication Base Stations, Switching Equipment and Digital Clustering System Equipment, Routers, Car Electronics, Home Appliances, and Auxiliary Testing Products and Product-Related Parts and Components; Import, Export, Wholesale and Related Supporting Operations of Products in Similar Categories with the Abovementioned; Wholesale, Retail (No Store) and Import/ Export Operations of Audio-Visual Equipment, Digital Accessories, Digital Cameras, Projectors, Speakers, Gaming Consoles, Early Education Machines; Server, Industrial Computer Maintenance, Simple Packaging Business of Electronic Products; Lease Of Servers; Related Technical Consulting Services and After-sales Technical Services; Software Development Services, Technical Services; Electronic Equipment Design and Technology Research and Development Services; Development and Design of Non-Electric Mopeds (Excluding Motor Tricycles); Housing Leasing; Equipment Leasing.
HongFuJin Precision Electronics (ChengDu) Co., Ltd	Production and Operation of Third-Generation and Subsequent Generations of Mobile Communication Systems and Mobile Phones, Base Stations (Excluding Satellite Terrestrial Receiving Equipment), Core Network Equipment and Network Testing Equipment and Components, Hardware Plastic Products, Die-Cut Parts made of Interface Materials, Electronics and Industrial Aluminum Profiles, Aluminum Materials for Architectural Decoration and Aluminum Alloy Doors and Windows, Precision Molds, Medium-to-Large-Sized Electronic Computers, Portable Microcomputers, Servers, Data Communication Multimedia Systems, New Flat Panel Displays, Digital Audio-Visual Systems And the Parts and Components of the Abovementioned Products; Warehousing, Maintenance, Testing of Electronic Products, Computer and Supporting Equipment Operations; Property Management.

Company Name	Business Scope
HongFuJin Precision Electronics (ChongQing) Co., Ltd.	Class II Medical EquipmentDevelopment.Design and Manufacturing of Metal / Non-Metal Products; Portable Microcomputers and Components, Wireless Modules, Wireless Chargers, Wireless Network Adapters, Trackers, TV Recorders and Converters, New Flat Panel Displays, New Electronic Components, Special Materials for Semiconductors and Components, Development, Production, Remanufacturing and Operation of Photocopiers and Related Parts and Expendables, Printers, Printer Ink Cartridges and Components; Production and Operation of Third-Generation and Subsequent Generations of Mobile Communication Systems and Mobile Phones, Core Network Equipment and Network Detection Equipment; Technical Development and Technical Consultation for Information CommunicationNetwork Systems and other Application Systems; Laboratory Equipment, Industrial and Electronic Products Inspection and Analysis, Testing Technical Consultation; Production and Sales of Engineering Plastic Products and Plastic Alloys and Waste Plastics Dissolution and Reuse; Development, Production and Sales of LCD TVs, TV Components and Modules, Speakers, Speaker Parts and Modules; Molds, Fixtures, Fixtures, Stampingand Forging Parts, Motorcycles and Home Appliances, Design, Development, Manufacture, Processing and Sales of Recording Equipment for Vehicle-use; Import / Export, Wholesale and related Supporting Operations of the Abovementioned Products and Products of similar Categories (Excluding Licensed, Specially Regulated, Exclusive Products and Restricted Categories); Self-owned House Leasing, Business Management Consulting Services; Business Information Consulting Services; Property Management Services; Computer and Office Equipment Maintenance.
Hongfujing Precision electronic (KaiLi) Co., Ltd.	Design and Manufacturing of Metal / Non-Metal Products; Portable Microcomputers and Components, Wireless Modules, Wireless Chargers, Wireless Network Adapters, Trackers, TV Recorders and Converters, New Flat Panel Displays, New Electronic Components, Special Materials for Semiconductors and Components, Development, Production, Remanufacturing and Operation of Photocopiers and Related Parts and Expendables, Printers, Printer Ink Cartridges and Components; Production and Operation of Third-Generation and Subsequent Generations of Mobile Communication Systems and Mobile Phones, Core Network Equipment and Network Detection Equipment; Technical Development and Technical Consultation for Information CommunicationNetwork Systems and other Application Systems; Laboratory Equipment, Industrial and Electronic Products Inspection and Analysis, Testing Technical Consultation; Production and Sales of Engineering Plastic Products and Plastic Alloys and Waste Plastics Dissolution and Reuse; Development, Production and Sales of LCD TVs, TV Components and Modules, Speakers, Speaker Parts and Modules; Molds, Fixtures, Fixtures, Stampingand Forging Parts, Motorcycles and Home Appliances, Design, Development, Manufacture, Processing and Sales of Recording Equipment for Vehicle-use; Import / Export, Wholesale and related Supporting Operations of the Abovementioned Products and Products of similar Categories (Excluding Licensed, Specially Regulated, Exclusive Products and Restricted Categories); Self-owned House Leasing, Business Management Consulting Services; Business Information Consulting Services; Property
HONGFUJIN PRECISION ELECTRONICS (GUIYANG) CO., LTD	Management Services; Computer and Office Equipment Maintenance.  Development, Processing, Sales Servers, Automatic Optical Switches, Network Equipment, High-Speed Storage Systems and Smart Storage Devices, New Electronic Components, Precision Molds, Switches and Addon Function Modules, Computer Components, Micro-Computers, Mobile Memory Containers, Containerized Data Center, Communication and Network Related Cards, Security Control Products, Hardware Products, plastic products, Mobile Rooms for Data Centers (For Small Machine use), High-End Routers, Third Generation and Subsequent Generations of Mobile Communication Systems and Mobile Phones, base stations, Supporting Testing Products and Components of the Abovementioned Products; Import / Export, Wholesale and Related Supporting Operations of Products in similar categories of the Abovementioned; Server Maintenance, Simple Packaging Business of Electronic Products; Related Technical Consulting Services and After-sales Technical Service.

Company Name	Business Scope
HongFuJin Precision Industrial (YanTai) Co., Ltd.	Development and Production of Medium-to-Large-Sized Electronic Computers,,Portable Computers,New Electronic Components,New Instrument Components, Electronic-specific Equipment,Precision Stamping Dies,Standardized Mold Parts and Parts of the Abovementioned Products;Sales of the Abovementioned Company's Own Products.Development, Production and Operation of New Gaming Consoles,Large-Capacity Optical Disk (Magnetic) Memory,CD-ROM Drives,Digital Video Recorders,DVD PLAYERS, Portable DVD Players,Digital Cameras,Electronic Toys.Development and Production of Blood Glucose Meters,Electronic Photo Frames,Child Monitors and Parts relating to the Abovementioned Products.Computers, Portable Computers,Servers,Game Consoles,Optoelectronic Devices,Data and Language Translators,Routers,Communication and Network Related Cards,Mobile Phones,LCD Monitors, Portable DVD Players,Digital Cameras,Projectors,Large-Capacity Optical Disk (Magnetic) Memory,CD-ROM Drives,Digital Video Recorder,Multi-function Music Player,Electronic Toys,Electronic Photo Frames,Child Monitor and other Related Electronic Products,Blood Glucose Meter (And Its Components And Accessories) Testing,Repair,Simple Processing and Packaging, After-sales Value-Added Services.Wholesale and Import / Export of Hardware, Electronic Parts, Plastic Parts, Metal Parts, Packaging Materials, Jigs and Fixtures DevelopmentI. Class II medical product and related parts of the abovementioned products and parts.
HongFuJin Precision Electronics (ZhengZhou) Co., Ltd.	Production and Operation of Third-Generation and Subsequent Generations of Mobile Communication Systems and Mobile Phones, core network equipment and network detection equipment and their components, New Electronic Components, digital audio and video decoding equipment and their Components are engaged in the research; Automation Equipment, Metal / Non-Metal Products Mold, Fixtures and Inspection Tools and related Accessories, LED Display Panels, Mobile Phone Accessories, Electronic Products Research and Development, Design, Manufacturing, Repair and Warehousing of the Abovementioned Products; Wholesale, Import / Export of the Abovementioned Products and Related Supporting Operations; Product Display; Engaged in bonded warehousing logistics; Mobile Communication Systems and Mobile Phone Research and Development, Computer and Mobile Phone related Software / Hardware Research and Development, Testing, System Integration, Application Service and Related Technical Services; Sales of: Polishing Liquid, Cleaning Agent, Cutting Fluid, Cutting Oil, Hydraulic Oil, lubricants, RFID READER, RFID TAG, Industrial Data Acquirer, Industrial Computer, Testing Equipment Measuring Instrument, Fixtures and Inspection Tools and related Accessories, LED Display Panels, Mobile Phone Accessories, Electronic Products; Testing Technology Services and Technical Consulting; Environmental Technology Services. Venture Capital Operations for Investee Companies. Planning, Consulting, Operational, and
Hyield Venture Capital Co., Ltd.	Management services for Investee Companies. Operation and Management Consulting for Other Venture Capital Related Businesses. Other Government Approval Related Operations.
HonYiing International Investments Co., Ltd.	Investment.
Flow Vision Technology Company	Industrial Internet technology research and development; economic information consulting, Corporate Information Consulting, Business Management Consulting, project investment information consulting; Supply chain management technical services, Technology Consulting; engaged in electronic products and their spare parts, intelligent equipment, Automation Equipment, robot vision system R&D, software product development, wholesale, Technology Consulting, import and export and related supporting services of hardware and software products, transfer the technical results of self-development; engage in inspection and testing services of the above products; computer and communications equipmentleasing; Mechanical Equipment Leasing; Electronic, Mechanical Equipment on-site repairs; Electronic measuring instrument Sales; Information consulting services. Warehousing Services. import and export of goods. Computer soft and hardware and peripheral equipment production.
Hon Chi International Investments Co., Ltd.	Investment.
Foxtron Vehicle Technologies Co.,Ltd.	Automobiles and Parts Manufacturing, Wholesale of Molds , Wholesale of automobiles, Wholesale of Motor Vehicle Parts and Supplies., International Trade, Intellectual Property. , Digital Information Supply Services. , Product Designing, other design industries , Research Development Service.
Hong Chi Consultant (Shenzhen) Co., Ltd	Technical Consulting Services, Corporate Information Consulting Services, Consultancy Services.

Company Name	Business Scope
Hong Ding Management Consultants (Shenzhen) Co., Ltd.	Business Management Consulting, Financial Management Consultants.
OMNIGUIDER INC.	Computing Equipments Installation Construction., Wholesale of Household Appliance. ,Wholesale of Precision Instruments. ,Wholesale of Computing and Business Machinery Equipment.,Wholesale of Telecom Instruments. ,Wholesale of Computer Software.,Retail Sale of Household Appliance. ,Retail sale of Computing and Business Machinery Equipment. ,Retail Sale of Precision Instruments. ,Retail Sale of Telecom Instruments. ,Retail Sale of Computer Software. ,Retail Business Without Shop. , International Trade,Other Consultancy. ,Software Design Services. ,Data Processing Services. ,Digital Information Supply Services. ,General Advertising Services. , Leaflet Distribution,Product Designing. ,Book Publishers.,Computer Recreational Activities
ANHUI HONGQING PRECISION MACHINE CO., LTD.	Development, Production, Operation, and Leasing of Automation Equipment and Key Components, Automation Peripherals, Automation Fixtures, Precision Spindles, Servo Drive Systems, digital control system, Injection Molding Machines, import and export of goods and technology; Provision of Equipment Transformation, Relocation, Repair and Maintenance Services.
Hong-Qi Mechatronics (Anhui) Co., Ltd.	Development, Production, Sales and Trading of Automation Equipment and Key Components, Automation Peripherals, Automation Fixtures, Precision Spindles, Servo Drive Systems (Including Permanent Magnet Synchronous Servo Motors, High Speed Spindle Motors, Direct-Torque Drive Motors, Permanent Magnets, Servo Drive, Inductive Servo Drive), Busbar Control System (Including CNC Controller, Injection Molding Machine Controller), Injection Molding Machines (Including All-electric, Composite, Light Guide High-Speed Injection Machine), Smart Home Appliances; Engaged in Import / Export Businesses of Goods And Technology.
HON LIN Technology Co., Ltd.	Wholesale of Electronic Materials, Retail Sale of Electronic Materials., International Trade, Software Design Services., Digital Information Supply Services
FORTUNEBAY SEMICONDUCTORS (SHENZHEN) CO., LTD.	Computers, Software and Supporting Equipment,Mechanical Equipment,hardware products,Electronic Productswholesale;Semiconductors,Computer Software, information system software development, Sales; Information Technology Consulting;Integrated Circuit Design, R&D Mechanical Equipment,hardware products,Electronic Products: Computers, Software and Supporting Equipment wholesale, Import / Export and Related Supporting Businesses; import and export of goods and technology.
Jiangyu Innovation Medical Technology Chengdu CO.,LTD	Medical technology,biotechnology development,Technology Consulting;genetic testing; computer software and hardware technology development,technical services,Technology Consulting;technology intermediary services; Sales: wearable smart devices,communications equipment,electronic equipment,Instruments,Electromechanical Equipment and Accessories,Home Appliances,fitness equipment,sporting goods,First-Class Medical Equipment;Medical Equipment,communication equipment leasing and technical services; domestic advertising design,agency, release;import and export of goods and technology;Second-Class Medical Equipment Business.; Daily face masks(Non-medical) Development and Sales; Sales of automation control equipment,Molds.
SHIH HUA TECHNOLOGY LTD.	Electronic Parts and Components Manufacturing, Computers and Computing Peripheral Equipments Manufacturing., Product Designing., Biotechnology Services, Research Development Service, Energy Technical Services, Precision Chemical Materials Manufacturing, Cleaning Products Manufacturing, Cosmetics Manufacturing, Industrial Catalyst Manufacturing, Wholesale of Drugs, Medical Goods., Retail sale of Medical Equipments., International Trade, Intellectual Property., Research, Design, Development, Manufacturing and Sale of:  1. Carbon NanoTube Touch Panels  2. Carbon NanoTube Conductive Slurry  3. Carbon NanoTube Acoustic Diaphragm  4. Multi-purpose Nano Anti-Bacterial Moist Dressing.
Penglong Real Estate Development (Jincheng) Co., Ltd.	Real estate development: Hongfengyuan Community (Lot: Jincheng Economic and Technological Development Zone 06-01#) ordinary residential projectdevelopment and construction; Wutongyuan Community (Lot: Jincheng City Planning Zone Fengyang Street North, Jingxi Road West 2007-03)  Development and construction of ordinary residential projects.
Bon Shin International Investments Co., Ltd.	Investment.

Company Name	Business Scope
Suzhou Fumingxing Trading Co., Ltd.	Sales: Food,cosmetics,hygiene products,Medical Equipment,Cleaning Supplies,Household Items,Daily Goods Sales,Electronic Products and Accessories,Computer Software,Network Equipment,photographic equipment,non-ferrous metals,metal materials and products,plastic products,plastic particles, Optical materials,new nano materials,paper products,non-hazardous chemical products, textiles,textile raw materials,hardware and electrical equipment,Mechanical Equipment,rubber and plastic products, auto parts,Environmental Protection Equipment;Exhibition and Display Services; general cargo storage;self- operated and Acting for the import and export of various commodities and technologies;Maintenance: Electronic Products; technology development, technology transfer, technical consulting, technical services in the field of environmental protection technology and new materials technology; market research.
Teng Yi New Energy Technology (Kunshan) Co., Ltd	Technology Development, Service, Consulting, and Transfer relating to New Energy and Lithium-Ion Batteries;Battery Sales and Import / Export of Goods.
Lankao Yuzhan Intelligent ManufacturingTechnology Co.,Ltd	Production and operation of third-generation and subsequent generations of mobile communication systems, mobile phones, ,base stations,core network equipment and network detection equipment and their components,new electronic components and their accessories,portable medical electronic products,digital audio, video decoding equipment and its parts;research and development of metal and non-metallic materials and products,heat treatment and surface treatment process research and development, product mold design and manufacturing;development, preparation and application of consumables for processing;logistics services,Warehousing Services (Flammable, Combustable, Exception of Sales of Hazardous Chemicals); Maintenance testing and after-sales service; technology development in the field of smart equipment, Automation Equipment, electronic components, and computers,Technology Transfer,Technology Consulting,technical service and related product sales and leasing in the field of smart equipment(excluding financial leasing);Import / Export Businesses of Goods And Technology.
Lankao YuFu Precision Technology Co., Ltd.	Customs supervision cargo warehousing services; import and export of goods; Import / Export of Goods and Technology. Optical glass manufacturing; Optical glass Sales; Technical Glass Products manufacturing; Technical Glass Products Sales; Functional glass and new Optical materials Sales; New material technology research and development; Mobile terminal equipment manufacturing; Mobile terminal equipment Sales; Communications equipment repair; Metal material manufacturing; Metal material Sales; Industrial Design service; Molds manufacturing; Molds Sales; plastic products manufacturing; plastic products Sales; new membrane material manufacturing; new membrane material Sales; Paper and cardboard container manufacturing; paper products sales; Mechanical Equipment Leasing;; non-residential real estate leasing; general cargo storage service.
LanKao YuDe Environment Material Technology Inc.	Research and Development, Production and Sales of Bamboo Fiber Packaging Products, ,Production and Sales of Cartons, Color Boxes and Packaging Boxes; Research and Development, Design and Sales of Precision Die-Cutting Parts, Self-Adhesive Stickers, Silk-Screen Printing Paper, Tape, Protective Film and Labels; Research of polishing materials, Development and Sales; Packaging Design, Graphic Design, Brand Design, Domestic Trade, Import and Export Operations.
HEBI YUZHAN PRECISION TECHNOLOGY CO., LTD.	Precision Technology PromotionServices; Communication Equipment and Parts, Digital Multi-Function Phones and Parts, Digital Audio-Visual Decoding Equipment and Parts, Mechanical Automation Equipment and Parts, New Electronic Components, Molds, Fixtures, Inspection Tools, Development, Sales, repairs and related technical services; development of metal and non-metallic materials and products, Development, Sales; Heat Treatment and Surface Treatment; Research and Development, Production and Sales of Expendable materials for Processing use; Import / Exports of Goods and Technology.

## (d) Data of Common Shareholders of Treated-as Controlled Companies and Affiliates

None

## (e) Overall Business Scope of the Affiliated Enterprises

Development, Design, Manufacturing and Sale of Computer System Equipment and Related Connectors, Cable Assemblies and Housings, and Foundations.

Development, Design, Manufacturing and Sale of Computer Information Network Systems, Telecommunications, Connectors for Optical and Optoelectronic Products, Cable Assemblies and Components.

Development, Design, Manufacturing and Sale of Components for Consumer Electronics, Automotive and Aerospace Industrial Equipment.

Development, Design, Manufacturing and Sale of Precision Molds, Mold Components and related Equipment. Manufacturing and Sale of Metal and Plastic Parts.

Manufacturing and Sales of Metal Surface Treatment Equipment, Processing Equipment. Sales of Hardware Tools and Equipment related to Mechanical Processing.

Design, Development, Processing, Manufacturing and Sales of Automation Machines and Peripherals.

Development, Design, Agency Services, Sales and After-sales Service for Computer Network and Industrial Computer Software.

Measurement and Inspection Services for Various Mechanical and Electronic Parts and Molds. Development, Manufacturing, Agency Services, and Sales of Inspection Equipment.

Import, Export and Sales of Various Plastic and Base Metal Raw Materials.

Design, Development, Processing, Manufacturing and Sales of Building Materials. Bonded Warehouse and Delivery Center Operations.

Development, Manufacturing, Design, Sales and After-Sales Service of Air and Water Pollution, Noise, and Vibration Prevention, Waste Disposal, Environmental Inspection and Environmental Monitoring Equipment.

Commissioned for the Construction of Plant and Factories, Leasing and Sale of National Residences and Commercial Buildings.

Agency Services, Distribution and Trading of Building Materials and

Construction Machinery.

Design and Construction of Lighting and Communication Network Systems. Design and Construction of Health and Safety Systems and Interior Decoration.

Management of Real Estate, Sales Agency Services, Leasing, Contracting and related Agency Business.

Development, Design, Manufacture, Assembly, Processing, Testing and Trading of Integrated Circuits and Foundations.

Development, Design, Manufacturing, Processing and Trading of Optical Disc Players and Components.

Development, Design, Manufacture and Sale of Optical Discs. Manufacture, Processing and Trading of Hydrogenated Gold Potassium.

Research and Development, Blending, Mixing, Processing, Application, Technology Transfer and Trading of Engineering Plastics.

Import and Export Operations related to the Abovementioned Products.

Wire and Cable Manufacturing. Electronic Component Manufacturing. Corporate Machine Manufacturing.

Machine Equipment Manufacturing. Automobile and Parts Manufacturing. Aircraft and Parts Manufacturing.

Basic Industries of Other Non-Ferrous Metals. (Magnesium) Industrial Plastic Products Manufacturing.

Data Storage and Processing Equipment Manufacturing. Electronic Materials Wholesale. Electronic Materials Retailing.

Aluminum Foundry. General Investments.

Development, Production, Sales of Communications, Electronic Computer Networks, Optoelectronic Product Components, Base Plat Assembly Processing.

Production and Operation of Various Types of Plugs and Sockets, Plastics, Molds and Parts, Telecommunications Connectors, Computer Network Connectors, Instrumentation Equipment.

## (f) Directors, Supervisors and Presidents of Affiliated Companies

Company	Title	Name or Popresentatives	Shareholding	
		Name or Representative:	Shares	%
1st Special Material International Holdings	Director	LIN,ZHI-BEN/CHEN,YING-YU/CAI,D	0	0.00%
Limited	D: 4	ONG-TING	0	
689522 N.B. Ltd.	Director	XU,LI-XIN	0	0.00%
ACHERNAR HOLDINGS LTD.	Director	CHEN, WEI-MING	0	0.00%
AchemarTek Inc.	Director	CHEN,WEI-MING/LIU, JIN-XUN/XIAO,CAI-YOU/ZHANG,CH UAN-WANG/ MIN SOE ZAW	0	0.00%
Adams Street Development, LLC	Director	Jay Lee	0	0.00%
Advance Automation Holding Co., Ltd.	Director	LIN,DONG-SHENG	0	0.00%
Advance Class Holdings Limited	Director	HUANG,QIU-LIAN	0	0.00%
AFE, INC.	Director	Jay Lee	0	0.00%
Aguila Convergence Worldwide, Inc.	Director	GAO,ZHAO-YANG	0	0.00%
Ambit International Limited	Director	GONG,WEN-LIN	0	0.00%
Ambit Microsystems (Cayman) Limited	Director	GONG,WEN-LIN	0	0.00%
Anrui Holdings Limited	Director	ZHANG,JIAN-REN	0	0.00%
Apex Enhanced Capital Limited	Director	JIANG,PIN-FENG	0	0.00%
Apex Gold Limited	Director	ZHOU,ZONG-KAI	0	0.00%
Aptech Electronics Pte. Ltd.	Director	HUANG,YU-JING/Persis Lee	0	0.00%
Argyle Holdings Limited	Director	HUANG,QIU-LIAN	0	0.00%
Armadale Holdings Limited	Director	HUANG,QIU-LIAN	0	0.00%
Asia Pacific Telecom Hong Kong Co., Ltd.	Director	YU,XIU-HONG	0	0.00%
Asia Sino Industrial Limited	Director	HUANG,QIU-LIAN	0	0.00%
Asian Luck Industrial Limited	Director	LIU,HUI-YING	0	0.00%
Asiawell Engineering Limited	Director	PAN,LI-ZHONG	0	0.00%
BAKER STREET LLC	Director	Jay Lee	0	0.00%
Bang Tai International Logistics Co.,Limited	Director	CHEN,JUN	0	0.00%
Belkin Asia Pacific Limited	Director	Pipkin Chester John/Singh Jasjit Jay	0	0.00%
Belkin B.V.	Director	Chester John Pipkin/Jasjit Jay Singh/ Martino Heijmans/Petrus Johannes van Hanegem/Stephen George Edrich	0	0.00%
Belkin C.V. (US), Inc.	Director	Chester John Pipkin	0	0.00%
Belkin Canada Corporation	Director	Chester John Pipkin/Jasjit Jay Singh	0	0.00%
Belkin CHB US, LLC	Managing Member	FIT CHB US, Inc.	0	0.00%
Belkin Echo B.V.	Director	Pipkin Chester John/Platisa George Charles	0	0.00%
Belkin Echo Holdings LLC	Director	Pipkin Chester John	0	0.00%
Belkin Gmbh (Germany)	Director	Stephen Edrich	0	0.00%
Belkin HK Technology Limited	Director	Pipkin Chester John/Singh Jasjit Jay/ Ng Ching Jenny	0	0.00%
Belkin Hong Kong Limited	Director	Pipkin Chester John/Singh Jasjit Jay/ Ng Ching Jenny	0	0.00%
Belkin Inc.	Director	Pipkin Chester John	0	0.00%
Belkin India Private Limited	Director	Pipkin Chester John/Singh Jasjit Jay/ Ankit Agarwal	0	0.00%
Belkin International, Inc	Director	Pipkin Chester John/Ray Wang/ Christopher Lu	0	0.00%
Belkin KK	Director	Pipkin Chester John/Singh Jasjit Jay	0	0.00%
Belkin Limited -Australia	Director	Pipkin Chester John/Rindal Nicole/ Singh Jasjit Jay/Caulfield Stephanie	0	0.00%
Belkin Limited -Korea	Director	Pipkin Chester John/Singh Jasjit Jay	0	0.00%

G	Tido	N	Shareholding		
Company	Title	Name or Representative:	Shares	%	
Belkin Limited -UK	Director	Pipkin Chester John/Stephen George Edrich/Jasjit Jay Singh/Steven Michael Malony	0	0.00%	
Belkin PTE Limited	Director	Pipkin Chester John/Singh Jasjit Jay/Tan Hong Siang Alison Andrea/ Lee Bee Fong	0	0.00%	
Belkin SARL	Director	Pipkin Chester John/Stephen George Edric/Jasjit Jay Singh	0	0.00%	
Belkin SAS	Director	Pipkin Chester John	0	0.00%	
Best Behaviour Holdings Limited	Director	HUANG,QIU-LIAN	0	0.00%	
Best Behaviour Limited	Director	HUANG,QIU-LIAN	0	0.00%	
Best Ever Industries Limited	Director	YE,CHENG-EN	0	0.00%	
Best Gold Trading Limited	Director	Li, Shu-ching	0	0.00%	
Best Leap Enterprises Limited	Director	HUANG,QIU-LIAN	0	0.00%	
Best Skill Technology Limited	Director	YOU,ZHE-HONG	0	0.00%	
Beten (Cayman) Limited	Director	LI,GUO-YU	0	0.00%	
Beyond Maximum Industrial Limited	Director	HUANG,QIU-LIAN	0	0.00%	
Big Build Enterprises Limited	Director	PAN,LI-ZHONG	0	0.00%	
Big Innovation Holdings Limited	Director	CHEN,WEI-MING	0	0.00%	
Breaktime Ltd.	Director	YANG,SHENG-FAN	0	0.00%	
Bright Ever Holdings Limited	Director	HUANG,QIU-LIAN	0	0.00%	
Broad Praise Limited	Director	PAN,LI-ZHONG	0	0.00%	
Burrage Capital Healthcare Offshore Fund II, Ltd.	Director	Wu, Liang-hsiang	0	0.00%	
Cai Hung Ning Cloud Application Services Co., Ltd.	Director	HU,ZHI-SHEN	0	0.00%	
Carston Limited	Director	HUANG,QIU-LIAN	0	0.00%	
Chained Finance Limited (Cayman)	Director	Soulaimane HTITE/LI,REN-JIE/HUANG,DE-CAI	0	0.00%	
Chained Finance Limited (HK)	Director	Soulaimane HTITE/LI,REN-JIE/HUANG,DE-CAI	0	0.00%	
Champion Era Limited	Director	PAN,LI-ZHONG	0	0.00%	
ChanterAnts Enterprise Application Cloud Services Co., Ltd.	Director	HU,ZHI-SHEN	0	0.00%	
Charm Prestige Limited	Director	PAN,LI-ZHONG	0	0.00%	
Cheong Hing Limited	Director	HUANG,QIU-LIAN	0	0.00%	
Chief Expertise Limited	Director	PAN,LI-ZHONG	0	0.00%	
China Galaxy Enterprises Limited	Director	ZHOU,ZONG-KAI	0	0.00%	
Choice Green Limited	Director	ZHAO,XU-BIN	0	0.00%	
Chong Shing Group Limited	Director	WANG,WEN-JIN	0	0.00%	
Ci Fu Technology Holding Limited	Director	LIN,DONG-SHENG	0	0.00%	
CircuTech Australia Pty. Ltd.	Director	Xiaohua Ye	0	0.00%	
CircuTech Enterprises (HK) Limited	Director	HONG,SONG-TAI/HAN,JUN-WEI	0	0.00%	
CircuTech Holdings (Singapore) Pte. Ltd.	Director	CHEN,JING-XUN/QIN,WEI-SHAN/Boe y Thiim Fook/ Lim Pang Yong	0	0.00%	
CircuTech Holdings Alliances (Netherlands) B. V.	Director	Michael Cheng/CHEN,JING-XUN	0	0.00%	
CircuTech Inc.	Director	QIN,WEI-SHAN/CHEN,JING-XUN	0	0.00%	
CircuTech International Holdings Limited		HONG,SONG-TAI/CAI,BING-HAN/CH EN,JING-XUN/HAN,JUN-WEI/ GAO,ZHAO-YANG/YANG,WEI-XION G/LI,JIE-LING/MIAO,HUA-BEN	0	0.00%	
CircuTech Investment Holdings (BVI) Limited	Director	HONG,SONG-TAI	0	0.00%	
CircuTech Investment Limited	Director	QIN,WEI-SHAN/CHEN,JING-XUN	0	0.00%	

Company	Title	Name or Representative:	Sharehold	
Company		Tume of Representatives	Shares	%
CircuTech Japan K.K.	Director	Michael Ichiang Cheng	0	0.00%
Clear Merits Limited	Director	SHI,GUO-HUA	0	0.00%
Clearer Energy Limited	Director	CHEN,JUN-JI	0	0.00%
Cloud Network Technology (Samoa) Limited	Director	HONG,JIN-SHENG/LI,SHUN-DE/HUA NG,QIN-XIAN	0	0.00%
Cloud Network Technology Kft.	Managing Director	Peter Talos	0	0.00%
Cloud Network Technology Singapore Pte. Ltd.	Director	Persis Lee/HE,RUI-KUN/LI,SHUN-DE	0	0.00%
Cloud Network Technology USA Inc.	Director	Jay Lee/HONG,JIN-SHENG/LU,JUN-RU	0	0.00%
CMM Service Pte. Ltd.	Director	Persis Lee/HONG,SONG-TAI	0	0.00%
CNG Holding Limited	Director	HONG,JIN-SHENG	0	0.00%
CNTouch Inc.	Director	ZHANG,CHUAN-WANG	0	0.00%
Colour Full Limited	Director	PAN,LI-ZHONG	0	0.00%
Commercial Success Enterprises Limited	Director	HUANG,GUO-RONG	0	0.00%
Competition Optical Technology Limited	Director	Sun, Yu-ching	0	0.00%
Competition Team Ireland Limited	Director	Damien Buckley /Kevin K.W. Chen/Bill Campbell	0	0.00%
Competition Team Technologies Limited	Director	HUANG,QIU-LIAN	0	0.00%
Competition Team Technology (India) Private Limited	Director	YAN,JUN-MING/YANG,SHU-HUI	0	0.00%
Competition Team Technology (Vietnam) Company Limited	President and Legal Representative:	OU,REN-HUI	0	0.00%
Competition Team Technology Mexico S.A. de C.V.	Legal Representative:	Jose Mauro Eudor Ibarra Montoya	0	0.00%
Competition Team Technology USA Inc.	Director	LI,YU-ZHANG	0	0.00%
COMPETITION TEAM TRADING (INDIA) LLP	Director	Uday Chandra Yemmanuru/Kolluri Venkata krishna mohan	0	0.00%
Creative Group Limited	Director	HUANG,QIU-LIAN/YIN,XIAN-JUN	0	0.00%
Crystal Entertainment Limited	Director	YAO,SHU-HUA	0	0.00%
Cybernet Venture Capital Corporation	Director	GONG,WEN-LIN	0	0.00%
Cybertan Technology Corp.	Director	YOU,ZHE-HONG	0	0.00%
Dominant Elite Holdings Limited	Director	Sun, Yu-ching	0	0.00%
Dudoo Ltd.	Director	SUN,HAN-YI/YANG,SHENG-FAN/YA N,JIA-LIN/LI,GUANG-YAO/ZHENG,R ONG-HUI	0	0.00%
Eastern Leap Holdings Limited	Director	LIN,ZHEN-FU	0	0.00%
Eastern Source Investments Limited	Director	LIN,ZHEN-FU	0	0.00%
Eastern Tiger Holdings Limited	Director	HUANG,QIU-LIAN	0	0.00%
Easywell Investment Limited	Director	ZHUANG,YUAN-ZHENG	0	0.00%
EBO International Inc.	Director	LI,YU-LONG	0	0.00%
eCMM Services Inc.	Director	CHEN,JING-XUN/Pei-Chih Shih	0	0.00%
eCMMS Canada, Inc.	Director	Persis Lee /ZHENG,SHI-PING	0	0.00%
eCMMS Precision Singapore Pte. Ltd.	Director	Persis Lee /ZHENG,SHI-PING	0	0.00%
eCMMS S.A. de C.V.	Legal Representative:	ZHANG,WEN-NI/LU,JUN-RU/Lauro Campos Daniell	0	0.00%
Eco Clean Technology Inc.	Director	HONG,RONG-CONG	0	0.00%
EFEIHU (HONGKONG) LIMITED	Director	Sun, Yu-ching	0	0.00%
EFEIHU HOLDINGS LIMITED	Director	CHEN,JIA-HUI	0	0.00%
Effective Pro Holdings Limited	Director	YANG,QIU-JIN	0	0.00%
Elegant Enterprises Limited	Director	HUANG,QIU-LIAN	0	0.00%
Eliteday Enterprises Limited	Director	PAN,LI-ZHONG	0	0.00%
Empower SCM Limited	Director	CHEN,JUN	0	0.00%

Company	Title	Name or Representative:	Sharehold	
		<u> </u>	Shares	%
ENHANCE EARN INT'L LTD.	Director	YE,GUANG-ZHAO	0	0.00%
Enormous Technology Inc.	Director	Joe Lam	0	0.00%
Ensky Technology Pte. Ltd.	Director	Persis Lee/MA,YU-JUAN	0	0.00%
Enterway, Inc.	Director	HUANG,QIU-LIAN	0	0.00%
E-Solution Enterprises Limited	Director	CHEN,LIAN	0	0.00%
Ever Lucky Industrial Limited	Director	ZHAN,WEN-REN	0	0.00%
Everfame Technologies Limited	Director	LIN,ZHEN-FU	0	0.00%
Excel Loyal International Limited	Director	XIONG,NAI-BIN	0	0.00%
Excel True Holdings Limited	Director	LIN,ZHEN-FU	0	0.00%
Excel Victory Limited	Director	HONG,SONG-TAI	0	0.00%
Execustar International Limited	Director	CHI,YU-YANG	0	0.00%
Expressive Profits Incorporated	Director	JIAN,YI-BIN	0	0.00%
Extra High Enterprises Limited	Director	ZHANG,PEI-DE	0	0.00%
Extra Right Enterprises Limited	Director	PAN,LI-ZHONG	0	0.00%
Fabrigene Limited	Director	Wu, Liang-hsiang	0	0.00%
Fair Pacific Holdings Limited	Director	HUANG,QIU-LIAN	0	0.00%
Falcon Precision Trading Limited	Director	Yang, Ching-kuang	0	0.00%
Falcon Precision Trading Pte. Ltd.	Director	Persis Lee/Yang, Ching-kuang	0	0.00%
Famous Rise International Limited	Director	Sun, Yu-ching	0	0.00%
Fast Victor Limited	Director	ZHOU,ZHAO-HENG	0	0.00%
FE CAPITAL MANAGEMENT CORPORATION	Director	HU,GUO-HUI	0	0.00%
FE Graham LLC	Director	Jay Lee	0	0.00%
FE Haymarket LLC	Director	Jay Lee	0	0.00%
FE HOLDINGS USA, INC.	Director	SONG,RUI-YAO	0	0.00%
FE Lake Street LLC	Director	Jay Lee	0	0.00%
FE One Main LLC	Director	Jay Lee	0	0.00%
FE One West Main Madison LLC	Director	Jay Lee	0	0.00%
FE Watermark LLC	Director	Jay Lee	0	0.00%
Fenix Industria de Eletronicos Ltda.	Director	ZHENG,RONG-HUANG/SUN,SHAO-H UI/PEI-CHIH SHIH	0	0.00%
Fentonbury Corporation	Director	HUANG,QIU-LIAN	0	0.00%
FEWI Development Corporation	Director	Jay Lee	0	0.00%
FG Innovation Company Limited	Director	LIU,DENG-RONG/ZHOU,JIAN-MING/ HE,GUO-LIANG	0	0.00%
FIH (Hong Kong) Limited	Director	PAN,LI-ZHONG	0	0.00%
FIH Do Brasil Indústria e Comércio de Eletrônicos Ltda.	Administrator	Chung Wu Pan	0	0.00%
FIH Europe Limited Liability Company	Managing director	Peter Talos	0	0.00%
FIH India Developer Private Limited	Director	YANG YA YUN/Yi Su Mao	0	0.00%
FIH India Private Limited	Director	YANG YA YUN/Hsiung Ni Chia	0	0.00%
FIH Mexico Industry S.A. de C.V.	Legal Representative:	PAUL SHIUNG/Sandra Velazquez/ Alejandro Aguirre Mendoza	0	0.00%
FIH Mobile Limited	Director	CHI,YU-YANG/MENG,XIAO-YI/LIU,S HAO-JI/GUO,WEN-YI/ Daniel J. Mehan/TAO,YUN-ZHI	0	0.00%
FIH Reynosa S.A. de C.V.	Administrator	HONG,JIN-SHENG	0	0.00%
FIH Singapore Trading Pte. Ltd.	Director	Persis Lee/Chao Hsu-Ping/XU,CHUN-JIAN	0	0.00%
FII USA Inc	Director	FU,FU-MING	0	0.00%
Fine Mechanical Co., Ltd.	Director	WU,JIAN-HE	0	0.00%

G	T'a.	N D	Shareholdi Shares  0  0  0  0  0  0  0  0  0  0  0  0  0	ing
Company	Title	Name or Representative:	Shares	%
Fine Tech Corporation		Koichi Nakagawa/Takeo Nakagawa/HONG,ZHI-QIAN/ LIN,ZHONG-ZHENG /ZHOU,ZONG-KAI	0	0.00%
First Honest Enterprises Limited	Director	PAN,LI-ZHONG	0	0.00%
First Special Material Holding Limited	Director	LIN,ZHI-BEN	0	0.00%
FIT Electronics, Inc.	Director	Chester J. Pipkin/WU,LI-QUN	0	0.00%
FIT Optoelectrónica de México S. de R.L. de C.V.	Director	Pedro Llamas	0	0.00%
FITA Energy Solutions a.s.	Director	STANISLAV CINGROS	0	0.00%
Flying Tiger Holdings Co., Ltd.	Director	WU,JIAN-HE	0	0.00%
Focus PC Enterprises Limited	Director	HUO,WEI-XING	0	0.00%
Fortunate Luck Limited	Director	PAN,LI-ZHONG	0	0.00%
FORTUNEBAY TECHNOLOGY PTE. LTD.	Director	Persis Lee/ZHONG,QIU-XIONG/LIU,JIN-XUN /CHEN,WEI-MING	0	0.00%
Foxconn (Far East) Holdings Limited	Director	HUANG,QIU-LIAN	0	0.00%
Foxconn (Far East) Limited(Cayman)	Director	HUANG,QIU-LIAN/HUANG,DE-CAI	0	0.00%
Foxconn (Far East) Limited(HK)	Director	HUANG,QIU-LIAN/HUANG,DE-CAI	0	0.00%
Foxconn (Malaysia) Sdn. Bhd.	Director	Persis Lee /HUANG,QIU-LIAN/LI,QIU-GUI	0	0.00%
Foxconn 4 Tech s.r.o	Director	James Darroch/Allan Bowie Keown	0	0.00%
Foxconn Assembly Holding Corporation	Director	HUANG,QIU-LIAN	0	0.00%
Foxconn Assembly LLC	Director	Stanley Chu	0	0.00%
Foxconn Asset Mamagement LLC.	Manager	WU,ZHENG-GAO	0	0.00%
Foxconn Assets Management Limited	Director	HUANG,QIU-LIAN	0	0.00%
Foxconn Australia Ptv Ltd	Director	Persis Lee/HONG,SONG-TAI/HE,SHUI-PING	0	0.00%
Foxconn Baja California S.A. de C.V.	Director/Director/Direct or/Director/Director/Dire ctor/Legal Representative:	LIN,ZHONG-ZHENG /Barry Ferguson/Edgardo Gustavo Blanchet E.de Rivera/ Manuel Horacio Silva Verdugo/ YAN,JUN-MING/PENG,YI-LONG/Jose Mauro Eudor Ibarra Montoya	0	0.00%
Foxconn Brasil Industria e Comercio Ltda.	Director	Joseph You/PEI-CHIH SHIH/ SUN,SHAO-HUI/ZHENG,RONG-HUA NG	0	0.00%
FOXCONN BRASIL TECNOLOGIA LTDA.	Administrator	SUN,SHAO-HUI/ZHENG,RONG-HUA NG	0	0.00%
Foxconn Capital Limited	Director	HUANG,DE-CAI	0	0.00%
Foxconn Corporation	Director	Ching-Hui Hsu	0	0.00%
Foxconn CZ s.r.o.	Director	Allan Bowie Keown/Alan McIntyre	0	0.00%
Foxconn Digital Manufacturing Solutions, S.A. de C.V.	Administrator/Legal Representative:	ZHANG,WEN-NI/Gustavo Robles	0	0.00%
Foxconn DRC s.r.o	Director	Alan McIntyre/James Darroch/Allan Bowie Keown	0	0.00%
Foxconn Electronics, Inc.	Director	Joseph Chung/Carol Sun/Ethan Lee	0	0.00%
Foxconn eMS, Inc.	Director	KIRK FLISCHHAUER	0	0.00%
Foxconn Energy Holdings Limited	Director	LI,YU-LONG	0	0.00%
Foxconn Europe Digital Solutions s.r.o.	Director	Alan Macintyre/Allan Bowie Keown	0	0.00%
Foxconn European Manufacturing Services s.r.o.	Director	James Darroch/CHEN,JING-XUN/ Bill Campbell	0	0.00%
Foxconn Holding Limited	Director	HUANG,QIU-LIAN	0	0.00%
Foxconn Holdings B.V.	Director	Fortis Intertrust (Netherland) B.V./ HONG,SONG-TAI	0	0.00%
Foxconn Hon Hai Technology India Mega Development Private Limited	Director	ZHOU,ZHAO-HENG/YANG,SHU-HUI	0	0.00%

Company	Title	Name or Representative:	Sharehold	ing
Сопрану	Title	Ivame of Representative.	Shares	%
Foxconn Image & Printing Product Pte. Ltd.	Director	Persis Lee/HONG,SONG-TAI/ZHAN,XU-MA O	0	0.00%
Foxconn Industrial Internet (Japan) Co,.Ltd.	Representative: Director /Director /Director /Director /Director /Supervisor	LIU,QING/LI,JUN-QI/WANG,SHU-HU A/CUN,SHANG-DENG/ Go Sasanuma/DU,MO-XI	0	0.00%
Foxconn Interconnect Technology Japan Co., Ltd.	Representative: Director /Director /Supervisor	ZHANG,SHUN-ZHI/YAN,JIAN-KUN/T oshiaki Takayama	0	0.00%
	Director	LU,SONG-QING	219,220,000	3.18%
	Director	LU,BO-QING	21,512,000	0.31%
	Director	PIPKIN Chester John	1,790,000	0.03%
Foxconn Interconnect Technology Limited	Director	TRAINOR-DEGIROLAMO Sheldo	0	0.00%
-	Director	DENG,GUI-ZHANG	0	0.00%
	Director	CURWEN Peter D	0	0.00%
	Director	CHEN,YONG-YUAN	0	0.00%
Foxconn Interconnect Technology Singapore Pte. Ltd.	Director	Persis Lee/Yang, Tsung-han	0	0.00%
Foxconn International Investment Corporation	Director	HUANG,QIU-LIAN	0	0.00%
Foxconn Japan Co., Limited	Representative: Director /Representative: Director /Director /Director /Supervisor	Chikako Ishida/XIAO,TE-LI/Sun, Yu-ching/YE,YUAN-ZHONG/LAN, YUAN- WEN	0	0.00%
Foxconn Korea Limited	Director	LIN,CHENG-HONG/LI,XING-GEN	0	0.00%
Foxconn OE Technologies Inc.	Director	Pipkin Chester John	0	0.00%
Foxconn OE Technologies Singapore Pte. Ltd.	Director	Persis Lee	0	0.00%
Foxconn Poland Sp. z o.o	Director	YAN,HAN-MIN	0	0.00%
Foxconn Precision Imaging Pte Ltd	Director	Persis Lee/AI,XU-PING/LIN,ZHONG-ZHENG	0	0.00%
Foxconn Precision International Limited	Director	XU,XING-REN/ /LIU,JUN-JIE/CHENG,FANG-YI/CHEN ,YI-FAN	0	0.00%
Foxconn Rus, LLC	Director	HONG,SONG-TAI/Jan Antonin	0	0.00%
Foxconn SA B.V.	Director	Mextrust B.V./ HONG,SONG-TAI	0	0.00%
Foxconn Singapore Pte Ltd	Director	Persis Lee/HUANG,QIU-LIAN/ZHOU,ZONG- KAI	0	0.00%
Foxconn Slovakia, spol. s r.o.	Managing Director	Peter Hrčka	0	0.00%
Foxconn Technology (India) Private Limited	Director	YANG,SHU-HUI/HONG,JIN-SHENG/LI ,XUAN-XIAN	0	0.00%
Foxconn Technology CZ s.r.o.	Director	Alan McIntyre/Allan Bowie Keown	0	0.00%
Foxconn Technology India Development Private Limited	Director	Uday Chandra Yemmanuru/YANG,SHU-HUI	0	0.00%
Foxconn Technology Malaysia Sdn. Bhd.	Director	CHEN,FENG-FENG/ZHAN,XU-MAO	0	0.00%
Foxconn TR Teknoloji San. Ltd. Şti.	Director	Jan Antonin	0	0.00%
Foxconn Ventures Holdco	Director	Persis Lee/Alex Clavel/Ho, Kuo-Liang	0	0.00%
Foxconn Ventures II Pte. Ltd.	Director	Persis Lee/Alex Bernard Clavel/ Ho, Kuo-Liang	0	0.00%
Foxconn Ventures Pte. Ltd.	Director	Persis Lee/Alex Bernard Clavel/ Ho, Kuo-Liang	0	0.00%
Foxconn MOEBG Industria de Eletronicos Ltda	Administrator	PAN,ZHONG-WU	0	0.00%
Foxconn/HonHai Logistics Califonia LLC	Manager	Joe Lam	0	0.00%
Foxconn/HonHai Logistics Texas LLC	Director	Teck Chia	0	0.00%

C	T:41.	Name of Demographsting	Sharehold	ing
Company	Title	Name or Representative:	Shares	%
FOXIA INC.	Director	YANG,SHENG-FAN	0	0.00%
Foxteq (UK) Limited	Director	Ralph Gillespie/Qian Sun	0	0.00%
Foxteq Holdings Inc.	Director	HUANG,QIU-LIAN/HUANG,DE-CAI	0	0.00%
Foxteq Integration Inc.	Director	HUANG,QIU-LIAN/HUANG,DE-CAI	0	0.00%
	Administrator/Legal	Francisco Uranga Thomas	0	
Foxteq Mexico Developer S.A. de C.V.	Representative:	(Pancho)/ZHANG,WEN-NI	0	0.00%
Foxteq Services India Private Limited	Director	YANG,XUE-LING/DENG,GUAN-CHE NG/CHEN,JING-XUN/CHEN,JUN-CHE NG	0	0.00%
Foxteq Services Japan Corporation	Representative: Director /Director /Director /Supervisor	CHEN,YAN-CHENG/LI,WAN-XIAN/Y U,ZHONG-XUN/QIN,WEI-SHAN	0	0.00%
Fu Hong Enterprises Limited	Director	ZHAN,WEN-REN	0	0.00%
Fu Jin Ji Co., Ltd.	Director	TU,JIAN-HUI	0	0.00%
FU JIN JI NETWORK SCIENCE TECHNOLOGY (VIETNAM) COMPANY LIMITED	President and Legal Representative:	CHEN,ZHEN-YU	0	0.00%
FU LIAN NET (VIETNAM) COMPANY LIMITED	President and Legal Representative:	ZHUANG,ZI-YI	0	0.00%
Fu Lian Net International (Hong Kong) Limited	Director	XIONG,SHI-LI	0	0.00%
Fu Lian Net International Ecommerce Limited	Director	XIONG,SHI-LI	0	0.00%
FUCHUAN CO., LTD.	President and Legal Representative:	LIN,SHI-CHANG	0	0.00%
FUGIANG CO., LTD	President and Legal Representative:	LIN,SHI-CHANG	0	0.00%
FUHONG Precision Component (Bac	President and Legal	ZHUO,XIAN-HONG	0	0.00%
Giang) Limited Full Bonus International Limited	Representative:	·	0	0.000/
Fullertain Information Technologies Limited	Director	HONG,SONG-TAI ZHOU,XIAN-YING	0	0.00%
FUNING Precision Component Co., LTD.	President and Legal Representative:	ZHUO,XIAN-HONG	0	0.00%
Fushan Technology (Vietnam) Limited Liability Company	President and Legal Representative:	ZHUO,XIAN-HONG	0	0.00%
FUSING International Inc.	Director	LIN,ZHI-HAO	0	0.00%
FUSING International Inc. Pte. Ltd.	Director	Persis Lee /ZHANG,SHU-LI/HONG,ZHI-QIAN	0	0.00%
Fuyu Precision Component Co.,Ltd.	President and Legal Representative:	ZHUANG,ZI-YI	0	0.00%
Gain Legend Investment Limited	Director	HUANG,QIU-LIAN	0	0.00%
GENCONN BIOTECH UK LIMITED	Director	Christopher Brown/YI-WEI CHANG/KUO-CHIN LIAO	0	0.00%
Genuine Giant Limited	Director	PAN,LI-ZHONG	0	0.00%
Giant Wealth Holdings Limited	Director	HUANG,QIU-LIAN	0	0.00%
Global Delivery Service Holdings Limited	Director	QIN,WEI-SHAN	0	0.00%
GLOBAL SERVICES SOLUTIONS s.r.o.	Director	Bill Campbell/HONG,SONG-TAI	0	0.00%
Glorious Moon International Limited	Director	CHEN,PIN-YI	0	0.00%
Glorious Prospect Enterprises Limited	Director	HUANG,QIU-LIAN	0	0.00%
Glory Star Investments Limited	Director	HONG,JIN-SHENG	0	0.00%
Gold Charm Limited	Director	ZHOU,YAN-PENG	0	0.00%
Golden Harvest Management Limited	Director	HUANG,QIU-LIAN	0	0.00%
Golden Tiger Precision Inc.	Director	DU,MO-XI	0	0.00%
Granco Industrial Limited	Director	PAN,LI-ZHONG	0	0.00%

Company	Title	Name or Representative:	Shareholdi	
		_	Shares	%
Grand Champion Trading Limited	Director	ZHANG,PEI-DE	0	0.00%
Grand Decade Holdings Limited	Director	CHEN,WU-GUANG	0	0.00%
Grand Deluxe Limited	Director	HUANG,QIU-LIAN	0	0.00%
Grand Occasion International Limited	Director	Li, Shu-ching	0	0.00%
Great Promote Limited	Director	PAN,LI-ZHONG	0	0.00%
Great Sign Investments Limited	Director	PAN,LI-ZHONG	0	0.00%
Hampden Investments Limited	Director	GONG,WEN-LIN	0	0.00%
HCC Teletron (HK) Technology Co., Limited	Director	YAN,HUI-MING	0	0.00%
HCM International Company	Director	HUANG,DE-CAI	0	0.00%
HCS Audio Technology Limited	Director	HONG,SONG-TAI	0	0.00%
Healthconn Corp.	Director	Wu, Liang-hsiang	0	0.00%
Healthconn Limited	Director	Wu, Liang-hsiang	0	0.00%
Healthconn US Corp.	Director	Wu, Liang-hsiang	0	0.00%
Healthvegie Holding Pte. Ltd.	Director	Persis Lee/BAI,PEI-YU	0	0.00%
Healthy Time Group Limited	Director	HONG,JIN-SHENG	0	0.00%
Heroic Legend Enterprises Limited	Director	HUANG,QIU-LIAN	0	0.00%
High Command Holdings Limited	Director	HUANG,QIU-LIAN	0	0.00%
High Precision Holdings Limited	Director	ZHOU,ZONG-KAI	0	0.00%
High Smart Limited	Director	HUANG,QIU-LIAN	0	0.00%
Hightech Electronics Components Inc.	Director	HUANG,QIU-LIAN	0	0.00%
Hinco Holdings Limited	Director	ZHANG,JIAN-REN	0	0.00%
Hong Fu Chang Holdings Co., Limited	Director	LIN,SHI-CHANG	0	0.00%
Hong Jin Chang Holdings Co., Limited	Director	LIN,SHI-CHANG	0	0.00%
Hong Kong Ennopower Information	Director	LIN,SIII-CHANG	O	0.0076
Technology Co., Limited	Director	ZHOU,HONG-ZHI	0	0.00%
HONG YANG HOLDING LTD	Director	HUANG,REN-QI	0	0.00%
Hong Yang Intelligent Technology CO., LTD.	Director	Yang, Tsung-han/YANG,GUANG-LUN/HUAN G,REN-QI	0	0.00%
Hoxton Limited	Director	HUANG,QIU-LIAN	0	0.00%
ICI Cayman Limited	Director	GUO,WEN-YI	0	0.00%
Icreate Investments Limited	Director	HUANG,QIU-LIAN/YIN,XIAN-JUN	0	0.00%
ICSA, Inc.	Director	LI,SHUN-DE	0	0.00%
iFP Green Technology (Netherlands) B.V.	Director	LIN,TAO	0	0.00%
iFP Green Technology (US) Inc.	Director	LIN,TAO	0	0.00%
iFP Green Technology Limited	Director	HU,GUO-HUI/ZHAN,MING-SHENG	0	0.00%
iFP Green Technology Pte. Ltd.	Director	LIN,TAO/Lee, Wei Ying	0	0.00%
Immense Talent Limited	Director	PAN,LI-ZHONG	0	0.00%
InFocus Consumer International Pte.	Director	Persis Lee/XU,CHUN-JIAN	0	0.00%
Limited Ingrasys (Singapore) Pte. Ltd.	Director	/PAN,LI-ZHONG Persis Lee/DING,ZHAO-BANG	0	0.00%
ingrasys (Singapore) Fte. Ltd.	Director	XIE,MING-ZHI/WU,YANG-CHENG	0	0.00%
Ingrasys Technology Korea, Inc.	Director	/LU,JUN-RU	0	0.00%
Ingrasys Technology USA Inc.	Director	Ed Wu	0	0.00%
Innocom Electronics India Private Limited	Director	Rahul Kumar Chauhan/Huiqian Wang/Huang Yu Ching	0	0.00%
Innomaxx Pte. Limited	Director	Persis Lee/Liu Lu	0	0.00%
INNOVATIVE MEDIA LIMITED	Director	HONG,SONG-TAI/YU,ZHONG-XUN/C HEN,JING-XUN	0	0.00%
In-Output Precision Industrial Limited	Director	HUANG,QIU-LIAN	0	0.00%
IPL International Limited	Director	XU,XING-REN//LIU,JUN-JIE/CHENG, FANG-YI/CHEN,YI-FAN	0	0.00%

Company	Title	Name or Representative:	Sharehold	
		-	Shares	%
Ji Zhi International Holdings Co., Ltd.	Director	WU,JIAN-HE	0	0.00%
Jin Ji Full Internet Of Things Security Data Co., Ltd.	Director	DU,MO-XI	0	0.00%
Jin Ji Full Precision Co., Ltd.	Director	ZHI,JI-LU	0	0.00%
Jin Ji Full Precision Machinery Co., Ltd.	Director	ZHI,JI-LU	0	0.00%
Jin Ji Tiger Investment Holding Co., Ltd.	Director	ZENG,ZHI-KUAN	0	0.00%
JIZHUN PRECISION (H.K.) LIMITED	Director	LI,JUN-QI	0	0.00%
Joy Even Holdings Limited	Director	GONG,WEN-LIN	0	0.00%
Jumbo Rise Management Limited	Director	CHEN,PIN-YI	0	0.00%
Jusda (Hong Kong) Holdings Limited	Director	YANG,QIU-JIN	0	0.00%
JUSDA (SINGAPORE) PTE. LTD.	Director	Persis Lee/YANG,QIU-JIN/CHEN,JUN	0	0.00%
Jusda Europe s.r.o.	Director	Petr Skoda/YANG,QIU-JIN	0	0.00%
Jusda India Supply Chain Management Private Limited	Director	YANG,QIU-JIN/CHEN,SHI-JIE/Saurabh Goyal	0	0.00%
Jusda International Holdings Limited	Director	YANG,QIU-JIN	0	0.00%
Jusda International Limited	Director	YANG,QIU-JIN/WANG,JIAN-HONG	0	0.00%
Jusda International Supply Chain Management (Vietnam) Company Limited	President and Legal Representative:	YANG,QIU-JIN	0	0.00%
Jusda NL, B.V.	Director	Petr Skoda/Famouskey Europe B.V.	0	0.00%
JUSDA SOUTH AFRICA SUPPLY CHAIN MANAGEMENT	Director	YANG,QIU-JIN	0	0.00%
JUSDA SUPPLY CHAIN MANAGEMENT CORPORATION	Director	Jack Chang	0	0.00%
JUSDA SUPPLY CHAIN MANAGEMENT MEXICO S. DE R.L. DE C.V.	Managing Director	YANG,QIU-JIN	0	0.00%
KCT Engineering Co., Ltd.	President and Legal Representative:	LIN,SHI-CHANG	0	0.00%
Key Master Investments Limited	Director	PAN,LI-ZHONG	0	0.00%
Kick2real Holdings Corporation Ltd.	Director	LU,MING-XUAN	0	0.00%
Lacamas Life Sciences, Inc.	Director	Mu-Jen Chiang/Mototaka Tanetani	0	0.00%
Leap Charm Limited	Director	PAN,LI-ZHONG	0	0.00%
LEAPSY INTERNATIONAL LTD	Director	XU,XING-REN/CHEN,YI-FAN	0	0.00%
LIKOM DE MEXICO S.A DE C.V.	Legal Representative:	Roberto Gomez Gonzalez/Manuel Alejo Montoya Montoya	0	0.00%
Linker, Foerster & Partners Company Ltd	Director	ZHOU,YAN-PENG	0	0.00%
Linksys Cayman, LLC	Director	Li-Chun Wu	0	0.00%
Linksys HK Limited	Director	Chester John Pipkin/Dr. Thomas Triggs	0	0.00%
Linksys Holdings, Inc.	Director	Li-Chun Wu/Christopher Lu/Pipkin Chester John	0	0.00%
Linksys PTE LTD	Director	Pipkin Chester John/Young Chee Foong/Singh Jasjit Jay/Tan Hong Siang Alison Andrea	0	0.00%
Linksys UK Limited	Director	Chester John Pipkin/Dr. Thomas Triggs	0	0.00%
Linksys USA, Inc.	Director	Li-Chun Wu	0	0.00%
Lockfast Finance Limited	Director	HUANG,QIU-LIAN	0	0.00%
Long Ample Limited	Director	PAN,LI-ZHONG	0	0.00%
Luckfine Limited	Director	PAN,LI-ZHONG	0	0.00%
Lucky Court Group Limited	Director	HUANG,QIU-LIAN	0	0.00%
Lyell International Limited	Director	HUANG,QIU-LIAN	0	0.00%
Margini Holdings Limited	Director	HUANG,QIU-LIAN	0	0.00%
Maxwell Holdings Limited	Director	HONG,JIN-SHENG	0	0.00%
Mega Star Investments Limited	Director	LIN,SHI-CHANG	0	0.00%

G	m. a	N. D. C.	Sharehold	ling
Company	Title	Name or Representative:	Shares	%
Mega Well Limited	Director	LI,XUAN-XIAN	0	0.00%
Metro Victory Limited	Director	LIN,DONG-SHENG	0	0.00%
Mexus Solutions Inc.	Director	WU,ZHENG-GAO	0	0.00%
Mobile Drive Holdings Limited	Director	PAN,LI-ZHONG	0	0.00%
MYDAY VIETNAM COMPANY LIMITED	President and Legal Representative:	ZHAO,HAO-YONG	0	0.00%
New Beyond Maximum Industrial Limited	Director	Yang, Tsung-han	0	0.00%
New Cypress Industries Limited	Director	HUANG,QIU-LIAN	0	0.00%
New Hero Enterprises Limited	Director	CHEN,PIN-YI	0	0.00%
New Merry Investments Limited	Director	LIN,ZHANG-DE	0	0.00%
New Wealth Industrial Limited	Director	XIANG,XU-HONG	0	0.00%
New Wing Interconnect Technology (Bac Giang) Co., Limited	President and Legal Representative:	LU,ZHONG-FANG	0	0.00%
NJI Development LLC	Director	Jay Lee	0	0.00%
Norwich Limited	Director	LIU,CAN-HUI	0	0.00%
Novel Set Limited	Director	PAN,LI-ZHONG	0	0.00%
NSG Technology Inc.	Director	Ted Dubbs/Peter Pong/Simon Taw	0	0.00%
NWE Technology,Inc.	Director	Peter Pong	0	0.00%
NWEA LLC	Director	Peter Pong	0	0.00%
NxAI Technology Corporation	Director	LIU, JIN-XUN	0	0.00%
Operate Technology Limited	Director	ZHOU,ZONG-KAI	0	0.00%
Oriental Dragon Holdings Limited	Director	HUANG,QIU-LIAN	0	0.00%
Outstanding Growth Technology Limited	Director	YOU,ZHE-HONG	0	0.00%
Pacific Wealth Consultants Limited	Director	HUANG,QIU-LIAN	0	0.00%
PCE Paragon Solutions (Mexico) S.A de C.V.	Administrator/Legal Representative:/Legal Representative:/Legal Representative:	LI,SHUN-DE/Octavio Raul Parga Jiménez/ Héctor Ochoa Méndez/ZHANG,WEN-NI	0	0.00%
PCE Paragon Solutions (USA) Inc.	Director	TaiYu Chou	0	0.00%
PCE Paragon Solutions Kft.	Managing Director	Shao-Lin Miao/Allen Niu/Peter Talos	0	0.00%
PCE Technology de Juárez S.A. de C.V.	Administrator	GAO,ZHAO-YANG	0	0.00%
PCE Technology Inc.	Director	Winnie Tu	0	0.00%
Pioneer Champion Limited	Director	PAN,LI-ZHONG	0	0.00%
POLIGHT HOLDING LIMITED	Director	ZHOU,XIAN-YING	0	0.00%
Power Chain Investments Limited	Director	LI,REN-JIE	0	0.00%
Power Filled Limited	Director	PAN,LI-ZHONG	0	0.00%
Power-All Networks Limited	Director	Steve L.W.Hui	0	0.00%
Precision Technology Investments Pte Ltd	Director	Persis Lee /HUANG,QIU-LIAN/ZHOU,ZONG-KAI	0	0.00%
Premier Image Technology (H.K.) Limited	Director	CHEN,PIN-YI	0	0.00%
Prime Rich Holdings Limited	Director	HUANG,QIU-LIAN	0	0.00%
Profit Excel Group Limited	Director	ZHANG,JING-YU	0	0.00%
Profit New Limited	Director	FU,FU-MING	0	0.00%
Proper Charm Limited	Director	PAN,LI-ZHONG	0	0.00%
Prospect Right Limited	Director	XIONG,NAI-BIN	0	0.00%
PT SHARP JUSDA LOGISTICS INDONESIA	Director	CHEN,SHI-JIE/MU,YA-NAN	0	0.00%
Q-Edge Corporation	Director	HUANG,HUI-MEI	0	0.00%
Qhub Logistics Corporation	Director	HUANG,HUI-MEI	0	0.00%
Radiant Blossom Limited	Director	XIONG,BING-ZHENG	0	0.00%
Retrofit One Limited Partnership	Director	LI,PEI-ZHEN	0	0.00%

Sea	Commons	Title	Name or Danuscontatives	Sharehold	ing
Limited	Company	Title	Name of Representative.	Shares	%
Rich Parick Enddings Limited   Director   GONG WEN-LIN   0 0.00%		Director	HUANG,DE-CAI	0	0.00%
Right On Time Limited	Rich Excel International Limited	Director	HONG,JIN-SHENG	0	0.00%
Rise Soon Investments Limited         Director         HUANGQUU-LIAN         0         0.00%           Rebist Holding Co., Limited         Director         LUIJIAN-LIANGYANG,SHU-HUI         0         0.00%           Robust Holding Co., Limited         Director         CIUJIAN-LIANGYANG,SHU-HUI         0         0.00%           Robust Sino Ventures Limited         Director         ZHAN, WEN-REW/Intertrust (UK)         0         0.00%           Rosy Ace Limited         Director         PANLI-ZHONG         0         0.00%           Rosy Tank Limited         Director         PANLI-ZHONG         0         0.00%           Rost India Limited         Director         PANLI-ZHONG         0         0.00%           Salef DX Ara.         Director         HUANGQUE-LIAN         0         0.00%           Salef DX Ara.         Director         Alam Melntyre/Burtins Smekal         0         0.00%           Scelefize Consulting Inc.         Director         Alam Melntyre/Burtins Smekal         0         0.00%           Scelefize Consulting Inc.         Director         Alam Melntyre/Burtins Smekal         0         0.00%           Sharp Juska Logistics (Pernancy)         Director         Alam Melntyre/Burtins Smekal         0         0.00%           Sharp Juska Logistics (Pern	Rich Pacific Holdings Limtied	Director	GONG,WEN-LIN	0	0.00%
Rising Stars Mobile India Private Limited   Director   COORG WTN-LIN   O 0.00%   Cook of Coo	Right On Time Limited	Director	HUANG,QIU-LIAN	0	0.00%
Robet Holding Co., Limited	Rise Soon Investments Limited	Director	HUANG,QIU-LIAN	0	0.00%
Robust Sino Ventures Limited	Rising Stars Mobile India Private Limited	Director		0	0.00%
Rocombe Limited	Robot Holding Co., Limited	Director	GONG,WEN-LIN	0	0.00%
	Robust Sino Ventures Limited	Director	XIONG,BING-ZHENG	0	0.00%
Rosy Acc Limited	Rocombe Limited	Director	7 7	0	0.00%
Director   PAN_LLZHONG   0 0.00%	Rosy Ace Limited	Director		0	0.00%
Rontanda International Limited		Director	PAN,LI-ZHONG	0	0.00%
SafeDX s.r.o.   Director   Alan MeIntyre/Martin Smekal   0   0.00%	Rotunda International Limited	Director	HUANG,QIU-LIAN	0	0.00%
Director	S&B Industry, Inc.	Director	XIONG,NAI-BIN	0	0.00%
Director   Scientific-Atlanta de Mexico S. de R. L. de C. V.	SafeDX s.r.o.	Director	Alan McIntyre/Martin Smekal	0	0.00%
C. V.   Legal Representative:   Gomez   Gome	ScienBiziP Consulting Inc.	Director	ZHOU,YAN-PENG/XIE,ZHI-WEI	0	0.00%
Sharp FMSG Life Science Company KY   Director   Liang-Hsiang Wu/Mu-Jen Chiang/ Zhongshan Fujichi Mototaka Tanetani   0 0.00%	Scientific-Atlanta de Mexico S. de R. L. de	Legal Representative:		0	0.00%
Sharp Jusda Logistics (Germany) GmbH   Director   Guenter Berner   0   0.00%		Director	Liang-Hsiang Wu/Mu-Jen Chiang/	0	0.00%
Sharp Jusda Logistics (Germany) GmbH   Director   Guenter Berner   0   0.00%	Sharp Jusda Logistics (France)	Director	Kasai Koya	0	0.00%
SHARP JUSDA LOGISTICS (HONG KONG) CO., LIMITED				0	0.00%
Sharp Jusda Logistics (Netherlands) B.V.   Director   Koya, Kasai/Intertrust (Netherlands) B.V.   0   0.00%   Sharp Jusda Logistics (Philippine) Corp.   Director   CHEN,SHI-JIE/YANG,QIU-JIN   0   0.00%   SHARP JUSDA LOGISTICS   Director   CHEN,SHI-JIE/YANG,QIU-JIN   0   0.00%   Sharp Jusda Logistics Corp.   Representative: Director   Dir	SHARP JUSDA LOGISTICS (HONG	Director	YANG,QIU-JIN	0	
Sharp Jusda Logistics (Philippine) Corp.   Director   CHEN,SHI-JIE/YANG,QIU-JIN   0   0.00%		Director	Kova, Kasai/Intertrust (Netherlands) B.V.	0	0.00%
SHARP JUSDA LOGISTICS (THAILAND) CO., LTD.         Director         CHEN,SHI-JIE/MU,YA-NAN/WU,BO-X UN/YANG,QIU-JIN         0         0.00%           Sharp Jusda Logistics Corp.         Representative: Director /Director /Director /Director         VANG,QIU-JIN/MU,YA-NAN/Yoshihir o Hashimoto/Yoshio Kosaka         0         0.00%           SHARP JUSDA LOGISTICS CORPORATION(US)         Director         Jack Chang/YANG,QIU-JIN/MU,YA-NAN         0         0.00%           Sharp Jusda Logistics Holding (Thailand) Co., Ltd.         Director         YANG,QIU-JIN/MU,YA-NAN         0         0.00%           Sharp Jusda Logistics Operation (Thailand) Co., Ltd.         Director         YANG,QIU-JIN/MU,YA-NAN         0         0.00%           Sharp Jusda Logistics Operation (Thailand) Co., Ltd.         Director         YANG,QIU-JIN/MU,YA-NAN         0         0.00%           Sharp Life Science (EU) Limited         Director         YANG,QIU-JIN/MU,YA-NAN         0         0.00%           ShunSin Technology (Bac Giang, Vietnam) Limited         President and Legal Representative:         FAN,ZHEN-BIAO         0         0.00%           ShunSin Technology (Bac Giang, Vietnam) Limited         Director         XU,WEN-YI         0         0.00%           ShunSin Technology Holdings (Hong Kong) Limited         Director         XU,WEN-YI         1,800,200         1.68%           ShunSin Technology Holdin					
CIHAILAND  CO., LTD.					
Sharp Jusda Logistics Corp.   Representative: Director /Director   Jack Chang/YANG,QIU-JIN/MU,YA-NAN   0 0.00%		Director		0	0.00%
CORPORATION(US) Sharp Jusda Logistics Holding (Thailand) Co., Ltd. Director YANG,QIU-JIN/MU,YA-NAN 0 0.00% SHARP JUSDA LOGISTICS MALAYSIA SDN. BHD. Sharp Jusda Logistics Operation (Thailand) Co., Ltd. Director YANG,QIU-JIN/MU,YA-NAN 0 0.00% SHARP JUSDA LOGISTICS MALAYSIA SDN. BHD. Sharp Jusda Logistics Operation (Thailand) Co., Ltd. Director Shunsin Technology (Bac Giang, Vietnam) Limited Shunsin Technology (Samoa) Corporation Limited Shunsin Technology (Samoa) Corporation Limited Shunsin Technology Holdings (Hong Kong) Limited  Director  Director  Director  XU,WEN-YI  Director  XU,WEN-YI  Director  XU,WEN-YI  Director  XU,WEN-YI  Director  XU,WEN-YI  Director  Director  HE,JIA-HUA  Director  YOU,ZHE-HONG  Director	Sharp Jusda Logistics Corp.	/Director /Director		0	0.00%
Co., Ltd.  Director YANG,QIU-JIN/MU,YA-NAN 0 0.00%  SHARP JUSDA LOGISTICS MALAYSIA SDN. BHD.  Sharp Jusda Logistics Operation (Thailand) Co., Ltd.  Director YANG,QIU-JIN/MU,YA-NAN 0 0.00%  Sharp Life Science (EU) Limited Director YANG,QIU-JIN/MU,YA-NAN 0 0.00%  ShunSin Technology (Bac Giang, Vietnam) Limited President and Legal Representative:  ShunSin Technology (Samoa) Corporation Limited Director XU,WEN-YI 0 0.00%  ShunSin Technology Holdings (Hong Kong) Limited Director XU,WEN-YI 1,800,200 1.68%  Director XU,WEN-YI 1,800,200 1.68%  Director YOU,ZHE-HONG 0 0.00%  ShunSin Technology Holdings Limited Director YOU,ZHE-HONG 0 0.00%  ShunSin Technology Holdings Limited Director QIU,HUANG-QUAN 0 0.00%  ShunSin Technology (Ha Noi, Vietnam) Limited President and Legal Representative:  ShunSin Technology (Ha Noi, Vietnam) Limited FAN,ZHEN-BIAO 0 0.00%		Director		0	0.00%
SHARP JUSDA LOGISTICS MALAYSIA SDN. BHD.DirectorYANG,QIU-JIN/MU,YA-NAN /GUO,JUN/CHEN,JUN00.00%Sharp Jusda Logistics Operation (Thailand) Co., Ltd.DirectorYANG,QIU-JIN/MU,YA-NAN00.00%Sharp Life Science (EU) LimitedDirectorPei-Yi Lien/Mu-Jen Chiang/ Mototaka Tanetani00.00%ShunSin Technology (Bac Giang, Vietnam) LimitedPresident and Legal Representative:FAN,ZHEN-BIAO00.00%ShunSin Technology (Samoa) Corporation LimitedDirectorXU,WEN-YI00.00%ShunSin Technology Holdings (Hong Kong) LimitedDirectorXU,WEN-YI00.00%ShunSin Technology Holdings LimitedDirectorXU,WEN-YI1,800,2001.68%DirectorHE,JIA-HUA00.00%DirectorHE,JIA-HUA00.00%DirectorYOU,ZHE-HONG00.00%DirectorQIU,HUANG-QUAN00.00%DirectorLIN,YING-SHAN00.00%DirectorLIN,YING-SHAN00.00%ShunYun Technology (Ha Noi, Vietnam) LimitedPresident and Legal Representative:FAN,ZHEN-BIAO00.00%	Sharp Jusda Logistics Holding (Thailand) Co., Ltd.	Director	YANG,QIU-JIN/MU,YA-NAN	0	0.00%
Chailand) Co., Ltd.   Director   YANG,QIO-JIN/MU, YA-NAN   0   0.00%		Director		0	0.00%
Sharp Life Science (EU) Limited Director Pei-Yi Lien/Mu-Jen Chiang/ Mototaka Tanetani  Director President and Legal Representative: PAN,ZHEN-BIAO  O 0.00%  ShunSin Technology (Samoa) Corporation Limited  ShunSin Technology Holdings (Hong Kong) Limited  Director  Director  XU,WEN-YI  O 0.00%  XU,WEN-YI  O 0.00%  XU,WEN-YI  Director  XU,WEN-YI  Director  XU,WEN-YI  Director  XU,WEN-YI  Director  XU,WEN-YI  Director  Director  Director  Director  Director  HE,JIA-HUA  Director  YOU,ZHE-HONG  Director  Director  Director  Director  QIU,HUANG-QUAN  Director  Direct		Director	YANG,QIU-JIN/MU,YA-NAN	0	0.00%
Vietnam) Limited         Representative:         FAN,ZHEN-BIAO         0.00%           ShunSin Technology (Samoa) Corporation Limited         Director         XU,WEN-YI         0.00%           ShunSin Technology Holdings (Hong Kong) Limited         Director         XU,WEN-YI         0.00%           A Director         XU,WEN-YI         1,800,200         1.68%           Director         HE,JIA-HUA         0.00%           Director         YOU,ZHE-HONG         0.00%           Director         MOU,ZHONG-XIN         0.00%           Director         QIU,HUANG-QUAN         0.00%           Director         LIN,YING-SHAN         0.00%           Director         Director         DING,HONG-XUN         0.00%           ShunYun Technology (Ha Noi, Vietnam)         President and Legal Representative:         FAN,ZHEN-BIAO         0.00%	Sharp Life Science (EU) Limited	Director	~	0	0.00%
ShunSin Technology (Samoa) Corporation Limited         Director         XU,WEN-YI         0         0.00%           ShunSin Technology Holdings (Hong Kong) Limited         Director         XU,WEN-YI         0         0.00%           Kong) Limited         Director         XU,WEN-YI         1,800,200         1.68%           Director         HE,JIA-HUA         0         0.00%           ShunSin Technology Holdings Limited         Director         YOU,ZHE-HONG         0         0.00%           Director         MOU,ZHONG-XIN         0         0.00%           Director         QIU,HUANG-QUAN         0         0.00%           Director         LIN,YING-SHAN         0         0.00%           ShunYun Technology (Ha Noi, Vietnam)         President and Legal Representative:         FAN,ZHEN-BIAO         0         0.00%		_	FAN,ZHEN-BIAO	0	0.00%
Director   XU,WEN-YI   1,800,200   1.68%	ShunSin Technology (Samoa) Corporation	-	XU,WEN-YI	0	0.00%
Director   XU,WEN-YI   1,800,200   1.68%		Director	XU,WEN-YI	0	0.00%
Director   HE,JIA-HUA   0   0.00%		Director	XU,WEN-YI	1,800,200	1.68%
Director   YOU,ZHE-HONG   0 0.00%		Director		0	
ShunSin Technology Holdings Limited  Director  QIU,HUANG-QUAN  Director  LIN,YING-SHAN  Director  Director  DING,HONG-XUN  ShunYun Technology (Ha Noi, Vietnam) Limited  Director  AOU,ZHONG-XIN  O 0.00%  Director  DING,HONG-XUN  FAN,ZHEN-BIAO  O 0.00%		Director		0	
Director   QIU,HUANG-QUAN   0   0.00%	ShunSin Technology Holdings Limited			0	
Director LIN,YING-SHAN 0 0.00% Director DING,HONG-XUN 0 0.00%  Shun Yun Technology (Ha Noi, Vietnam) Limited President and Legal Representative: FAN,ZHEN-BIAO 0 0.00%				0	
Director DING,HONG-XUN 0 0.00%  ShunYun Technology (Ha Noi, Vietnam) Limited President and Legal Representative: FAN,ZHEN-BIAO 0 0.00%			1 -	0	
ShunYun Technology (Ha Noi, Vietnam) Limited  President and Legal Representative:  FAN,ZHEN-BIAO  0 0.00%			<del>'</del>	0	
		President and Legal			
	ShunYun Technology Holdings Limited	Director	FAN,ZHEN-BIAO	0	0.00%

SiCOM China Limited Director HE,JIA-HAO 0 0 0 SiCOM Europe Limited Director HE,JIA-HAO/MA,ZHI-JIE 0 0 0 Signal Communications Holdings Limited Director HE,JIA-HAO/ZHENG,YI-QIANG 0 0 0 Signal Communications Limited Director HE,JIA-HAO/ZHENG,YI-QIANG 0 0 0 Signal Communications Limited Director HE,JIA-HAO/XIE,ZHENG-XUE 0 0 0 Signal Communications Limited Director LIU,JUN-MU 0 0 0 Signal Signal Communications Limited Director Jay Lee 0 0 0 Signal Signal Communications Limited Director Jay Lee 0 0 0 Signal Signal Communications Limited Director Jay Lee 0 0 0 Signal Signal Communications Limited Director Jay Lee 0 0 0 Signal Signal Communications Limited Director Jay Lee 0 0 0 Signal Signal Limited Director Jay Lee 0 0 0 Signal Board Holdings Pte. Ltd. Director Persis Lee/HONG,SONG-TAI 0 0 0 Smart Board Holdings Pte. Ltd. Director Persis Lee/HONG,SONG-TAI 0 0 0 Smart Technologies (APAC) Inc. Director Matt Sudak/Roula Nasser 0 0 0 SMART Technologies (EMEA) Inc. Director Matt Sudak/Roula Nasser 0 0 0 SMART Technologies (France) SAS Director Nicholas Svensson 0 0 0 SMART Technologies (Germany) GmbH Director Annika Fagerstrom 0 0 0 SMART Technologies (Germany) GmbH Director Christian Schwaiger 0 0 0 SMART Technologies (Seattle) Inc. Director Aaron Fright 0 0 SMART Technologies (Seattle) Inc. Director Nicholas Svensson 0 0 0 SMART Technologies (Seattle) Inc. Director Nicholas Svensson 0 0 0 SMART Technologies (Seattle) Inc. Director Nicholas Svensson 0 0 0 SMART Technologies (Seattle) Inc. Director Nicholas Svensson 0 0 0 SMART Technologies (Seattle) Inc. Director Nicholas Svensson 0 0 0 SMART Technologies (Seattle) Inc. Director Nicholas Svensson 0 0 0 SMART Technologies (Seattle) Inc. Director Nicholas Svensson 0 0 0 SMART Technologies (Seattle) Inc. Director Nicholas Svensson 0 0 0 SMART Technologies (Seattle) Inc. Director Nicholas Svensson 0 0 0 SMART Technologies Inc. Director Nicholas Svensson 0 0 0 SMART Technologies Inc. Director Nicholas Nasser/Nelson Lin 0 0 SMART Technologies Inc. Director Nicholas Nasser/Nel	% .00% .00% .00% .00% .00% .00% .00% .0
SiCOM Europe Limited Director HE,JIA-HAO/MA,ZHI-JIE 0 0 0 0 0 0 0 0 0 0 0 0 0 0 0 0 0 0 0	.00% .00% .00% .00% .00% .00% .00% .00%
Signal Communications Holdings Limited Director HE,JIA-HAO/ZHENG,YI-QIANG 0 0 Signal Communications Limited Director HE,JIA-HAO/XIE,ZHENG-XUE 0 0 0 Simply Smart Limited Director Jay Lee 0 0 0 SID International Wisconsin, Inc. Director Jay Lee 0 0 0 SIL AUSTRALIA PTY LTD Director MAO,ZHEN-WEI/MU,YA-NAN/YANG, QIU-JIN Skilltop Limited Director XU,XIAO-ZHONG 0 0 Smart Board Holdings Pte. Ltd. Director MAT Sudak/Roula Nasser 0 0 0 SMART Technologies (APAC) Inc. Director MAT Sudak/Roula Nasser 0 0 0 SMART Technologies (France) SAS Director MAT Sudak/Roula Nasser 0 0 0 SMART Technologies (GB) Limited Director MART Technologies (GB) Limited Director MART Technologies (Seattle) Inc. Director MART Technologies (Seattle) Inc. Director MART Technologies (Singapore) Private Limited Director Director MAT Sudak/Roula Nasser/Nelson Lin  MART Technologies Inc. Director Matt Sudak/Roula Nasser/Nelson Lin  MART Technologies (Singapore) Director Matt Sudak/Roula Nasser/Nelson Lin  MART Technologies (Singapore) Director Matt Sudak/Roula Nasser/Nelson Lin  MART Technologies India Promotional and Marketing Services Private Limited Director Matt Sudak/Roula Nasser/Nelson Lin  MART Technologies India Promotional and Marketing Services Private Limited Director Matt Sudak/Roula Nasser/Nelson Lin  MART Technologies ULC Director MART Sudak/Roula Nasser/Nelson Lin  MART Technologies ULC Director MART Technologies ULC MART Technologies ULC Director MART Technologies ULC Director MART Technologies ULC Director MART Technologies ULC Directo	.00% .00% .00% .00% .00% .00% .00% .00%
Signal Communications Limited Director HE,JIA-HAO/XIE,ZHENG-XUE 0 0 0 0 0 0 0 0 0 0 0 0 0 0 0 0 0 0 0	.00% .00% .00% .00% .00% .00% .00% .00%
Simply Smart Limited Director LIU,JUN-MU 0 0 0.  SIO International Wisconsin, Inc. Director Jay Lee 0 0 0.  SJL AUSTRALIA PTY LTD Director QUU-JIN MAO,ZHEN-WEI/MU,YA-NAN/YANG, 0 0.  Skilltop Limited Director XU,XIAO-ZHONG 0 0.  Smart Board Holdings Pte. Ltd. Director Persis Lee/HONG,SONG-TAI 0 0.  SMART Technologies (APAC) Inc. Director Matt Sudak/Roula Nasser 0 0.  SMART Technologies (EMEA) Inc. Director Matt Sudak/Roula Nasser 0 0.  SMART Technologies (France) SAS Director Nicholas Svensson 0 0.  SMART Technologies (Germany) GmbH Director Annika Fagerstrom 0 0.  SMART Technologies (Germany) GmbH Director Christian Schwaiger 0 0.  SMART Technologies (Singapore) Private Limited Director Nicholas Svensson 0 0.  SMART Technologies (Singapore) Private Limited Director Nicholas Svensson 0 0.  SMART Technologies (Singapore) Director Nicholas Svensson 0 0.  SMART Technologies (Singapore) Private Limited Director Nicholas Svensson 0 0.  SMART Technologies (Singapore) Private Limited Director Nicholas Svensson 0 0.  SMART Technologies (Director Nicholas Svensson 0 0.  SMART Technologies (Director Nicholas Svensson 0 0.  SMART Technologies (Singapore) Private Limited Director Nicholas Svensson 0 0.  SMART Technologies (Director Nicholas Svensson 0 0.  SMART Technologies (Director Nicholas Svensson 0 0.  SMART Technologies Inc. Director Matt Sudak/Roula Nasser/Nelson Lin 0 0.  SMART Technologies India Promotional and Marketing Services Private Limited Director Nicholas Nasser/Nelson Lin 0 0.  SMART Technologies India Promotional and Marketing Services Private Limited Director Matt Sudak/Roula Nasser/Nelson Lin 0 0.  Smart Top International Limited Director Matt Sudak/Roula Nasser/Nelson Lin 0 0.  Socie Technology (Samoa) Ltd. Director YAN,JIA-LIN 0 0.  Socie Technology (Samoa) Ltd. Director QIN,WEI-SHAN 0 0.	.00% .00% .00% .00% .00% .00% .00% .00%
SIO International Wisconsin, Inc.  Director  SJL AUSTRALIA PTY LTD  Director  Director  SJL AUSTRALIA PTY LTD  Director  Director  SMART Board Holdings Pte. Ltd.  Director  SMART Technologies (APAC) Inc.  Director  Matt Sudak/Roula Nasser  Director  MART Technologies (France) SAS  Director  Matt Sudak/Roula Nasser  Director  MART Technologies (GB) Limited  Director  MART Technologies (Germany) GmbH  Director  MART Technologies (Seattle) Inc.  Director  MART Technologies (Singapore) Private Limited  Director  MART Technologies Croporation  Director  Matt Sudak/Roula Nasser  Director  Matt Sudak/Roula Nasser/Nelson Lin  Director  Matt Sudak/Roul	.00% .00% .00% .00% .00% .00% .00% .00%
SJL AUSTRALIA PTY LTD  Director  Director  MAO,ZHEN-WEI/MU,YA-NAN/YANG, QIU-JIN  Skilltop Limited  Director  SMART Board Holdings Pte. Ltd.  Director  SMART Technologies (APAC) Inc.  SMART Technologies (EMEA) Inc.  SMART Technologies (France) SAS  Director  Matt Sudak/Roula Nasser  O  SMART Technologies (GB) Limited  Director  Matt Sudak/Roula Nasser  O  SMART Technologies (GB) Limited  Director  Matt Sudak/Roula Nasser  O  SMART Technologies (GB) Limited  Director  Matt Sudak/Roula Nasser  O  SMART Technologies (GB) Limited  Director  Christian Schwaiger  O  SMART Technologies (Seattle) Inc.  Director  Matt Sudak/Roula Nasser  O  SMART Technologies (Seattle) Inc.  Director  Matt Sudak/Roula Nasser  O  O  SMART Technologies (Singapore) Private Limited  Director  Director  Matt Sudak/Roula Nasser/Nelson Lin  O  SMART Technologies Corporation  Director  Matt Sudak/Roula Nasser/Nelson Lin  O  SMART Technologies India Promotional and Marketing Services Private Limited  Director  SMART Technologies India Promotional and Marketing Services Private Limited  Director  SMART Technologies ULC  Director  Matt Sudak/Roula Nasser/Nelson Lin  O  SMART Technologies India Promotional and Marketing Services Private Limited  Director  Sharanya Gopalkrishna Ranga/ Ramesh Vaidyanathan  Director  Matt Sudak/Roula Nasser/Nelson Lin  O  Smart Top International Limited  Director  Matt Sudak/Roula Nasser/Nelson Lin  O  Smart Top International Limited  Director  Matt Sudak/Roula Nasser/Nelson Lin  O  Socie Technology (SWI) Ltd.  Director  Matt Sudak/Roula Nasser/Nelson Lin  O  O  Socie Technology (Samoa) Ltd.  Director  Matt Sudak/Roula Nasser/Nelson Lin  O  O  O  Socie Technology (Samoa) Ltd.  Director  Matt Sudak/Roula Nasser/Nelson Lin  O  O  O  O  O  O  O  O  O  O  O  O  O	.00% .00% .00% .00% .00% .00% .00% .00%
Skilltop Limited Director XU,XIAO-ZHONG 0 0.  Smart Board Holdings Pte. Ltd. Director Persis Lee/HONG,SONG-TAI 0 0.  SMART Technologies (APAC) Inc. Director Matt Sudak/Roula Nasser 0 0.  SMART Technologies (EMEA) Inc. Director Matt Sudak/Roula Nasser 0 0.  SMART Technologies (EMEA) Inc. Director Matt Sudak/Roula Nasser 0 0.  SMART Technologies (France) SAS Director Nicholas Svensson 0 0.  SMART Technologies (GB) Limited Director Annika Fagerstrom 0 0.  SMART Technologies (Germany) GmbH Director Christian Schwaiger 0 0.  SMART Technologies (Middle East) FZE Director Aaron Fright 0 0.  SMART Technologies (Seattle) Inc. Director Nicholas Svensson 0 0.  SMART Technologies (Singapore) Private Limited Director Nicholas Svensson 0 0.  SMART Technologies (Singapore) Private Limited Director Matt Sudak/Roula Nasser/Nelson Lin 0 0.  SMART Technologies Inc. Director Matt Sudak/Roula Nasser/Nelson Lin 0 0.  SMART Technologies India Promotional and Marketing Services Private Limited Director Matt Sudak/Roula Nasser/Nelson Lin 0 0.  SMART Technologies ULC Director Matt Sudak/Roula Nasser/Nelson Lin 0 0.  SMART Technologies ULC Director Matt Sudak/Roula Nasser/Nelson Lin 0 0.  SMART Technologies ULC Director Matt Sudak/Roula Nasser/Nelson Lin 0 0.  Smart Top International Limited Director Matt Sudak/Roula Nasser/Nelson Lin 0 0.  Smart Top International Limited Director Matt Sudak/Roula Nasser/Nelson Lin 0 0.  Socie Technology (SWI) Ltd. Director Matt Sudak/Roula Nasser/Nelson Lin 0 0.  Socie Technology (SWI) Ltd. Director Matt Sudak/Roula Nasser/Nelson Lin 0 0.  Socie Technology (Samoa) Ltd. Director MATLAN 0 0 0.  Socie Technology (Samoa) Ltd. Director MANJIA-LIN 0 0 0.  Software & Service Limited Director QIN, WEI-SHAN 0 0 0.	.00% .00% .00% .00% .00% .00% .00%
Smart Board Holdings Pte. Ltd.         Director         Persis Lee/HONG,SONG-TAI         0         0           SMART Technologies (APAC) Inc.         Director         Matt Sudak/Roula Nasser         0         0           SMART Technologies (EMEA) Inc.         Director         Matt Sudak/Roula Nasser         0         0           SMART Technologies (France) SAS         Director         Nicholas Svensson         0         0           SMART Technologies (GB) Limited         Director         Annika Fagerstrom         0         0           SMART Technologies (Germany) GmbH         Director         Christian Schwaiger         0         0           SMART Technologies (Middle East) FZE         Director         Aaron Fright         0         0           SMART Technologies (Seattle) Inc.         Director         Nicholas Svensson         0         0           SMART Technologies (Singapore) Private Limited         Director         Yuen Kai Chu/Soo Eng Lim         0         0           SMART Technologies Corporation         Director         Matt Sudak/Roula Nasser/Nelson Lin         0         0           SMART Technologies Inc.         Director         Chen/Bing Zhao/Matt Sudak/Nelson         0         0           SMART Technologies India Promotional and Marketing Services Private Limited         Director	.00% .00% .00% .00% .00% .00%
SMART Technologies (APAC) Inc.DirectorMatt Sudak/Roula Nasser00SMART Technologies (EMEA) Inc.DirectorMatt Sudak/Roula Nasser00SMART Technologies (France) SASDirectorNicholas Svensson00SMART Technologies (GB) LimitedDirectorAnnika Fagerstrom00SMART Technologies (Germany) GmbHDirectorChristian Schwaiger00SMART Technologies (Middle East) FZEDirectorAaron Fright00SMART Technologies (Seattle) Inc.DirectorNicholas Svensson00SMART Technologies (Singapore) Private LimitedDirectorYuen Kai Chu/Soo Eng Lim00SMART Technologies CorporationDirectorMatt Sudak/Roula Nasser/Nelson Lin00SMART Technologies Inc.DirectorChen/Bing Zhao/Matt Sudak/Nelson00Lin/Carmine CinerariSharanya Gopalkrishna Ranga/ Ramesh Vaidyanathan00SMART Technologies ULCDirectorMatt Sudak/Roula Nasser/Nelson Lin00Smart Top International LimitedDirectorMatt Sudak/Roula Nasser/Nelson Lin00Socle Technology (BVI) Ltd.DirectorYAN,JIA-LIN00Socle Technology (Samoa) Ltd.DirectorYAN,JIA-LIN00Software & Service LimitedDirectorQIN,WEI-SHAN00	.00% .00% .00% .00% .00%
SMART Technologies (EMEA) Inc.       Director       Matt Sudak/Roula Nasser       0       0         SMART Technologies (France) SAS       Director       Nicholas Svensson       0       0         SMART Technologies (GB) Limited       Director       Annika Fagerstrom       0       0         SMART Technologies (Germany) GmbH       Director       Christian Schwaiger       0       0         SMART Technologies (Middle East) FZE       Director       Aaron Fright       0       0         SMART Technologies (Seattle) Inc.       Director       Nicholas Svensson       0       0         SMART Technologies (Singapore) Private Limited       Director       Yuen Kai Chu/Soo Eng Lim       0       0         SMART Technologies Corporation       Director       Matt Sudak/Roula Nasser/Nelson Lin       0       0         SMART Technologies Inc.       Director       Chen/Bing Zhao/Matt Sudak/Nelson       0       0         SMART Technologies India Promotional and Marketing Services Private Limited       Director       Sharanya Gopalkrishna Ranga/ Ramesh       0       0         SMART Technologies ULC       Director       Matt Sudak/Roula Nasser/Nelson Lin       0       0         SMART Technologies ULC       Director       Matt Sudak/Roula Nasser/Nelson Lin       0       0         <	.00% .00% .00% .00% .00%
SMART Technologies (France) SASDirectorNicholas Svensson00SMART Technologies (GB) LimitedDirectorAnnika Fagerstrom00SMART Technologies (Germany) GmbHDirectorChristian Schwaiger00SMART Technologies (Middle East) FZEDirectorAaron Fright00SMART Technologies (Seattle) Inc.DirectorNicholas Svensson00SMART Technologies (Singapore) Private LimitedDirectorYuen Kai Chu/Soo Eng Lim00SMART Technologies CorporationDirectorMatt Sudak/Roula Nasser/Nelson Lin00SMART Technologies Inc.DirectorChen/Bing Zhao/Matt Sudak/Nelson00SMART Technologies India Promotional and Marketing Services Private LimitedDirectorSharanya Gopalkrishna Ranga/ Ramesh Vaidyanathan00SMART Technologies ULCDirectorMatt Sudak/Roula Nasser/Nelson Lin00SMART Technologies ULCDirectorHUANG,QIU-LIAN00Smart Top International LimitedDirectorHUANG,QIU-LIAN00Socle Technology (BVI) Ltd.DirectorYAN,JIA-LIN00Socle Technology (Samoa) Ltd.DirectorYAN,JIA-LIN00Software & Service LimitedDirectorQIN,WEI-SHAN00	.00% .00% .00% .00%
SMART Technologies (GB) Limited Director Annika Fagerstrom 0 0 0.  SMART Technologies (Germany) GmbH Director Christian Schwaiger 0 0 0.  SMART Technologies (Middle East) FZE Director Aaron Fright 0 0 0.  SMART Technologies (Seattle) Inc. Director Nicholas Svensson 0 0 0.  SMART Technologies (Singapore) Private Limited Director Yuen Kai Chu/Soo Eng Lim 0 0.  SMART Technologies Corporation Director Matt Sudak/Roula Nasser/Nelson Lin 0 0.  SMART Technologies Inc. Director Chen/Bing Zhao/Matt Sudak/Nelson 0 0.  SMART Technologies India Promotional and Marketing Services Private Limited Director Matt Sudak/Roula Nasser/Nelson Lin 0 0.  SMART Technologies ULC Director Matt Sudak/Roula Nasser/Nelson Lin 0 0.  SMART Technologies ULC Director Matt Sudak/Roula Nasser/Nelson Lin 0 0.  SMART Technologies ULC Director Matt Sudak/Roula Nasser/Nelson Lin 0 0.  Smart Top International Limited Director Matt Sudak/Roula Nasser/Nelson Lin 0 0.  Smart Top International Limited Director Matt Sudak/Roula Nasser/Nelson Lin 0 0.  Socle Technology (BVI) Ltd. Director YAN,JIA-LIN 0 0.  Socle Technology (Samoa) Ltd. Director YAN,JIA-LIN 0 0.  Software & Service Limited Director QIN,WEI-SHAN 0 0.	.00% .00% .00%
SMART Technologies (Germany) GmbH Director Christian Schwaiger 0 0 0.  SMART Technologies (Middle East) FZE Director Aaron Fright 0 0 0.  SMART Technologies (Seattle) Inc. Director Nicholas Svensson 0 0 0.  SMART Technologies (Singapore) Private Limited Director Director Matt Sudak/Roula Nasser/Nelson Lin 0 0.  SMART Technologies Corporation Director Matt Sudak/Roula Nasser/Nelson Lin 0 0.  SMART Technologies Inc. Director Chen/Bing Zhao/Matt Sudak/Nelson Lin/Carmine Cinerari Sharanya Gopalkrishna Ranga/ Ramesh Vaidyanathan 0 0.  SMART Technologies ULC Director Matt Sudak/Roula Nasser/Nelson Lin 0 0.  SMART Technologies ULC Director Matt Sudak/Roula Nasser/Nelson Lin 0 0.  Smart Top International Limited Director Matt Sudak/Roula Nasser/Nelson Lin 0 0.  Smart Top International Limited Director HUANG,QIU-LIAN 0 0.  Socle Technology (BVI) Ltd. Director YAN,JIA-LIN 0 0.  Software & Service Limited Director QIN,WEI-SHAN 0 0.	.00%
SMART Technologies (Middle East) FZE Director Aaron Fright 0 0 0 0 0 0 0 0 0 0 0 0 0 0 0 0 0 0 0	.00%
SMART Technologies (Seattle) Inc.  Director  Director  Nicholas Svensson  O  O  SMART Technologies (Singapore) Private Limited  Director  Director  Matt Sudak/Roula Nasser/Nelson Lin  Richard Lee /Kenneth Tsao/Jasper  SMART Technologies Inc.  Director  SMART Technologies India Promotional and Marketing Services Private Limited  Director  Director  SMART Technologies ULC  Director  Matt Sudak/Roula Nasser/Nelson Lin  Chen/Bing Zhao/Matt Sudak/Nelson  Lin/Carmine Cinerari  Sharanya Gopalkrishna Ranga/ Ramesh  Vaidyanathan  SMART Technologies ULC  Director  Matt Sudak/Roula Nasser/Nelson Lin  O  Smart Top International Limited  Director  Matt Sudak/Roula Nasser/Nelson Lin  O  Socle Technology (BVI) Ltd.  Director  YAN,JIA-LIN  O  O  Software & Service Limited  Director  QIN,WEI-SHAN  O  O  O  O  O  O  O  O  O  O  O  O  O	.00%
SMART Technologies (Singapore) Private Limited  Director  Director  Matt Sudak/Roula Nasser/Nelson Lin  Richard Lee /Kenneth Tsao/Jasper  Chen/Bing Zhao/Matt Sudak/Nelson  Lin/Carmine Cinerari  SMART Technologies India Promotional and Marketing Services Private Limited  Director  Director  Matt Sudak/Roula Nasser/Nelson Lin  Chen/Bing Zhao/Matt Sudak/Nelson  Lin/Carmine Cinerari  Sharanya Gopalkrishna Ranga/ Ramesh  Vaidyanathan  Director  Matt Sudak/Roula Nasser/Nelson Lin  Matt Sudak/Roula Nasser/Nelson Lin  O Director  Smart Top International Limited  Director  Matt Sudak/Roula Nasser/Nelson Lin  O Director  Socle Technology (BVI) Ltd.  Director  YAN,JIA-LIN  O Director  YAN,JIA-LIN  O O D  Software & Service Limited  Director  QIN,WEI-SHAN  O O D	
Limited  SMART Technologies Corporation  Director  Matt Sudak/Roula Nasser/Nelson Lin  Richard Lee /Kenneth Tsao/Jasper  SMART Technologies Inc.  Director  Chen/Bing Zhao/Matt Sudak/Nelson Lin/Carmine Cinerari  SMART Technologies India Promotional and Marketing Services Private Limited  Director  SMART Technologies ULC  Director  Matt Sudak/Roula Nasser/Nelson Lin  O  Smart Top International Limited  Director  Matt Sudak/Roula Nasser/Nelson Lin  O  Socle Technology (BVI) Ltd.  Director  YAN,JIA-LIN  O  Socle Technology (Samoa) Ltd.  Director  QIN,WEI-SHAN  O  O  O  O  O  O  O  O  O  O  O  O  O	000/
SMART Technologies Corporation  Director  Matt Sudak/Roula Nasser/Nelson Lin  Richard Lee /Kenneth Tsao/Jasper  Chen/Bing Zhao/Matt Sudak/Nelson  Lin/Carmine Cinerari  SMART Technologies India Promotional and Marketing Services Private Limited  Director  SMART Technologies ULC  Director  Matt Sudak/Roula Nasser/Nelson Lin  Sharanya Gopalkrishna Ranga/ Ramesh  Vaidyanathan  Director  Matt Sudak/Roula Nasser/Nelson Lin  Matt Sudak/Roula Nasser/Nelson Lin  Matt Sudak/Roula Nasser/Nelson Lin  Matt Sudak/Roula Nasser/Nelson Lin  Socle Technology (BVI) Ltd.  Director  YAN,JIA-LIN  Socle Technology (Samoa) Ltd.  Director  YAN,JIA-LIN  O  Software & Service Limited  Director  QIN,WEI-SHAN  O  O  O  O  O  O  O  O  O  O  O  O  O	.00%
SMART Technologies Inc.  Director  Chen/Bing Zhao/Matt Sudak/Nelson Lin/Carmine Cinerari  SMART Technologies India Promotional and Marketing Services Private Limited  Director  Smart Technologies ULC  Director  Matt Sudak/Roula Nasser/Nelson Lin  Matt Sudak/Roula Nasser/Nelson Lin  O  Socle Technology (BVI) Ltd.  Director  Matt Sudak/Roula Nasser/Nelson Lin  O  Socle Technology (Samoa) Ltd.  Director  YAN,JIA-LIN  O  Software & Service Limited  Director  QIN,WEI-SHAN  O  O  O  O  O  O  O  O  O  O  O  O  O	.00%
SMART Technologies India Promotional and Marketing Services Private LimitedDirectorSharanya Gopalkrishna Ranga/ Ramesh Vaidyanathan00SMART Technologies ULCDirectorMatt Sudak/Roula Nasser/Nelson Lin00Smart Top International LimitedDirectorHUANG,QIU-LIAN00Socle Technology (BVI) Ltd.DirectorYAN,JIA-LIN00Socle Technology (Samoa) Ltd.DirectorYAN,JIA-LIN00Software & Service LimitedDirectorQIN,WEI-SHAN00	.00%
SMART Technologies ULC       Director       Matt Sudak/Roula Nasser/Nelson Lin       0       0         Smart Top International Limited       Director       HUANG,QIU-LIAN       0       0         Socle Technology (BVI) Ltd.       Director       YAN,JIA-LIN       0       0         Socle Technology (Samoa) Ltd.       Director       YAN,JIA-LIN       0       0         Software & Service Limited       Director       QIN,WEI-SHAN       0       0	.00%
Socle Technology (BVI) Ltd.       Director       YAN,JIA-LIN       0       0         Socle Technology (Samoa) Ltd.       Director       YAN,JIA-LIN       0       0         Software & Service Limited       Director       QIN,WEI-SHAN       0       0	.00%
Socle Technology (Samoa) Ltd. Director YAN, JIA-LIN 0 0. Software & Service Limited Director QIN, WEI-SHAN 0 0.	.00%
Software & Service Limited Director QIN,WEI-SHAN 0 0.	.00%
	.00%
SP International, Inc. Director XIONG,NAI-BIN/ZHOU,PENG 0 0.	.00%
	.00%
Star Vision Precision Limited Director GONG, WEN-LIN 0 0.	.00%
Star Vision Technology Limited Director GONG, WEN-LIN 0 0.	.00%
Strength Luck Limited Director PAN,LI-ZHONG 0 0.	.00%
Success World Holdings Limited Director LIN,ZHEN-FU/ZHAO,XU-BIN 0 0.	.00%
Super Fast Group Limited Director HUANG, QIU-LIAN 0 0.	.00%
Super Wealth Limited Director YIN,XIAN-JUN 0 0.	.00%
Sutech Holdings Limited Director XIONG,NAI-BIN 0 0.	.00%
Synergy Integration Technology (SAMOA), Inc. HONG,SONG-TAI 0 0.	.00%
	.00%
	.00%
	.00%
	.00%
	.00%
	.00%
	.00%
Hong Mei-Hue/Chao Hsu-Ping/ Zhou	.00%
	.00%
	(111-70)
TOP STEP ENTERPRISES LIMITED Director HUANG,QIU-LIAN 0 0.	.00%

Company	Title	Name or Popresentative	Sharehold	ling
Company	Title	Name or Representative:	Shares	%
Topford International Limited	Director	HUANG,QIU-LIAN	0	0.00%
Topper World Investments Limited	Director	ZHAN,WEN-REN	0	0.00%
TradeDX, s.r.o.	Director	Alan McIntyre/Vladislav Kral	0	0.00%
Transluck Holding Limited	Director	CHI,YU-YANG	0	0.00%
Tripleheads International Limited	Director	HUANG,QIU-LIAN	0	0.00%
Union Wide Enterprises Limited	Director	HUANG,QIU-LIAN	0	0.00%
Universal Field International Limited	Director	Sun, Yu-ching	0	0.00%
Ur Materials Co., Ltd.	Director	LIU,SHI-MING	0	0.00%
VaultDX s.r.o	Director	Alan McIntyre/Vladislav Kral	0	0.00%
View Great Limited	Director	CHU,CHENG-QING	0	0.00%
VP Assets Limited	Director	ZHEN,PENG/WANG,QING-TONG	0	0.00%
VP Dynamics Labs (Mobile) Limited	Director	ZHEN,PENG/WANG,QING-TONG	0	0.00%
Wcube Co.,Ltd.	Director	CHEN,JIE-LIANG	0	0.00%
WELL BUILT HOLDINGS LIMITED	Director	HUANG,QIU-LIAN	0	0.00%
Wexteq Corporation	Director	HUANG,QIU-LIAN	0	0.00%
Wide Ranging Investments Limited	Director	LIN,ZHEN-FU	0	0.00%
WIN WORLD ENTERPRISES				
LIMITED	Director	HONG,RONG-CONG	0	0.00%
Wise Excel Limited	Director	LIN,ZHEN-FU	0	0.00%
Wonderful Stars Pte. Ltd.	Director	Persis Lee/HUANG,YU-JING	0	0.00%
Worthy Ray Limited	Director	HUANG,YU-JING	0	0.00%
Xingfox Energy (Cayman) Technology Co., Ltd.	Director	Yang, Tsung-han	0	0.00%
Yanhorn Industries Limited	Director	HUANG,QIU-LIAN	0	0.00%
Yick Fung Investments Limited	Director	HUANG,QIU-LIAN	0	0.00%
Yuzhan Precision Technology Japan Co., Ltd.	Representative: Director /Director /Director /Supervisor	LIAO,SHENG-YANG/ZHENG,HONG- MENG/HONG,JIN-SHENG/HE,RUI-KU N	0	0.00%
Zettmage Technologies Japan Inc.	Representative: Director /Director /Director /Supervisor	CHEN,WEI-MING/ Shin Yamamoto / LIN,KE-LA/CAI,ZHENG-MAO	0	0.00%
Zone Beyond Limited	Director	XU,CHUN-JIAN	0	0.00%
Lih Shtun International Investments Limited	Director	HUANG,QIU-LIAN	Contributed NT\$500,000	-
	Chairperson	Hyield Venture Capital Co., Ltd.	3,400,000	97.14%
Syntrend Lifestyle Co.	Director	Representative:GUO,SHOU-ZHENG Hyield Venture Capital Co., Ltd. Representative:LAI,BAO-YUE	3,400,000	97.14%
Syntend Enestyle Co.	Director	Hyield Venture Capital Co., Ltd. Representative:YE,GUANG-ZHAO	3,400,000	97.14%
	Supervisor	GONG,WEN-LIN	0	0.00%
	Chairperson	Hon Hai Precision Industry Co. Ltd Representative:GUO,SHOU-ZHENG	183,646,250	74.80%
SYNTREND CREATIVE PARK CO.,	Director	Hon Hai Precision Industry Co. Ltd Representative: YOU, ZHE-HONG	183,646,250	74.80%
LTD.	Director	Foxconn Technology Co., Ltd. Representative:Yen, Ting-yu	49,032,250	19.97%
	Supervisor	Pan-International Industrial Corporation Representative: CHEN,ZHI-GUANG	12,831,500	5.23%
WWW (JinCheng) Co., Ltd.	Chairperson/Director/Director/Supervisor	SHAO,CHUN-SHENG/LIN,MENG-DO	0	0.00%
Triple Win Technology(ShenZhen) Co., Ltd.	Chairperson/Director/Director/Supervisor	JIANG,WEN-ZENG/YE,CHENG-EN/W ANG,HONG-KUN/HONG,XIAO-YI	0	0.00%

Company	Title	Name or Representative:	Sharehold	ing
Company	Title	Ivame of Representative.	Shares	%
Shanghai Topone Logistics Co., Ltd.	Chairperson/Director/Director/Director/Director/ Director/Supervisor	ZHAO,ZHONG-SHAN/ZOU,XING-QIA NG/LIU,FENG/YANG,QIU-JIN/DU,LIN G/MA,JIN-DONG/ZHENG,HAN-SHEN G/WANG,QUAN	0	0.00%
WangHui Trading (ShangHai) Co., Ltd.	Chairperson/Director/Director/Supervisor	HU,GUO-HUI/ZHAN,MING-SHENG/Z HANG, REN-WE/DU,LING	0	0.00%
ShangHai KeTaiHuaJie Investment Co., Ltd.	Chairperson/Director/Director/Supervisor	CHEN,RONG/CHEN,JIAN-GUO/CHI,Y U-YANG/ZHEN,PENG	0	0.00%
Shanghai Zhuxuntong Import & Export Co., Ltd.	Executive Director/Supervisor	YANG,QIU-JIN/GUAN,GUANG-DE	0	0.00%
ShangHai Foxconn Co., Ltd.		HUANG,GAN/CAI,GUI-FANG/CHEN, YANG-XIANG/LIN,SHI-CHANG	0	0.00%
Shanghai FU SHEN		YOU,XIANG-FU/LIU,CAN-HUI/CHEN, QING-SHAN/CAI,GUI-FANG	0	0.00%
Shanghai Fujingtong Business Factoring Ltd.		ZHOU,HUAN-JIE/DU,LING/WANG,LU N-JIE/ZHANG, REN-WE	0	0.00%
Shanghai Fusharp Sales Co.,Ltd.	Chairperson/Director/Director/Supervisor	Yang, Ching-kuang/LI,GUO-YU/JIANG,ZHI-X IONG/ZHANG,YA-FANG	0	0.00%
ShangHai Fertile plan International Logistics Co., Ltd.	Executive Director/Supervisor	GUO,YONG/CHEN,SHI-JIE	0	0.00%
ShangHai PengZhan Investment Co., Ltd.	Executive Director/Supervisor	CAI,GUI-FANG/WANG,LUN-JIE	0	0.00%
Shanghai Ganxing Logistics Co., Ltd.	Executive Director/Supervisor	YANG,QIU-JIN/LIU,FENG	0	0.00%
TeleEye Digital Technology (Shenzhen) Co., Ltd.		HE,JIA-HAO/MA,ZHI-JIE/CHEN,ZUO- JI	0	0.00%
ShanXi Yuding Precision Technology Co., Ltd.	Chairperson/Director/Director/Supervisor	YAO,HUI/LIU,BIN-BIN/MA,HUI-MIN/ REN,LI-XIA	0	0.00%
Shanxi Kaopu Supply Chain Management Co., Ltd.		YANG,YING-QUAN/GUO,HAI-JUN	0	0.00%
Shandong Topone Supply Chain Management Co., Ltd.	Executive Director/Supervisor	ZHAO,KE-WEI/XUE,CAI-LIN	0	0.00%
Shandong Wangliu Logistics Co., Ltd.	Executive Director/Supervisor	ZHANG,WEI/SUI,CHUN-MEI	0	0.00%
Shandong chengshang energy Co., LTD.	Chairperson/Executive Director/Director/Supervisor	YOU,XIANG-FU/CHEN,QING-SHAN/L IU,CAN-HUI/CAI,GUI-FANG	0	0.00%
Foxconn Data Technology Co., Ltd.	Chairperson/Director/Director/Supervisor	LIU,ZONG-CHANG/DENG,JIA-LIN/SU N,KE-YI/ZENG,GUI-HUA	0	0.00%
Gong Ye Fu Lian Foshan Zhizaogu Co., Ltd	Legal Representative:	OU YANG,MIAO-AN	0	0.00%
HengYang FuTaiHong Precision Industry Co., Ltd.	Chairperson/Director/Director/Supervisor/Supervisor	LI,GUANG-HUI/KONG,JIAN-BIN /NING,YAN/LI,AI-LING/MEI,YU AN/XIONG,YUAN	0	0.00%
YuanFu (Shenzhen) Technology Co., Ltd.	Executive Director/Supervisor	HU,ZHI-SHEN/YOU,TIAN-BAO	0	0.00%
Inner Mongolia Kaopu Supply Chain Management Co., Ltd.	Executive Director/Supervisor	LI,YONG-RUI/GUO, LIANG-LIANG	0	0.00%
Inner Mongolia xin jing photovoltaic power generation co., Ltd.		YOU,XIANG-FU/CHEN,QING-SHAN/L IU,CAN-HUI/CAI,GUI-FANG	0	0.00%
Inner Mongolia Topone Logistics Co., Ltd.	Executive Director/Supervisor	GUO,TING-YU/ZHAO,ZHONG-SHAN	0	0.00%
Tianjin Topone Logistics Co., Ltd.	Executive Director/Supervisor	ZHAO,ZHONG-SHAN/LI,SU-XIN	0	0.00%
TianJin FuNaYuanChuang Technology Co., Ltd.	Executive Director/Supervisor	Wang, Chun-chieh/LU,WEN-BIN	0	0.00%
TianJin Kaopu Information Technology Co., Ltd.	Executive Director/Supervisor	LI,YONG-RUI/SUN,MING-HUA	0	0.00%

Company	Title	Name or Representative:	Sharehol	ding
Сотрану	Title	Name of Representative:	Shares	%
TNS Mobile (Beijing) Co., Ltd.	Executive Director/Supervisor	ZHAO,XU-BIN/PAN,LI-ZHONG	0	0.00%
Taiyuan JUSDA Supply Chain Management Co., Ltd.	Executive Director/Supervisor	YANG,QIU-JIN/CHEN,SHI-JIE	0	0.00%
TaiYuan Fulian Intelligent Workshop Co., Ltd.	Chairperson/Director/Director/Supervisor	LIU,YING-XIN/HE,QI-HUA/TAN,JUN- WEN/REN,LI-XIA	0	0.00%
SMART Technologies (China) Co., Ltd.	Chairperson/Director/Director/Supervisor	Matthew Sudak/Tianhui Ou/Shi Min He/Roula Nasser	0	0.00%
Beijing Topone Logistics Co., Ltd.	Executive Director/Supervisor	OU YANG,ZHAO-QING/YAN,MIN	0	0.00%
Beijing Fusharp Electronic Commerce Ltd.	Chairperson/Director/Director/Supervisor	YANG,GUO-ZHANG/JIANG,GUO-RUI /BAO,SHI-CI/ZHAN,PEI-XUN	0	0.00%
BEIJING fuyang New Energy Technology Co., Ltd.	Chairperson/Director/Director/Supervisor	YOU,XIANG-FU/CHEN,QING-SHAN/L IU,CAN-HUI/CAI,GUI-FANG	0	0.00%
Beijing Yuzhan Intelligent Manufacturing Technology Co., Ltd.	Chairperson/Director/Director/Director/Supervisor	XIANG,XU-HONG/ZHAO,YUN/MENG ,XIAO-YI/CHEN,NIAN-MIN/LIU,LU	0	0.00%
Beijing Xinlong Shengtong Logistics Co., Ltd.	Executive Director/Supervisor	GUO,TING-YU/WANG,JUN	0	0.00%
JUSDA INTERNATIONAL LOGISTICS (TAIWAN) CO., LTD.	Chairperson/Director/Director/Supervisor	Hyield Venture Capital Co., Ltd. Representative: YANG,QIU-JIN/CHEN,SHI-JIE/ZHANG,CHUAN-WANG/HUANG,QIN-XIAN	2,100,000	100.00%
FUTURE HARMONY DIGITAL ECONOMY LTD.	Administrative Management	FENG,DA-NIAN/GONG,WEN-LIN	0	0.00%
Zhengyi Special Material (HeNan) Co., Ltd.	Chairperson/Director/Director/Supervisor	XU,SHI-GUANG/LI,YAN-TAO/FAN,Z HEN-CHANG/LUO,JIE-YU	0	0.00%
First Special Material (Shenzhen) Limited		WU,CHANG-JIN/WANG,XIAN-MING/ ZHU,FU-QI/LIN,QIU-YAN	0	0.00%
GanSu Fuguangyuan Electronic Technology Co., Ltd		HONG,ZHI-ZHONG/GONG,FANG-LAI /YAN,JUN-MING/ZHANG,ZHEN/ LI,CHUAN- LI	0	0.00%
TRANSWORLD COMMUNICATION SYSTEMS INC.	Chairperson/Director/Director/Supervisor	Transluck Holding Limited Representative: ZHANG,PEI-DE/HU,WEI-SHAN/ZHAO ,XU-BIN/PAN,LI-ZHONG	18,000,000	100.00%
MingYang Real Estate Development (KunShan) Co., Ltd.	Chairperson/Director/Director/Supervisor	CAI,GUI-FANG/MA,JIAN-BANG/PEN G,ZHI-LIANG/WANG,LUN-JIE	0	0.00%
AnPinDa Precision Industrial (HuiZhou) Co., Ltd.	Chairperson/Director/Director/Supervisor	CAI,YAO-QING/CUI,ZHONG-REN/HO NG,ZHI-RONG/HONG,GUANG-FU	0	0.00%
AnTec Automotive Electric System (KunShan) Co., Ltd.	Chairperson/Director/Director/Supervisor	ZHANG,JIAN-REN/ZHANG,JING-YU/ LIN,BI-QUAN/WANG,LUN-JIE	0	0.00%
ANTEC ELECTRIC SYSTEM CO., LTD.	Chairperson	Hyield Venture Capital Co., Ltd. Representative:ZHANG,JIAN-REN	60,010,000	100.00%
Chengdu Yipu Logistics Co., Ltd.	Executive Director/Supervisor	DENG,HUI-RONG/ZHAO,KE-WEI	0	0.00%
Chendu Zhunren Technology Co., Ltd.	Chairperson/Director/Director/Supervisor	LI,JUN-QI/LIU,QING/JIANG,YI-MIN/Z HENG,HAO	0	0.00%
Chengdu Zhuxuntong Import & Export Co., Ltd.	Executive Director/Supervisor	YANG,QIU-JIN/GUAN,GUANG-DE	0	0.00%
CHIVALRY TECHNOLOGY LIMITED	Administrative Management	CHEN,WEI-MING/LI,HONG-JUN/LIN,J IAN-WEI	0	0.00%
Ingrasys Info-Tech Corp.	Executive Director/Supervisor	WANG,CHENG-HUANG/Mao, Cheng-hsiang	0	0.00%
PULLUX ELECTRONICS LIMITED	Administrative Management	CHEN,WEI-MINGLIU,JIN-XUN/CAI,Z HENG-XIAN	0	0.00%
Xi'an Topone Logistics Co., Ltd.	Executive Director/Supervisor	WU,A-WEI/ZHAO,ZHONG-SHAN	0	0.00%
Foshan Pulida Technology Co., Ltd.		LIN,SHI-CHANG/DU,LING/LU,SHAO- JUN/MEI,ZONG-QIAO	0	0.00%

Company	Title	Name or Representative:	Sharehold	ding
Сопрану	11111	rame of representative.	Shares	%
Foshan Innolux Logistics Ltd.	Chairperson/Director/Director/Supervisor	HONG,HUO-YAN/LI,YONG/YAO,GU O-ZHONG/YAO,LEI	0	0.00%
Premier Image Technology (China) Ltd.	ector/Supervisor	LIN,CHUN-XI/LIN,WEN-BIN/XU,BO- MING/CHEN,PIN-YI	0	0.00%
Foshan Zhizaogu Chanyeshifanjidi Co., Ltd.	Executive Director/Director/Direct or/Supervisor	OU YANG,MIAO/ WEI-FENG, ANGUI/YE,JIA-WEI/WU,YUN	0	0.00%
Foshan Zhizaogu Chuangxinzhongxin Co., Ltd	Chairperson/Director/Director/Supervisor	OU YANG,MIAO-AN/ZHAO,WEI-DONG/L I,YI-BIN/WU,YUN	0	0.00%
LinYih International Investments Co., Ltd.	Chairperson	Hon Hai Precision Industry Co., Ltd. Representative:: HUANG,DE-CAI	96,900,000	100.00%
Honxun Electrical Industry (HangZhou) Co., Ltd.	Chairperson/Director/Director/Supervisor	ZHANG,PEI-DE/LIU,LU/HU,WEI-SHA N/WU,ZHAO-MING	0	0.00%
HongYe Precision Components (KunShan) Co., Ltd.		CAI,GUI-FANG/SUN,CHUN-JIE/CHEN ,XIAO-HENG/ZHANG, REN-WE	0	0.00%
PEROBOT CO., LTD.	Chairperson/Director/Director/Supervisor	Hon Hai Precision Industry Co. Ltd	10,000,000	100.00%
uniEat Co.,Ltd.	Chairperson	British Cayman Islands DUDOO LTD. Representative:SUN,HAN-YI	10,700,000	100.00%
Belkin Trading (Shanghai) Co., Ltd.	Executive Director/Supervisor	STEVEN MICHAEL MALONY/ GEORGE CHARLES PLATISA	0	0.00%
Belkin Electronics (Changzhou) Co., Ltd.	Executive Director/Supervisor	THOMAS HIEN SIONG GOEI/THERESA ELLEN TESKEY	0	0.00%
	Chairperson	Bon Shin International Investments Co., Ltd. Representative:LU, FANG-MING	708,730	0.02%
	Director	Taiwan Railways Administration Representative: ZHU,LAI-SHUN	261,829,777	6.86%
	Director	Yuchen Investment Co., Ltd. Representative: ZENG,ZHONG-ZHENG	8,215,177	0.22%
	Director	Hua Eng Wire & Cable Co., Ltd. Representative:LIN,MING-XIANG	89,087,877	2.33%
Asia Pacific Telecom Co.,Ltd.	Director	Taiwan Railways Administration Representative: CAO,DONG-JUN	261,829,777	6.86%
	Director	Bon Shin International Investments Co., Ltd. Representative:FAN,RUI-YING	708,730	0.02%
	Director	Bon Shin International Investments Co., Ltd. Representative:GONG,WEN-LIN	708,730	0.02%
	Director	Bon Shin International Investments Co., Ltd. Representative:CHEN,YONG-ZHENG	708,730	0.02%
	Independent Director	CHEN,YI-WEN	0	0.00%
	Independent Director	YANG,XI-NIAN	0	0.00%
ZETTMAGE SEMICONDUCTOR LIMITED	Administrative Management	CHEN,WEI-MING /LIN,KE-LA/TSURUTA MASAAKI	0	0.00%
BaiChang Technology Service(Tianjin) CO.LTD.	Chairperson/Director/Director/Supervisor	LIAO,MING-GUI/HUANG,HAI/CHEN, CHUN-HUI/TANG,JI-LONG	0	0.00%
EVENWELL DIGITECH INC.	Chairperson/Director/Director/Supervisor	Jun Wei Holdings Representative: CHI,YU-YANG /ZHAN,WEN-REN/HUANG, RONG-HONG/PAN,LI-ZHONG	9,000,000	100.00%
Yueyang Jusda Supply Chain Management Co.,Ltd.	Executive Director/Supervisor	YANG,QIU-JIN/GUAN,GUANG-DE	0	0.00%
KUNSHAN FUCHENGKE PRECISION ELECTRONICAL CO.,LTD.	Chairperson/Director/Director/Supervisor	YUAN,CONG-TAO/CAI,ZONG-ZHI/LI ANG,ZHEN-LONG/GAO,CHONG-JIE	0	0.00%

Company	Title	Name or Representative:	Sharehol	_
		rame of representative.	Shares	%
Kunshan Tengyang Intelligent Technology Co.,Ltd	Executive Director/Supervisor	HUANG,REN-QI/Yang, Tsung-han	0	0.00%
KunShan XinYang Real Estate Development Co., Ltd.	_	CAI,GUI-FANG/MA,JIAN-BANG/CHE N,XIAO-HENG/WANG,LUN-JIE	0	0.00%
KunMing FuLiTong International Trading Co., Ltd.	Chairperson/Director/Director/Supervisor	XU,JIN-FA/CHEN,YI-REN/ZENG,LON G-FEI/LI,WEI-QUAN	0	0.00%
Cens Way Technologies Co., Ltd.	Director	Polight Technologies Ltd. Representative:YE,CHENG-EN	2,000,000	100.00%
HANGZHOU JUSDA SUPPLY CHAIN MANAGEMENT LIMITED	Executive Director/Supervisor	GUAN,GUANG-DE/ZHENG,QI-WEI	0	0.00%
Hangzhou Jiangyu Innovation Medical Technology Co., Ltd.	Chairperson/Director/Dir	JIANG,ZHI-XIONG/LIU,BING-HAO/W ANG,NING/ZHANG,YA-FANG/ LI,GUO-YU/QIU,MEI-XUN	0	0.00%
Dong Guan Fu Yi Precision Industrial Ltd.	Chairperson/Director/Director/Supervisor	HUANG,CHANG-YOU/HUANG,CHAN G-YOU/LAI,YONG-SHENG/LI,XUAN- XIAN	0	0.00%
DongGuan HongSong Precision Components Co., Ltd.	ector	WU,ZONG-HAN/XIONG,BING-ZHEN G/YAN,ZI-HAO	0	0.00%
Dongying PV Technology Co. Ltd.	ector/Supervisor	YOU,XIANG-FU/CHEN,QING-SHAN/L IU,CAN-HUI/CAI,GUI-FANG	0	0.00%
Wuhan Topone Logistics Co., Ltd.	Executive Director/Supervisor	SUN,LI-TAO/ZHANG,LING	0	0.00%
Wuhan Jusda Supply Chain Management Limited	Executive Director/Supervisor	MA,MING/CHEN,SHI-JIE	0	0.00%
Wuhan Zhunxuntong Enterprise Service Co.,Ltd	Executive Director/Supervisor	YANG,QIU-JIN/GUAN,GUANG-DE	0	0.00%
Wuhan Yuzhan Precision Technology Co., Ltd.	Chairperson/Director/Director/Supervisor	ZHAO,JIN-TIAN/YU,ZHI-CHAO/JIAN G,XIAO-JIANG/ZHANG,CHUN-YAN	0	0.00%
Henan Zhongyuan RongChuang Fund Management Co., Ltd.		LI,REN-JIE/DU,LING/HUANG,DE-CAI /WEN,XING-HAN	0	0.00%
Henan Zhongyuan Financial Leasing Co.Ltd		LI,HONG-MING/DU,LING/HUANG,DE -CAI/HUANG,QIN-XIAN	0	0.00%
Henan Yupin Real Estate Co.,Ltd		GAO,GUO-SHENG/XUE,BO/CUI,YAN-	0	0.00%
HeNan FuChi Technology Co., Ltd.	Chairperson/Director/Director/Supervisor	WANG,XUE/ZHANG,XI-ZE/ZOU,YI-X IN/LIAO,QI-JIE	0	0.00%
HeNan YuZhan Technology Limited		XIANG,XU-HONG/XU,XING-REN/HO NG,MING-XIN/CHEN,HUAN-CONG	0	0.00%
	Chairperson	Hyield Venture Capital Co., Ltd. Representative:DU,MO-XI	10,200,000	51.000%
	Director	Hyield Venture Capital Co., Ltd. Representative:LI,GUANG-YAO	10,200,000	51.000%
FAROBOT INC.	Director	Hyield Venture Capital Co., Ltd. Representative:WU,GUO-XI	10,200,000	51.000%
rincosor inc.	Director	ADLink Technology Inc. Representative: ZOU,DA-ZHI	9,800,000	49.00%
	Director	LIAN,XIANG-YI	0	0.00%
	Supervisor	GONG,WEN-LIN	0	0.00%
	Supervisor	GUO,XIN-YU	0	0.00%
Jin Ji Full Investment Holding Co., Ltd.	Chairperson/Director/Director/Supervisor	Jin Ji Full Precision Machinery Co., Ltd. Representative: DU,MO-XI/YIN,WEI-XIONG /WU,JIAN-HE/YAN,ZHONG-CH UAN	26,800,000	100.00%
Jin Ji Full Precision Machinery (WuHan) Co.,Ltd	Chairperson/Director/Director/Supervisor	WU,JIAN-HE/LEI,HAI-TAO/ZHI,JI-LU/ DU,MO-XI	0	0.00%
JIN JI FULL PRECISION MACHINERY (QIN HUANG DAO) CO., LTD		WU,JIAN-HE/XUE,GUO-CHANG/DU, MO-XI/KUANG,XIAO-MING	0	0.00%

Company	Title	Name or Representative:	Shareholding	
Сопрану	1 ILIC	rame of Keptesentative;	Shares	%
Changchun ChenTai Technology Co., Ltd.	Vice Chairperson/Director/Director/Director/Director/Director/Supervisor/Supervisor/Supervisor/Supervisor/Supervisor/Supervisor	NA,TIAN-HAI/WANG,WEN-JIN/CHEN ,XUE-SI/LIU,HUI-YING/ ZHANG,JUN-YI/HONG,RONG-CONG/ LIN,FENG-XIAN/LI,DUO/ XIONG,BING-ZHENG/LIU,YI-HAN/JI ANG,CHUN-RUO	0	0.00%
Changchun YongTai Technology Co., Ltd.	ector/Director/Director/	NA,TIAN-HAI/WANG,XIAN-HONG/W ANG,WEN-JIN/LIU,HUI-YING/ ZHANG,JUN-YI/HONG,RONG-CONG/ LIN,FENG-XIAN/LI,DUO/ XIONG,BING-ZHENG/LIU,YI-HAN/JI ANG,CHUN-RUO	0	0.00%
Changchun Leiguan Environmental Plastic Products C		LIU,YI-HAN/LIN,FENG-XIAN/LIU,HU I-YING	0	0.00%
QianHai Yuzhan (ShenZhen) consulting Management Co., Ltd.	Executive Director/Supervisor	XIANG,XU-HONG/CHEN,HUAN-CON G	0	0.00%
NANJING HONGFUSHARP PRECISION ELECTRONICS CO., LTD.		XU,WEN-ZHONG/ZHANG,ZHI-MIN/D U,MO-XI/LU,RUI-BIN	0	0.00%
NanNing FuGui Precision Industrial Co., Ltd.	Chairperson/Director/Director/Supervisor	LIU,ZHAN-ZHI/HUANG,GUO-RONG/ CHEN,ZE-CAN/LI,XUAN-XIAN	0	0.00%
NanNing FuTaiHong Precision Industrial Co., Ltd.	Chairperson/Director/Director/Supervisor	GAO,GUI-QUAN/ZENG,MING-HUI/C HEN,CHAO-HUANG/LI,XUAN-XIAN	0	0.00%
Smarter Technology (Shenzhen) Co., Ltd.	Chairperson/Director/Director/Supervisor	Yang, Ching-kuang/ZHANG,YA-FANG/JIANG ,ZI-YI/QIU,MEI-XUN	0	0.00%
Spectacular Co., Ltd.	Chairperson/Director	Hyield Venture Capital Co., Ltd. Representative: LIU,DENG-RONG/ZHOU,JIAN-MING	10,000,000	100.00%
	Chairperson	Hyield Venture Capital Co., Ltd. Representative:CHEN,WEI-MING	32,000,000	60.22%
GOOL E TECHNIOLOGY GODD	Director	Hyield Venture Capital Co., Ltd. Representative: YANG, SEN-SHAN	32,000,000	60.22%
SOCLE TECHNOLOGY CORP.	Director	Hyield Venture Capital Co., Ltd. Representative:PENG,JIE-PING	32,000,000	60.22%
	Supervisor	Hon Hai Precision Industry Co. Ltd Representative:LIN,XIU-HAN	21,138,600	39.78%
SOCLE TECHNOLOGY (Shanghai) LTD	Executive Director/Supervisor	YAN,JIA-LIN/YAN,CHANG-SHENG	0	0.00%
CHONGQING GUANZHUO TECHNOLOGY CO., LTD.	Executive Director/Supervisor	Charles Ren/HONG,SONG-TAI	0	0.00%
CHONGQING FERTILE PLAN LOGISTICS CO., LTD.	Executive Director/Supervisor	YANG,QIU-JIN/CHEN,SHI-JIE	0	0.00%
Chongqing Hongteng Technology Co., Ltd.	Chairperson/Director/Director/Supervisor	YU,HONG-JI/GUO,JIAN-ZHI/CAI,HON G-ZAO /JIAN,JING-QUAN	0	0.00%
Chongqing Zhunxuntong Customs Service Co.,Ltd.	Executive Director/Supervisor	YANG,QIU-JIN/GUAN,GUANG-DE	0	0.00%
ChongQing FuGui Electronics Co., Ltd.		HONG,JIN-SHENG/LU,YING-HONG/L IU,ZHAN-ZHI/XIE, MING-ZHI	0	0.00%
Chongqing Fuyusheng Electronics Technology Co., Ltd	Chairperson/Vice	WANG,YAO-DONG/ ZHOU,YUN-XIA /YAN,JUN-MING/LI,CHUAN- LI/ ZHOU,XIAO-ZHOU	0	0.00%
ChongQing Jingmei Precision electronic Co., Ltd.		YOU,XIN-DE/WU,MING-ZHONG/HUA NG,KUN-YING /HONG,SONG-TAI	0	0.00%
Jusda Supply Chain Management ( Shanghai) Co., Ltd.		YANG,QIU-JIN/ WANG, XUE-FANG / MA, GUO-DONG /CHEN,SHI-JIE	0	0.00%
JUSDA SCM (HUAIAN) CO., Ltd.	Executive Director/Supervisor	ZHANG,DONG-RU /CHEN,SHI-JIE	0	0.00%
Jusda Energy Technology (Shanghai) Co., Ltd.	Chairperson/Director/Director/Supervisor/Supervisor	YANG,QIU-JIN/MEI,ZU-LIN/HAO-XIA NG/LIU,FENG/ZHANG,NAI-WEN	0	0.00%

Company	Title	Name or Representative:	Shareholding		
			Shares	%	
Jusda Energy Technology(Zhoushan) Co.,Ltd.	Executive Director/Supervisor	MEI,ZU-LIN/ZHANG,JUN	0	0.00%	
Jusda Supply Chain Management International Co., Ltd.	Chairperson/Director/Director/Director/S upervisor	YANG,QIU-JIN/WANG,DONG-LIANG/ HUANG,DE-CAI/DU,MO-XI/ YOU,ZHE-HONG/LI,JIN-MING	0	0.00%	
Triple Win Precision Electronics (Jin Cheng) Co., Ltd.	Executive Director/Supervisor	ZHENG,BING-ZHANG / YU,JIN-MING	0	0.00%	
Jincheng Foxconn intelligent manufacturing institute Co., Ltd.	Chairperson/Director/Director/Director/Supervisor	YUAN,XIAO-BO /LI,GUANG-HUI/LIANG,DONG/REN,G UO-SHUN/ YIN,WEI-WEI/GE,PENG-CHENG	0	0.00%	
Jincheng Futaihua Precision Electronic Co., Ltd.	Chairperson/Director/Director/Supervisor	YAO,HUI/YU,ZHI-CHAO/XIANG,XU- HONG/REN,LI-XIA	0	0.00%	
Jinchen Hongren Technology Co. Ltd	ector/Supervisor	LI,JUN-QI/LIU,QING/JIANG,YI-MIN/Z HENG,HAO	0	0.00%	
Jincheng Hongzhi Nano optical-mechanical-electrical institute Co., Ltd.	Chairperson/Vice Chairperson/Director/Su pervisor	YUAN,XIAO-BO/LIANG,DONG/WAN G,FENG-LIN/GE,PENG-CHENG	0	0.00%	
Jincheng HongShuo intelligent technology Co., Ltd.		YUAN,XIAO-BO/UAN,ZHI-GANG/JIA NG,YI-MIN/LUO,KAI/ JIN,CHAO-CHAO/YAN,KAI	0	0.00%	
Taibangjie Supply Chain Management(Shen Zhen) Limited	Executive Director/Supervisor	GUAN,GUANG-DE/CHEN,JUN	0	0.00%	
System Integration(Hai ning) Electronics Co., Ltd.	Chairperson/Director/Director/Supervisor	LIU,JIN-YU/HONG,JIN-SHENG/HE,RU I-KUN/ZENG,MING-HUI	0	0.00%	
Infocus precision industry(shenzhen) Co., Ltd.	Chairperson/Director/Director/Supervisor	XU,ZHI-CHENG/LIU,LU/HUANG,YU- LIN/GUO,WEN-YI	0	0.00%	
SHUNSIN TECHNOLOGY (ZHONG SHAN) LIMITED	Executive Director/Supervisor	XU,WEN-YI/FAN,ZHEN-BIAO	0	0.00%	
SHUNYUN TECHNOLOGY (ZHONGSHAN) LIMITED	Executive Director/Supervisor	FAN,ZHEN-BIAO/HE,GUANG-SHENG	0	0.00%	
Talentek Microelectronics (He fei) Limited		LUO,ZHI-HUA/TAN,HAI-LIN/FAN,ZH EN-BIAO/ZHONG,SHI-YAN	0	0.00%	
CircuTech Technology Service (ShenZhen) CO.LTD.		LI,WAN-XIAN/CHEN,JUN-CHENG/YU ,ZHONG-XUN/QIN,WEI-SHAN	0	0.00%	
Shanxi Kaopu Logistics Co., Ltd.	Executive Director/Supervisor	LI,YONG-RUI/XU,SHAO-YONG	0	0.00%	
Amworld Microsystems (ShangHai) Ltd.		HUANG,GAN/LING,ZHI-PING/ZHENG ,HONG-MENG/XU,NENG-QIAN	0	0.00%	
Ambit Microsystems (ShangHai) Ltd.		HUANG,GAN/LING,ZHI-PING/ZHENG ,HONG-MENG/XU,NENG-QIAN	0	0.00%	
Ambit Microsystems (JiaShan) Ltd.	Chairperson/Director/Director/Supervisor	CHEN,KE-LIN/HONG,JIN-SHENG/ZH AO,HAO-YONG/HE,RUI-KUN	0	0.00%	
AMBIT MICROSYSTEMS CORP.	Chairperson	LIFE 8 CREATIVE CO., LTD. Representative: HE,GUO-LIANG	10,000	100.00%	
JiZhun Precision Industrial (HuiZhou) Co., Ltd.	Chairperson/Director/Director/Director/Director/Director/Director/Supervisor	LI,JUN-QI/HONG,HUO-YAN/JIANG,YI -MIN/CHENG,FANG-YI/ DU,MO-XI/Takeo Nakagawa/LIU,QING	0	0.00%	
Ji Zhi Precision Technology (Shen Zhen ) Co., Ltd.		JIANG,YI-MIN/XU,LONG/WU,JIAN-H E/YUAN,JI-XIA	0	0.00%	
KangZhun Electronic Technology (KunShan) Co., Ltd.		SU,KAI-WEN/ZHAO,MEI-XIU/LIU,ME I-ZHAO/ZHANG, REN-WE	0	0.00%	
GENCONN BIOTECH CO., LTD.	Chairperson/Supervisor	HEALTHCONN CORP. Representative: Wu, Liang-hsiang/LIN,GU-FENG	4,000,000	100.00%	
CONING TECHNOLOGY LIMITED COMPANY	Chairperson/Director/Director/Supervisor	HEALTHCONN CORP. Representative:ZOU,YA-YU/ (Vacant) /GUO,WEI-LI/JIANG,MU-REN	29,500,000	100.00%	
HEALTHCONN CORP.	Chairperson	Wu, Liang-hsiang	974,400	2.14%	

Company	Title	Name or Representative:	Shareholding	
Сопрацу	THE		Shares	%
	Director	Hyield Venture Capital Co., Ltd. Representative: LIN,QUN-LUN	17,220,811	37.81%
	Director	WAN,RUI-XIA	0	0.00%
	Independent Director	XIE,MING-ZHE	0	0.00%
	Independent Director	CAI,GAN-REN	0	0.00%
	Independent Director	LI,SHU-XING	0	0.00%
GLOBAL IT SERVICES CO. LTD.	Chairperson/Director/Director/Supervisor	Global Delivery Service Holdings Limited Representative: ZHONG,MING-DAO/QU,JUN-MAO/LU ,SHENG-YANG/CHEN,ZHI-DI	2,000,000	100.00%
JieDaShi Software (ShenZhen) Co., Ltd.	Chairperson/Director/Director/Supervisor	ZHONG,MING-DAO/CHEN,ZHI-DI/QU ,JUN-MAO/ZHANG,REN-WEI	0	0.00%
HuaiAn MingYang Real Estate Development Co., Ltd.	•	CAI,GUI-FANG/CHEN,XIAO-HENG/P ENG,ZHI-LIANG/ZHANG, REN-WE	0	0.00%
HuaiAn FuLiTong Trading Co., Ltd.	Chairperson/Director/Director/Supervisor	LIU,SHI-YI/CAI,YAN-ZHAO /HUANG,MIN-YOU/YANG,GUA NG-LUN	0	0.00%
HUAIAN FuYang Soleros Technology Co., Ltd.	Chairperson/Director/Director/Supervisor	YOU,XIANG-FU/CHEN,QING-SHAN/L IU,CAN-HUI/CAI,GUI-FANG	0	0.00%
Huaian Hongyu Electronic Technology Co., Ltd.		LIU,SHI-YI/LI,REN-ZHI/CAI,YAN-ZH AO /JIAN,JING-QUAN	0	0.00%
SHENZHEN HOCHICHUANG TECHNOLOGY CO., LTD.	Executive Director/Supervisor	YAN,HUI-MING/CHEN,YAN-YU	0	0.00%
Shenzhen eLux Display Co., Ltd.	Executive Director/Supervisor	LEE JONG JAN/LI,WEI-BIN	0	0.00%
Shenzhen Topone Logistics Co., Ltd.	Executive Director/Supervisor	WANG,MAN-FU/TANG,YI-MEI	0	0.00%
Shenzhen KCT Technology Co., Ltd.		LIN,SHI-CHANG/HUANG,DE-CAI/CUI ,YAN-ZHI/DU,LING	0	0.00%
Jin Ji Tiger Investment Holding Co., Ltd.	•	DU,MO-XI/WU,JIAN-HE/ZENG,ZHI-K UAN/YAN,ZHONG-CHUAN	0	0.00%
QIANHAI JUSDA SUPPLY CHAIN MANAGEMENT LIMITED	Executive Director/Supervisor	YANG,QIU-JIN/LIU,FENG	0	0.00%
Shenzhen Zhunxuntong technology Co., Ltd.	Executive Director/Supervisor	YANG,QIU-JIN/ZHENG,QI-WEI	0	0.00%
Shenzhen Foxconn Advanced Manufacturing Capacity Training University	Legal Representative:	XIE,JIAN-ZHONG	0	0.00%
ShenZhen Fuhongxun Technology Co., Ltd.	Chairperson/Director/Director/Supervisor	XU,ZHI-CHENG/LIU,LU/HUANG,YU- LIN/GUO,WEN-YI	0	0.00%
SHENZHEN FORTUNE FINTECH CO., LTD		ZHONG,MING-DAO/DONG,LE/ZHAN G,YAO-YUAN/ZHANG,XIANG/XING, LIAN-BIN/HUANG,ZU-BO/LUO,WEI- MING/TAN,BIN-XI	0	0.00%
ShenZhen FerTile Plan international Logistics Co., Ltd.	Executive Director/Supervisor	YANG,QIU-JIN/CHEN,SHI-JIE	0	0.00%
Shen Zhen Fu Neng new energy technology Co., Ltd.	Chairperson/Director/Director/Supervisor	ZHUANG,CHUN-YUAN/ZHU,HUAN-R ONG/ZENG,YAO-SHENG/LIN,XING-Y ANG	0	0.00%
ShenZhen Fulianwang Internet Of Things Intelligent Home Furnishing Co., Ltd	Executive Director/Supervisor	CUI,ZHI-CHENG/XIONG,SHI-LI	0	0.00%
ShenZhen Fulianwang Technology Co., Ltd.		JIANG,GUO-RUI/BAO,SHI-CI/ZHAN,P EI-XUN/YE,ZHEN-XING	0	0.00%
Shenzhen Fu Rong Inclusive Finance Co., Ltd.	Chairperson/Director/Director/Supervisor	LI,HONG-MING/HUANG,DE-CAI/GO NG,WEN-LIN/XIONG,SHI-LI	0	0.00%

Company	Title	Name or Representative:	Shareholding	
Company			Shares	%
Shenzhen Fu Lian Ling Yun Guang Technology Co., Ltd	Chairperson/Director/Director/Director/Supervisor/Supervisor	XU,XING-REN /OU,WU-ZHENG/ZHAO,YAN/TANG,S HI-GANG/ WU,XIN-RAN/GU,BAO-XING/TU,QIA O-YAN	0	0.00%
ShenZhen FuHongJie Technology Service Co., Ltd.	Chairperson/Director/Director/Supervisor	LI,WAN-XIAN/CHEN,JUN-CHENG/DU AN,DUO-WEN/YANG,XUE-LING	0	0.00%
Shenzhen Dengmao Science And Technology Company		LEI,DONG-LIN/TU,JIAN-HUI/ZENG,Z HI-KUAN/LIN,WEN-XIANG	0	0.00%
Shenzhen Next Generation Communications Limited		HUANG,SHENG-JIE/HUANG,YU-LIN/ CAO,FENG-WEI/ZHU,LING	0	0.00%
Shenzhenshi Yuzhan Precision Technology Co., Ltd.		XIANG,XU-HONG/XU,XING-REN/HO NG,MING-XIN/CHEN,HUAN-CONG	0	0.00%
Shenzhen Hyper Power Information Technology Co., Ltd.		JIAN,YI-BIN/LOU,CHAO-ZONG/ZHU, FU-QUAN/HONG,SONG-TAI	0	0.00%
SMART SHELL office (Shenzhen) co., ltd	Executive Director/Supervisor	CAI,LI-TING/HONG,SONG-TAI	0	0.00%
Shen Zhen Hong Zhao Da Technology Services Co., Ltd.	Chairperson/Director/Director/Supervisor	CHEN,JUN-CHENG/TANG,LIANG/JH ANG,YI/CHEN,YAN-CHENG	0	0.00%
Hongfei Precision Technology (shenzhen ) Co., Ltd.	ector/Supervisor	ZHOU,JI-FU/ZHENG,GUANG-JIE/CHE N,PIN-YI/ZHANG,YOU-MING	0	0.00%
Yantian Jusda Supply Chain Management Co., Ltd.	Executive Director/Supervisor	CHEN,WEI-LONG/CHEN,SHI-JIE	0	0.00%
Leapsy Inc.	Executive Director/Supervisor	WANG,BO-WEN/LI,YAN-QIN	0	0.00%
SHENZHEN HEALTHCONN HEALTH TECHNOLOGY CORP.	Chairperson/Director/Director/Supervisor	GUO,YAO-HONG/Wu, Liang-hsiang/ZHOU,NA-CI /JIANG,MU-REN	0	0.00%
Shenzhen Fugui Precision Industrial Co., Ltd.	Chairperson/Director/Director/Supervisor	HUANG,GUO-RONG/HE,RUI-KUN/LI, XUAN-XIAN/ZENG,MING-HUI	0	0.00%
ShenZhen FuTaiHong Precision Industrial Co., Ltd	Chairperson/Director/Director	ZHANG,PEI-DE/OU,WU-ZHENG/WAN G,JIAN-HE	0	0.00%
Shenzhen Fu Lian Intelligent Manufacturing Industry Innovation Center Co., Ltd.	Chairperson/Director/Director/Director/Director/S upervisor	LI,JUN-QI/JIANG,YI-MIN/ZHANG,YU- PING/YANG,FEI-FEI/ FAN,SHOU-SHAN/DU,LING	0	0.00%
FuGion Material Technology (ShenZhen) Limited		SHI,GUO-HUA/ZHENG,CUI-MIAO/XI A,KE-PING/ZHENG,GUANG-JIE/ CHENG,MIN/XIONG,BING-ZHENG/L UO,SHAO-MOU	0	0.00%
Shenzhen Zhanggongzhi Technology Services Co., Ltd		CHEN,GANG/TAN,YONG-HUI/ZHI,JI- LU/KUANG,XIAO-MING	0	0.00%
Shenzhen Foxconn Industrial Internet Consulting Co., Ltd.		TANG,QI-JUN/MA,LI/LI,GUANG-HUI/ HUANG,ZHAO-QI	0	0.00%
SHENZHEN JINGJIANG YUNCHUANG TECHNOLOGY CO., LTD	Chairperson/Director/Director/Supervisor	LI,JUN-QI/LIU,QING/JIANG,YI-MIN/D U,LING	0	0.00%
Shenzhen Jingji Precision Machinery Trade Co., Ltd	Executive Director/Supervisor	TU,JIAN-HUI/YAN,ZHONG-CHUAN	0	0.00%
Shenzhen Hongyu Network Co., Ltd.	Executive Director/Supervisor	QIU,DENG-SONG/GONG,SU-ZHEN	0	0.00%
Shenzhen Hongzhi yun chuang Technology Co., Ltd	Chairperson/Director/Director/Director/Director/Supervisor	WANG,SHU-HUA/ZHANG,JING-DON G /YANG,FEI-FEI/OU YANG,MIAO-AN/ZHI,JI-LU/DU,MO-X I	0	0.00%
System Integration Electronics (HangZhou) Co., Ltd	Chairperson/Director/Director/Supervisor	LIU,JIN-YU/HONG,JIN-SHENG/HE,RU I-KUN/ZENG,MING-HUI	0	0.00%
Innovative & Intelligent Factory Accelerator (Shenzhen) Co., Ltd		JIANG,ZHI-XIONG/LI,GUO-YU/Yang, Ching-kuang/ZHANG,YA-FANG	0	0.00%

Company	Title	Name or Representative:	Sharehol	ding
Сотрану		rame of Representative.	Shares	%
FORTUNE PRECISION OPTICS CO., LTD.	Chairperson/Director/Director/Supervisor	Wcube Co.,Ltd. Representative: CHEN,JIE-LIANG/CHEN,YI-GUANG /HUANG,QUAN-DE/LIN,XING- YANG	100,000	100.00%
Foxconn (KunShan) Computer Connector Co., Ltd.	Chairperson/Director/Director/Supervisor	YU,HONG-JI/WANG,MING-FEN /LI,JUN-DA /YANG,GUANG-LUN	0	0.00%
Foxconn (NanJing) Software Co., Ltd.	Chairperson/Director/Director/Supervisor	HU,ZHI-SHEN/LU,TIAN-BAO /WANG,GUO-WEI/LU,LI-GUO	0	0.00%
Foxconn Shenyang Precision industry Co., Ltd.	Chairperson/Vice ChairpersonDirector/Director/Director/DirectorDirector/Director/Director/Supervisor	LIN,SHI-CHANG/CHENG,FENG-SHEN G/WU,JIANG /ZHU,HUAN-RONG/ SUN,XIAN-WEN/WU,SHI-XI/PANG,Y A-NONG/LU,YING	0	0.00%
Foxconn Industrial Internet Co., Ltd.	ector/Independent Director/Independent Director	LI,JUN-QI/ZHENG,HONG-MENG/WA NG,JIAN-MIN/ZHOU,TAI-YU/ SUN,ZHONG-LIANG/XUE,JIAN	0	0.00%
Foxconn Electrical Industry Development (Kunshan) Co.,Ltd.	Chairperson/Director/Director/Supervisor	YU,HONG-JI/LI,ZHI-XIANG/HOU,SO NG-PEI/YANG,GUANG-LUN	0	0.00%
Foxconn Precision Components (ShenZhen) Co., Ltd.	Chairperson/Director/Director	ZHENG,GUANG-JIE/LIN,YI-SONG/XI A,KE-PING	0	0.00%
Foxconn Precision Electronics (TaiYuan) Co., Ltd.	-	YAO,HUI/ZHU,JIAN-XIN/ZHANG,GA NG/WANG,ZHI-WEN/GAO,GONG-ZH ENG/CHENG,FANG-YI	0	0.00%
Foxconn Precision Electronics (YanTai) Co., Ltd.		ZHENG,GUANG-JIE/GUO,MING-CHA NG/CAI,ZONG-ZHI/HUANG,JUE-HUA	0	0.00%
Fuyou Wande Trading Limited Company	Chairperson/Director/Director/Supervisor	Charlea, Yawei Ren/CHEN, CONG-HAN/CAI, LI-TING/ HONG, SONG-TAI	0	0.00%
FOCAL TECH CO., LTD.	Chairperson/Director/Director/Supervisor	INFOCUS CONSUMER INTERNATIONAL PTE. LIMITED Representative: HUANG, YU-LIN/PAN, LI-ZHONG/XU, CHUN-JIAN /ZHAN, WEN-REN	9,160,000	100.00%
FuHong Precision Components (ShenZhen) Co., Ltd.	Chairperson/Director/Director	SHAO,CHUN-SHENG/WANG,KANG/L UO,YI-FENG	0	0.00%
Fu Jia Zhichuang(Shenzhen) Technology Co.,Ltd.	Chairperson/Director/Director/Supervisor	WANG,QUAN-CHENG/LI,HUA-DONG /LIANG,GUO-JU/HE,RUI-KUN	0	0.00%
Fu MinG Tuo property management (ShenZhen) Ltd.	•	ZENG,SHENG-SONG/DU,LING/HUAN G,QIU-LIAN/ZHAO,XIA-JUN	0	0.00%
XIX INC.	Chairperson/Director/Director/Supervisor	Bon Shin International Investments Co.,	32,283,332	100.00%
Fujintong Financial Information Service(Shanghai) Co., Ltd	Chairperson/Director/Director/Supervisor	ZHANG, REN-WE/XU,CHONG-CANG/DU,LING /CAI,GUI-FANG	0	0.00%
FuJin Precision Industrial (ShenZhen) Co., Ltd.	Chairperson/Director/Director	ZHANG,GUO-QIN/ZHU,HUAN-RONG/ LI,ZI-HONG	0	0.00%
Fu Jin Ji Network Science-Technology (Henan) Co., Ltd.	Executive Director/Supervisor	TU,JIAN-HUI/YAN,ZHONG-CHUAN	0	0.00%
FU JIN JI NETWORK TECHNOLOGY CO., LTD.	Chairperson/Director/Director/Supervisor	UR MATERIALS CO., LTD Representative: LIU,SHI-MING/TU,JIAN-HUI/LIU,NIA N-QIANG/CHEN,SHOU-BIN	3,109,276	100.00%
Fuyu Energy Technology (Kunshan) Co., Ltd.	Chairperson/Director/Director/Supervisor	YOU,XIANG-FU/CHEN,QING-SHAN/L IU,CAN-HUI/CAI,GUI-FANG	0	0.00%
Fuyu (Funing) Energy Technology Co., Ltd.		CAI,GUI-FANG/LIU,CAN-HUI/LU,KAI -MIN/WANG,LUN-JIE	0	0.00%

Company	Title	Nama au Danuagantativa	Shareholding	
Company		Name or Representative:	Shares	%
Fuyu properties (Shanghai) Co., Ltd	Chairperson/Director/Director/Supervisor	CAI,GUI-FANG/CHEN,XIAO-HENG/H UANG,GAN/ZHANG, REN-WE	0	0.00%
	Chairperson	Breaktime Ltd. Representative: YE,GUANG-ZHAO	5,666,667	99.96%
BREAKTIME INC.	Director	Breaktime Ltd. Representative:YAN,JIA-LIN	5,666,667	99.96%
	Director	Breaktime Ltd. Representative: YANG, SHENG-FAN	5,666,667	99.96%
	Supervisor	ZHANG,YOU-QUAN	0	0.00%
FuZhun Precision Tooling (HuaiAn) Co., Ltd.	Chairperson/Director/Director/Supervisor	CHEN,GUO-BAO/YANG,GUANG-LUN /JIANG,YAN-LIN/Yang, Tsung-han	0	0.00%
FUZHUN PRECISION TOOLING (JIASHAN) CO.,LTD	Chairperson/Director/Director/Supervisor	CAI,JIAN-MIN/HUANG,ZI-QIN /LI,NAN-HUI/ZHANG, REN-WE	0	0.00%
FuJin Precision Industrial (JinCheng) Co., Ltd.	Chairperson/Vice Chairperson/Director	HONG,ZHI-QIAN/CHEN,WU-GUANG/ WU,JIAN-HE	0	0.00%
FuTaiJing Precision Electronics (BeiJing) Co., Ltd	Chairperson/Director/Director/Supervisor	CHEN,NIAN-MIN/HU,WEI-SHAN/ME NG,XIAO-YI/JIANG,FU-YONG	0	0.00%
Futaijing Precision Electronics Yantai Co., Ltd.		ZHONG,JUN-QIANG/LI,YOU-LUN/W U,GUO-XI/LIU,CAI-RONG	0	0.00%
FuTaiKang Electronics Development (YanTai) Ltd.		ZHAO,XIANG-MING/CHEN,WEI-MIN G/YANG,SEN-SHAN/CHEN,JIAN-GUO	0	0.00%
FuTaiKang Precision Components (ShenZhen) Co., Ltd		ZHANG,GUO-QIN/ZHU,HUAN-RONG/ LI,ZI-HONG	0	0.00%
Futaijie Technology Development (Shenzhen) Co., Ltd.	Chairperson/Director/Director/Supervisor	CHU,CHENG-QING/LIN,ZHANG-DE/JI ANG,YUE-FENG/ZHANG,HONG-DA	0	0.00%
FuTaiHua Industrial (ShenZhen) Limited		LI,WEI-XUAN/WANG,ZHI-WEN/Yang, Ching-kuang/DU,LING	0	0.00%
FuTaiHua Precision Electronics (ChengDu) Co., Ltd.	Chairperson/Director/Director/Supervisor	HONG,ZHI-QIAN/ZHANG,BING-LI /LIU,JUN-MU/WANG,SHUAN-TI NG	0	0.00%
FuTaiHua Precision Electronics (ZhengZhou) Co., Ltd.	Chairperson/Director/Director/Supervisor	QIU,ZHENG-WEI/ZHAO,JIN-TIAN/JIA NG,XIAO-JIANG/WU,QI-WEI	0	0.00%
Futaihua Precision Electronic (Jiyuan) Co., Ltd.		LIN,ZHEN-FU/CHENG,FANG-YI/ZHA O,JIN-TIAN/HUANG,XUAN-KAI	0	0.00%
FuNeng New Energy Technology (Nanyang) Co., Ltd.		ZENG,LONG-FEI/HUANG,XUAN-KAI/ KANG,JIAN-XUN/LI,ZI-HONG	0	0.00%
	Chairperson	Hon Chi International Investments Co., Ltd. Representative:HONG,JIN-SHENG	5,500,000	20.37%
	Director	Hon Chi International Investments Co., Ltd. Representative:HE,GUO-LIANG	5,500,000	20.37%
FLNET CO., LTD.	Director	Hon Chi International Investments Co., Ltd. Representative:ZHAO,HAO-YONG	5,500,000	20.37%
	Supervisor	Bon Shin International Investments Co., Ltd. Representative:XU,HONG-YING	18,000,000	66.67%
FuDing Precision Components (ShenZhen) Co., Ltd.	Chairperson/Director/Director	LIN,NAN-HONG /SHAO,CHUN-SHENG/LIN,CHE NG-HONG	0	0.00%
FIH (TIANJIN) PRECISION INDUSTRY CO., LTD.	Chairperson/Director/Director	XIONG,NAI-BIN/ZHANG,PEI-DE/MEN G,XIAO-YI	0	0.00%
FIH (NANJING) COMMUNICATION CO.,LTD.		WANG,YU-ZHONG/CHEN,WEI-DE/PA N,LI-ZHONG/HUANG,FEI	0	0.00%
Fih (Nanjing) Intelligent Technology Co., Ltd.		LIU,HONG-CHANG/CHEN,WEI-DE/W ANG,YU-ZHONG/HE,JIN-FENG	0	0.00%
FIH CO., LTD.	Chairperson/Director/Director/Supervisor	FIH Mobile Limited Representative: CHI,YU-YANG /ZHAN,WEN-REN /CHEN,HUI-ZHONG/PAN,LI-ZHONG	20,000,000	100.00%
Fuzhikang Precision Components (BeiJing) Co., Ltd.	ector	ZHANG,PEI-DE/CHEN,NIAN-MIN/ ZHANG,ZHI-QIANG	0	0.00%
Fuzhikang Precision Electronics (LangFang) Co., Ltd.	Chairperson/Director/Director/Supervisor	ZHANG,PEI-DE/MENG,XIAO-YI/ OU, WU-ZHENG/JIANG,FU-YONG	0	0.00%

Commen		N. D. dati	Shareholding	
Company		Name or Representative:	Shares	%
Mobile Drive Technology Co., Ltd.	Chairperson	Evenwell Holdings Limited Representative:PAN,LI-ZHONG	50,000,000	100.00%
Foxconn Intelligent Manufacturing (Fujian) Digital Technology Co., Ltd.	Chairperson/Director/Director/Supervisor	LIU,ZONG-CHANG/ WANG,HAO/WANG,ZHENG-GANG/H E,RUI-KUN	0	0.00%
Fuxiang Private equity investment fund joint venture	Executive Partner	Henan Zhongyuan RongChuang Fund Management Co., Ltd.	0	0.00%
FuXiang Precision Industrial (KunShan) Co., Ltd.	Chairperson/Director/Director/Supervisor	LIN,YAN-SHENG /CAI,GUI-FANG/CHEN,GUAN-TING/ WANG,LUN-JIE	0	0.00%
FuHuaJie Industrial (ShenZhen) Limited	Chairperson/Director/Director/Supervisor	RAO,RUI-DAI/HONG,SONG-TAI/ HUANG,WEI-BANG/YIN,JUN	0	0.00%
FU HUAKE PRECISION INDUSTRY (SHENZHEN) CO. LTD.	Chairperson/Director/Director/Supervisor	HE,GUO-LIANG/ LUO,WEI/WANG,HUI-MIN /HONG,JIN-SHENG	0	0.00%
FuhuaKe Precision Industry (GuiZhou) Co., Ltd.	Chairperson/Director/Director/Supervisor	WU,ZHAO-MING/ LIN,WEN-JIE /CAI,ZONG-ZHI/LUO,QI	0	0.00%
FUGUIKANG PRECISION ELECTRONS (GUIZHOU) CO., LTD.	Chairperson/Director/Director/Supervisor	ZHANG,ZHENG-XUAN / CHENG,GUO-ZHANG/LIN,JIN-ZHU /DU,LING	0	0.00%
FuYang Soleros Technology(NANAYNG) CO., LTD	Chairperson/Director/Director/Supervisor	YOU,XIANG-FU/ ZHUANG,CHUN-YUAN /CHEN,QING-SHAN/LIU,CAN-HUI	0	0.00%
Fu Ji Yun(Shenzhen) Technology Co.,Ltd.	Chairperson/Director/Director/Supervisor	WANG,ZHENG-GANG/LIU,ZONG-CH ANG/HUANG,ZHAO-QI/ZHAO,CHEN- LONG/ HE,RUI-KUN	0	0.00%
FUMENG ELECTRONICAL TECHNOLOGY (HEZE) CO., LTD	Chairperson/Director/Director/Supervisor	LU,XIONG-KANG/ LIN,WEN-ZHONG/YANG,PU-ER /YANG,GUANG-LUN	0	0.00%
Fu Sheng Optoelectronics Technology(Kunshan) Co., Ltd	Chairperson/Director/Director/Supervisor	WU, LI-QUN /YANG,GUANG-LUN/ JIAN,ZHI-MING /WANG,LUN-JIE	0	0.00%
FuDing Electronic Technology (JiaShan) Co., Ltd.	Chairperson/Director/Director/Supervisor	LIN,YAN-SHENG/ HUANG,ZI-QIN/LI,NAN-HUI /WANG,LUN-JIE	0	0.00%
FuDing Precision Industrial (ZhengZhou) Co., Ltd.	Chairperson/Director/Director/Supervisor	CHEN,YI-XIN/KANG,GUO-PING /LU,XIONG-KANG/JIAN,JING-QUAN	0	0.00%
Rich Dreams Network Technology (Hangzhou) Limited	Chairperson/Director/Director/Supervisor	XIE,JIAN-ZHONG/XU,SI-YONG/WAN G,XUE-GONG/OU,YU	0	0.00%
KICK2REAL CO., LTD.	Supervisor	LinYih International Investments Co., Ltd. Representative:CHENG,PEI-ZHU	400,000	100.00%
Fulian Intelligence Workshop (Shenzhen) Co., Ltd.	Chairperson/Director/Director/Supervisor	LIU,YING-XIN/ LIU,YU-QING/XU,FU-QIANG/ZHANG ,WEN-XIN	0	0.00%
FuJun Precision Electronics (ChongGing) Co., Ltd.	Chairperson/Director/Director/Supervisor	LI,LONG-BIN/HONG,SONG-TAI/HUA NG,KUN-YING/QIN,WEI-SHAN	0	0.00%
Fuhong Cloud Computing (TianJin) Co., Ltd.	Chairperson/Director/Director/Supervisor	XU,TIAN-PING/WANG,YU-CHENG/LI AO,MING-GUI/WANG,CHENG-HUAN G	0	0.00%
Foxon (Dezhou) Technical Co. LTD	Executive Director/Supervisor	WU,YI-FANG/XU,SHUO-XIU	0	0.00%
FuHonYuan (ShenZhen) Environment Technology Inc.	Executive Director/Supervisor	SHI,GUO-HUA/GAO,CHONG-JIE	0	0.00%
FOXCONN GLOBAL NETWORK	Chairperson	Asia Pacific Telecom Co.,Ltd. Representative: HUANG,NAN-REN	14,180,000	40.40%
CORPORATION	Director	Asia Pacific Telecom Co.,Ltd. Representative: GAO, SHANG-ZHEN	14,180,000	40.40%

Company	Title	Name or Representative:	Shareholding	
Company	Title	-	Shares	%
	Director	Hyield Venture Capital Co., Ltd. Representative: QIU,DENG-SONG	10,077,000	28.71%
	Director	Hyield Venture Capital Co., Ltd. Representative:HE,GUO-LIANG	10,077,000	28.71%
	Director	GAINS Investment Corporation Representative:CHEN,HUANG-BIN	3,000,000	0.85%
	Supervisor	WANG,XUE-NIANG	0	0.00%
	Supervisor	XU,HONG-YING	0	0.00%
FuYu Electronic Technology (HuaiAn) Co., Ltd.	Chairperson/Director/Director/Supervisor	WU,RONG-FA / JIANG,YAN-LIN/HUANG,CHAO-DON G /JIAN,JING-QUAN	0	0.00%
Langfang city Fuyang New Energy Technology Co., Ltd.	Executive Director/Supervisor	LIU,CAN-HUI/CAI,GUI-FANG	0	0.00%
Langfang Hui Ju Yin Qing Zhong Chuang Kong Jian Limited Company	Executive Director/Supervisor	HUANG,QUN-REN/DING,XIAO-CHU AN	0	0.00%
LangFang Fertile Plan Logistics Co., Ltd.	Executive Director/Supervisor	YANG,QIU-JIN/CHEN,SHI-JIE	0	0.00%
LangFang YuZhan Technology Limited	Chairperson/Director/Director/Supervisor	XIANG,XU-HONG/XU,XING-REN/HO NG,MING-XIN/CHEN,HUAN-CONG	0	0.00%
	Chairperson	Hyield Venture Capital Co., Ltd. Representative:WANG,CHENG-HUANG	11,523,759	11.31%
A TWO TECHNICA COVING	Director	Bon Shin International Investments Co., Ltd. Representative:LI,SHUN-DE	7,967,798	7.82%
ALTUS TECHNOLOGY INC.	Director	Hon Chi International Investments Co., Ltd. Representative: HUANG,AI-QI	7,967,798	7.82%
	Supervisor	LinYih International Investments Co., Ltd. Representative:GONG,WEN-LIN	6,154,156	6.04%
BIG INNOVATION COMPANY LTD.	Chairperson/Director/Director/Supervisor	BIG INNOVATION HOLDINGS LIMITED Representative: PENG,JIE-PING/YANG,SHENG-FAN/ ZHONG,QIU-XIONG/LIN,XIU-HAN	10,000,000	100.00%
LIFE 8 CREATIVE CO., LTD.	Chairperson	LinYih International Investments Co., Ltd. Representative:HONG,JIN-SHENG	24,000,000	100.00%
HUNAN JUSDA Supply Chain Management Co., Ltd.	Executive Director/Supervisor	YANG,QIU-JIN/CHEN,SHI-JIE	0	0.00%
GUIZHOU FUNAYUANCHUANG TECHNOLOGY CO., LTD	Executive Director/Supervisor	Wang, Chun-chieh/LU,WEN-BIN	0	0.00%
Guizhou FIH Precision Electronics Co., Ltd.	Chairperson/Director/Director/Supervisor	WU,ZHAO-MING/ HUANG,YU-JING/YAN,JIN-QIAN/XIA O,ZHI-WEI	0	0.00%
Guizhou Fuhuada Electronic Co., Ltd.	Chairperson/Director/Director	CAO,QI-LONG/LIU,HONG-REN/ ZHUO,TONG-MIN	0	0.00%
DYNAMIC COMPUTING TECHNOLOGY CO., LTD.	Chairperson/Director/Director/Supervisor	Bon Shin International Investments Co., Ltd. Representative:XU,SHOU-GUO/TANG,J I-LONG/ZHAN,HONG-ZHOU/WANG, CHENG-HUANG	12,000,000	100.00%
Synergy Integration Technology (Shanghai) Inc	Executive Director/Supervisor	CHARLES YAWEI REN/QIN,WEI-SHAN	0	0.00%
	Chairperson	LinYih International Investments Co., Ltd. Representative:HONG,SONG-TAI	5,588,757	94.46%
Synergy Circulation Technology Co., Ltd.	Director	LinYih International Investments Co., Ltd. Representative:GAO,SHI-ZHONG	5,588,757	94.46%
	Director	LinYih International Investments Co., Ltd. Representative:YI,CHUN-HAO	5,588,757	94.46%
	Supervisor	QIN,WEI-SHAN	0	0.00%

Company	Title	N D	Shareholding	
Company		Name or Representative:	Shares	%
Polight Technologies Ltd.	Director	Fullertain Information Technologies Limited Representative:YE,CHENG-EN	Contributed NT\$ 357,000,000	-
Xinjiang Kaopu Supply Chain Management Co., Ltd.	Executive Director/Supervisor	LI,YONG-RUI/ZHAO,KE-WEI	0	0.00%
Yuan Kang Agrictural Technology Co., Ltd.		LIU,JI-REN/BAI,PEI-YU/TIAN,PEI-LIN G/CHEN,KAI-SHENG	0	0.00%
YanTai FuLiTong International Trading Co., Ltd.		ZHENG,GUANG-JIE/LIN,YI-SONG/W ANG,YAO-DONG/LUO,SHENG-QI	0	0.00%
EFEIHU (YANTAI) LIMITED		ZHENG,GUANG-JIE/CHEN,JIA-HUI/L UO,SHENG-QI/XIA,KE-PING	0	0.00%
YanTai FuTaiTong International Logistics Co., Ltd.	Executive Director/Supervisor	YANG,QIU-JIN/CHEN,SHI-JIE	0	0.00%
YanTai FuHuaDa Precision Co., Ltd.		ZHENG,GUANG-JIE/WANG,YAO-DO NG/HU,JUN-QI/LI,CHUAN- LI	0	0.00%
Yantai Economic&Technological Development Area Hon	Legal Representative:	WU,BO	0	0.00%
Yantai Ur New Material Technology Co., Ltd.	Chairperson/Director/Director/Supervisor	JIN,BI-QIAO/JIANG,XIAO-BO/LIU,SHI -MING/ CHEN,SHOU-BIN	0	0.00%
KING GIANTS PRECISION IND. CO., LTD.	•	Hyield Venture Capital Co., Ltd. Representative::CHEN,MI-JIAN /HUANG,GUO-YAN/YANG,SHI-JUN/L IN,DONG-SHENG	500,000	100.00%
Inncom Technology (ChongQing) Co., Ltd.	Chairperson/Director/Director/Supervisor	ZHENG,SHI-PING/MO,RUI-LIN/HUAN G,KUN-YING/QIN,WEI-SHAN	0	0.00%
	Chairperson	TRANSLUCK HOLDING LIMITED Representative:CHI,YU-YANG	128,314,000	85.54%
CHIUN MAI COMMUNICATION SYSTEMS, INC.	Director	TRANSLUCK HOLDING LIMITED Representative:LIN,JIA-YI	128,314,000	85.54%
	Director	TRANSLUCK HOLDING LIMITED Representative:PAN,LI-ZHONG	128,314,000	85.54%
	Supervisor	DAI,WEI-SI	0	0.00%
	Chairperson	LIFE 8 CREATIVE CO., LTD. Representative: HONG,JIN-SHENG	4,975,000	99.50%
LINKOOH TECHNOLOGY INC.	Director	LIFE 8 CREATIVE CO., LTD. Representative: HE,GUO-LIANG	4,975,000	99.50%
	Director	LIFE 8 CREATIVE CO., LTD. Representative: LIN,YI-XUN	4,975,000	99.50%
	Supervisor	XU,HONG-YING	0	0.00%
JiaShan PV Technology Co. Ltd.	Chairperson/Director/Director/Supervisor	YOU,XIANG-FU/LIU,CAN-HUI/CHEN, QING-SHAN/CAI,GUI-FANG	0	0.00%
Jia Ming Leasing (Shanghai) Company Limited	•	DU,LING/HUANG,DE-CAI/ZHANG, REN-WE/CAI,GUI-FANG	0	0.00%
Jiaxing Zhixie Trading Co.,Ltd.		HU,GUO-HUI/ZHAN,MING-SHENG/ YE,JIAN-DONG /XIONG,SHI-LI	0	0.00%
JiaXin Aifengpai Trading Co.,Ltd.		HU,GUO-HUI/ZHAN,MING-SHENG/ DENG,XIN-YU /XIONG,SHI-LI	0	0.00%
G-TECH Optoelectronics (Shenzhen) Co.,Ltd	•	XIONG, YI/LIU, LU/ZHOU, XIAO-NING/ SHEN, JIA-ZHEN	0	0.00%
Fushirui ChenDu Precision Industry Co., Ltd.		LIN,DONG-SHENG/CAI,ZI-QI/ZENG,Z HI-KUAN/HUANG,QIN-XIAN	0	0.00%
FuShiRui Precision Industry (JinCheng) Co.,Ltd.		LIN,DONG-SHENG/CAI,ZI-QI/ZENG,Z HI-KUAN/HUANG,QIN-XIAN	0	0.00%
Fushirui Zhengzhou Precision Industry Co., Ltd.		LIN,DONG-SHENG/ZHAO,YUN/CAI,Z I-QI/HUANG,QIN-XIAN	0	0.00%
FOXNUM (JIYUAN)		LIN,DONG-SHENG/CAI,ZI-QI/ZENG,Z HI-KUAN/HUANG,QIN-XIAN	0	0.00%

Company	Title	Name of Democratation	Shareholding	
Company		Name or Representative:	Shares	%
Guangzhou Wangliu Logistics Co., Ltd.	Executive Director/Supervisor	FENG,XIN-LING/YIN,XIAO-REN	0	0.00%
GUANGZHOU JUSDA SUPPLY CHAIN MANAGEMENT CO., LTD.	Executive Director/Supervisor	YANG,QIU-JIN/CHEN,YAN-ZHEN	0	0.00%
Guangzhou Ur Materials Technology Co., Ltd.	Chairperson/Director/Director/Supervisor	ZHUO,JIA-QING/TU,JIAN-HUI/LIU,SH I-MING/CHEN,SHOU-BIN	0	0.00%
China ASEAN Supply Chain Management Co., Ltd.	Chairperson/Vice Chairperson/Director/Dir ector/Director/Superviso r/Supervisor	ZHENWEI MAO/NITHI PATARACHOKE/LIU,FENG/YANG,QI U-JIN/ PAITOON JIRANANTARAT/ GUAN,GUANG-DE/CHARINTORN NOPARAT	0	0.00%
Guangxi Fumeng Innovation Technology Co., Ltd.	Legal Representative:	CHEN,YU-FU	0	0.00%
Oyeze Internet Technology (Shenzhen) Co., Ltd.	Executive Director/Supervisor	HU,ZHI-SHEN/YOU,TIAN-BAO	0	0.00%
Pan Zhou Fu Gui Kang Precision Electronic Co. Ltd.	Chairperson/Director/Director/Supervisor	LIU,HONG-REN/LIN,WEN-BIN/XU,B O-MING/LI,WEI-QUAN	0	0.00%
	Chairperson	Bon Shin International Investments Co., Ltd. Representative:LIN,DONG-SHENG	6,713,106	16.56%
	Director	Bon Shin International Investments Co., Ltd. Representative:CHEN,HUAN-CONG	6,713,106	16.56%
FOXNUM TECHNOLOGY CO., LTD.	Director	Hon Chi International Investments Co., Ltd. Representative:CAI,ZI-QI	14,973,839	36.95%
	Director	Hon Chi International Investments Co., Ltd. Representative:ZHANG,HAN-JIE	14,973,839	36.95%
	Director	Hon Chi International Investments Co., Ltd. Representative:HUANG,MING-RUI	14,973,839	36.95%
	Supervisor	HonYuan International Investments Co., Ltd. Representative:LIN,YI-ZHONG	11,064,632	27.30%
Zhengzhou Yongyang Testing Services Co., Ltd	Chairperson/Supervisor	CAO,FENG-QIN/ JIANG,MU-REN	0	0.00%
ZhengZhou Justa Logistics Co., Ltd	Executive Director/Supervisor	YANG,QIU-JIN/LIU,FENG	0	0.00%
Zhengzhou Jusda Industrial Park Development Co., Ltd.	Executive Director/Supervisor	YANG,QIU-JIN/LIU,FENG	0	0.00%
Zhengzhou Zhunxuntong technology Co., Ltd.	Executive Director/Supervisor	YANG,QIU-JIN/LIU,FENG	0	0.00%
Zhengzhou Airport Economic comprehensive Experimen	Chairperson/Director/Director/Supervisor	MEI,JIAN-ZHONG/ LIU,JUN /HUANG,DE-CAI/WANG,LUN-JIE	0	0.00%
Zhengzhou Fuyu Occupation training school	Legal Representative:	ZHANG,ZHAN-WU	0	0.00%
Zhengzhou Fuyusheng Energy Technology Co., Ltd.	Chairperson/Director/Director/Supervisor	YOU,XIANG-FU/LIU,CAN-HUI/CHEN, JIONG-LIANG /WANG,LUN-JIE	0	0.00%
Zhengzhou Fuyucheng Agricultural Biotechnology Co., Ltd.	Chairperson/Director/Director/Supervisor	YOU,XIANG-FU/LIU,CAN-HUI/CHEN, JIONG-LIANG /WANG,LUN-JIE	0	0.00%
Zhengzhou Fulian Intelligent Workshop Co., Ltd.	Chairperson/Director/Director/Supervisor	LIU,YING-XIN/WANG,WAN-JUN /TAN,JUN-WEN/GUO,YAN-HO NG	0	0.00%
Zhengzhou WanmaYun Elec. Technology Co., Ltd.	Chairperson/Director/Director/Supervisor	SUN,JIA-LIN/ZHANG,GANG/WANG,Z HI-WEN/GUO,YAN-HONG	0	0.00%
Zhengzhou Yu teng Precision Technology Co., Ltd.		XU,XING-REN/ZHAO,JIN-TIAN/QIU,Z HENG-WEI/LI,GONG-CHEN	0	0.00%
Zhengzhou HongRen Cutting Tool Ltd.		LI,JUN-QI/JIANG,YI-MIN/LIU,QING/ CHEN,LU-YANG	0	0.00%
Kaopu Information Technology (Beijing) Co., Ltd.		ZHAO,ZHONG-SHAN/YANG,QIU-JIN/ LI,YONG-RUI/LIU,FENG	0	0.00%
Kaopu Information Technology (Shenzhen) Co., Ltd.	Executive Director/Supervisor	SUN,MING-HUA/ LIANG,RUI	0	0.00%

Company	Title	Name or Representative:	Shareholding	
Сотрану		•	Shares	%
XINGFOX ENERGY TECHNOLOGY CO., LTD.	Chairperson/Director/Director/Supervisor	XingFox Energy (Cayman) Technology Co., Ltd. Representative: CAO,CHANG-GONG/Yang, Tsung-han/CAI,DONG-TING/ Li, Shu-ching	7,503,000	100.00%
Jin Ji Full Precision Machinery (HengYang) Co., Ltd	Chairperson/Director/Director/Supervisor	ZENG,ZHI-KUAN /WU,JIAN-HE/DU,MO-XI/KUANG,XIA O-MING	0	0.00%
Hengyang Fuxiangyun Culture Co., Ltd.	Chairperson/Director/Director/Supervisor	XU,ZHI-JIAN/LONG,SHI-KAI/ZUO,GU AN-JUN/HUANG,GUANG-YU	0	0.00%
Hengyang Yuzhan Precision Technology Co.,Ltd	Chairperson/Director/Director/Supervisor	XUE,BO/YU,ZHI-CHAO/XIANG,XU-H ONG/CHEN,HUAN-CONG	0	0.00%
HENGYANG HENGZHIFU FINANCE AND ACCOUNTING SERVICES CO.,LTD	Chairperson/Director/Director/Supervisor	WU,ZHENG-GAO/ WU,YAN/LI,LE-HONG/LU,CHU-HON G	0	0.00%
HengYang FuTaiHong Precision Industry Co., Ltd.	Chairperson/Director/Director/Supervisor	LIAO,YI-JUN/CHEN,GUI-XI/OU,YAN G-WEN/ZHANG,GUO-JING	0	0.00%
XilinGol League Beiguobatuo Supply Chain Management Co., Ltd.	Executive Director/Supervisor	LI,YONG-RUI/ZHANG,WEN-JUN	0	0.00%
Ur Industry Materials (LangFang) Co., Ltd.	Chairperson/Director/Director/Supervisor	CHEN,WEN-RONG/JIANG,HUAN-WU/ DU,MO-XI/LIANG,ZHI-BIN	0	0.00%
Ur Materials Industry (ShenZhen)Co., Ltd.	Chairperson/Director/Director/Supervisor/Supervisor	LIU,SHI-MING/TU,JIAN-HUI/DU,MO- XI/JIANG,XIAO-BO/ YAN,ZHONG-CHUAN/YIN,WEI-XION G	0	0.00%
Ur New Materials Technology (Wuhan) Co., Ltd	Chairperson/Director/Director/Supervisor	JIN,BI-QIAO/JIANG,XIAO-BO/LIU,SHI -MING/CHEN,SHOU-BIN	0	0.00%
Ur Hongxin Testing Technology (Dongguan) Co., Ltd.	Chairperson/Director/Director/Supervisor	CHEN,WEN-RONG/LIU,MEI-ZHAO/DI NG,LI-MIN/LIANG,ZHI-BIN	0	0.00%
Ur Hongxin Detection Technology (Shenzhen) Co., Ltd	Chairperson/Director/Director/Supervisor	CHEN,WEN-RONG/LIU,MEI-ZHAO/DI NG,LI-MIN/LIANG,ZHI-BIN	0	0.00%
Jinan Development Property Development Co., Ltd.	Chairperson/Director/Director/Supervisor	ZHANG, REN-WE/CAI,GUI-FANG/HUANG,DE- CAI/WANG,LUN-JIE	0	0.00%
CandleDino Network security technology (Shenzhen) Co., Ltd.	Executive Director/Supervisor	HU,ZHI-SHEN/YOU,TIAN-BAO	0	0.00%
Scienbizip Consulting (SZ) Ltd.	Chairperson/Director/Director/Supervisor	XIE,ZHI-WEI/LIN,JIA-SHENG/WENG, JUN-YI/CAI,PEI-YUN	0	0.00%
Scienbizip Consulting (Far East) Co., Ltd.	Chairperson	ScienBiziP Consulting Inc. Representative: LIN,JIA-SHENG	5,000,000	100.00%
QUKUAILIAN INFORMATION TECHNOLOGY (SHENZHEN) CO., LTD.	Chairperson/Director/Director/Supervisor	LI,REN-JIE/SOULAIMANE HTITE/ HUANG,DE-CAI/XIONG,SHI-LI	0	0.00%
HonYuan International Investments Co., Ltd.	Chairperson	Hon Hai Precision Industry Co., Ltd. Representative:: HUANG,DE-CAI	341,678,900	100.00%
Hongzhaoda Integrated Innovative Service(Kunshan) Co.,Ltd	Chairperson/Director/Director/Supervisor	CHEN,JING-XUN/CHEN,JUN-CHENG/ YU,ZHONG-XUN/HONG,SONG-TAI	0	0.00%
INGRASYS TECHNOLOGY INC.	Chairperson/Director/Director/Director/Director/Supervisor	INGRASYS (SINGAPORE) Pte Ltd. Representative: ANG,JI-LONG/HOU,QING-NAN/XU,S HOU-GUO/ ZHAN,HONG-ZHOU/DING,ZHAO-BA NG/LI,SHUN-DE/GONG,WEN-LIN	45,410,000	100.00%
HongZhun Precision Tooling (KunShan) Co., Ltd.	Chairperson/Director/Director/Supervisor	ZHUANG,YUAN-ZHENG/CHEN,GUA N-TING/YANG,YU-LUN/WANG,LUN- JIE	0	0.00%
HongZhun Precision Tooling (ShenZhen) Co., Ltd.	Chairperson/Director/Director	ZHI,JI-LU/HONG,ZHI-QIAN/WU,JIAN- HE	0	0.00%

C	T:41.	Name of Boundaries	Shareholo	ding
Company	Title	Name or Representative:	Shares	%
Foxway Precision Industrial (HangZhou) Co., Ltd.	Chairperson/Director/Director/Supervisor	HUANG,GUO-RONG/LIU,JIN-YU/HO NG,JIN-SHENG/LI,HONG-WEN	0	0.00%
Hongfu (Shenzhen) Equity Investment Fund Management Co., Ltd.	Chairperson/Director/Director/Supervisor	HUANG,DE-CAI/WANG SEN/LIN,XING-YANG/ TU,QIAO-YAN	0	0.00%
HONG FU CHENG Technology (Tianjin) Co., Ltd	Executive Director/Supervisor	LI,GUO-YU/DU,LING	0	0.00%
HON FU CHENG PRECISION ELECTRONICS (CHENGDU) CO., LTD.	Chairperson/Director/Director/Supervisor	LI,GUO-YU/Yang, Ching-kuang/CHENG,HUI-ZHEN/DU,LI NG	0	0.00%
Hongfuzhun Precision Shenzhen Co., Ltd.	Chairperson/Director/Director/Supervisor	LIN,DONG-SHENG/ZHAO,YUN/CAI,Z I-QI/CHENG,FANG-YI	0	0.00%
HongFuTai Precision Electronics (YanTai) Co., Ltd.		LIN,YI-SONG/WANG,YAO-DONG/LIN ,CHUN-XI/CHEN,PIN-YI	0	0.00%
Hongfu Inno ( Hangzhou ) Co., Ltd.	Chairperson/Director/Director/Supervisor	LI,GUO-YU/Yang, Ching-kuang/QIU,MEI-XUN/YANG,WE N-HONG	0	0.00%
HONGFUSHENG PRECISION ELECTRONICS (ZHENGZHOU) CO., Ltd.	Chairperson/Vice Chairperson/ Director/Supervisor	CHEN,ZHAO-DE/LIAO,ZHEN-YU/ZH OU,SHU-ZHENG/LIAO,QI-JIE	0	0.00%
HONGFUJIN PRECISION INDUSTRY (WUHAN) CO., LTD	Chairperson/Director/Director/Supervisor	CHEN,CONG-HAN/FAN,ZHEN-SHEN G/LIN,YI-SHENG/HONG,SONG-TAI	0	0.00%
Hongfujin Precision Industry (Shenzhen) Co., Ltd.	Chairperson/Director/Director	ZHU,HUAN-RONG/CHEN,ZHEN-GUO /ZHANG,CHUAN-WANG	0	0.00%
Hong Fujin Precision Industry (HengYang) Co., Ltd.	Chairperson/Director/Director/Supervisor	WU,JIAN-HE/LIU,LI-RONG/TANG,QI NG-GUI/CHEN,YU-LAN	0	0.00%
HongFuJin Precision Electronics (TianJin) Co., Ltd	Chairperson/Director/Director/Supervisor	XU,TIAN-PING/WANG,YU-CHENG/LI AO,MING-GUI/WANG,CHENG-HUAN G	0	0.00%
HongFuJin Precision Electronics (ChengDu) Co., Ltd	Chairperson/Director/Director/Supervisor	LI,GUO-YU/Yang, Ching-kuang/CHENG,HUI-ZHEN/DU,LI NG	0	0.00%
HongFuJin Precision Electronics (ChongQing) Co., Ltd.	Chairperson/Director/Director/Supervisor	LI,LONG-BIN/FANG,HONG-GUANG/Z HANG,GUO-HONG/HONG,SONG-TAI	0	0.00%
Hongfujing Precision electronic (KaiLi) Co., Ltd.	Chairperson/Director/Director/Director/Supervisor	LUO,QI/XU,LEI/ZHANG,MENG-YAN G/CAO,QI-LONG/CHEN,PIN-YI	0	0.00%
HONGFUJIN PRECISION ELECTRONICS (GUIYANG) CO., LTD	Chairperson/Director/Director/Supervisor	LI,YU-WEI/NI,FENG-GUO/WANG,YU- CHENG/WANG,CHENG-HUANG	0	0.00%
HongFuJin Precision Industrial (YanTai) Co., Ltd.	Chairperson/Director/Director/Supervisor	ZHENG,GUANG-JIE/LIAO,YING-LAN G/PENG,YAO-ZHE /XIA,KE-PING	0	0.00%
HongFuJin Precision Electronics (ZhengZhou) Co., Ltd.	Chairperson/Director/Director/Supervisor	XUE,BO/WANG,XUE/CHEN,LIAN-ZH U/GUO,YAN-HONG	0	0.00%
	Chairperson	Hon Hai Precision Industry Co., Ltd. Representative:: HUANG,DE-CAI	1,174,960,420	97.95%
Hyield Venture Capital Co., Ltd.	Supervisor	Bon Shin International Investments Co., Ltd. Representative:ZHANG,CHUAN-WANG	24,539,580	2.05%
HonViina Intermetional Investments Co	Chairperson	HonYuan International Investments Co., Ltd. Representative:HUANG,DE-CAI	1,667,000	50.00%
HonYiing International Investments Co., Ltd.	Supervisor	Hon Chi International Investments Co., Ltd. Representative:ZHANG,CHUAN-WANG	1,667,000	50.00%
Flow Vision Technology Company	Chairperson/Director/Director/Supervisor	LAI,ZHI-ZHONG/HONG,JIN-SHENG/C HEN,MIN-FENG/LI,MING	0	0.00%
Hon Chi International Investments Co., Ltd.	Chairperson	Hon Hai Precision Industry Co., Ltd. Representative:: HUANG,DE-CAI	300,280,000	100.00%
Foxtron Vehicle Technologies Co.,Ltd.	Chairperson	Hon Hai Precision Industry Co. Ltd Representative:LIU,YANG-WEI	785,032,075	51.00%

Company	Title	Name or Representative:	Sharehole	ding
Company	Title	_	Shares	%
	Vice Chairperson	Hua-chuang Automobile Information Technical Center Co Representative:ZUO,ZI-SHENG	754,200,000	49.00%
	Director	Hon Hai Precision Industry Co. Ltd Representative:HUANG,QIU-LIAN	785,032,075	51.00%
	Director	Hon Hai Precision Industry Co. Ltd Representative:YE,GUANG-ZHAO	785,032,075	51.00%
	Director	Hon Hai Precision Industry Co. Ltd Representative:LI,GUANG-YAO	785,032,075	51.00%
	Director	Hua-chuang Automobile Information Technical Center Co Representative:YAO,ZHEN-XIANG	754,200,000	49.00%
	Director	Hua-chuang Automobile Information Technical Center Co Representative:CAI,WEN-RONG	754,200,000	49.00%
	Supervisor	HUANG,BI-JUN	0	0.00%
	Supervisor	CHEN,YUAN-LONG	0	0.00%
Hong Chi Consultant (Shenzhen) Co., Ltd	Executive Director/Supervisor	GUO,JUN-HONG/ZHANG,JIN-WEN	0	0.00%
Hong Ding Management Consultants (Shenzhen) Co., Ltd.	Executive Director/Supervisor	HUANG,DE-CAI/LIN,XING-YANG	0	0.00%
	Chairperson	LIFE 8 CREATIVE CO., LTD. Representative: SUN,SHU-GUO	1,250,000	71.27%
OMNIGUIDER INC.	LIFE 8 CREATIVE CO., LTD.  Director Representative: GAO,QI- XIANG		1,250,000	71.27%
	Director	LIFE 8 CREATIVE CO., LTD. Representative: HE,GUO-LIANG	1,250,000	71.27%
	Supervisor	CHEN,ZI-YING	0	0.00%
ANHUI HONGQING PRECISION MACHINE CO., LTD.	ector/Supervisor	LIN,DONG-SHENG/WANG,XUE-SON G/ZHUANG,DE-JI/SHI,HAI-FANG	0	0.00%
Hong-Qi Mechatronics (Anhui) Co., Ltd.	Chairperson/Director/Director/Supervisor	LIN,DONG-SHENG/CAI,ZI-QI/PAN,A N-SHENG/CHEN,FEI-XU	0	0.00%
HON LIN Technology Co., Ltd.	Chairperson/Director	Hyield Venture Capital Co., Ltd. Representative: HONG,JIN-SHENG/HE,RUI-KUN	10,000,000	100.00%
FORTUNEBAY SEMICONDUCTORS (SHENZHEN) CO., LTD.	ector/Supervisor	ZHONG,QIU-XIONG/HE,ZONG-XIAN/ LIU, JIN-XUN/LIN,XIU-HAN	0	0.00%
Jiangyu Innovation Medical Technology Chengdu CO.,LTD		JIANG,ZHI-XIONG/LIU,BING-HAO/W ANG,NING/ZHANG,YA-FANG/ LI,GUO-YU/QIU,MEI-XUN	0	0.00%
SHIH HUA TECHNOLOGY LTD.	Chairperson/Supervisor	CNTouch Inc Representative: Wang, Chun-chieh/HUANG,BI-JUN	16,000,000	100.00%
Penglong Real Estate Development (Jincheng) Co., Ltd.	Chairperson/Director/Director/Supervisor	GUO,YUE-MEI/DU,LING/LIU,HUI-YI NG/JING,HAI-LONG	0	0.00%
Bon Shin International Investments Co., Ltd.	Chairperson	Hon Hai Precision Industry Co., Ltd. Representative:: HUANG,DE-CAI	1,128,730,000	100.00%
Suzhou Furningxing Trading Co., Ltd.	Executive Director/Supervisor	HU,GUO-HUI/ZHAN,MING-SHENG	0	0.00%
Teng Yi New Energy Technology (Kunshan) Co., Ltd	Chairperson/Director/Director/Supervisor	Yang, Tsung-han/HUANG,QUAN-DE/CAO,CH ANG-GONG/WANG,LUN-JIE	0	0.00%
Lankao Yuzhan Intelligent Manufacturing Technology Co.,Ltd	ector/Supervisor	JIN,LEI/YU,ZHI-CHAO/ZOU,WEN-LO NG/WU,QI-WEI	0	0.00%
Lankao YuFu Precision Technology Co., Ltd.	ector/Supervisor	XU,XING-REN/JIN,LEI/YU,ZHI-CHAO /LI,GONG-CHEN	0	0.00%
LanKao YuDe Environment Material Technology Inc.	Chairperson/Director/Director/Supervisor	YU,ZHI-CHAO/DU,PING/XIANG,XU- HONG/CHEN,HUAN-CONG	0	0.00%

Compony	Title	Name or Representative:	Shareholo	ding
Company	Title	Ivalle of Representative.	Shares	%
HEBI YUZHAN PRECISION	Chairperson/Director/Dir	XUE,BO/YU,ZHI-CHAO/XIANG,XU-H	0	0.00%
TECHNOLOGY CO., LTD.	ector/Supervisor	ONG/LI,GONG-CHEN	U	0.00%

## (g) Summarized Operation Results of Affiliated Enterprises

Units: NTD

Company	Currency	Paid-in Capital	Total Liabilities	Net Worth	Net Operating Revenue	Operating Income	Profit/Loss for Current Period	EPS
1st Special Material International Holdings Limited	TWD	621,999,868	303,858,674	318,141,194	116,966,317	(25,271,337)	(29,782,499)	(0.05)
689522 N.B. Ltd.	TWD	0	0	0	0	0	0	0.00
ACHERNAR HOLDINGS LTD.	TWD	518,364,565	14,240,000	504,124,565	0	0	(38,385,361)	(0.07)
AchernarTek Inc.	TWD	577,563,720	73,439,155	504,124,565	0	(38,361,721)	(38,385,361)	(0.07)
Adams Street Development, LLC	USD	20,235,134	6,255	20,228,879	42,954	16,253	290,543	0.15
Advance Automation Holding Co., Ltd.	TWD	2,370,578,596	0	2,370,578,596	0	0	392,101,462	0.81
Advance Class Holdings Limited	TWD	732,700,517	0	732,700,517	0	0	224,353,381	1.29
AFE, INC.	TWD	2,954,875,956	185,937,063	2,768,938,893	2,111,957,205	290,817,507	196,180,470	0.06
Aguila Convergence Worldwide, Inc.	TWD	0	0	0	0	0	0	0.00
Ambit International Limited.	TWD	47,110,537,776	0	47,110,537,776	0	(360,806)	7,796,973,257	3.67
Ambit Microsystems (Cayman) Ltd.	TWD	43,497,335,370	0	43,497,335,370	0	(150,705)	7,207,203,394	3.57
Anrui Holdings Ltd.	TWD	101,513,201	0	101,513,201	0	0	(1,465,857)	(0.03)
Apex Enhanced Capital Limited	TWD	259,766	0	259,766	0	(50,826)	(50,826)	0.00
Apex Gold Limited	TWD	(14,511,699)	0	(14,511,699)	0	0	(70,625)	0.00
Aptech Electronics Pte. Ltd.	USD	265,559	8,687	256,872	0	(34,573)	(34,573)	(0.11)
Argyle Holdings Limited	TWD	180,482,673,484	0	180,482,673,484	0	(40,218)	13,377,714,893	1.10
Armadale Holdings Limited	TWD	9,048,328,995	302,435,927	8,745,893,068	466,396,899	(3,449,549)	(56,151,324)	(0.03)
Asia Pacific Telecom Hong Kong Co., Ltd.	TWD	3,173,605	55,306	3,118,299	0	(102,211)	(187,284)	(0.02)
Asia Sino Industrial Limited	TWD	13,204,513,508	0	13,204,513,508	0	0	615,956,157	0.12
Asian Luck Industrial Limited	TWD	(31,998,761)	0	(31,998,761)	0	(77,480)	(46,390,929)	(0.29)
Asiawell Engineering Limited	USD	0	0	0	0	0	(7,256,000)	(0.13)
BAKER STREET LLC	USD	53,492,173	0	53,492,173	0	(26)	885,804	0.17

Company	Currency	Paid-in Capital	Total Liabilities	Net Worth	Net Operating Revenue	Operating Income	Profit/Loss for Current Period	EPS
Bang Tai International Logistics Co.,Limited	HKD	340,121,540	171,929,025	168,192,515	331,762,920	108,827,212	95,870,480	9.59
Belkin Asia Pacific Ltd.	USD	29,889,901	29,156,466	733,434	31,758,982	1,117,712	(755,156)	(377,577.78)
Belkin BV	USD	61,475,339	8,433,194	53,042,145	10,518,044	2,053,388	3,002,684	75.06
Belkin C.V. (US), Inc.	USD	41,133,891	90,521,432	(49,387,541)	0	(9,501,678)	(3,082,494)	(30,824.94)
Belkin Canada Corporation	USD	1,310,584	619,116	691,468	1,015,092	92,281	113,765	0.00
Belkin CHB US, LLC	USD	0	0	0	0	0	0	0.00
Belkin Echo B.V.	USD	129,995	556,458	(426,462)	0	0	(415,741)	0.00
Belkin Echo Holdings LLC	USD	0	5,749,511	(5,749,511)	0	0	(3,948,555)	0.00
Belkin Gmbh (Germany)	USD	5,074,093	57,777	5,016,316	903,349	30,308	76,695	0.00
Belkin HK Technology Limited	USD	4,820	102,706	(97,886)	0	(6,489)	(150,010)	(75,005.13)
Belkin Hong Kong Limited	USD	4,095,823	2,066,600	2,029,223	6,931,621	325,591	355,473	177,736.32
Belkin Inc.	USD	368,367,430	84,836,425	283,531,005	419,062,549	8,380,582	6,127,087	612.70
Belkin India Private Limited	USD	1,414,653	185,975	1,228,678	485,856	89,315	63,251	0.08
Belkin International, Inc	USD	125,082,344	112,429,416	12,652,928	0	(33,874,818)	(5,956,307)	(634.87)
Belkin KK	USD	5,399,240	4,554,081	845,158	11,206,815	2,150,416	243,938	243.62
Belkin Limited -Australia	USD	27,100,299	13,546,941	13,553,358	35,180,670	4,858,936	1,531,448	0.21
Belkin Limited -Korea	USD	2,065,359	869,251	1,196,108	1,885,017	169,179	84,743	11.30
Belkin Limited -UK	USD	58,930,628	80,440,608	(21,509,980)	156,120,557	3,192,588	1,504,611	0.75
Belkin PTE Limited	USD	1,233,809	18,230	1,215,579	17,538	835	1,224	0.02
Belkin SARL	USD	196,054	2,627	193,427	0	0	0	0.00
Belkin SAS	USD	2,485,932	366,596	2,119,336	1,914,892	145,327	124,953	32.71
Best Behaviour Holdings Limited	TWD	844,194,911,519	27,251,932,204	816,942,979,315	107,613,742	(34,232,168)	36,822,905,307	0.21
Best Behaviour Limited	TWD	184,724,850,253	8,011,480,333	176,713,369,920	0	0	5,065,054,835	0.42
Best Ever Industries Limited	TWD	14,575,331,865	14,434,254,049	141,077,816	52,958,949,230	301,218,486	(113,440,588)	(0.80)
Best Gold Trading Limited	USD	81,516,940	0	81,516,940	0	680,213	680,213	0.02
Best Leap Enterprises Limited	TWD	22,449,779,824	17,126,503,564	5,323,276,260	72,370,231,378	(272,928,380)	(25,590)	0.00
Best Skill Technology Limited	TWD	0	0	0	0	0	0	0.00
Beten (Cayman) Limited	TWD	0	0	0	0	0	0	0.00

Company	Currency	Paid-in Capital	Total Liabilities	Net Worth	Net Operating Revenue	Operating Income	Profit/Loss for Current Period	EPS
Beyond Maximum Industrial Limited	TWD	48,574,491	2,475,880	46,098,611	214,560,718	1,182	0	0.00
Big Build Enterprises Limited	USD	9,739,108	0	9,739,108	0	0	0	0.00
Big Innovation Holdings Limited	TWD	843,411,020	279,811,671	563,599,349	289,999,474	0	(112,843,560)	(0.13)
Breaktime Ltd.	TWD	(31,255,148)	0	(31,255,148)	0	(181,201)	(52,086,455)	(0.76)
Bright Ever Holdings Ltd.	TWD	218,366,982	0	218,366,982	0	(36,347)	(36,642)	0.00
Broad Praise Limited	USD	1,508,197	0	1,508,197	0	0	3,173	3,173.07
Burrage Capital Healthcare Offshore Fund II, Ltd.	TWD	388,793,467	0	388,793,467	0	(655,242)	(358,819,710)	(0.84)
Cai Hung Ning Cloud Application Services Co., Ltd.	TWD	15,058,857	3,274,858	11,783,999	49,607,506	1,717,712	597,619	0.68
Carston Limited	TWD	8,534,147,088	4,291,973,252	4,242,173,836	1,083,294,785	(11,745,711)	(186,608)	0.00
Chained Finance Limited (Cayman)	TWD	77,921,850	(735,610)	78,657,460	33,037	(30,259,555)	(21,247,839)	(0.10)
Chained Finance Limited (HK)	TWD	77,921,850	(735,610)	78,657,460	33,037	(30,259,555)	(21,247,839)	(0.10)
Champion Era Limited	USD	1,340,001	0	1,340,001	0	0	0	0.00
ChanterAnts Enterprise Application Cloud Services Co., Ltd.	TWD	11,787,331	0	11,787,331	0	0	597,619	0.68
Charm Prestige Limited	USD	19,000,001	0	19,000,001	0	0	19,000,000	19,000,000.00
Cheong Hing Limited	TWD	165,383	0	165,383	0	(73,875)	(73,875)	(0.02)
Chief Expertise Limited	USD	110,304,604	109,759,604	545,000	0	0	4,617,967	4,617,967.00
China Galaxy Enterprises Limited	TWD	568,595,458,339	47,248	568,595,411,091	0	(93,703)	56,139,398,266	0.48
Choice Green Limited	USD	2	1	1	0	0	0	0.00
Chong Shing Group Ltd.	TWD	568,636,237	0	568,636,237	0	(72,989)	38,439,261	0.17
Ci Fu Technology Holding Limited	TWD	2,692,361,357	0	2,692,361,357	0	0	(398,911,732)	(0.20)
CircuTech Australia Pty. Ltd.	AUD	1	0	1	0	0	0	0.00
CircuTech Enterprises (HK) Limited	HKD	4,016,500	10,703,789	(6,687,288)	0	(2,267,941)	132,082	132.08
CircuTech Holdings (Singapore) Pte. Ltd.	SGD	12,064	78,089	(66,025)	0	(17,934)	(16,911)	(16,910.94)
CircuTech Holdings Alliances (Netherlands) B. V.	EUR	3,898,996	184,791	3,714,204	10,790,854	838,116	973,314	973,314.32
CircuTech Inc.	USD	3,856,493	2,964,795	891,698	14,656,663	334,403	239,620	239.62
CircuTech International Holdings Limited	HKD	116,553,982	604,464	115,949,519	0	(3,172,324)	(3,172,323)	(0.14)

Company	Currency	Paid-in Capital	Total Liabilities	Net Worth	Net Operating Revenue	Operating Income	Profit/Loss for Current Period	EPS
CircuTech Investment Holdings (BVI) Limited	HKD	8	0	8	0	0	0	0.00
CircuTech Investment Limited	HKD	163,197,815	163,228,206	(30,391)	157,480,821	3,888,667	3,777,238	3,777,237.83
CircuTech Japan K.K.	JPY	400,050	5,368,917	(4,968,866)	0	(1,637,920)	(1,443,084)	(14.43)
Clear Merits Limited	TWD	466,676,982	0	466,676,982	0	0	(16,367,568)	(0.03)
Clearer Energy Limited	TWD	215,067,147	0	215,067,147	0	0	(592,478)	0.00
Cloud Network Technology (Samoa) Limited	USD	1,301,515,134	1,300,717,269	797,865	2,208,337,332	686	231,415	23.14
Cloud Network Technology Kft.	USD	1,096,418,255	843,576,313	252,841,942	1,763,129,823	7,336,510	(4,441,856)	-
Cloud Network Technology Singapore Pte. Ltd.	USD	9,190,934,280	9,016,569,811	174,364,469	30,488,745,235	22,872,540	8,628,373	0.07
Cloud Network Technology USA Inc.	USD	996,551,427	973,812,170	22,739,257	4,746,993,826	6,084,646	136,968	13.70
CMM Service Pte. Ltd.	TWD	866,223,956	23,121,032	843,102,924	33,458,667	2,435,570	(1,399,163)	0.00
CNG Holding Limited	TWD	1,496,254	0	1,496,254	0	0	(239,119)	(0.09)
CNTouch Inc.	TWD	755,003,291	0	755,003,291	0	0	(108,250,397)	(0.06)
Colour Full Limited	USD	4,900,000	0	4,900,000	0	0	0	0.00
Commercial Success Enterprises Ltd.	TWD	1,112,717,701	0	1,112,717,701	0	0	23,498,367	0.05
Competition Optical Technology Ltd.	TWD	1,972,058,355	0	1,972,058,355	0	0	(498,377,978)	(0.10)
Competition Team Ireland Limited	TWD	6,662,870,482	3,478,044,129	3,184,826,353	22,914,080,669	142,117,090	187,572,998	2.43
Competition Team Technologies Limited	TWD	29,060,103,339	29,074,209,027	(14,105,688)	183,614,854,533	1,143,234,094	(14,913,412)	(104.73)
Competition Team Technology (India) Private Limited	TWD	3,200,461,049	1,853,511,501	1,346,949,548	5,684,060,670	604,626,589	252,948,696	2.54
Competition Team Technology (Vietnam) Company Limited	TWD	858,478,889	158,815,267	699,663,622	2,565,124	(30,129,908)	(17,642,841)	(0.02)
Competition Team Technology Mexico S.A. de C.V.	TWD	491,410,732	573,416,386	(82,005,654)	611,128,961	(96,460,084)	(100,741,363)	(117.21)
Competition Team Technology USA Inc.	TWD	10,036,584,055	9,918,366,366	118,217,689	37,573,085,483	17,146,683	11,236,683	39.45
Competition Team Trading (India) Private Limited	TWD	38,930	0	38,930	0	0	0	0.00
Creative Group Limited	TWD	56,056,842	7,035,870	49,020,972	0	(90,423)	1,259,982	0.01
Crystal Entertainment Limited	TWD	1,056,352	15,592,259	(14,535,907)	0	(70,743)	(70,743)	(0.25)
Cybernet Venture Capital Corporation	TWD	33,758,369,138	0	33,758,369,138	0	(45,952,644)	7,177,941,654	0.27

Company	Currency	Paid-in Capital	Total Liabilities	Net Worth	Net Operating Revenue	Operating Income	Profit/Loss for Current Period	EPS
Cybertan Technology Corp.	TWD	7,016,052,756	0	7,016,052,756	0	30	(116,193,821)	(0.01)
Dominant Elite Holding Ltd.	TWD	2,623,776,276	0	2,623,776,276	0	(18,469)	(357,187,073)	(0.07)
Dudoo Ltd.	TWD	41,290,931	0	41,290,931	0	(43,734)	(45,551,059)	(0.44)
Eastern Leap Holdings Limited	USD	20,008,923	2	20,008,921	0	0	13,000,000	0.65
Eastern Source Investments Limited	USD	87,256,252	0	87,256,252	0	0	0	0.00
Eastern Tiger Holdings Ltd.	TWD	3,629,846,744	0	3,629,846,744	0	0	143,723,753	0.04
Easywell Investment Limited	TWD	31,198,057,152	0	31,198,057,152	0	(1,005)	2,523,705,782	0.24
EBO International Inc.	TWD	18,880,873	0	18,880,873	0	(72,989)	(72,989)	0.00
eCMM Services Inc.	TWD	587,553,849	77,149,586	510,404,263	878,636,922	96,071,601	82,336,672	0.00
eCMMS Canada, Inc.	TWD	98,654,045	0	98,654,045	8,107,881	385,755	390,496	0.00
eCMMS Precision Singapore Pte. Ltd.	TWD	30,271,194,719	16,349,618,463	13,921,576,256	97,561,785,924	(554,372,539)	70,677,956	0.01
eCMMS S.A. de C.V.	TWD	1,125,218,549	275,193,580	850,024,969	2,853,902,708	408,907,781	272,497,522	1.69
Eco Clean Technology Inc.	TWD	497,223,178	1,245,544	495,977,634	0	(189,238)	6,704,422	0.24
Efeihu (HongKong) Limited	TWD	110,540,193	0	110,540,193	0	0	16,453,647	0.28
Efeihu Holdings Limited	TWD	110,540,221	0	110,540,221	0	0	16,453,647	0.28
Effective Pro Holdings Limited	TWD	0	0	0	0	0	0	0.00
Elegant Enterprises Ltd.	TWD	(26,465,724)	0	(26,465,724)	0	(30)	(13,762,587)	(0.02)
Eliteday Enterprises Limited	USD	14,102,918	13,521,283	581,634	0	507,174	545,913	545,912.75
Empower SCM Limited	HKD	125,940,429	92,488,631	33,451,798	88,937,396	9,432,456	8,383,456	0.31
ENHANCE EARN INT'L LTD.	TWD	7,174,796	3,359,501	3,815,295	13,878,867	(1,572,326)	(1,566,711)	(0.55)
Enormous Technology Inc.	TWD	284,800	0	284,800	0	0	0	0.00
Ensky Technology Pte. Ltd.	TWD	20,719,572,832	20,606,535,626	113,037,206	39,626,896,326	5,048,943	6,351,300	0.11
Enterway, Inc.	TWD	427,620,650	60,093	427,560,557	0	(44,621)	(1,448,571)	0.00
E-Solution Enterprises Limited	TWD	640,525,795	0	640,525,795	0	(75,412)	143,195,459	0.20
Ever Lucky Industrial Limited	USD	43,244,579	4,388	43,240,191	0	(40)	(36)	0.00
Everfame Technologies Limited	USD	0	0	0	0	0	0	0.00
Excel Loyal International Limited	USD	44,207,933	0	44,207,933	0	(3,490)	40,196,510	10.04
Excel True Holdings Limited	USD	156,566,095	0	156,566,095	0	(2,490)	(2,490)	0.00

Company	Currency	Paid-in Capital	Total Liabilities	Net Worth	Net Operating Revenue	Operating Income	Profit/Loss for Current Period	EPS
Excel Victory Ltd.	TWD	98,090,019	0	98,090,019	0	0	11,762,732	0.05
Execustar International Limited	USD	2,024,181,383	2	2,024,181,381	0	(7,870)	(754,550,901)	(0.56)
Expressive Profits Incorporated.	TWD	869,303,413	0	869,303,413	0	(51,269)	268,458,795	0.31
Extra High Enterprises Limited	USD	30,382,210	374,063	30,008,147	0	(394,745)	(355,426)	(0.06)
Extra Right Enterprises Limited	USD	72,438,904	33,240,739	39,198,165	0	(13,116,061)	(13,098,670)	(13,098,670.35)
Fabrigene Limited	TWD	652,418,587	4,556,800	647,861,787	0	(3,251)	(496,121,894)	(0.19)
Fair Pacific Holdings Limited	TWD	155,611,274	0	155,611,274	0	0	6,161,441	0.01
Falcon Precision Trading Limited	TWD	191,921,166	188,078,987	3,842,179	161,742,983,954	(58,291,305)	0	0.00
Falcon Precision Trading Pte. Ltd.	TWD	284,928,206,565	284,928,264,721	(58,156)	586,628,971,447	362,697	341,243	12,187.25
Famous Rise International Limited	TWD	447,010,090	0	447,010,090	0	(7,240)	141,209,373	0.37
FAST VICTOR LIMITED	TWD	159,842,643,896	159,839,732,756	2,911,140	314,097,415,251	(712,826,051)	0	0.00
FE Capital Management Corporation	TWD	661,286,832	47,505	661,239,327	0	(199,522)	(52,685,700)	(0.07)
FE Graham LLC	USD	0	0	0	0	0	0	0.00
FE Haymarket LLC	USD	2,721,209	236,008	2,485,201	0	(85,581)	(85,581)	0.00
FE HOLDINGS USA, INC.	TWD	21,670,335,083	3,527,357,648	18,142,977,435	315,496,544	(411,840,448)	(407,329,581)	(213,485.11)
FE Lake Street LLC	USD	1,518,426	231,337	1,287,089	281,435	63,365	63,365	0.00
FE One Main LLC	USD	7,065,674	719,841	6,345,833	738,474	134,902	134,902	0.00
FE One West Main Madison LLC	USD	10,838,853	380,304	10,458,549	1,368,721	738,635	738,635	0.00
FE Watermark LLC	USD	9,763,163	240,107	9,523,056	527,704	34,508	34,508	0.00
Fenix Industria de Eletronicos Ltda.	TWD	846,494,654	109,102,786	737,391,868	518,255,513	85,404,945	87,038,950	0.30
Fentonbury Corporation	TWD	32,954,493	0	32,954,493	0	(72,989)	404,096	0.00
FEWI Development Corporation	USD	285,072,724	115,389,288	169,683,437	3,457,947	(8,057,204)	(12,131,491)	(0.63)
FG Innovation Company Limited	TWD	245,790,374	34,568,682	211,221,692	0	(166,542,086)	(166,398,769)	(0.29)
FIH (Hong Kong) Limited	USD	1,499,096,802	2,292,444,599	(793,347,797)	3,684,042,729	3,667,060	(1,950,069)	(0.01)
FIH Do Brasil Indústria e Comércio de Eletrônicos Ltda.	BRL	60,836,854	19,811,892	41,024,962	0	(2,356,777)	3,247,402	0.01
FIH Europe Limited Liability Company	HUF	34,529,453,843	181,163,397	34,348,290,446	360,000	360,000	6,826,294	0.00
FIH India Developer Private Limited	INR	3,128,186,850	2,513,594,979	614,591,871	0	(181,612,406)	62,809,095	1.68
FIH India Private Limited	INR	5,149,373,113	1,123,363,340	4,026,009,772	0	(127,548,993)	1,435,691,622	46.77

Company	Currency	Paid-in Capital	Total Liabilities	Net Worth	Net Operating Revenue	Operating Income	Profit/Loss for Current Period	EPS
FIH Mexico Industry SA de CV	MXN	2,718,461,079	225,201,619	2,493,259,460	1,125,240,609	(55,472,804)	74,409,659	0.19
FIH Mobile Limited	USD	2,490,123,968	489,037,213	2,001,086,755	0	(3,049,642)	(82,876,405)	(0.01)
FIH Reynosa S.A. De C.V.	MXN	19,626,661	(38,049)	19,664,710	0	(842,863)	259,594	0.15
FIH Singapore Trading Pte. Ltd.	USD	2,777,552	15	2,777,537	0	(27,386)	(27,386)	0.00
FII USA Inc	USD	175,753,796	223,764,813	(48,011,017)	9,303,846	(50,848,138)	(52,884,738)	(8,814.12)
Fine Mechanical Co.,Ltd.	TWD	101,203,025	100,585,806	617,219	0	0	6,076,071	217,002.54
Fine Tech Corporation	TWD	737,706,991	101,731,222	635,975,769	411,483,684	83,614,258	142,817,641	0.32
First Honest Enterprises Limited	USD	1,119	0	1,119	0	0	340	0.00
First Special Material Holding Limited	TWD	527,794,806	0	527,794,806	0	0	(723,620)	0.00
FIT Electronics, Inc.	USD	74,960,802	64,686,507	10,274,296	98,552,009	4,493,780	2,805,867	5.60
FIT Optoelectrónica de México S. de R.L. de C.V.	MXN	54,314,640	0	54,314,640	0	(470,732)	2,734,882	0.27
FITA Energy Solutions a.s.	TWD	3,016,004	0	3,016,004	0	(66,097)	(29,221)	(0.01)
Flying Tiger Holdings Co.,Ltd.	TWD	7,312,913,751	0	7,312,913,751	0	0	(89,674,410)	(0.02)
Focus PC Enterprises Limited	HKD	9,061,232,769	3,183,368,548	5,877,864,221	22,224,987	665,593	2,290,272,220	229,027.22
Fortunate Luck Limited	USD	1	0	1	0	0	0	0.00
Fortunebay Technology Pte. Ltd.	TWD	5,732,873,626	5,645,056,030	87,817,596	15,584,286,914	36,278,949	36,919,002	0.76
Foxconn (Far East) Holdings Limited	TWD	6,814,100,934	136,704,000	6,677,396,934	0	(141,940,943)	(147,000,582)	(1,373.12)
Foxconn (Far East) Limited -Cayman	TWD	1,326,555,270,742	73,551,165,517	1,253,004,105,225	567,360,000	(1,443,393,951)	55,175,150,354	0.24
Foxconn (Far East) Limited -HK	TWD	77,655,220,955	25,370,737	77,629,850,218	0	(2,059,719)	5,358,169,768	0.34
Foxconn (Malaysia) Sdn. Bhd.	TWD	18,625,063	5,509,182	13,115,881	28,528,351	4,114,397	3,608,115	5.10
Foxconn 4 Tech s.r.o	TWD	1,204,448	41,305,563	(40,101,115)	0	(820,521)	(932,995)	(0.15)
Foxconn Assembly Holding Corporation	TWD	1,487,357,064	12,897,595	1,474,459,469	0	(5,940)	5,935,649	0.02
Foxconn Assembly LLC	USD	40,418,345	5,396,277	35,022,068	63,946,917	1,690,807	1,098,192	21.96
Foxconn Asset Mamagement LLC.	TWD	316,829,633	0	316,829,633	0	(9,850,079)	(9,850,049)	(0.01)
Foxconn Assets Management Limited	TWD	316,840,028	0	316,840,028	0	0	(9,850,049)	(0.01)
Foxconn Australia Ptv Ltd	TWD	147,042,155	49,290,137	97,752,018	689,546,325	20,260,041	(21,366,128)	(0.34)
Foxconn Baja California S.A. de C.V.	TWD	1,715,221,218	1,218,570,112	496,651,106	2,922,931,225	195,730,116	190,813,586	3.01
Foxconn Brasil Industria e Comercio Ltda.	TWD	17,756,059,020	10,150,416,305	7,605,642,715	35,800,459,128	1,307,643,691	474,228,250	0.37

Company	Currency	Paid-in Capital	Total Liabilities	Net Worth	Net Operating Revenue	Operating Income	Profit/Loss for Current Period	EPS
Foxconn Brasil Tecnologia Ltda.	TWD	54,818,518	0	54,818,518	0	0	0	0.00
Foxconn Capital Limited	TWD	0	0	0	0	0	0	0.00
Foxconn Corporation	TWD	419,163,314	9,482,558	409,680,756	229,205,166	0	(1,403,950)	0.00
Foxconn CZ s.r.o.	CZK	33,434,416,609	27,416,040,775	6,018,375,834	100,892,723,450	56,380,007	69,365,484	-
Foxconn Digital Manufacturing Solutions, S.A. de C.V.	TWD	197,360	251,666	(54,306)	70,620	(191,364)	(208,617)	(1.46)
Foxconn DRC s.r.o	TWD	1,444,119	29,385,422	(27,941,303)	0	(1,160,246)	(1,854,794)	(0.27)
Foxconn Electronics, Inc.	TWD	25,136,533	0	25,136,533	0	(972,284)	(1,482,169)	(0.06)
Foxconn eMS, Inc.	TWD	871,230,057	138,529,568	732,700,489	260,371,847	13,469,777	224,353,381	1.34
Foxconn Energy Holdings Limited	TWD	1,142,143,009	0	1,142,143,009	0	(192,814)	51,879,812	0.03
Foxconn Europe Digital Solutions s.r.o.	TWD	(253,874,596)	39,825,694	(293,700,290)	0	(3,125)	(67,614,213)	(1.36)
Foxconn European Manufacturing Services s.r.o.	TWD	17,687,040,729	11,745,922,724	5,941,118,005	62,889,413,400	190,625,622	83,032,419	0.77
Foxconn Holding Limited	TWD	57,114,415,000	766,739	57,113,648,261	0	(1,009,812)	7,127,091,186	0.16
Foxconn Holdings B.V.	TWD	10,393,082,668	786,374	10,392,296,294	0	(1,160,804)	(207,452,385)	(0.05)
Foxconn Hon Hai Technology India Mega Development Private Limited	TWD	17,748,371,776	12,878,038,638	4,870,333,138	12,229,672,956	(686,137,283)	(816,849,852)	(0.13)
Foxconn Image & Printing Product Pte. Ltd.	TWD	154,799,050,180	154,658,996,818	140,053,362	331,669,527,916	(20,665,438)	3,796,170	0.02
Foxconn Industrial Internet (Japan) Co,.Ltd.	JPY	234,732,254	38,827,585	195,904,669	171,110,985	8,796,739	5,892,151	1,550.57
Foxconn Interconnect Technology Japan Co., Ltd.	JPY	62,516,103	12,242,655	50,273,448	156,137,355	8,457,115	4,517,856	0.45
Foxconn Interconnect Technology Limited	USD	4,200,851,604	2,013,008,290	2,187,843,314	3,681,702,508	155,910,731	42,575,000	0.63
Foxconn Interconnect Technology Singapore Pte. Ltd.	USD	1,678,697,364	10,867,477	1,667,829,887	62,623,262	147,781	35,422,093	0.03
Foxconn International Investment Corporation	TWD	3,912,859,596	0	3,912,859,596	0	0	370,807,614	0.21
Foxconn Japan Co., Limited	TWD	865,424,715	440,379,823	425,044,892	1,863,749,824	7,796,504	4,259,019	1.54
Foxconn Korea Limited	KRW	1,746,204,976	114,271,477	1,631,933,499	821,019,102	40,517,579	17,084,046	0.02
Foxconn OE Technologies Inc.	USD	32,241,512	14,000,983	18,240,529	28,001,805	(166,683)	(1,055,383)	(0.11)
Foxconn OE Technologies Singapore Pte. Ltd.	USD	162,038,633	37,716,909	124,321,725	390,898,737	(19,254,987)	(72,521,648)	(0.82)
Foxconn Poland Sp. z o.o	TWD	31,083,471	0	31,083,471	0	0	0	0.00

Company	Currency	Paid-in Capital	Total Liabilities	Net Worth	Net Operating Revenue	Operating Income	Profit/Loss for Current Period	EPS
Foxconn Precision Imaging Pte. Ltd.	TWD	1,347,623,618	388,325	1,347,235,293	0	(873,291)	42,500,317	0.03
Foxconn Precision International Limited	USD	9,999,536,801	10,037,507,949	(37,971,148)	15,853,911,774	24,260,030	2,101,467	2,101,467.00
Foxconn Rus, LLC	TWD	193,350,977	748,807	192,602,170	0	(4,891,772)	(32,435,698)	(0.10)
Foxconn SA B.V.	TWD	1,478,726,364	838,484	1,477,887,880	0	(2,033,353)	(34,532,760)	(0.01)
Foxconn Singapore Pte Ltd	TWD	541,587,978,291	528,767,782,332	12,820,195,959	1,112,894,264,477	1,368,697	104,906,637	0.01
Foxconn Slovakia, spol. s r.o.	TWD	15,676,565,511	11,356,923,910	4,319,641,601	33,829,774,192	438,188,402	397,108,047	0.27
Foxconn Technology (India) Private Limited	INR	3,153,249,129	2,559,807,167	593,441,962	4,612,772,440	85,218,418	135,668,911	1.59
Foxconn Technology CZ s.r.o.	CZK	9,230,770,089	6,268,965,220	2,961,804,869	14,945,702,121	227,170,248	621,168,602	-
Foxconn Technology India Development Private Limited	TWD	70,493,191	0	70,493,191	0	(183,878)	(181,724)	0.00
Foxconn Technology Malaysia Sdn. Bhd.	TWD	454,306,812	208,556,098	245,750,714	388,943,067	166,245,561	132,900,229	2.44
Foxconn TR Teknoloji San. Ltd. Şti.	TWD	745,658,604	256,833	745,401,771	0	(495,317)	(492,894)	0.00
Foxconn Ventures Holdco	TWD	51,444	0	51,444	116,875,856	116,208,138	116,208,138	2,258.90
Foxconn Ventures II Pte. Ltd.	TWD	416,121	0	416,121	0	(305,192)	(277,770)	(0.01)
Foxconn Ventures Pte. Ltd.	TWD	51,057,267,183	4,024,737	51,053,242,446	0	(25,570,147)	10,632,010,717	0.53
Foxconn MOEBG Industria de Eletronicos Ltda.	TWD	1,572,129,735	1,332,814,526	239,315,209	3,184,326,774	79,414,735	(9,315,621)	(0.17)
Foxconn/HonHai Logistics Califonia LLC	TWD	206,906,346	206,336,746	569,600	136,222,693	169,262	0	0.00
Foxconn/HonHai Logistics Texas LLC	TWD	23,866,639	22,442,639	1,424,000	174,589,053	0	0	0.00
FOXIA INC.	TWD	0	0	0	0	0	0	0.00
Foxteq (UK) Limited	GBP	627,965	83,747	544,218	74,913	66,871	50,492	0.50
Foxteq Holdings Inc.	TWD	61,340,926,174	136,704,000	61,204,222,174	0	(142,418,205)	3,047,354,713	0.07
Foxteq Integration,Inc.	TWD	31,319,823,420	76,700,741	31,243,122,679	0	(169,026)	239,907,142	0.01
Foxteq Mexico Developer S.A. De C.V.	TWD	5,054,048	46,664	5,007,384	3,351,971	606,274	733,863	0.07
Foxteq Services India Private Limited	TWD	540,573,313	455,074,736	85,498,577	548,625,717	20,973,740	6,725,374	1.98
Foxteq Services Japan Corporation	TWD	241,160,335	7,759,948	233,400,387	89,685,810	4,560,707	5,250,199	0.39
Fu Hong Enterprises Limited	USD	3,064,136	0	3,064,136	0	0	2	0.00
Fu Jin Ji Co., Ltd.	TWD	699,674,995	23,752	699,651,243	0	(189,268)	(89,061,247)	(0.21)

Company	Currency	Paid-in Capital	Total Liabilities	Net Worth	Net Operating Revenue	Operating Income	Profit/Loss for Current Period	EPS
FU JIN JI NETWORK SCIENCE TECHNOLOGY (VIETNAM) COMPANY LIMITED	TWD	6,849,053	0	6,849,053	0	(477,011)	(1,503,848)	(0.05)
FU LIAN NET (VIETNAM) COMPANY LIMITED	TWD	8,715,775	0	8,715,775	0	(480,370)	(535,795)	(0.07)
Fu Lian Net International (Hong Kong) Limited	TWD	351,346,112	0	351,346,112	(23,637,075)	(39,847,082)	(40,129,787)	(0.08)
Fu Lian Net International Ecommerce Limited	TWD	351,346,112	0	351,346,112	0	0	(40,129,787)	(0.08)
FUCHUAN CO., LTD.	TWD	467,898,393	4,441,309	463,457,084	17,803,719	(3,696,336)	14,395,541	0.06
FUGIANG CO., LTD	TWD	1,823,545,257	640,537,367	1,183,007,890	136,404,041	44,106,591	88,821,417	0.21
FUHONG Precision Component (Bac Giang) Limited	VND	18,866,177,406,590	13,376,431,602,197	5,489,745,804,393	39,510,561,831,342	1,722,141,474,883	1,688,197,767,738	-
Full Bonus International Limited	TWD	2,083,117,709	0	2,083,117,709	0	0	197,311,821	0.07
Fullertain Information Technologies Limited	TWD	8,319,170,080	56,979,794	8,262,190,286	0	(22,577,825)	3,414,052,483	2.79
FUNING Precision Component Co., LTD.	VND	21,549,902,280,660	15,475,098,520,951	6,074,803,759,709	51,429,843,093,529	3,125,167,960,580	3,146,796,327,702	-
Fushan Technology (Vietnam) Limited Liability Company	USD	118,526,806	42,830,808	75,695,998	60,232,757	3,337,169	1,999,047	0.06
FUSING International Inc.	TWD	3,580,718,032	3,230,709,028	350,009,004	7,130,205,697	49,638,090	42,241,164	39.03
FUSING International Inc. Pte. Ltd.	TWD	620,407,181	132,121,540	488,285,641	394,417,059	7,405,082	53,705,057	0.07
Fuyu Precision Component Co.,Ltd.	VND	3,848,488,588,080	1,861,766,401,859	1,986,722,186,221	0	(157,649,041,369)	(109,377,133,424)	-
Gain Legend Investment Limited	TWD	2,725,476,363	0	2,725,476,363	0	0	107,915,270	0.04
Genconn Biotech UK Limited	TWD	1,398,611	0	1,398,611	0	(199,033)	(199,564)	(0.10)
Genuine Giant Limited	USD	1	0	1	0	0	0	0.00
Giant Wealth Holdings Limited	TWD	784,033,012	0	784,033,012	0	0	34,385,119	0.10
Global Delivery Service Holdings Ltd.	TWD	365,028,900	0	365,028,900	0	(203,274)	11,502,160	0.03
GLOBAL SERVICES SOLUTIONS s.r.o.	TWD	301,746,981	96,663,734	205,083,247	608,137,542	29,944,863	57,311,497	0.98
Glorious Moon International Limited	TWD	0	0	0	0	0	0	0.00
Glorious Prospect Enterprises Limited	TWD	20,085,719	15,897,963	4,187,756	0	(10,428,609)	1,166,693	0.00
Glory Star Investments Limited	USD	236,059,257	0	236,059,257	0	(1,465)	72,591,041	1.04
Gold Charm Limited	TWD	3,316,634,925	3,035,284	3,313,599,641	265,588,604	0	0	0.00
Golden Harvest Management Limited	TWD	2,388,898,100	0	2,388,898,100	0	599,540	153,939,927	0.13

Company	Currency	Paid-in Capital	Total Liabilities	Net Worth	Net Operating Revenue	Operating Income	Profit/Loss for Current Period	EPS
Golden Tiger Precision Inc.	TWD	35,729,214	1,526,841	34,202,373	1,523,923	(7,252,131)	(7,252,131)	(0.08)
Granco Industrial Limited	USD	17,491,020	0	17,491,020	0	(14)	9,985,372	0.17
Grand Champion Trading Ltd.	USD	304,364,158	0	304,364,158	0	(2,490)	700,879	0.00
Grand Decade Holdings Limited	TWD	0	0	0	0	0	0	0.00
Grand Deluxe Limited	TWD	676,139,607	0	676,139,607	0	0	32,368,479	0.03
Grand Occasion International Limited	HKD	710,906,016	0	710,906,016	0	(20,698)	5,860,948	0.01
Great Promote Limited	USD	48,023,248	29,733,376	18,289,872	39,343,620	35,699,388	772,929,946	772,929,945.93
Great Sign Investments Limited	USD	11,200,001	0	11,200,001	0	0	0	0.00
Hampden Investments Ltd.	TWD	212,827,309	0	212,827,309	0	(29,550)	35,412,188	5.41
HCC Teletron (HK) Technology Co., Limited	TWD	133,100,027	69,025,153	64,074,874	503,899,159	29,810,720	29,883,826	823.61
HCM International Company	TWD	2,181,749,788	0	2,181,749,788	6,630,872	(2,600)	(31,279,916)	(0.02)
HCS Audio Technology Limited	TWD	112,606,218	14,516,199	98,090,019	98,038,449	9,179,117	11,762,732	0.05
Healthconn Corp.	USD	13,909,480	0	13,909,480	0	(3,917)	1,190,577	2.98
Healthconn Limited	HKD	107,567,743	0	107,567,743	0	(19,885)	9,266,583	3.43
Healthconn US Corp.	USD	1,713,296	83,339	1,629,957	0	(31,571)	(139,514)	(27.90)
Healthvegie Holding Pte. Ltd.	TWD	65,940,029	116,255	65,823,774	0	(567,390)	(49,546,249)	(0.31)
Healthy Time Group Limited	TWD	2,717,732	0	2,717,732	0	(34,278)	(34,278)	0.00
Heroic Legend Enterprises Ltd.	TWD	102,144,204	101,523,539	620,665	0	3,227,274	(20,153)	0.00
High Command Holdings Limited	TWD	232,362,766	0	232,362,766	0	(50,826)	(20,310,424)	(725,372.29)
High Precision Holdings Limited	TWD	7,993,304,910	0	7,993,304,910	0	(204,279)	845,637,905	1.16
High Smart Limited	TWD	5,005,104	0	5,005,104	0	0	733,845	0.04
Hightech Electronics Components Inc.	TWD	157,593,767	184,229,715	(26,635,948)	6,347,585,295	(7,876,316)	(10,520)	(0.07)
Hinco Holdings Limited	TWD	11,244,901	0	11,244,901	0	0	(90,629,377)	(0.33)
Hong Fu Chang Holdings Co., Limited	TWD	0	0	0	0	0	0	0.00
Hong Jin Chang Holdings Co., Limited	TWD	152,026	0	152,026	0	0	709	0.00
Hong Kong Ennopower Information Technology Co., Limited	TWD	248,958,376	230,457,739	18,500,637	137,157,330	(5,437)	(5,378)	(0.15)
HONG YANG HOLDING LTD	USD	879,919	0	879,919	0	0	837,113	0.00

Company	Currency	Paid-in Capital	Total Liabilities	Net Worth	Net Operating Revenue	Operating Income	Profit/Loss for Current Period	EPS
Hong Yang Intelligent Technology CO., LTD.	USD	1,514,581	2,458	1,512,123	0	(15,471)	821,907	1.03
Hoxton Limited	TWD	620,738,574	0	620,738,574	0	(6,206)	(195,908,196)	(0.17)
ICI Cayman Limited	USD	28,714,038	563,783	28,150,255	0	0	14,411,937	1.01
Icreate Investment Limited	TWD	53,318,011,178	0	53,318,011,178	0	(14,963,854)	7,370,293,390	0.16
ICSA, Inc.	USD	3,842,569	3,468,113	374,456	8,819,409	184,582	(125,544)	(25.11)
iFP Green Technology (Netherlands) B.V.	TWD	0	0	0	0	0	0	0.00
iFP Green Technology (US) Inc.	TWD	0	0	0	0	0	0	0.00
iFP Green Technology Limited	TWD	34,250,310	16,121,668	18,128,642	11,843,396	(10,188,312)	(9,920,800)	(0.27)
iFP Green Technology Pte. Ltd.	TWD	0	0	0	0	0	0	0.00
Immense Talent Limited	USD	1,002,060	3	1,002,057	0	0	20,496,420	19,557.65
InFocus Consumer International Pte. Limited	USD	13,188,794	601,850	12,586,944	1,158,153	(717,644)	(676,579)	(0.02)
Ingrasys (Singapore) Pte. Ltd.	USD	1,837,363,168	1,597,999,656	239,363,512	4,042,773,054	(26,885,473)	74,306,008	0.99
Ingrasys Technology Korea, Inc.	KRW	52,764,255,116	41,749,376,136	11,014,878,980	77,618,049,786	2,408,621,611	4,847,111,169	45,047.50
Ingrasys Technology USA Inc.	USD	1,060,187,176	1,036,268,549	23,918,627	3,378,089,962	14,347,311	12,204,543	51.93
Innocom Electronics India Private Limited	INR	2,116,824,596	1,754,406,754	362,417,842	1,851,854,569	(169,920,328)	(230,226,515)	(2.62)
Innomaxx Pte. Limited	TBD	0	0	0	0	0	0	0.00
INNOVATIVE MEDIA LIMITED	TWD	28	0	28	0	0	0	0.00
In-Output Precision Industrial Limited	USD	0	0	0	0	(465)	(378)	0.00
IPL International Limited	USD	8,471,799,750	8,440,223,091	31,576,659	13,882,376,592	1,540,088	10,035,505	1,003.55
Ji Zhi International Holdings Co., Ltd.	TWD	528,403,452	100,585,806	427,817,646	0	0	6,076,071	0.01
Jin Ji Full Internet Of Things Security Data Co., Ltd.	TWD	6,568,802,039	342,741,193	6,226,060,846	0	0	(101,346,364)	(0.02)
Jin Ji Full Precision Co., Ltd.	TWD	744,111,713	0	744,111,713	0	(40,484)	11,671,984	0.01
Jin Ji Full Precision Machinery Co., Ltd.	TWD	4,446,354,475	100,585,806	4,345,768,669	0	(200,645)	(104,096,051)	(0.03)
Jin Ji Tiger Investment Holding Co., Ltd.	TWD	56,960,000	0	56,960,000	0	0	0	0.00
Jizhun Precision (H.K.) Ltd.	RMB	0	0	0	0	0	0	0.00
Joy Even Holdings Limited	TWD	5,681,058,595	0	5,681,058,595	0	(1,182)	937,789,019	0.93
Jumbo Rise Management Limited	TWD	0	0	0	94,016,812	1,726,813	1,780,624	0.00

Company	Currency	Paid-in Capital	Total Liabilities	Net Worth	Net Operating Revenue	Operating Income	Profit/Loss for Current Period	EPS
Jusda (Hong Kong) Holdings Limited	USD	292,665,864	0	292,665,864	0	0	23,262,565	0.46
Jusda (Singapore) Pte. Ltd.	SGD	7,618,614	604,436	7,014,178	1,783,458	173,368	457,129	0.05
Jusda Europe s.r.o.	CZK	273,964,860	233,278,593	40,686,267	790,674,631	55,794,272	7,558,230	0.29
Jusda India Supply Chain Management Private Limited	INR	548,938,333	474,761,409	74,176,924	1,235,573,294	(22,946,679)	(15,518,849)	(0.60)
Jusda International Holdings Limited	USD	292,665,865	0	292,665,865	0	0	23,262,565	0.46
Jusda International Limited	USD	252,899,008	194,959,046	57,939,962	449,547,276	5,098,996	27,816,595	1.77
Jusda International Supply Chain Management (Vietnam) Company Limited	VND	728,945,275,617	388,742,279,990	340,202,995,627	1,210,113,369,119	177,346,416,310	144,242,129,876	1.14
Jusda NL, B.V.	EUR	3,235,348	2,215,060	1,020,288	3,429,601	(1,486,551)	(2,058,865)	(2.76)
JUSDA SOUTH AFRICA SUPPLY CHAIN MANAGEMENT	ZAR	381,964	748	381,216	175,382	(32,944)	(31,494)	(0.13)
JUSDA SUPPLY CHAIN MANAGEMENT CORPORATION	USD	33,025,296	34,470,350	(1,445,054)	86,336,977	832,193	408,606	0.41
JUSDA SUPPLY CHAIN MANAGEMENT MEXICO S. DE R.L. DE C.V.	USD	4,797,588	4,386,229	411,359	6,225,867	471,641	432,069	0.29
KCT Engineering Co., Ltd.	TWD	3,278,467,327	163,031,132	3,115,436,195	27,533,866	(54,390,205)	63,145,895	0.06
Key Master Investments Limited	USD	1,505,423	1	1,505,422	0	0	0	0.00
Kick2real Holdings Corporation Ltd.	TWD	46,601,197	0	46,601,197	0	0	103,277	0.00
Lacamas Life Sciences, Inc.	TWD	139,677,225	11,555,511	128,121,714	0	(160,724)	(142,356,932)	(0.20)
Leap Charm Limited	USD	7,399,655	0	7,399,655	0	0	0	0.00
LEAPSY INTERNATIONAL LTD	USD	923,025	0	923,025	0	(2,507,543)	(2,800,354)	-
LIKOM DE MEXICO S.A DE C.V.	MXN	91,625,325	91,284,560	340,765	174,919,508	9,676,986	(6,948,282)	-
Linker, Foerster & Partners Company Ltd	USD	20,204,815	11,059,012	9,145,803	8,501,924	2,095,575	2,183,914	-
Linksys Cayman, LLC	USD	3,685,341	3,285,005	400,337	0	(2,255,718)	(2,027,005)	(2,027,004.75)
Linksys HK Limited	USD	0	0	0	0	0	0	0.00
Linksys Holdings, Inc.	USD	3,582,857	0	3,582,857	0	0	0	0.00
Linksys PTE LTD	USD	37,989,625	17,684,041	20,305,585	34,219,002	4,370,740	1,235,515	1,235,515.22
Linksys UK Limited	USD	0	0	0	0	0	0	0.00
Linksys USA, Inc.	USD	0	0	0	0	0	0	0.00

Company	Currency	Paid-in Capital	Total Liabilities	Net Worth	Net Operating Revenue	Operating Income	Profit/Loss for Current Period	EPS
Lockfast Finance Limited	TWD	869,323,548	0	869,323,548	0	(11,820)	268,446,975	0.30
Long Ample Limited	USD	582,451	0	582,451	0	0	107,957,103	107,957,103.05
Luckfine Limited	USD	1	0	1	0	0	0	0.00
Lucky Court Group Limited	TWD	3,180,157,370	0	3,180,157,370	0	(93,319)	146,454,233	0.17
Lyell International Limited	TWD	17,458,566,409	0	17,458,566,409	0	0	2,183,392,439	0.55
Margini Holdings Limited	TWD	10,541,263,382	28	10,541,263,354	0	(78,692)	80,303,041	0.01
Maxwell Holdings Limited	TWD	768,826,941	0	768,826,941	0	(121,894)	(165,308,521)	(0.39)
Mega Star Investments Limited	TWD	3,115,508,368	0	3,115,508,368	0	(34,278)	63,094,185	0.04
Mega Well Limited	USD	2,552,761,739	2,636,031,961	(83,270,222)	6,137,010,785	22,556,527	21,717,242	21,717,242.00
Metro Victory Limited	TWD	2,692,361,357	0	2,692,361,357	0	0	(398,911,732)	(0.20)
Mexus Solutions Inc.	TWD	123,879,200	8,623,573	115,255,627	593,015,931	27,126,605	23,580,605	1.66
Mobile Drive Holdings Limited	USD	43,367,151	0	43,367,151	0	(60)	(60)	0.00
Myday Vietnam Company Limited	TWD	2,721,236	0	2,721,236	0	(433,763)	(434,885)	(0.10)
New Beyond Maximum Industrial Limited	USD	1,141,318,886	1,123,912,473	17,406,413	1,734,100,655	16,954,358	16,948,920	16,948,920.20
New Cypress Industries Limited	TWD	345,454,682	0	345,454,682	0	0	34,951,533	0.21
New Hero Enterprises Limited	TWD	160,754,335	0	160,754,335	0	(36,140)	2,130,171	0.02
New Merry Investments Limited	TWD	510,406,684	0	510,406,684	0	0	82,336,672	0.00
New Wealth Industrial Limited	TWD	1,547,044,622	0	1,547,044,622	0	(30)	56,305,900	0.04
New Wing Interconnect Technology (Bac Giang) Co., Limited	VND	15,251,423,316,978	8,354,245,802,976	6,897,177,514,002	23,375,277,660,320	232,530,673,187	386,556,252,759	0.08
NJI Development LLC	USD	7,451,945	5,077	7,446,868	41,520	36,443	272,250	0.00
NORWICH LIMITED	TWD	1,141,505,200	0	1,141,505,200	0	0	52,072,626	0.03
Novel Set Limited	USD	1	0	1	0	0	0	0.00
NSG Technology Inc.	USD	57,414,820	15,080,891	42,333,929	118,733,346	2,855,827	2,304,321	0.23
NWE Technology, Inc.	USD	5,748,287	268,807	5,479,480	9,001,554	469,276	329,991	0.82
NWEA LLC	USD	4,872,171	745,786	4,126,385	5,703,061	135,929	152,274	0.04
NxAI Technology Corporation	TWD	0	0	0	0	0	0	0.00
Operate Technology Limited	TWD	0	0	0	0	0	0	0.00
Oriental Dragon Holdings Limited	TWD	9,637,396,129	136,704,000	9,500,692,129	0	(141,892,304)	(198,043,627)	(0.10)

Company	Currency	Paid-in Capital	Total Liabilities	Net Worth	Net Operating Revenue	Operating Income	Profit/Loss for Current Period	EPS
Outstanding Growth Technology Limited	TWD	127,390,670	0	127,390,670	0	0	2,034,281	72,652.89
Pacific Wealth Consultants Limited	TWD	343,338,162	0	343,338,162	0	(93,821)	7,750,226	0.01
PCE Paragon Solutions (Mexico) S.A. de C.V.	TWD	1,333,266,084	790,148,561	543,117,523	2,169,288,051	151,283,216	66,698,684	2.53
PCE Paragon Solutions (USA) Inc.	USD	11,438,399	1,275,057	10,163,342	28,428,698	1,501,024	1,197,905	11.98
PCE Paragon Solutions Kft.	TWD	32,672,318,741	2,516,372,814	30,155,945,927	865,179,586	(80,159,576)	369,065,257	0.08
PCE Technology de Juárez S.A. de C.V.	TWD	2,574,457,888	491,410,927	2,083,046,961	4,199,134,780	252,331,920	197,312,511	0.28
PCE Technology Inc.	TWD	200,912,957	17,677,564	183,235,393	605,700,298	26,082,780	25,694,612	90.22
Pioneer Champion Limited	USD	1,000,001	0	1,000,001	0	0	0	0.00
POLIGHT HOLDING LIMITED	TWD	8,262,190,286	1,544,670	8,260,645,616	0	(1,602,703)	3,412,449,780	2.79
Power Chain Investments Limited	TWD	41,948,021	0	41,948,021	0	0	(11,331,479)	(0.10)
Power Filled Limited	USD	9,900,002	1	9,900,001	0	0	0	0.00
Power-All Networks Limited	TWD	55,161	115,583,463	(115,528,302)	0	0	0	0.00
Precision Technology Investments Pte Ltd	TWD	197,754,298	60,724,344	137,029,954	346,728,353	18,225,938	17,637,272	8.39
Premier Image Technology (H.K.) Limited	TWD	6,170,503,397	1,986,755	6,168,516,642	0	(3,940,039)	196,529,032	0.62
Prime Rich Holdings Limited	TWD	30,385,083,078	45,568	30,385,037,510	0	(48,580)	139,206,800	0.01
Profit Excel Group Limited	TWD	314,846	0	314,846	0	(1,182)	26,331,444	0.00
Profit New Limited	USD	1,449,523,500	1,371,705,017	77,818,483	4,168,288,825	2,602,284	2,261,799	2,261,799.00
Proper Charm Limited	USD	2	1	1	0	0	0	0.00
Prospect Right Limited	USD	1	0	1	0	0	0	0.00
PT SHARP JUSDA LOGISTICS INDONESIA	RMB	0	0	0	0	0	0	0.00
Q-Edge Corporation	TWD	787,188,852	254,875,352	532,313,500	513,030,936	4,794,724	4,275,619	0.07
Qhub Logistics Corporation	TWD	98,419,874	19,993,074	78,426,800	5,923,977	199,728	199,728	0.00
Radiant Blossom Limited	TWD	0	0	0	0	0	0	0.00
Retrofit One Limited Partnership	USD	7,028,490	10,440	7,018,050	0	(252,105)	(247,487)	(0.03)
Rich Dreams Network Technology Limited	TWD	202,827,497	103,717,068	99,110,429	107,615,958	0	0	0.00
Rich Excel International Limited	USD	261,217,371	0	261,217,371	0	(305)	135,311,937	1.69
Rich Pacific Holdings Limtied	TWD	3,565,037,770	0	3,565,037,770	0	0	589,543,067	1.04

Company	Currency	Paid-in Capital	Total Liabilities	Net Worth	Net Operating Revenue	Operating Income	Profit/Loss for Current Period	EPS
Right On Time Limited	TWD	(39,367,904)	0	(39,367,904)	0	0	(55,522,559)	(0.29)
Rise Soon Investments Limited	TWD	(69,982,423)	0	(69,982,423)	0	0	(98,706,811)	(0.29)
Rising Stars Mobile India Private Limited	INR	67,363,386,296	38,686,336,522	28,677,049,774	165,419,376,877	3,755,138,573	2,753,540,805	1.16
Robot Holding Co., Limited	TWD	2,370,578,624	0	2,370,578,624	0	(443)	392,101,462	0.81
Robust Sino Ventures Limited	TWD	2,547,879,326	0	2,547,879,326	0	(201,236)	193,732,519	0.09
Rocombe Limited	USD	19,082,531	7,253,554	11,828,977	0	(19,056)	784,811	0.19
Rosy Ace Limited	USD	1	0	1	0	0	0	0.00
Rosy Track Limited	USD	2	1	1	0	0	0	0.00
Rotunda International Ltd.	TWD	52,255,844	0	52,255,844	0	(5,319)	(496,647)	(0.01)
S&B Industry, Inc.	USD	101,512,713	18,598,589	82,914,124	76,160,303	12,816,743	13,872,263	11,097.81
SafeDX s.r.o.	CZK	264,482,319	106,933,149	157,549,170	38,594,583	(22,134,012)	(19,800,545)	-
ScienBiziP Consulting Inc.	TWD	1,228,678,008	380,353,134	848,324,874	411,020,938	(52,003,715)	(61,903,349)	(11.09)
Scientific-Atlanta de Mexico S. de R. L. de C. V.	MXN	616,893,002	337,349,493	279,543,509	1,631,050,970	106,527,451	66,835,823	-
Sharp FMSG Life Science Company KY	TWD	237,375,303	103,860,665	133,514,638	97,348,840	(165,919,349)	(189,180,932)	(0.94)
Sharp Jusda Logistics (France)	EUR	0	0	0	0	0	0	0.00
Sharp Jusda Logistics (Germany) GmbH	EUR	3,461,636	3,256,758	204,878	11,915,436	264,145	154,878	3.10
SHARP JUSDA LOGISTICS (HONG KONG) CO., LIMITED	USD	2,896,775	600,976	2,295,799	7,324,152	1,243,369	1,044,864	8.23
Sharp Jusda Logistics (Netherlands) B.V.	EUR	1,031,287	0	1,031,287	0	(63,202)	91,676	0.09
Sharp Jusda Logistics (Philippine) Corp.	PHP	14,167,485	9,197,983	4,969,502	223,864,899	(6,188,658)	(5,834,508)	(0.53)
SHARP JUSDA LOGISTICS (THAILAND) CO., LTD.	THB	18,284,061	1,822,589	16,461,472	0	(16,346,388)	(8,925,276)	(0.26)
Sharp Jusda Logistics Corp.	JPY	22,222,869,505	19,881,446,161	2,341,423,344	84,652,453,588	1,256,168,215	1,014,562,653	3.17
SHARP JUSDA LOGISTICS CORPORATION(US)	RMB	0	0	0	0	0	0	0.00
Sharp Jusda Logistics Holding (Thailand) Co., Ltd.	THB	3,017,120	658,947	2,358,173	0	(548,176)	(2,666,645)	(1.07)
SHARP JUSDA LOGISTICS MALAYSIA SDN. BHD.	MYR	8,985,864	8,475,548	510,316	53,859,578	(457,072)	(519,812)	(0.67)
Sharp Jusda Logistics Operation (Thailand) Co., Ltd.	THB	49,581,245	43,736,046	5,845,199	37,864,708	7,193,161	(4,154,801)	(0.85)

Company	Currency	Paid-in Capital	Total Liabilities	Net Worth	Net Operating Revenue	Operating Income	Profit/Loss for Current Period	EPS
Sharp Life Science (EU) Limited	TWD	120,316,532	94,227,150	26,089,381	97,406,479	(166,046,238)	(170,015,290)	(2,157.80)
ShunSin Technology (Bac Giang, Vietnam) Limited	VND	944,118,834,760	4,216,789,243	939,902,045,517	0	(997,943,399)	9,642,045,517	-
ShunSin Technology (Samoa) Corporation Limited	USD	54,316,094	21,276,514	33,039,579	622,819	431,396	5,988,289	0.63
ShunSin Technology Holdings (HongKong) Limited	TWD	9,435,225,184	301,598,899	9,133,626,285	0	(4,975,770)	799,510,689	1.06
ShunSin Technology Holdings Limited	TWD	14,831,132,139	8,633,618,352	6,197,513,787	2,963,085,574	(142,791,621)	724,859,392	6.76
ShunYun Technology (Ha Noi, Vietnam) Limited	VND	162,147,164,016	65,431,227,671	96,715,936,345	0	(44,042,985,762)	(42,322,063,655)	-
ShunYun Technology Holdings Limited	USD	216,217	0	216,217	0	(13,900)	(13,783)	(0.06)
SiCOM China Limited	HKD	1,012,440	1,167,149	(154,709)	0	(26,585)	(26,585)	(26,584.67)
SiCOM Europe Limited	HKD	0	118,627	(118,627)	0	(4,240)	(4,240)	(4,239.50)
Signal Communications Holdings Limited	HKD	14,773,874	0	14,773,874	0	(17,751)	(17,751)	0.00
Signal Communications Limited	HKD	6,336,399	33,666,567	(27,330,168)	7,601,726	(1,571,021)	(757,039)	(757.04)
Simply Smart Limited	TWD	11,225,919,962	11,225,919,962	0	16,702,328,746	1,837,980	0	0.00
SIO International Wisconsin, Inc.	USD	681,350,634	20,924,799	660,425,835	5,569,075	(7,240,360)	(13,772,457)	(10.23)
SJL AUSTRALIA PTY LTD	RMB	0	0	0	0	0	0	0.00
Skilltop Limited	TWD	12,313,841	4,139,824	8,174,017	0	(3,143,706)	0	0.00
Smart Board Holdings Pte. Ltd.	USD	115,093,463	62,644	115,030,819	0	(19,035)	(19,035)	4.50
SMART Technologies (APAC) Inc.	USD	363,413	(230,555)	593,968	1,572,215	202,282	215,315	0.00
SMART Technologies (EMEA) Inc.	USD	1,407,498	498,043	909,455	2,464,785	206,517	134,890	0.00
SMART Technologies (France) SAS	EUR	4,870,068	363,978	4,506,090	2,001,374	488,304	437,228	0.00
SMART Technologies (GB) Limited	GBP	2,631,414	689,260	1,942,154	4,925,242	396,319	319,096	0.00
SMART Technologies (Germany) GmbH	EUR	2,777,014	3,684,673	(907,659)	3,889,267	166,936	(173,694)	0.00
SMART Technologies (Middle East) FZE	AED	656,327	184,779	471,548	508,384	37,139	37,139	0.00
SMART Technologies (Seattle) Inc.	USD	4,968,185	838,484	4,129,701	7,389,856	556,188	569,416	0.00
SMART Technologies (Singapore) Private Limited	SGD	89,300	(407,247)	496,547	428,173	16,989	14,124	0.00
SMART Technologies Corporation	USD	51,185,821	3,492,807	47,693,014	162,950,422	(742,926)	(1,426,721)	0.00
SMART Technologies Inc.	USD	534,228,958	70,962,718	463,266,240	0	4,162,314	4,162,314	5.50

Company	Currency	Paid-in Capital	Total Liabilities	Net Worth	Net Operating Revenue	Operating Income	Profit/Loss for Current Period	EPS
SMART Technologies India Promotional and Marketing Services Private Limited	INR	367,878	7,553	360,325	0	0	0	0.00
SMART Technologies ULC	USD	174,326,229	439,912,406	(265,586,177)	113,710,549	20,234,048	19,568,494	0.00
Smart Top International Limited	TWD	361,783,861	108,226,051	253,557,810	119,837,868	(112,361,541)	(4,107)	0.00
Socle Technology (BVI) Ltd.	TWD	39,157,180	0	39,157,180	0	0	34,988,530	0.82
Socle Technology (Samoa) Ltd.	TWD	39,157,180	0	39,157,180	0	0	34,988,530	0.82
Software & Service Limited	TWD	349,503,256	36,227	349,467,029	0	(41,931)	11,705,435	0.04
SP International, Inc.	USD	12,485,266	1,936,183	10,549,083	0	(3,946)	(3,946)	0.00
Star Vision Precision Limited	TWD	1,502,314,959	0	1,502,314,959	0	0	247,697,290	1.19
Star Vision Technology Limited	TWD	1,502,394,304	79,345	1,502,314,959	0	(107,946)	247,697,290	1.19
Strength Luck Limited	USD	5,330,636	0	5,330,636	0	(10,229)	1,573,381	0.39
Success World Holdings Ltd.	USD	686,787	190,214	496,573	0	(4,880)	30,064	0.00
Super Fast Group Limited	TWD	373,424,235	0	373,424,235	0	0	9,062,867	0.05
Super Wealth Limited	TWD	1,802,385	0	1,802,385	0	(97,574)	(97,485)	(0.68)
Sutech Holdings Limited	USD	227,235,449	0	227,235,449	0	0	286,520,787	71.63
Synergy Integration Technology (SAMOA), Inc.	USD	146,681	0	146,681	0	(2,347)	(2,347)	-
Talent Sky Holdings Limited	TWD	5,336,533,984	0	5,336,533,984	0	0	0	0.00
TeleEye Corporation	HKD	1,000	74,051	(73,051)	0	0	0	0.00
TeleEye Health Care Limited	HKD	0	14,188	(14,188)	0	5,655	5,655	5,655.00
Timely Fame Limited	USD	1	0	1	0	0	0	0.00
TMJ Technology Co., Ltd.	TWD	5,328,851,789	0	5,328,851,789	0	0	0	0.00
TNS Limited	USD	161,719,551	102,567,474	59,152,077	0	0	9,813,003	0.52
TNS Mobile India Private Limited	INR	455,309,645	117,998,935	337,310,710	0	(11,300,129)	2,160,969	0.15
TNS Mobile Oy	EUR	38,044,341	100,309,555	(62,265,214)	0	(207,101)	(3,462,626)	(1,385.05)
Tongrand Limited	TWD	696,415,886	0	696,415,886	0	(443)	(62,900,573)	(0.14)
Top Dynamic Ltd.	TWD	130,619,020	0	130,619,020	0	0	(65,763,791)	(0.21)
TOP STEP ENTERPRISES LIMITED	TWD	600,497,468	596,629,571	3,867,897	763,075,944	(1,064)	(4,521)	0.00
Topford International Limited	TWD	1,649,186,547	0	1,649,186,547	0	0	137,125,948	0.15

Company	Currency	Paid-in Capital	Total Liabilities	Net Worth	Net Operating Revenue	Operating Income	Profit/Loss for Current Period	EPS
Topper World Investments Limited	USD	7,638,288	0	7,638,288	0	0	263,448	0.04
Trade DX, s.r.o.	TWD	33,617,414	46,511,715	(12,894,301)	5,016,106	(3,737,910)	(1,406,511)	(5.29)
Transluck Holding Limited	USD	217,991,135	71,098,841	146,892,294	0	(3,371)	30,794	0.00
Tripleheads International Limited	TWD	0	0	0	48,175,276	(43,970)	651,843	0.00
Union Wide Enterprises Limited	TWD	9,293,360,520	0	9,293,360,520	0	0	1,200,173,486	0.20
Universal Field International Limited	TWD	23,347,448	0	23,347,448	17,534,527	(40,040)	(4,639)	0.00
Ur Materials Co., Ltd.	TWD	1,137,813,480	42,866,216	1,094,947,264	0	0	79,658,792	0.23
VaultDX s.r.o	TWD	0	0	0	0	0	0	0.00
View Great Limited	TWD	0	0	0	331,573,606	(628,706)	0	0.00
VP Assets Limited	TWD	82,363,163	0	82,363,163	0	0	0	0.00
VP Dynamics Labs (Mobile) Limited	TWD	0	0	0	0	0	0	0.00
Wcube Co.,Ltd.	TWD	(361,963,513)	0	(361,963,513)	0	40,129	(107,792,815)	(0.08)
WELL BUILT HOLDINGS LIMITED	TWD	3,115,508,368	0	3,115,508,368	0	0	63,094,185	0.04
Wexteq Corporation	TWD	549,304,497	17,003,471	532,301,026	0	0	25,115,136	0.08
Wide Ranging Investments Limited	USD	175,797,340	0	175,797,340	0	(3,310)	(10,098,578)	(0.21)
WIN WORLD ENTERPRISES LIMITED	TWD	38,977,643	10,651,036	28,326,607	20,703,055	46,925	135,871	0.37
Wise Excel Limited	USD	86,675,919	0	86,675,919	0	0	(35,119)	0.00
Wonderful Stars Pte. Ltd.	USD	448,222,346	9,060	448,213,286	0	(35,016)	564,921,049	4.08
Worthy Ray Limited	USD	138,830,005	0	138,830,005	0	0	585,291	0.00
Xingfox Energy (Cayman) Technology Co., Ltd.	USD	(5,216,573)	0	(5,216,573)	0	0	475,205	0.19
Yanhorn Industries Limited	TWD	9,012,797,318	0	9,012,797,318	0	(78,160)	(55,039,328)	(0.04)
Yick Fung Investments Ltd.	TWD	306,757,340	0	306,757,340	0	(132,414)	(132,414)	0.00
Yuzhan Precision Technology Japan Co., Ltd.	JPY	6,571,976,615	6,285,024,485	286,952,130	25,005,459,074	180,505,361	171,784,009	858,920.05
Zettmage Technologies Japan Inc.	TWD	58,281,298	56,552,583	1,728,715	55,380,000	1,380,599	901,769	1.09
Zone Beyond Limited	USD	1	0	1	0	0	0	0.00
Lih Shtun International Investments Limited	TWD	52,742,988	204,406	52,538,582	0	(591,288)	(494,781)	(0.06)
Syntrend Lifestyle Co.	TWD	35,018,470	365,770	34,652,700	0	(181,888)	(186,323)	(0.05)

Company	Currency	Paid-in Capital	Total Liabilities	Net Worth	Net Operating Revenue	Operating Income	Profit/Loss for Current Period	EPS
SYNTREND CREATIVE PARK CO., LTD.	TWD	4,941,958,626	3,679,474,727	1,262,483,899	691,874,825	8,693,978	(25,224,465)	(0.10)
WWW (JinCheng) Co., Ltd.	TWD	1,741,801,266	3,376,752,436	(1,634,951,170)	1,011,334,013	(248,970,095)	8,223,578	-
Triple Win Technology(ShenZhen) Co., Ltd.	TWD	30,995,869,957	23,305,805,313	7,690,064,644	70,738,484,776	3,567,826,793	3,470,963,460	-
Shanghai Topone Logistics Co., Ltd.	RMB	244,569,153	118,404,779	126,164,374	299,271,102	3,501,470	2,127,734	-
WangHui Trading (ShangHai) Co., Ltd.	TWD	622,855,125	2,796,877	620,058,248	74,512,676	807,175	199,417,971	-
ShangHai KeTaiHuaJie Investment Co., Ltd.	TWD	5,361,976	0	5,361,976	0	1,994,000	6,009,866	-
Shanghai Zhuxuntong Import & Export Co., Ltd.	RMB	9,869,003	4,215,752	5,653,251	14,441,151	2,794,817	2,680,509	-
ShangHai Foxconn Co., Ltd.	TWD	5,790,891,561	4,773,349,527	1,017,542,034	233,927,074	284,867,559	157,540,541	-
Shanghai FU SHEN	TWD	143,683,040	2,719,352	140,963,688	9,507,570	595,162	1,065,492	-
Shanghai Fujingtong Business Factoring Ltd.	TWD	6,432,966,149	4,064,724,189	2,368,241,960	253,817,136	126,331,096	93,499,157	-
Shanghai Fusharp Sales Co.,Ltd.	TWD	203,648,992	715,413	202,933,579	10,843,170	(5,226,279)	4,516,798	-
ShangHai Fertile plan International Logistics Co., Ltd.	RMB	83,661,054	61,568,098	22,092,956	194,510,600	2,462,226	3,888,484	-
ShangHai PengZhan Investment Co., Ltd.	TWD	36,208,900	40,528	36,168,372	0	(23,982)	757,189	-
Shanghai Ganxing Logistics Co., Ltd.	RMB	7,076,585	1,039,859	6,036,726	3,468,710	(375,011)	(218,100)	-
TeleEye Digital Technology (Shenzhen) Co., Ltd.	RMB	8,390	3,896,009	(3,887,618)	10,412	(335,894)	(338,563)	-
ShanXi Yuding Precision Technology Co., Ltd.	RMB	8,328,874,791	4,530,904,044	3,797,970,747	8,342,295,111	592,984,053	327,715,526	-
Shanxi Kaopu Supply Chain Management Co., Ltd.	RMB	0	0	0	0	0	0	-
Shandong Topone Supply Chain Management Co., Ltd.	RMB	0	0	0	0	0	0	-
Shandong Wangliu Logistics Co., Ltd.	RMB	12,805,388	8,431,458	4,373,930	18,697,902	858,070	807,702	-
Shandong chengshang energy Co., LTD.	TWD	2,042,999,803	627,708,409	1,415,291,394	241,595,157	47,893,175	48,372,218	-
Foxconn Data Technology Co., Ltd.	RMB	27,139,857	10,908,584	16,231,273	3,658,783	(5,025,049)	10,305,960	-
Gong Ye Fu Lian Foshan Zhizaogu Co., Ltd	RMB	100,586,782	39,214	100,547,568	0	(70,958)	547,568	-
HengYang FuTaiHong Precision Industry Co., Ltd.	RMB	100,041,834	60,898,161	39,143,673	0	(2,815,840)	(856,327)	-
YuanFu (Shenzhen) Technology Co., Ltd.	TWD	66,472,242	32,778,202	33,694,040	112,344,057	31,058,537	25,392,821	-

Company	Currency	Paid-in Capital	Total Liabilities	Net Worth	Net Operating Revenue	Operating Income	Profit/Loss for Current Period	EPS
Inner Mongolia Kaopu Supply Chain Management Co., Ltd.	RMB	26,613,705	26,231,210	382,494	59,958,210	(2,481,691)	(2,523,950)	-
Inner Mongolia xin jing photovoltaic power generation co., Ltd.	TWD	762,289,826	674,510,749	87,779,077	84,492,293	25,538,008	4,389,770	-
Inner Mongolia Topone Logistics Co., Ltd.	RMB	8,242,532	(2,365,900)	10,608,433	11,794,943	792,898	594,672	-
Tianjin Topone Logistics Co., Ltd.	RMB	0	0	0	0	0	0	-
TianJin FuNaYuanChuang Technology Co., Ltd.	TWD	64,160,615	57,941,702	6,218,913	0	(5,459,094)	105,001,678	-
TianJin Kaopu Information Technology Co., Ltd.	RMB	36,382,200	37,655,959	(1,273,760)	15,961,264	(1,369,374)	(1,354,948)	-
TNS Mobile (Beijing) Co., Ltd.	RMB	153,111,399	363,787,998	(210,676,599)	(3,680,801)	(3,740,301)	(17,189,634)	-
Taiyuan JUSDA Supply Chain Management Co., Ltd.	RMB	16,891,708	9,262,839	7,628,869	28,803,318	408,037	78,096	-
TaiYuan Fulian Intelligent Workshop Co., Ltd.	RMB	0	0	0	0	0	0	-
SMART Technologies (China) Co., Ltd.	RMB	902,775	2,387,624	(1,484,849)	2,352,757	(730,324)	(730,324)	-
Beijing Topone Logistics Co., Ltd.	RMB	342,084,436	363,210,361	(21,125,925)	552,293,295	5,229,987	3,891,896	-
Beijing Fusharp Electronic Commerce Ltd.	TWD	37,230,663	326,491,269	(289,260,606)	(4,168,024)	(19,378,772)	(19,378,772)	-
BEIJING fuyang New Energy Technology Co., Ltd.	TWD	138,608,834	(7,620,110)	146,228,944	7,656,882	2,481,367	9,052,449	-
Beijing Yuzhan Intelligent Manufacturing Technology Co., Ltd.	RMB	0	0	0	0	0	0	-
Beijing Xinlong Shengtong Logistics Co., Ltd.	RMB	0	0	0	0	0	0	-
JUSDA INTERNATIONAL LOGISTICS (TAIWAN) CO., LTD.	TWD	263,810,487	289,828,868	(26,018,381)	478,142,139	(24,649,761)	(24,649,761)	-
FUTURE HARMONY DIGITAL ECONOMY LTD.	TWD	0	0	0	0	0	0	0.00
Zhengyi Special Material (HeNan) Co., Ltd.	TWD	752,454,061	441,883,645	310,570,416	263,736,884	6,765,509	3,031,146	-
First Special Material (Shenzhen) Limited	TWD	524,995,227	307,769,794	217,225,433	260,027,270	(6,417,789)	(3,754,873)	-
GanSu Fuguangyuan Electronic Technology Co., Ltd	TWD	274,732,755	(667,721)	275,400,476	29,361,904	(160,084)	1,026,720	_
TRANSWORLD COMMUNICATION SYSTEMS INC.	TWD	127,836,308	170,000	127,666,308	0	(499,634)	68,507,309	3.81

Company	Currency	Paid-in Capital	Total Liabilities	Net Worth	Net Operating Revenue	Operating Income	Profit/Loss for Current Period	EPS
MingYang Real Estate Development (KunShan) Co., Ltd.	TWD	776,499,918	1,151,291	775,348,627	0	(3,201,639)	(2,661,712)	-
AnPinDa Precision Industrial (HuiZhou) Co., Ltd.	TWD	3,133,845,523	1,772,229,177	1,361,616,346	3,241,808,302	228,549,493	207,975,902	-
AnTec Automotive Electric System (KunShan) Co., Ltd.	TWD	11,930,768	685,845	11,244,923	0	(92,229,415)	(90,629,444)	-
ANTEC ELECTRIC SYSTEM CO., LTD.	TWD	141,128,261	32,122,773	109,005,488	0	(20,660,458)	67,419,405	1.12
Chengdu Yipu Logistics Co., Ltd.	RMB	24,835,388	16,312,855	8,522,533	42,794,911	1,136,053	1,077,269	-
Chendu Zhunren Technology Co., Ltd.	RMB	117,488,304	47,717,720	69,770,584	110,247,034	24,408,523	21,597,457	-
Chengdu Zhuxuntong Import & Export Co., Ltd.	RMB	13,828,531	8,210,882	5,617,649	29,503,414	2,753,124	2,748,139	-
CHIVALRY TECHNOLOGY LIMITED	TWD	865,788	0	865,788	0	0	0	0.00
Ingrasys Info-Tech Corp.	RMB	41,736,264	4,271,813	37,464,451	47,386,603	(302,723)	182,363	1
PULLUX ELECTRONICS LIMITED	TWD	1,298,681	0	1,298,681	0	0	0	0.00
Xi'an Topone Logistics Co., Ltd.	RMB	84,807,132	58,366,766	26,440,366	159,207,737	2,368,821	2,827,585	-
Foshan Pulida Technology Co., Ltd.	TWD	343,667,823	17,333,172	326,334,651	0	(22,871,834)	(22,686,762)	-
Foshan Innolux Logistics Ltd.	TWD	43,550,903	0	43,550,903	0	(50,311)	2,860,204	-
Premier Image Technology (China) Ltd.	TWD	6,263,758,829	510,353,394	5,753,405,435	1,288,720,467	(41,743,461)	117,700,345	-
Foshan Zhizaogu Chanyeshifanjidi Co., Ltd.	RMB	72,507,058	62,507,570	9,999,488	0	(8,820)	(512)	-
Foshan Zhizaogu Chuangxinzhongxin Co., Ltd	RMB	72,514,791	62,507,570	10,007,221	0	(8,970)	7,221	-
LinYih International Investments Co., Ltd.	TWD	823,370,840	200,000	823,170,840	0	(295,596)	43,560,047	0.45
Honxun Electrical Industry (HangZhou) Co., Ltd.	RMB	2,269,518,423	18,334,589	2,251,183,834	8,386,310	(6,621,767)	75,096,099	-
HongYe Precision Components (KunShan) Co., Ltd.	TWD	443,347,456	8,663,877	434,683,579	0	1,287,041	13,548,339	-
PEROBOT CO., LTD.	TWD	119,050,444	84,948,746	34,101,698	376,943,185	(10,650,855)	(10,735,926)	(1.07)
uniEat Co.,Ltd.	TWD	71,477,649	34,790,423	36,687,226	28,950,403	(45,779,068)	(45,562,488)	(4.26)
Belkin Trading (Shanghai) Co., Ltd.	USD	22,228,654	24,306,940	(2,078,285)	18,764,667	1,258,821	601,951	_
Belkin Electronics (Changzhou) Co., Ltd.	USD	1,778,767	41,154	1,737,613	0	(2,394,738)	(13,267,365)	-
Asia Pacific Telecom Co.,Ltd.	TWD	39,676,590,843	9,936,619,946	29,739,970,897	13,268,014,018	(5,513,285,557)	(5,828,400,984)	(1.53)

Company	Currency	Paid-in Capital	Total Liabilities	Net Worth	Net Operating Revenue	Operating Income	Profit/Loss for Current Period	EPS
ZETTMAGE SEMICONDUCTOR LIMITED	TWD	30,630,975	0	30,630,975	29,536,285	29,536,285	29,536,285	13.65
BaiChang Technology Service(Tianjin) CO.LTD.	RMB	295,319,352	5,282,215	290,037,137	12,881,244	1,529,268	2,379,655	-
EVENWELL DIGITECH INC.	TWD	133,337,551	183,113	133,154,438	0	(362,899)	(1,555,491)	(0.17)
Yueyang Jusda Supply Chain Management Co.,Ltd.	RMB	7,454,392	3,942,735	3,511,657	7,301,165	519,681	511,657	-
KUNSHAN FUCHENGKE PRECISION ELECTRONICAL CO.,LTD.	TWD	3,729,312,931	2,698,872,171	1,030,440,760	8,238,452,114	167,860,407	162,521,110	-
Kunshan Tengyang Intelligent Technology Co.,Ltd	RMB	29,055,315	23,300,448	5,754,867	25,007,970	7,662,429	5,777,180	-
KunShan XinYang Real Estate Development Co., Ltd.	TWD	400,631,626	24,120,617	376,511,009	1,223,370	(11,737,399)	(15,989,068)	-
KunMing FuLiTong International Trading Co., Ltd.	TWD	4,053,867	3,444	4,050,423	0	(618,480)	(475,006)	-
Cens Way Technologies Co., Ltd.	TWD	2,000,058	31,947	1,968,111	0	(31,927)	(31,889)	(0.16)
HANGZHOU JUSDA SUPPLY CHAIN MANAGEMENT LIMITED	RMB	1,376,357	388,756	987,601	985,992	(30,352)	(41,340)	-
Hangzhou Jiangyu Innovation Medical Technology Co., Ltd.	TWD	73,010,709	2,684,972	70,325,737	9,241,837	(31,860,762)	(31,673,344)	-
Dong Guan Fu Yi Precision Industrial Ltd.	RMB	19,988,482	8,066,044	11,922,438	27,475,985	614,382	867,282	-
DongGuan HongSong Precision Components Co., Ltd.	TWD	431,946,748	(10,120,787)	442,067,535	0	(718,824)	8,511,011	-
Dongying PV Technology Co. Ltd.	TWD	587,432,248	452,169,127	135,263,121	67,157,044	28,458,324	10,476,772	-
Wuhan Jusda Supply Chain Management Limited	RMB	26,377,078	8,727,361	17,649,717	40,421,487	1,349,752	453,919	-
Wuhan Topone Logistics Co., Ltd.	RMB	77,684,238	14,502,201	63,182,037	91,892,476	1,211,800	966,568	-
Wuhan Zhunxuntong Enterprise Service Co.,Ltd	RMB	6,097,100	1,696,380	4,400,720	7,126,498	2,272,016	2,163,251	-
Wuhan Yuzhan Precision Technology Co., Ltd.	RMB	2,104,968,953	1,516,375,067	588,593,886	1,398,037,771	10,584,448	30,121,362	-
Henan Zhongyuan RongChuang Fund Management Co., Ltd.	TWD	64,530,408	200,068	64,330,340	0	(2,056,304)	(1,108,370)	-
Henan Zhongyuan Financial Leasing Co.Ltd	TWD	305,441,424	15,221,287	290,220,137	3,688,000	1,675,661	6,707,607	-
Henan Yupin Real Estate Co.,Ltd	TWD	7,979,024,482	5,002,195,262	2,976,829,220	1,430,434,902	321,617,139	246,181,637	-

Company	Currency	Paid-in Capital	Total Liabilities	Net Worth	Net Operating Revenue	Operating Income	Profit/Loss for Current Period	EPS
HeNan FuChi Technology Co., Ltd.	TWD	386,633,251	14,608,472	372,024,779	1,780,501	(138,063,211)	(309,154,464)	-
HeNan YuZhan Technology Limited	RMB	34,261,300,219	10,941,648,786	23,319,651,433	23,506,598,652	2,584,238,334	3,885,711,546	-
FAROBOT INC.	TWD	197,403,549	6,530,179	190,873,370	0	(11,388,712)	(9,126,630)	(0.46)
Jin Ji Full Investment Holding Co., Ltd.	TWD	237,301,031	85,000	237,216,031	0	(101,565)	(60,116)	(0.00)
Jin Ji Full Precision Machinery (WuHan) Co.,Ltd	TWD	1,471,790,095	205,184,110	1,266,605,985	606,373,795	50,677,556	65,526,004	-
JIN JI FULL PRECISION MACHINERY (QIN HUANG DAO) CO., LTD	TWD	50,479,155	11,726,642	38,752,513	54,688,575	3,244,808	2,650,528	-
Changchun ChenTai Technology Co., Ltd.	TWD	369,988,868	(2,421,240)	372,410,108	0	(9,885,927)	(9,935,634)	-
Changchun YongTai Technology Co., Ltd.	TWD	58,663,638	(295,786)	58,959,424	0	(752,312)	(947,348)	-
Changchun Leiguan Environmental Plastic Products C	TWD	200,761,252	109,591,439	91,169,813	3,769,290	(6,986,938)	(6,974,984)	-
QianHai Yuzhan (ShenZhen) consulting Management Co., Ltd.	RMB	0	0	0	0	0	383,274	-
NANJING HONGFUSHARP PRECISION ELECTRONICS CO., LTD.	TWD	2,727,735,052	285,240,439	2,442,494,613	805,456,557	(1,319,341,657)	(1,561,035,766)	-
NanNing FuGui Precision Industrial Co., Ltd.	RMB	16,082,260,945	9,443,171,011	6,639,089,934	36,686,387,265	813,290,833	905,999,848	-
NanNing FuTaiHong Precision Industrial Co., Ltd.	RMB	430,640,399	105,233,577	325,406,823	1,226,742,184	8,519,589	38,087,787	-
Smarter Technology (Shenzhen) Co., Ltd.	TWD	15,267,049	(1,400,622)	16,667,671	4,282	(3,464,113)	(3,378,229)	-
Spectacular Co., Ltd.	TWD	91,592,013	10,786,360	80,805,653	0	(19,231,791)	(19,194,347)	(1.92)
SOCLE TECHNOLOGY CORP.	TWD	1,082,781,534	743,801,618	338,979,916	2,374,939,227	(17,456,469)	3,937,590	0.07
SOCLE TECHNOLOGY (Shanghai) LTD	TWD	121,283,065	82,125,783	39,157,282	180,601,948	33,956,806	34,988,600	-
CHONGQING GUANZHUO TECHNOLOGY CO., LTD.	TWD	214,495,508	22,953,092	191,542,416	93,848,069	16,206,352	8,858,582	-
CHONGQING FERTILE PLAN LOGISTICS CO., LTD.	RMB	60,373,957	8,995,553	51,378,404	24,063,620	1,511,715	2,447,503	-
Chongqing Hongteng Technology Co., Ltd.	RMB	94,186,799	48,787,343	45,399,457	231,028,384	(3,643,042)	1,576,617	-
Chongqing Zhunxuntong Customs Service Co.,Ltd.	RMB	5,920,908	1,609,754	4,311,154	8,789,679	2,495,893	2,390,371	-
ChongQing FuGui Electronics Co., Ltd.	RMB	601,682,502	279,881,041	321,801,461	1,664,338,230	80,163,237	67,361,248	-
Chongqing Fuyusheng Electronics Technology Co., Ltd	TWD	10,979,710	267,861,087	(256,881,377)	0	(30,940)	2,315,949	-

Company	Currency	Paid-in Capital	Total Liabilities	Net Worth	Net Operating Revenue	Operating Income	Profit/Loss for Current Period	EPS
ChongQing Jingmei Precision electronic Co., Ltd.	TWD	502,163,340	443,570,852	58,592,488	567,142,877	(5,835,134)	(17,829,758)	-
Jusda Supply Chain Management (Shanghai ) Co., Ltd.	RMB	2,514,600	(145,208)	2,659,808	0	(1,104,546)	(1,198,548)	-
JUSDA SCM (HUAIAN) CO., Ltd.	RMB	1,133,712	522,440	611,272	2,240,013	(350,055)	(337,311)	-
Jusda Energy Technology (Shanghai) Co., Ltd.	RMB	146,632,370	47,505,983	99,126,387	57,932,240	(11,978,121)	(10,290,103)	-
Jusda Energy Technology(Zhoushan) Co.,Ltd.	RMB	86,485,630	8,840,981	77,644,649	6,500,258	(3,825,556)	(3,768,878)	-
Jusda Supply Chain Management International Co., Ltd.	RMB	3,781,647,861	244,026,031	3,537,621,830	633,611,511	(3,693,294)	296,244,712	-
Triple Win Precision Electronics (Jin Cheng) Co., Ltd.	TWD	3,255,350,712	2,096,011,058	1,159,339,654	17,952,351,857	723,839,305	729,363,071	-
Jincheng Foxconn intelligent manufacturing institute Co., Ltd.	RMB	93,921,403	3,828,340	90,093,063	871,194	(10,402,685)	(9,453,565)	-
Jincheng Futaihua Precision Electronic Co., Ltd.	RMB	7,889,805,588	4,021,537,520	3,868,268,068	9,067,355,867	1,257,821,209	695,428,090	-
Jinchen Hongren Technology Co. Ltd	RMB	1,107,015,053	117,898,224	989,116,829	339,708,254	110,634,018	115,446,814	-
Jincheng Hongzhi Nano optical-mechanical-electrical institute Co., Ltd.	RMB	48,103,542	47,135,362	968,180	296,940	(11,574,585)	483,352	-
Jincheng HongShuo intelligent technology Co., Ltd.	RMB	111,994,475	34,178,160	77,816,315	9,623,680	(2,937,219)	(2,183,008)	-
Taibangjie Supply Chain Management(Shen Zhen) Limited	RMB	11,872,261	10,004,582	1,867,679	13,831,627	61,179	346,203	-
System Integration(Hai ning) Electronics Co., Ltd.	RMB	377,451,762	183,686,104	193,765,658	2,077,041,289	(3,011,561)	(3,140,083)	-
Infocus precision industry(shenzhen) Co., Ltd.	RMB	19,864,726	247,761	19,616,965	254,094	(4,170,690)	(3,762,197)	-
SHUNSIN TECHNOLOGY (ZHONG SHAN) LIMITED	RMB	2,335,353,719	174,382,116	2,160,971,603	753,071,284	272,520,726	213,898,838	-
SHUNYUN TECHNOLOGY (ZHONGSHAN) LIMITED	RMB	0	0	0	0	0	0	-
Talentek Microelectronics (He fei) Limited	RMB	41,510,317	13,874,726	27,635,591	14,763,658	(6,401,798)	(2,331,206)	
CircuTech Technology Service (ShenZhen) CO.LTD.	RMB	4,254,617	78,910	4,175,708	0	(75,902)	(389,873)	-

Company	Currency	Paid-in Capital	Total Liabilities	Net Worth	Net Operating Revenue	Operating Income	Profit/Loss for Current Period	EPS
Shanxi Kaopu Logistics Co., Ltd.	RMB	14,242	5,768	8,474	0	(180)	(689)	-
Amworld Microsystems (ShangHai) Ltd.	RMB	290,784,568	58,634,216	232,150,352	226,885,004	44,150,306	35,188,964	-
Ambit Microsystems (ShangHai) Ltd.	RMB	4,124,455,650	2,196,276,049	1,928,179,601	5,495,882,976	44,772,345	(444,994,555)	-
Ambit Microsystems (JiaShan) Ltd.	TWD	11,276,798	100,548	11,176,250	6,951,126	(3,508,366)	(2,577,237)	-
AMBIT MICROSYSTEMS CORP.	TWD	74,829	0	74,829	0	(12,030)	(11,985)	(1.20)
JiZhun Precision Industrial (HuiZhou) Co., Ltd.	RMB	2,556,984,236	117,456,652	2,439,527,584	53,152,695	(46,846,482)	269,745,213	-
Ji Zhi Precision Technology (Shen Zhen) Co., Ltd.	TWD	427,200,000	0	427,200,000	0	0	0	-
KangZhun Electronic Technology (KunShan) Co., Ltd.	TWD	6,913,785,356	402,840,793	6,510,944,563	1,134,101,959	(104,991,295)	257,800,747	-
GENCONN BIOTECH CO., LTD.	TWD	129,219,678	37,447,680	91,771,998	171,841,702	32,442,496	26,125,138	6.53
CONING TECHNOLOGY LIMITED COMPANY	TWD	645,726,184	294,123,360	351,602,824	928,864,926	48,747,200	38,520,628	1.31
HEALTHCONN CORP.	TWD	1,404,071,059	413,310,717	990,760,342	303,291,578	28,191,069	118,032,806	2.59
GLOBAL IT SERVICES CO. LTD.	TWD	4,202,664	238,071	3,964,593	0	0	0	0.00
JieDaShi Software (ShenZhen) Co., Ltd.	TWD	350,882,381	1,953,029	348,929,352	0	(2,161,380)	11,747,367	-
HuaiAn MingYang Real Estate Development Co., Ltd.	TWD	618,225,445	7,529	618,217,916	0	(9,814)	(5,107,708)	-
HuaiAn FuLiTong Trading Co., Ltd.	RMB	261,151,000	80,110,039	181,040,961	370,833,297	10,487,587	12,941,387	-
HUAIAN FuYang Soleros Technology Co., Ltd.	TWD	196,606,397	(5,170,042)	201,776,439	24,799,779	12,999,934	14,017,179	-
Huaian Hongyu Electronic Technology Co., Ltd.	RMB	24,609,213	295,135	24,314,078	0	(3,817)	326,847	-
SHENZHEN HOCHICHUANG TECHNOLOGY CO., LTD.	TWD	83,366,753	15,501,135	67,865,618	270,907,140	(6,877,080)	23,077,339	-
Shenzhen eLux Display Co., Ltd.	TWD	0	0	0	0	0	0	-
Shenzhen Topone Logistics Co., Ltd.	RMB	186,666,898	167,860,554	18,806,345	253,344,193	480,418	305,699	-
Shenzhen KCT Technology Co., Ltd.	TWD	16,669,065	313,653	16,355,412	8,119,260	(539,562)	(357,933)	-
Jin Ji Tiger Investment Holding Co., Ltd.	TWD	858,354,344	262,077	858,092,267	0	(6,050,226)	(4,965,120)	-
QIANHAI JUSDA SUPPLY CHAIN MANAGEMENT LIMITED	RMB	22,923,503	844,785	22,078,718	3,529,240	2,481,836	2,280,038	-
Shenzhen Zhunxuntong technology Co., Ltd.	RMB	39,499,706	8,723,104	30,776,602	27,904,589	2,810,624	12,955,129	-

Company	Currency	Paid-in Capital	Total Liabilities	Net Worth	Net Operating Revenue	Operating Income	Profit/Loss for Current Period	EPS
Shenzhen Foxconn Advanced Manufacturing Capacity Training University	TWD	14,484,588	8,279,009	6,205,579	3,811,037	1,369,080	7,691,847	-
ShenZhen Fuhongxun Technology Co., Ltd.	RMB	160,046,618	0	160,046,618	0	(10,815)	(10,658)	-
SHENZHEN FORTUNE FINTECH CO., LTD	TWD	81,666,116	77,605,256	4,060,860	179,953,080	3,128,407	3,986,381	-
ShenZhen FerTile Plan international Logistics Co., Ltd.	RMB	1,725,686,933	1,418,183,401	307,503,532	1,745,350,013	9,487,090	(11,283,873)	-
Shen Zhen Fu Neng new energy technology Co., Ltd.	TWD	2,173,117,346	751,452,864	1,421,664,482	1,717,958,093	333,060,862	335,469,443	-
ShenZhen Fulianwang Internet Of Things Intelligent Home Furnishing Co., Ltd	TWD	960,221,855	9,984,924	950,236,931	11,673,202	(17,707,769)	30,562,058	-
ShenZhen Fulianwang Technology Co., Ltd.	TWD	30,846,528	98,392	30,748,136	9,407,230	(25,478,157)	41,301,468	-
Shenzhen Fu Rong Inclusive Finance Co., Ltd.	TWD	3,346,220,349	613,282,456	2,732,937,893	731,698,270	19,966,110	22,168,917	-
Shenzhen Fu Lian Ling Yun Guang Technology Co., Ltd	RMB	100,174,288	0	100,174,288	0	(6,410)	174,288	-
ShenZhen FuHongJie Technology Service Co., Ltd.	TWD	768,060,006	321,345,739	446,714,267	766,809,634	25,035,826	31,175,653	-
Shenzhen Dengmao Science And Technology Company	TWD	0	0	0	0	0	0	-
Shenzhen Next Generation Communications Limited	RMB	54,486,482	30,724,501	23,761,982	8,880,545	(31,077,725)	(35,074,015)	-
Shenzhenshi Yuzhan Precision Technology Co., Ltd.	RMB	48,120,665,501	34,499,246,434	13,621,419,067	57,172,129,582	3,442,258,490	3,207,720,525	-
Shenzhen Hyper Power Information Technology Co., Ltd.	TWD	98,500,773	38,987,021	59,513,752	303,717,258	10,822,511	11,453,815	•
SMART SHELL office (Shenzhen) co., ltd	TWD	37,193,832	6,049,833	31,143,999	3,439,634	(4,678,051)	(3,875,063)	-
Shen Zhen Hong Zhao Da Technology Services Co., Ltd.	TWD	360,457,236	276,144,272	84,312,964	596,220,243	1,648,065	7,180,472	-
Hongfei Precision Technology (shenzhen ) Co., Ltd.	TWD	189,473,993	(6,002,150)	195,476,143	3,944,831	39,155,147	41,229,619	-
Yantian Jusda Supply Chain Management Co., Ltd.	RMB	30,694,030	19,185,673	11,508,357	42,431,750	5,268,701	3,783,094	-
Leapsy Inc.	RMB	5,988,297	172,576	5,815,721	0	(1,909,816)	(2,030,022)	-
SHENZHEN HEALTHCONN HEALTH TECHNOLOGY CORP.	RMB	94,448,792	4,341,808	90,106,984	11,258,628	3,461,392	8,261,894	-

Company	Currency	Paid-in Capital	Total Liabilities	Net Worth	Net Operating Revenue	Operating Income	Profit/Loss for Current Period	EPS
Shenzhen Fugui Precision Industrial Co., Ltd.	RMB	20,488,179,694	17,861,082,807	2,627,096,887	30,214,349,871	447,576,516	101,495,362	-
ShenZhen FuTaiHong Precision Industrial Co., Ltd	RMB	8,652,947,705	4,441,918,681	4,211,029,024	15,610,485,001	(547,900,639)	(450,938,131)	-
FuHonYuan (ShenZhen) Intelligent Manufacturing Innovation Center Co., Ltd.	RMB	118,787,821	18,570,527	100,217,294	12,676,903	(321,751)	1,227,294	-
FuGion Material Technology (ShenZhen) Limited	TWD	1,677,571,734	1,156,197,371	521,374,363	25,293,754,162	84,541,371	66,130,778	-
Shenzhen Zhanggongzhi Technology Services Co., Ltd	TWD	0	0	0	0	0	0	-
Shenzhen Foxconn Industrial Internet Consulting Co., Ltd.	RMB	119,545,907	60,692,772	58,853,135	92,817,152	8,305,350	8,854,821	-
SHENZHEN JINGJIANG YUNCHUANG TECHNOLOGY CO., LTD	RMB	547,308,985	252,671,151	294,637,834	794,983,757	158,049,813	138,960,926	-
Shenzhen Jingji Precision Machinery Trade Co., Ltd	TWD	238,486,127	30,831,443	207,654,684	11,412,997	(77,130,059)	(52,960,154)	-
Shenzhen Hongyu Network Co., Ltd.	TWD	2,254,057	1,255,040	999,017	1,560,351	(350,609)	(342,886)	-
Shenzhen Hongzhi yun chuang Technology Co., Ltd	TWD	362,896,134	(4,261,764)	367,157,898	36,823	(17,480,971)	(40,952,797)	-
System Integration Electronics (HangZhou) Co., Ltd	RMB	2,285,671,379	1,719,396,334	566,275,045	11,476,979,655	75,006,314	74,870,062	-
Innovative & Intelligent Factory Accelerator (Shenzhen) Co., Ltd	TWD	38,588,440	21,575,332	17,013,108	13,507,786	488,802	(31,047)	-
FORTUNE PRECISION OPTICS CO., LTD.	TWD	218,450,453	50,000	218,400,453	0	(50,872)	(5,786,676)	(57.87)
Foxconn (KunShan) Computer Connector Co., Ltd.	RMB	6,629,957,001	4,286,057,038	2,343,899,963	5,211,435,595	(307,692,474)	(200,704,855)	-
Foxconn (NanJing) Software Co., Ltd.	TWD	1,703,301,620	65,956,291	1,637,345,329	270,083,039	94,338,729	136,528,520	-
Foxconn Shenyang Precision industry Co., Ltd.	TWD	1,665,862,372	9,383,336	1,656,479,036	0	(14,976,743)	12,442,029	-
Foxconn Industrial Internet Co., Ltd.	RMB	100,015,814,005	(4,351,712,531)	104,367,526,536	(4,468,647,884)	301,434,763	17,508,196,275	0.88
Foxconn Electrical Industry Development (Kunshan) Co.,Ltd.	RMB	1,417,288,480	312,096,097	1,105,192,383	1,194,526,987	(2,774,387)	10,015,564	-
Foxconn Precision Components (ShenZhen) Co., Ltd.	TWD	2,182,742,231	23,437,324	2,159,304,907	0	(9,520,043)	24,973,551	-

Company	Currency	Paid-in Capital	Total Liabilities	Net Worth	Net Operating Revenue	Operating Income	Profit/Loss for Current Period	EPS
Foxconn Precision Electronics (TaiYuan) Co., Ltd.	TWD	205,615,760,505	161,455,338,560	44,160,421,945	324,437,729,114	(3,114,977,857)	570,518,614	-
Foxconn Precision Electronics (YanTai) Co., Ltd.	TWD	7,032,977,530	4,328,414,205	2,704,563,325	5,506,327,456	(131,816,575)	129,474,032	-
Fuyou Wande Trading Limited Company	TWD	182,452,035	166,969,826	15,482,209	196,082,886	9,638,803	(72,477,001)	-
FOCAL TECH CO., LTD.	TWD	54,395,903	160,209	54,235,694	0	(575,930)	17,184,421	1.88
FuHong Precision Components (ShenZhen) Co., Ltd.	TWD	1,176,606,567	112,199,818	1,064,406,749	524,491	(22,703,911)	83,632,576	-
Fu Jia Zhichuang(Shenzhen) Technology Co.,Ltd.	RMB	60,643,190	4,240	60,638,950	0	(11,535)	368,425	-
Fu MinG Tuo property management (ShenZhen) Ltd.	TWD	96,626,384	381,184	96,245,200	1,955,151	(4,108,147)	1,144,564	-
XIX INC.	TWD	12,397,268	110,194	12,287,074	150,704	(4,211,147)	(39,080,399)	(1.21)
Fujintong Financial Information Service(Shanghai) Co., Ltd	TWD	104,932,587	21,900,098	83,032,489	90,342,623	35,857,056	30,035,915	-
FuJin Precision Industrial (ShenZhen) Co., Ltd.	TWD	545,900,246	851,814,767	(305,914,521)	0	(88,714,858)	(431,411,277)	-
Fu Jin Ji Network Science-Technology (Henan) Co., Ltd.	TWD	664,575,476	15,849,194	648,726,282	3,797,957	(24,561,539)	(88,872,129)	-
FU JIN JI NETWORK TECHNOLOGY CO., LTD.	TWD	41,680,557	85,753	41,594,804	0	(86,623)	(3,760,786)	(1.21)
Fuyu Energy Technology (Kunshan) Co., Ltd.	TWD	624,495,516	7,874,711	616,620,805	42,399,737	8,310,135	23,906,159	-
Fuyu (Funing) Energy Technology Co., Ltd.	TWD	1,195,072,736	53,565,386	1,141,507,350	0	(69,690,757)	52,072,648	-
Fuyu properties (Shanghai) Co., Ltd	TWD	8,838,478,694	1,837,904,492	7,000,574,202	105,893,594	(117,978,041)	(117,591,009)	-
BREAKTIME INC.	TWD	35,414,327	75,672,735	(40,258,408)	180,839,993	(49,506,800)	(51,986,472)	(9.17)
FuZhun Precision Tooling (HuaiAn) Co., Ltd.	TWD	5,056,962,849	200,407,105	4,856,555,744	631,121,709	109,031,704	219,048,697	-
FUZHUN PRECISION TOOLING (JIASHAN) CO.,LTD	TWD	4,366,189,119	1,985,564,793	2,380,624,326	3,864,382,274	(150,244,530)	(130,353,621)	-
FuJin Precision Industrial (JinCheng) Co., Ltd.	TWD	38,078,556,130	3,548,667,345	34,529,888,785	4,145,262,681	(2,342,882,461)	(34,168,370)	-
FuTaiJing Precision Electronics (BeiJing) Co., Ltd	RMB	815,503,936	106,369,022	709,134,915	255,210,336	(46,207,765)	(17,087,472)	-
Futaijing Precision Electronics Yantai Co., Ltd.	RMB	1,636,963,718	1,266,947,763	370,015,955	4,925,154,574	20,027,130	21,285,086	-

Company	Currency	Paid-in Capital	Total Liabilities	Net Worth	Net Operating Revenue	Operating Income	Profit/Loss for Current Period	EPS
FuTaiKang Electronics Development (YanTai) Ltd.	TWD	792,383,200	9,651,775	782,731,425	30,341,417	(34,817,808)	(1,139,858)	-
FuTaiKang Precision Components (ShenZhen) Co., Ltd	TWD	351,485,624	6,033,233	345,452,391	0	(20,231,338)	34,951,550	-
Futaijie Technology Development (Shenzhen) Co., Ltd.	TWD	1,860,873,431	1,076,842,202	784,031,229	3,116,853,157	(46,992,365)	34,385,188	-
FuTaiHua Industrial (ShenZhen) Limited	TWD	452,433,640,508	201,817,265,378	250,616,375,130	421,818,350,003	1,165,588,179	22,192,864,133	-
FuTaiHua Precision Electronics (ChengDu) Co., Ltd.	TWD	3,297,739,952	818,798,983	2,478,940,969	1,201,986,356	42,498,321	137,262,660	-
FuTaiHua Precision Electronics (ZhengZhou) Co., Ltd.	RMB	18,914,355,979	5,718,009,797	13,196,346,182	11,816,615,768	1,465,716,805	514,947,659	-
Futaihua Precision Electronic (Jiyuan) Co., Ltd.	RMB	13,867,150,876	4,709,503,113	9,157,647,763	9,694,420,598	1,064,697,145	57,661,663	-
FuNeng New Energy Technology (Nanyang) Co., Ltd.	TWD	215,926,891	860,334	215,066,557	8,824,773	(677,287)	(592,438)	-
FLNET CO., LTD.	TWD	50,161,724	1,580,365	48,581,359	21,545,495	(11,786,979)	(10,653,408)	(0.39)
FuDing Precision Components (ShenZhen) Co., Ltd.	RMB	3,779,295,762	1,529,101,780	2,250,193,981	2,642,300,737	119,211,830	176,344,396	-
FIH (TIANJIN) PRECISION INDUSTRY CO., LTD.	RMB	161,844,990	876,425,391	(714,580,401)	0	(23,392,790)	(53,657,153)	-
FIH (NANJING) COMMUNICATION CO.,LTD.	RMB	120,624,304	36,185,566	84,438,738	86,921,670	12,396,720	14,598,687	-
Fih (Nanjing) Intelligent Technology Co., Ltd.	RMB	33,517,190	(3,626)	33,520,816	0	(60,809)	(1,863,580)	-
FIH CO., LTD.	TWD	2,924,135,909	1,445,465,692	1,478,670,217	3,024,557,672	140,373,031	162,973,374	8.15
Fuzhikang Precision Components (BeiJing) Co., Ltd.	RMB	2,919,900,200	141,034,561	2,778,865,639	218,871,821	(129,367,871)	(25,769,148)	-
Fuzhikang Precision Electronics (LangFang) Co., Ltd.	RMB	6,477,679,142	2,491,976,320	3,985,702,822	3,181,697,703	(1,222,566,262)	(1,309,581,829)	-
Mobile Drive Technology Co., Ltd.	TWD	217,737,807	56,380,415	161,357,392	0	(178,483,929)	(340,438,733)	(6.81)
Foxconn Intelligent Manufacturing (Fujian) Digital Technology Co., Ltd.	RMB	24,607,881	15,295,359	9,312,522	6,229,955	(1,865,116)	(687,478)	-
Fuxiang Private equity investment fund joint venture	TWD	1,039,739,529	638,694	1,039,100,835	0	(9,679,904)	13,823,706	-
FuXiang Precision Industrial (KunShan) Co., Ltd.	TWD	31,331,517,957	14,994,636,777	16,336,881,180	21,873,623,072	1,316,635,812	743,358,871	-

Company	Currency	Paid-in Capital	Total Liabilities	Net Worth	Net Operating Revenue	Operating Income	Profit/Loss for Current Period	EPS
FuHuaJie Industrial (ShenZhen) Limited	TWD	2,573,812,723	12,349,254	2,561,463,469	0	(1,551,536)	70,638,786	-
FU HUAKE PRECISION INDUSTRY (SHENZHEN) CO. LTD.	RMB	40,165,805	25,378,469	14,787,336	3,219,143	(24,750,319)	(20,615,021)	-
FuhuaKe Precision Industry (GuiZhou) Co., Ltd.	TWD	920,283,171	0	920,283,171	0	(101,462)	14,378,653	-
FUGUIKANG PRECISION ELECTRONS (GUIZHOU) CO., LTD.	TWD	1,150,200,089	1,851,779,297	(701,579,208)	3,170,054,325	25,966,312	48,738,205	-
FuYang Soleros Technology(NANAYNG) CO., LTD	TWD	5,960,018,460	2,184,116,525	3,775,901,935	216,610,910	(25,599,118)	(51,361,848)	-
Fu Ji Yun(Shenzhen) Technology Co.,Ltd.	RMB	7,019,533	6,548,733	470,800	4,583,714	340,705	378,920	-
FUMENG ELECTRONICAL TECHNOLOGY (HEZE) CO., LTD	RMB	67,193,979	74,759,118	(7,565,139)	126,915,618	(18,873,652)	(16,547,442)	-
Fu Sheng Optoelectronics Technology(Kunshan) Co., Ltd	RMB	166,101,707	41,769,142	124,332,565	100,736,791	(5,759,669)	(9,105,107)	-
FuDing Electronic Technology (JiaShan) Co., Ltd.	TWD	49,255,119,607	18,057,005,121	31,198,114,486	32,183,450,593	2,510,677,494	2,523,709,688	-
FuDing Precision Industrial (ZhengZhou) Co., Ltd.	RMB	830,954,410	345,000,020	485,954,389	814,985,344	23,493,461	26,888,224	-
Rich Dreams Network Technology (Hangzhou) Limited	TWD	12,899,501	1,361,292	11,538,209	0	(6,138,140)	6,275,055	-
KICK2REAL CO., LTD.	TWD	492,172	291,536	200,636	0	(97,775)	18,582,798	46.46
Fulian Intelligence Workshop (Shenzhen) Co., Ltd.	RMB	0	0	0	0	0	0	-
FuJun Precision Electronics (ChongGing) Co., Ltd.	TWD	1,852,990,181	1,481,742,977	371,247,204	4,087,963,595	(7,308,296)	8,348,431	-
Fuhong Cloud Computing (TianJin) Co., Ltd.	RMB	0	0	0	0	0	0	-
Foxon (Dezhou) Technical Co. LTD	TWD	832,874	0	832,874	0	(46,753)	(44,505)	-
FuHonYuan (ShenZhen) Environment Technology Inc.	TWD	275,376,717	11,273,101	264,103,616	64,209,226	2,218,854	6,236,771	-
FOXCONN GLOBAL NETWORK CORPORATION	TWD	1,148,529,896	647,761,305	500,768,591	573,741,074	73,350,100	65,760,894	1.87
FuYu Electronic Technology (HuaiAn) Co., Ltd.	RMB	4,385,792,392	1,789,494,406	2,596,297,986	2,755,439,699	182,756,692	154,802,687	-
Langfang city Fuyang New Energy Technology Co., Ltd.	TWD	159,301,440	(13,799,444)	173,100,884	11,490,596	2,451,570	3,423,162	-

Company	Currency	Paid-in Capital	Total Liabilities	Net Worth	Net Operating Revenue	Operating Income	Profit/Loss for Current Period	EPS
Langfang Hui Ju Yin Qing Zhong Chuang Kong Jian Limited Company	RMB	231,312	4,250	227,062	78,109	77,264	73,401	-
LangFang Fertile Plan Logistics Co., Ltd.	RMB	24,392,308	3,689,183	20,703,125	12,550,720	345,670	462,607	-
LangFang YuZhan Technology Limited	RMB	10,985,513	15,385,108	(4,399,595)	6,638,757	(814,342)	(30,942)	-
ALTUS TECHNOLOGY INC.	TWD	2,528,282,442	1,813,055,036	715,227,406	169,786,111	(2,548,631)	(29,459,912)	(0.29)
BIG INNOVATION COMPANY LTD.	TWD	33,353,660	29,593,105	3,760,555	64,605,260	16,889,240	15,941,275	1.59
LIFE 8 CREATIVE CO., LTD.	TWD	40,523,575	100,000	40,423,575	0	(152,010)	17,403,506	0.73
HUNAN JUSDA Supply Chain Management Co., Ltd.	RMB	58,368,325	41,974,776	16,393,549	112,718,233	2,899,819	2,368,671	-
GUIZHOU FUNAYUANCHUANG TECHNOLOGY CO., LTD	TWD	811,954,536	94,322,600	717,631,936	21,845,405	(121,143,126)	(222,157,142)	-
Guizhou FIH Precision Electronics Co., Ltd.	RMB	1,720,055,385	946,507,460	773,547,925	10,363,095,293	(180,073,607)	(124,127,676)	-
Guizhou Fuhuada Electronic Co., Ltd.	TWD	39,889,107	216,663,310	(176,774,203)	0	(14,827,030)	2,466,822	-
DYNAMIC COMPUTING TECHNOLOGY CO., LTD.	TWD	269,981,619	148,078,558	121,903,061	164,669,196	(9,726,121)	(5,416,108)	(0.45)
Synergy Integration Technology (Shanghai) Inc	RMB	469,956	(217,624)	687,580	278,000	(88,620)	(74,874)	_
Synergy Circulation Technology Co., Ltd.	TWD	80,164,852	30,290,762	49,874,090	16,167,767	19,031	(1,763,105)	(0.30)
Polight Technologies Ltd.	TWD	465,884,476	349,328,835	116,555,641	444,431,441	34,473,472	29,945,835	4.99
Xinjiang Kaopu Supply Chain Management Co., Ltd.	RMB	1,027,389	99,269	928,120	0	(89,306)	(89,306)	-
Yuan Kang Agrictural Technology Co., Ltd.	TWD	65,081,069	1,380,700	63,700,369	4,020,867	(47,367,190)	(48,977,575)	-
YanTai FuLiTong International Trading Co., Ltd.	TWD	221,387,172	97,507,027	123,880,145	1,239,389,995	18,657,605	16,729,288	-
EFEIHU (YANTAI) LIMITED	TWD	229,756,199	71,841,390	157,914,809	222,087,940	5,761,774	23,505,219	-
YanTai FuTaiTong International Logistics Co., Ltd.	RMB	6,772,583	1,517,907	5,254,676	6,974,264	(1,016,501)	(672,846)	-
YanTai FuHuaDa Precision Co., Ltd.	TWD	2,344,916,275	5,123,544,839	(2,778,628,564)	994,816,923	(226,326,811)	149,753,724	-
Yantai Economic&Technological Development Area Hon	TWD	2,487,178	54,524	2,432,654	0	(66,822)	221,545	-
Yantai Ur New Material Technology Co., Ltd.	TWD	86,906,015	40,519,313	46,386,702	39,088,077	1,940,666	2,934,450	-
KING GIANTS PRECISION IND. CO., LTD.	TWD	5,000,000	0	5,000,000	0	(79,053)	286,763	0.57

Company	Currency	Paid-in Capital	Total Liabilities	Net Worth	Net Operating Revenue	Operating Income	Profit/Loss for Current Period	EPS
Inncom Technology (ChongQing) Co., Ltd.	TWD	12,079,255	101,939,370	(89,860,115)	0	(29,677)	(109,233)	-
CHIUN MAI COMMUNICATION SYSTEMS, INC.	TWD	1,936,427,929	495,840,056	1,440,587,873	1,752,896,160	21,464,138	23,314,895	0.16
LINKOOH TECHNOLOGY INC.	TWD	123,746,272	115,663,468	8,082,804	102,830,856	15,089,144	18,018,876	3.60
JiaShan PV Technology Co. Ltd.	TWD	151,824,070	(7,493,461)	159,317,531	18,169,275	9,725,603	9,725,603	-
Jia Ming Leasing (Shanghai) Company Limited	TWD	4,937,354,293	3,561,282,630	1,376,071,663	216,890,212	43,449,514	27,426,196	-
Jiaxing Zhixie Trading Co.,Ltd.	TWD	641,137,299	(14,302,017)	655,439,316	0	(4,179)	199,432,782	-
JiaXin Aifengpai Trading Co.,Ltd.	TWD	4,001,282,340	3,382,654,813	618,627,527	4,586,167,283	254,559,754	198,803,559	-
G-TECH Optoelectronics (Shenzhen) Co.,Ltd	TWD	194,735,583	(149,006)	194,884,589	(143,727)	(21,366,092)	(15,529,793)	-
Fushirui ChenDu Precision Industry Co., Ltd.	TWD	834,531,125	91,207,067	743,324,058	293,457,612	(6,179,489)	(303,413)	-
FuShiRui Precision Industry (JinCheng) Co.,Ltd.	TWD	169,720,526	3,089,650	166,630,876	66,260,774	12,199,726	18,932,291	-
Fushirui Zhengzhou Precision Industry Co., Ltd.	TWD	747,854,811	448,235,987	299,618,824	737,708,419	(2,345,193)	13,939,935	-
FOXNUM (JIYUAN)	TWD	0	0	0	0	0	0	-
Guangzhou Wangliu Logistics Co., Ltd.	RMB	57,701,757	62,785,024	(5,083,266)	115,660,868	287,266	323,590	-
GUANGZHOU JUSDA SUPPLY CHAIN MANAGEMENT CO., LTD.	RMB	51,731,825	14,319,110	37,412,715	123,874,205	6,358,551	4,602,835	-
Guangzhou Ur Materials Technology Co., Ltd.	TWD	352,582,761	220,353,899	132,228,862	182,096,390	(44,116,075)	(40,441,665)	-
China ASEAN Supply Chain Management Co., Ltd.	RMB	26,330,676	2,304,214	24,026,462	6,805,868	(294,817)	(54,193)	-
Guangxi Fumeng Innovation Technology Co., Ltd.	RMB	7,396,728	154,531	7,242,197	0	(900,774)	(679,740)	-
Oyeze Internet Technology (Shenzhen) Co., Ltd.	TWD	4,701,109	(146,911)	4,848,020	3,962,703	(421,535)	(315,744)	-
Pan Zhou Fu Gui Kang Precision Electronic Co. Ltd.	TWD	59,237,701	(4)	59,237,705	0	(34,523,267)	(35,102,393)	-
FOXNUM TECHNOLOGY CO., LTD.	TWD	292,689,268	269,285,678	23,403,590	3,916,585	(40,827,797)	(40,087,939)	(0.99)
Zhengzhou Yongyang Testing Services Co., Ltd	RMB	25,245,670	5,035,319	20,210,351	14,391,064	5,810,552	4,668,112	
ZhengZhou Justa Logistics Co., Ltd	RMB	93,958,200	50,383,978	43,574,222	136,531,937	(175,677)	2,458,314	-

Company	Currency	Paid-in Capital	Total Liabilities	Net Worth	Net Operating Revenue	Operating Income	Profit/Loss for Current Period	EPS
Zhengzhou Jusda Industrial Park Development Co., Ltd.	RMB	74,473,438	156,009	74,317,429	0	(4,833)	2,544,793	-
Zhengzhou Zhunxuntong technology Co., Ltd.	RMB	28,025,450	16,770,356	11,255,094	59,125,470	4,959,075	4,103,665	-
Zhengzhou Airport Economic comprehensive Experimen	TWD	1,430,647,695	2,962,979	1,427,684,716	25,767,033	7,328,057	28,680,348	-
Zhengzhou Fuyu Occupation training school	TWD	0	0	0	0	0	0	-
Zhengzhou Fuyusheng Energy Technology Co., Ltd.	TWD	95,199,107	(6,676,638)	101,875,745	2,276,021	(8,267,856)	745,363	-
Zhengzhou Fuyucheng Agricultural Biotechnology Co., Ltd.	TWD	7,070,220	2,011,028	5,059,192	4,150,349	(6,473,743)	(6,432,574)	-
Zhengzhou Fulian Intelligent Workshop Co., Ltd.	RMB	0	0	0	0	0	0	-
Zhengzhou WanmaYun Elec. Technology Co., Ltd.	TWD	126,094,101	10,108,324	115,985,777	36,755,879	10,298,885	7,928,391	-
Zhengzhou Yu teng Precision Technology Co., Ltd.	TWD	2,023,986,348	68,254,114	1,955,732,234	97,218,701	(243,321,780)	54,104,105	-
Zhengzhou HongRen Cutting Tool Ltd.	RMB	19,607,219	3,646,647	15,960,572	17,422,115	3,149,429	2,219,411	-
Kaopu Information Technology (Beijing) Co., Ltd.	RMB	52,584,548	37,723,161	14,861,387	146,564,708	(7,672,363)	(7,841,463)	-
Kaopu Information Technology (Shenzhen) Co., Ltd.	RMB	8,036,281	8,384,512	(348,231)	34,434,130	(43,345)	(60,714)	-
XINGFOX ENERGY TECHNOLOGY CO., LTD.	TWD	14,522,020	163,145,372	(148,623,352)	117,178,950	13,499,710	14,045,388	1.87
Jin Ji Full Precision Machinery (HengYang) Co., Ltd	TWD	0	0	0	0	0	0	-
Hengyang Fuxiangyun Culture Co., Ltd.	TWD	141,645,183	0	141,645,183	0	(5,725)	3,537,443	-
Hengyang Yuzhan Precision Technology Co.,Ltd	RMB	237,199,956	163,295,176	73,904,780	126,450,529	9,992,784	7,715,956	-
HENGYANG HENGZHIFU FINANCE AND ACCOUNTING SERVICES CO.,LTD	TWD	19,174,475	5,553,221	13,621,254	25,279,884	2,098,309	3,124,841	-
HengYang FuTaiHong Precision Industry Co., Ltd.	RMB	2,957,500,798	2,630,350,326	327,150,471	7,882,025,804	(8,659,411)	67,605,123	-
XilinGol League Beiguobatuo Supply Chain Management Co., Ltd.	RMB	9,550,669	2,532,555	7,018,115	34,480,406	989,836	940,344	-
Ur Industry Materials (LangFang) Co., Ltd.	TWD	69,693,422	3,717,849	65,975,573	37,385,856	(3,207,004)	(30,520,850)	-

Company	Currency	Paid-in Capital	Total Liabilities	Net Worth	Net Operating Revenue	Operating Income	Profit/Loss for Current Period	EPS
Ur Materials Industry (ShenZhen)Co., Ltd.	TWD	2,133,580,517	1,037,345,248	1,096,235,269	1,096,235,269 2,323,115,369 213,484,793 83,415,176		83,415,176	-
Ur New Materials Technology (Wuhan) Co., Ltd	TWD	86,656,518	42,680,236	43,976,282	59,611,258	754,693	1,743,305	-
Ur Hongxin Testing Technology (Dongguan) Co., Ltd.	TWD	38,722,754	29,648,050	9,074,704	2,455,685	(16,599,695)	(16,559,686)	-
Ur Hongxin Detection Technology (Shenzhen) Co., Ltd	TWD	104,122,270	43,733,661	60,388,609	175,066,189	(38,560,551)	(18,092,241)	-
Jinan Development Property Development Co., Ltd.	TWD	737,247,702	33,940,941	703,306,761	83,245,360	(10,868,257)	(2,710,281)	-
CandleDino Network security technology (Shenzhen) Co., Ltd.	TWD	642,608	(31,353)	673,961	498,765	(419,355)	(418,006)	-
Scienbizip Consulting (SZ) Ltd.	RMB	70,701,010	25,127,806	45,573,204	40,125,371	(679,961)	348,373	-
Scienbizip Consulting (Far East) Co., Ltd.	TWD	102,636,646	39,371,086	63,265,560	22,597,042	(1,305,408)	(1,667,249)	(0.33)
QUKUAILIAN INFORMATION TECHNOLOGY (SHENZHEN) CO., LTD.	TWD	0	0	0	0	0	0	-
HonYuan International Investments Co., Ltd.	TWD	4,387,198,772	210,000	4,386,988,772	0	(305,373)	186,890,458	0.55
Hongzhaoda Integrated Innovative Service(Kunshan) Co.,Ltd	TWD	8,336,144,248	7,906,392,197	429,752,051	19,753,020,127	(19,979,560)	78,333,501	-
INGRASYS TECHNOLOGY INC.	TWD	42,156,896,182	38,659,404,129	3,497,492,053	77,178,787,205	2,378,811,809	1,849,057,686	40.72
HongZhun Precision Tooling (KunShan) Co., Ltd.	TWD	9,442,393,465	1,132,726,582	8,309,666,883	2,834,227,172	88,966,739	(99,584,995)	-
HongZhun Precision Tooling (ShenZhen) Co., Ltd.	TWD	718,781,206	18,622,264	700,158,942	0	(6,284,663)	44,623,742	-
Foxway Precision Industrial (HangZhou) Co., Ltd.	TWD	1,115,608,919	2,889,146	1,112,719,773	0	(1,914,791)	23,498,394	-
Hongfu (Shenzhen) Equity Investment Fund Management Co., Ltd.	TWD	567,178,407	474,562,279	92,616,128	502,186,858	75,097,976	56,870,324	-
HONG FU CHENG Technology (Tianjin) Co., Ltd	TWD	5,120,151,922	0	5,120,151,922	0	(110,393)	30,893	-
HON FU CHENG PRECISION ELECTRONICS (CHENGDU) CO., LTD.	TWD	65,492,282,141	60,872,659,957	4,619,622,184	65,789,341,309	(2,072,104,525)	(1,543,366,919)	-
Hongfuzhun Precision Shenzhen Co., Ltd.	TWD	1,669,725,555	1,309,480,763	360,244,792	2,244,950,476	(155,047,960)	(149,784,146)	-
HongFuTai Precision Electronics (YanTai) Co., Ltd.	TWD	23,279,264,422	10,458,964,828	12,820,299,594	39,429,738,026	2,377,361,998	2,878,491,753	-
Hongfu Inno ( Hangzhou ) Co., Ltd.	TWD	854,653,688	(214,525)	854,868,213	0	(106,865)	(17,300,061)	-

Company	Currency	Paid-in Capital	Total Liabilities	Net Worth	Net Operating Revenue	Operating Income	Profit/Loss for Current Period	EPS
HONGFUSHENG PRECISION ELECTRONICS (ZHENGZHOU) CO., Ltd.	TWD	1,317,004,057	322,474,843	322,474,843 994,529,214 994,828,693 (8,890,558) 17,076,332		-		
HONGFUJIN PRECISION INDUSTRY (WUHAN) CO., LTD	TWD	45,748,935,186	25,705,617,404	20,043,317,782	78,445,550,639	723,973,458	934,967,918	-
Hongfujin Precision Industry (Shenzhen) Co., Ltd.	TWD	134,179,502,404	8,623,368,195	125,556,134,209	16,044,806,146	(1,394,601,789)	9,974,635,680	-
Hong Fujin Precision Industry (HengYang) Co., Ltd.	TWD	4,557,107,385	959,504,557	3,597,602,828	2,938,718,948	11,683,525	118,448,602	-
HongFuJin Precision Electronics (TianJin) Co., Ltd	RMB	21,029,529,842	14,002,234,025	7,027,295,817	52,375,308,175	2,207,962,198	2,328,777,742	-
HongFuJin Precision Electronics (ChengDu) Co., Ltd	TWD	302,237,411,924	237,089,294,862	65,148,117,062	701,465,710,945	87,746,495	2,016,586,578	-
HongFuJin Precision Electronics (ChongQing) Co., Ltd.	TWD	20,901,447,290	11,979,316,908	8,922,130,382	33,892,304,595	315,236,743	1,191,826,450	-
Hongfujing Precision electronic (KaiLi) Co., Ltd.	TWD	97,757,591	85,007,396	12,750,195	99,726,492	(104,544,934)	(103,710,574)	-
HONGFUJIN PRECISION ELECTRONICS (GUIYANG) CO., LTD	RMB	389,448,040	139,146,322	250,301,718	579,838,416	95,145,580	83,705,657	-
HongFuJin Precision Industrial (YanTai) Co., Ltd.	TWD	105,331,552,400	62,356,124,948	42,975,427,452	156,490,447,656	2,448,124,237	2,609,177,725	-
HongFuJin Precision Electronics (ZhengZhou) Co., Ltd.	TWD	761,092,762,392	638,783,873,221	122,308,889,171	08,889,171 1,310,903,908,140 1,396,625,424 6,072,8		6,072,886,351	-
Hyield Venture Capital Co., Ltd.	TWD	25,018,937,158	120,408,400	24,898,528,758	0	(550,441)	199,523,788	0.17
HonYiing International Investments Co., Ltd.	TWD	43,502,093	200,000	43,302,093	0	(294,323)	6,485,305	1.95
Flow Vision Technology Company	RMB	1,936,081	196,350	1,739,731	500,854	(205,998)	(194,274)	-
Hon Chi International Investments Co., Ltd.	TWD	3,952,853,797	210,000	3,952,643,797	0	(304,448)	167,407,716	0.56
Foxtron Vehicle Technologies Co.,Ltd.	TWD	15,581,010,011	420,990,603	15,160,019,408	0	(278,935,781)	(223,009,656)	(0.14)
Hong Chi Consultant (Shenzhen) Co., Ltd	TWD	50,685,223	37,197	50,648,026	0	(124)	840,633	-
Hong Ding Management Consultants (Shenzhen) Co., Ltd.	TWD	107,306,053	(1,948,906)	109,254,959	0	18,079,751	74,251,717	-
OMNIGUIDER INC.	TWD	33,996,430	5,818,413	28,178,017	27,020,751	2,570,346	2,930,334	1.67
ANHUI HONGQING PRECISION MACHINE CO., LTD.	TWD	951,295,343	529,006,009	422,289,334	281,425,715	(136,178,791)	(144,013,068)	-
Hong-Qi Mechatronics (Anhui) Co., Ltd.	TWD	981,666,131	526,336,892	455,329,239	198,511,364	(107,684,889)	(125,494,604)	-

Company	Currency	Paid-in Capital	<b>Total Liabilities</b>	Net Worth	Net Operating Revenue	Operating Income	Profit/Loss for Current Period	EPS
HON LIN Technology Co., Ltd.	TWD	1,907,812,366	1,174,739,752	733,072,614	4,824,707,698	451,863,872	166,086,801	16.61
FORTUNEBAY SEMICONDUCTORS (SHENZHEN) CO., LTD.	TWD	0	0	0	0	0	0	-
Jiangyu Innovation Medical Technology Chengdu CO.,LTD	TWD	258,912,179	21,179,546	237,732,633	64,271,771	(4,251,845)	(35,103,656)	-
SHIH HUA TECHNOLOGY LTD.	TWD	110,018,532	78,853,825	31,164,707	132,459,819	(36,630,569)	8,915,720	0.56
Penglong Real Estate Development (Jincheng) Co., Ltd.	TWD	2,072,885,662	1,673,115,485	399,770,177	7,511,579	(146,240,126)	(174,192,106)	-
Bon Shin International Investments Co., Ltd.	TWD	18,687,618,167	210,000	18,687,408,167	0	(407,940)	809,993,431	0.72
Suzhou Fumingxing Trading Co., Ltd.	TWD	15,331,536	11,823	15,319,713	0	(4,951,790)	(4,687,398)	-
Teng Yi New Energy Technology (Kunshan) Co., Ltd	RMB	188,461	0	188,461	0	0	124	-
Lankao Yuzhan Intelligent Manufacturing Technology Co.,Ltd	RMB	203,705,128	203,743,653	(38,525)	0	(226,880)	(38,525)	-
Lankao YuFu Precision Technology Co., Ltd.	TWD	18,604,760,892	10,055,417,993	8,549,342,899	6,089,209,613	(219,622,856)	(477,744,597)	-
LanKao YuDe Environment Material Technology Inc.	TWD	2,167,259,564	620,213,577	1,547,045,987	1,401,432,335	105,033,462	56,306,030	-
HEBI YUZHAN PRECISION TECHNOLOGY CO., LTD.	RMB	1,661,567,503	985,013,979	676,553,524	1,368,505,689	202,971,139	189,882,263	-

#### (2) Consolidated Financial Reports of Affiliated Companies

### Hon Hai Precision Industry Co., Ltd.

### Affiliates Consolidated Financial Statement Announcements

For the fiscal year of 2020 (From Jan. 1<sup>st</sup>, 2020 to Dec. 31, 2020), the companies which should be included in the consolidated financial statements of the Company pursuant to the Affiliates Consolidated Business Reports and Consolidated Financial Statements Preparation of Affiliation Reports are the same as those should be included pursuant to the International Financial Reporting Standards 10 and also the affiliates consolidated financial statements should be disclosed information on supra parent company have already been disclosed in the consolidated financial statements of the Company. Therefore, the Company will not prepare a separate affiliates consolidated financial statements.

Hereby declare

Company Name: Hon Hai Precision Industry Co., Ltd.

Chairman: Liu, Young-Way

On the Date of: March 31, 2021

### (3) Other Reports of Affiliated Companies

None

## B. The Most Recent Fiscal Year and up to the Date of this Annual Report Printed, Private Placement Securities

None

# C.The most recent fiscal year and up to the date of this Annual Report printed, subsidiary companies holding or disposal of the Company's stock list

Unit: NT\$

Name of subsidiaries	Paid-in capital	Source of funds	The Company's ownership	The date of the acquisition or disposal	of shares or		and losses	Shares as of the date of this Annual Report printed	pleage	Endorsem ent amount of the Company	Loan amount of
Hon Jin Internation al Investment Co., Ltd.	NT\$ 33,340,000	Own Funds	100%	As of the date of this Annual Report printed	_	_	_	1,483,078 shares NT\$ 15,194,000	_	_	_

### **D.Other supplementary information**

None

### IX. Matters Affecting Shareholders' Equity or Stock Price

Matters according to the Article 36.3.2 of the Securities and Exchange Act of Taiwan in the most recent year and up to the date of printing of this Annual Report which have significant impact to Shareholders' Equity or stock price: None.

Hon Hai Precision Industry Co., Ltd.

Chairman: Liu, Young-Way

